


November/December

101 47 100 mm. Kal

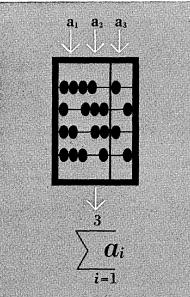
page 13 A CHART FOR EDP EXPERTS







Since our engineers delivered the first commercial core memory in 1954, TMI has carefully created and built an integrated design, development, and manufacturing organization producing the only complete line of ferrite core memory products available. TMI sales engineers, conveniently located in field sales offices throughout the country, are anxious to help you with your digital storage problems, whether for 500 cores or 5 million cores, for a 500 bit buffer, or a 5 million bit memory, with operating speeds ranging from 50 milliseconds to one microsecond. Contact us for all your data storage needs.



You are invited to expand your career potential as a Computer Specialist at Space Technology Laboratories' modern Computation and Data Reduction Center.

The Center, one of America's largest and most advanced mathematical computation facilities, is again expanding to permit the solution of ever-more complex problems in converting physical concepts into specifications for advanced space systems and hardware. Current computing capability of the Center is shared by the first of two IBM 7090's and two IBM 709's. A second IBM 7090 and IBM 1401 equipment will soon be acquired. This expansion creates a need for additional specialists capable of expanding the frontiers of computing technology. These positions require a B.S., M.S. or Ph.D. in Mathematics, Engineering or the Physical Sciences, and related experience. Inquiries and resumes are invited.

SPACE FECHNOLOGY LABORATORIES, INC.

P. O. Box 95004E Los Angeles 45, California



Career-expanding opportunities at STL include:

Scientific Programmers

Data Systems/Data Processing Analysts

Applied Mathematicians and Numerical Analysts

Statisticians

Data Reduction and

Data Handling/Systems Programmers


Electronic Engineers/Data Systems

Data Processing/Computational Systems Programmers

Los Angeles • Santa Maria • Edwards Rocket Base • Cheyenne • Cape Canaveral • Manchester, England • Singapore • Hawaii

When responding, a mention of DATAMATION would be appreciated.

DATAMATION is published bi-monthly on or about the first day of every even-numbered month by F. D. Thompson Publications, Inc., Frank D. Thompson, president. Executive, Circulation and Advertising offices, 141 East 44th St., New York 17, N.Y. (MUrray Hill 7-5180). Editorial offices, 10373 West Pico Blvd., Los Angeles 64, Calif. (BRadshaw 2-0817). Published at Chicago, Illinois, accepted as controlled circulation publication at Waseca, Minn. Copyright 1960, F. D. Thompson Publications, Inc.



Servo-spool' PAPER TAPE HANDLER

The new, high speed "servo-spool" Bi-directional Paper Tape Handler operates at speeds to 400 characters per second using 8" reels. Fast rewind.

Used with uni-directional Dykor 3500 or bi-directional B3500 Perforated Tape Reader. *Write for details.*



ON DISPLAY AT EASTERN JOINT COMPUTER CONFERENCE CIRCLE 3 ON READER CARD to the editor . . .

Dear Sir:

In the systems field as in most professional fields it is difficult to resist the temptation to spot minor errors in other people's work. In the September-October issue of DATAMATION, there is an error in the algorithm shown at the bottom of page 11. ("A Progress Report on Machine Intelligence")

This is of course, just a detail; otherwise the article by Daniel McCraken was one of the most interesting I have seen in an always interesting magazine.

FRANCIS C. STACEY General Analyst American Mutual Liability Insurance Co.

Editor's Note-Yours was the first of many letters citing this DATAMA-TION error. See the corrected algorithm below.

$$x = \frac{-b \pm \sqrt{b^2 - 4ac}}{2a}$$

Dear Sir:

We have been very interested in reading about COBOL in your lively magazine. You and your readers may be interested to know that we-International Computers and Tabulators Ltd. of London, England-are implementing COBOL-the first non-U.S.A. company to do so.

At present we are on a fact-finding tour of America and have called on the automatic coding experts of Sylvania, Honeywell, R.C.A., Burroughs, General Electric, and we will be calling on I.B.M. and Remington Rand. We are in Washington for discussions with Mr. Phillips of the Department of Defense. You can see, therefore, that COBOL has a good chance of becoming an international language—especially since we have sold computers outside the U.K. in Sweden, Germany, South Africa, Australia, France, India, etc.

There seems to be so many disparagers of COBOL that I think it is worthwhile to point out that a non-American firm is supporting this first effort at a common business language. It is true that nothing at this present stage can be fully "compatible," but at least this is an advance as opposed to the attitude of sitting back and waiting in a corner.

R. MURRAY PAINE International Computer and Tabulators Ltd.

Dear Sir:

Page 12 of the September-October issue ("A Progress Report on Machine Intelligence") squarely raises the issue of reliability in computers. If one assumes that the computer is giving the answers in the dialogs attributed to Turing, one must conclude that with increased intelligence computers become more subject to the human errors. It is depressing to note that a machine clever enough to see the trap in the question about the diagonals of an isosceles triangle has forgotten how to perform simple addition. Normally 34957 plus 70764 gives a sum of 105721, but the intelligent machine described has (1) dropped a bit in the hundreds digit, (2) simply sacrificed the mathematical preciseness of its less intelligent ancestors, or (3) tried talking to a wide awake human too early in the morning. It is hoped that the American Standards Association will recommend means for keeping low I. O. tasks within the range of competence of high I. Q. machines.

> HERBERT R. KOLLER U. S. Department of Commerce

P.S. If you have received 8,926 other letters on the same subject, please consider this as merely another fan letter for your proofreaders.

Editor's Note-The author, the proofreaders, the editor and *at least* 8,926 readers allowed the machine to get by with this one, Mr. Koller.


Dear Sir:

The little "gag" write-up on the Postal Input Buffer Device in your last issue has brought a number of favorable comments from my associates, and inquires as to the meaning of the cryptic byline: "Robertson Osborne, Joe & Gil."

As pointed out in my letter accompanying the copy, the original idea was not mine, and "Joe & Gil" would have been credited if their identity were known. I would appreciate your making this clear to your audience ...

> ROBERTSON OSBORNE Burroughs Corp.

Editor's Note-Contributor Osborne informed DATAMATION at the time he submitted his "product announcement" that inspiration for the piece had come from a memo directed to "Joe" from "Gil." After reading the memo, Osborne attempted to establish the identity of both men but was unsuccessful. In keeping with the spirit of the piece, DATAMATION decided to give full credit to all concerned, known and unknown.



We're proud of the mechanical accuracy of the Friden fully automatic calculator. But neither it nor any other calculator can get a right answer from a wrong entry.

The calculator that allows the smallest margin for operator error will actually prove to be the most accurate.

The Friden SBT requires fewer manual keystrokes, fewer operator decisions than any other calculator on the market.* In terms of dayto-day output, this makes it the most accurate calculator you can buy.

For a no-obligation, ten-minute demonstration of "The Thinking Machine of American Business," call your Friden man or write: Friden, Inc., San Leandro, California.

*This is PRACTIMATION: automation so hand-in-hand with practicality there can be no other word for it.




SALES, SERVICE AND INSTRUCTION THROUGHOUT THE U.S. AND THE WORLD

CIRCLE 4 ON READER CARD

3

• A message of importance to engineers using punched paper tape equipment for machine tool control & data handling



WHY TALLY READERS AND PUNCHES TALK EASY

You can talk to Tally punched tape readers and perforators with less input and output logic than any other equipment on the market. You can talk to Tally equipment faster. With only one command, your Tally reader will read and advance; your Tally perforator, punch and advance. You can read or punch 5, 6, 7, or 8 channels without modification. Oil mist lubrication provides whisper quiet operation. Their engineered simplicity means long term reliability.

Tally perforators operate asynchronously at any rate up to 60 characters per second. Their unique wire clutch drive lets you vary speed for slaving to other equipment, simplifying design of logical systems. Prices for perforators start at \$1,000.

P.S. Problems in making complex programming tapes? Call us, we're making 4 to 16 channel guaranteed error-free punched tapes for many missile and satellite programs.

...and long

Tally readers feature a reading rate of 60 characters per second in either direction, instantly reversible for rapid search and select. They have triggered tape feed readout with the rate controlled by external equipment. Full accountability is furnished by the Form C switch which provides positive hole/space sensing. Reader prices begin at \$595.


Special Tape Systems Available

On request, Tally engineers will be happy to review your product requirements for special tape readers, perforators and reader-perforator systems. Please address Dept. 23.



1310 Mercer Street Seattle, Washington Phone: MAin 4-0760

CIRCLE 5 ON READER CARD



DATAMATION in business and science

RESTRICTIONS ON_MICROWAVE_RELAXED

On October 5, the Federal Communications Commission delivered a ruling which will effect the installation of microwave equipment throughout the country. The ruling reinstated a 1959 order which liberalized microwave licensing policies. Microwave licensing had previously been available only to government agencies and right-of-way companies. Other firms could use microwave only if common carrier facilities were not available.

By its latest action, the FCC has again stated the policy of utilizing mobile radio eligibility standards for microwave licensing. Since any legitimate business is eligible for a mobile radio license, any business is now also eligible for a microwave authorization. The FCC specified, however, that business radio users must operate on frequencies above 10,000 megacycles. The policy for other licensees is that intracity or local systems also utilize channels above 10,000 megacycles. Thus 6,000 and 2,000 megacycle bands are reserved for long haul type systems.

In the first two applications by previously ineligible concerns, the FCC acted as follows: An application by Minute Maid Corporation of Orlando, Florida, was "granted in part" with the Commission advising the company that it must apply for a license after completion of the instruction and testing of the stations. In assigning frequencies, the Commission specified that certain of the hops in the Minute Maid system were of local nature and the company must use frequencies above 10,000 megacycles. In other hops, the requested channels in the 6,000 megacycle band were approved. Similar action was taken with respect to the second application from the University of Texas.

In a move which bodes well for the computing industry in general and for the Office Equipment Manufacturers Institute in particular, Herbert S. Bright was recently appointed director of engineering activities for that organization's data processing group in New York City. As director of engineering activities, Bright will be chairman of the OEMI-sponsored American Standards Association Section Committee X3 on Data Processing Machines. This committee is engaged in a program for the international standardization of computers and data processing machines and there has been some concern voiced that this project was progressing without the full participation or cooperation of professional computer societies. Bright, as chairman of the standards committee of the Association for Computing Machinery; associate editor of that organization's monthly journal, the COM-MUNICATIONS OF, THE ACM; and a member-at-large of the ACM Council, brings a considerable amount of professional computer experience to his new position.

5

BRIGHT HEADS COMPUTER STANDARDS GROUP

]	E MM	FORMS	
NEW	FIRM		INT	TELLUX	

JUG INVITED TO ORGANIZE WITHIN ACM

ACTIVITIES WORTH NOTING

FEIN FINE, THANKS

The former president and founder of Librascope, a division of General Precision, Inc., Lewis W. Imm, has left the Glendale, Calif. firm and has formed a new company in nearby Reseda -- Intellux, Inc. Imm, with a contingent of 10 ex-Librascopers, states that his firm will specialize in applications of thin film techniques. The firm's operations include a glass products division and a scientific components division and plans are set for a division devoted to rotary components and another to design and produce military systems. An Intellux spokesman said that work on military systems would be followed by commercial contracts and that within two years, the firm may be ready to enter the computer field.

JUG (Joint Users Group) has been invited by the ACM to organize within that society. Immediate consideration was given the proposal and further action on the matter is expected at the next meeting on Dec. 16 in N.Y.C. Representatives of computer user groups met first in May and agreed that a need for communications among such groups exists. The second meeting in August produced almost unanimous ratification of a resolution defining this need (DATAMATION, May/June, 1960). The consensus of JUG representatives seem to favor some form of affiliation with ACM and definite action is expected to result from New York meeting.

This has been a busy Fall for Control Data Corp. of Minneapolis. After announcing that they had doubled sales and nearly doubled earnings in their third fiscal year, CDC answered an amended Sperry Rand complaint, negotiated an agreement with the National Cash Register Co., and continued to sell computers at a respectable clip. The lawsuit which Sperry Rand instituted against CDC in April 1958 and the legal developments since that time are too complicated to go into in detail here. Briefly, Sperry Rand alleges that CDC is using trade secrets in producing competitive computing equipment and further states that CDC illegally contacted Sperry Rand customers. CDC denies all charges and its president, William C. Norris, has filed a separate counter-claim stating that Sperry Rand owes him \$17,000 in outstanding wages. The entire conflict should be settled sometime next year, say sources close to the battle.

The CDC-NCR agreement involves the former supplying the latter with a variation of the 160 computer for use with NCR's data processing line for certain financial and retailing applications. Notably, the 160 will become part of the NCR banking package. Both Control Data and NCR will market the computer abroad in all fields of record keeping. The contract also provides that NCR will provide CDC with highspeed printers, card readers, paper tape readers and other peripheral equipment.

CDC announced the installation of a 1604 to the NBS, Boulder Labs, and the sale of a machine to the Univ. of California at La Jolla.

Omitted from the roundup of individual computer consultants (DATAMATION, Sept./Oct.) was Lou Fein of Palo Alto who recently returned from England and a consulting job for ICT of England. We don't mean to sabotage the competition, but the new Benson-Lehner Electroplotter Model J can only be described as revolutionary. This new digital input graph plotter was designed for highest productivity, allowing you to plot more graphs per hour than ever before. Simple to operate, too. Push-button scaling, dialable origin plus automatic input control over scale, origin and printing. Input is fully buffered which permits reading and plotting simultaneously. A completely automatic print mechanism draws lines, prints numbers and prints symbols. You can get plotting speeds of 400 points per minute with magnetic tape input. The Electroplotter J is a handsome, transistorized single unit instrument with a plotting area of 30" x 30". Point plotting accuracy: 0.05% of full scale. For a confidential report on this new little bomb, don't wait another minute. Strike now! Write Demson-lehner Corporation, strategically located at 11930 Olympic Boulevard, Los Angeles 64, California.

Speaking of revolutionary plotting, Natasha, my dear...

November/December 1960

. }



To Solve Your EDP Problems Faster and at a Lower Cost...



OPERADION

Arlington, Virginia • New York City

These computers are available to all users . . . in business, industry, finance or government . . . with a full range of professional and computing services on an hourly or job basis. They represent substantial savings for thousands, because the IBM 7090 cuts computing costs in half, and brings efficient electronic data processing within the reach of all those who felt they could never afford the benefits of large-scale EDP systems.

Significantly, many of our clients find that their Linear Programming problems are solved 10 times faster on the 7090 than on the 704—by using the 7090 LP Code developed by C-E-I-R.

C-E-I-R's professional staff of analysts and consultants is geared to make the best use of the IBM 7090 in the client's interest. C-E-I-R's areas of special competence include: linear programming ... computer programming ... operations research ... mathematical model-building ... military command control systems ... gaming ... space technology research ... statistical design ... econometrics.

PROFESSIONAL APPOINTMENTS: In the past year, C-E-I-R's professional staff has doubled. Staff appointments are now open for computer programmers, mathematicians, operations research analysts and related personnel. Address your inquiry to the Personnel Director.



For full particulars, call the C-E-I-R office nearest you today.

Research Headquarters: 1200 Jefferson Davis Highway, Arlington, Va. OTis 4-6377

Research Centers:

270 Park Avenue, New York, N. Y. YUkon 6-3232 6422 Fannin Street, Houston, Texas. JAckson 6-2665 11753 Wilshire Blvd., Los Angeles, Calif. GRanite 8-4104 84 Kingsway, London W.C. 2, England. Chancery 1551

VISIT OUR BOOTH No. 14 AT THE 1960 EASTERN JOINT COMPUTER CONFERENCE

CIRCLE 71 ON READER CARD

DATAMATION

the automatic handling of information

volume 6, number



Publisher FRANK D. THOMPSON

Vice President & General Mgr. GARDNER F. LANDON

Editor SANTO A. LANZAROTTA

Managing Ed. HAROLD BERGSTEIN Assistant Ed. G. PATRICK ANDERSON

European Editor ETIENNE J. GUERIN

Contributing Ed. DR. HERB GROSCH

Technical Consultant DON B. PRELL

Production Manager CLEVE BOUTELL

Circulation Mgr. MARTHA KNOWLES

Art Director LEO MONAHAN

Editorial Advisers

DANIEL D. McCRACKEN C. L. WANLASS

Sales Mgr. & Eastern District Mgr. RICHARD W. NIELSON 141 E. 44th St., New York 17, N. Y. MUrray Hill 7-5180

New England District Manager WARREN A. TIBBETTS 434 Webster St., Manchester 4, N. H. National 5-9498

Cleveland District Manager ALBERT PUDVAN 3537 Lee Road, Shaker Heights 20, Ohio WAshington 1-9370

Midwest District Manager GILBERT THAYER

Midwest Representative ROBERT W. HEATH 201 N. Wells St., Chicago 6, Ill. Financial 6-1026

Western District Manager HAMILTON S. STYRON 10373 W. Pico Blvd., Los Angeles 64, Cal. Bradshaw 2-2643

European Manager E. J. GUERIN Box 824 Stockholm 1, Sweden

Eastern Joint Computer Conference

41 Welcome, Nathaniel Rochester, General Chairman

60

- 43 Banquet Speaker, Willy Ley
- 45 The Conference, December 13, 14 and 15, 1960
- 46 Exhibitors, Exhibit Areas
- **50** Technical Program Introduction
- 50 Technical Program

Articles

- 13 The Layman's Guide: A Chart For EDP Experts, by Charles W. Adams, Charles W. Adams Assoc.
- 36 NCR To Produce Large, Small 315's
- 38 Gerber Develops Digital Plotter, by H. Joseph Gerber, Gerber Scientific Instrument Co.
- 65 An Explanation of ALGOL 60, by Dr. Ivan Flores, Dunlap & Assoc.
- 72 A Report on Northwest Joint Computer Conference, by W. J. Stadler, Boeing Airplane Co.
- 87 Small Computers In A Large Computer Environment, by Frank Cole, Douglas Aircraft Co.
- 91 Decreasing Human Error In ADP Systems, by John B. Teeple, Thompson Ramo-Wooldridge, Inc.
- 98 Move Over ACM: NMAA Meet Rated N.G., by Jackson W. Granholm, Computer Consultant

Departments

- 2 To The Editor . . .
- 5 Datamation In Business and Science
- 20 New Products In Datamation
- 74 Datamation News Briefs
- 90 Datamation Abroad

97 New Datamation Literature

103 Advertisers' Index

THIS ISSUE-34,000 COPIES

EDITORIAL OFFICES - 10373 W. PICO BLVD., LOS ANGELES 64, CALIF.

Circulation audited by Business Publications Audit




Member, National Business Publications



DATAMATION is circulated without charge by name and title to the manufacturers and users of automatic, information-handling equipment in all branches of business, industry, government and military installations. Qualified individuals in the United States and Canada are invited to request this publication on their company letterhead, stating position and firm's business. Available to others by subscription at the rate of \$5.00 annually; single issue, \$1.00 when available. No subscription agency is authorized by us to solicit or take orders for subscriptions in the United States, Canada or overseas.

DATAMATION will accept and consider articles dealing with small, medium and large electronic data processing systems; articles covering development and application of components, subsystems and systems; and other general articles of interest to those in the data processing industry. Material submitted should be accompanied by pictures and illustrations when possible. Unsolicited manuscripts to be returned to writer should include return postage but editor assumes no responsibility for their safety (although all reasonable care will be taken).





At an IBM Datacenter, customer programmers use ready-made programs to help solve data processing problems.



The Programmed Applications Library will make complete industry programs available.

'ghost writers' for computers

Expert IBM programmers help customers cut costs

Working behind the scenes at IBM is an unusual group of over 300 men and women. They're specialists who develop computer instructions, or "programs."

It is what they "write" that lets you translate business and engineering language into the language that makes sense to a computer.

Programming is a demanding process. And it takes time. It took, for example, the equivalent of 45 man-years to develop the FORTRAN (FORmula TRANslator) systems which IBM released in 1957. Containing 75,000 programmed instructions, FOR-TRAN is *still* the most widely used system for solving scientific problems on IBM computers.

New system to use everyday business language

IBM programmers are now implementing COBOL*, the COmmon Business Oriented Language translator. This, like the IBM Commercial Translator introduced last year, is a programming system in which everyday business language becomes the language of computer instructions. The result of all these machine languages is a saving in programming costs that might easily equal 40% of a customer's data processing system investment.

Other methods of lowering your costs

Every IBM customer is entitled to many programming systems on a no-cost basis. In addition to the obvious advantages, use of these systems permits you to put your computer to work sooner...and frees your staff to concentrate on systems design and methods of operation, instead of on programming details.

IBM offers the largest free selection of programming systems available to industry. The list is being enlarged and the programs improved almost daily.

You can get 2,500 tested programs

Many IBM customers are members of SHARE and GUIDE...progressive and independent IBM user organizations. Through these groups, they exchange experiences and ideas, and eliminate duplication of programming effort. SHARE and GUIDE members developed and contributed a large number of the 2,500 tested programs currently available through the IBM Program Library. This library is established to distribute IBM-written programs and programs contributed by IBM customers.

Your IBM Representative will help you put these programs to work. Ask him about them.

*This is a joint effort of computer manufacturers and users under the guidance of the Department of Defense.

> balanced data processing CIRCLE 7 ON READER CARD

IBM



Programming routines that translate business problems into computer language are provided to IBM customers without charge.



An IBM programmer teaches customers the latest programming techniques.



...like its counterpart the chess queen, the digital computer offers unmatched power...complemented by...many programming aids...microsecond speed ...an expandable plug-in memory...a full range



of peripheral equipment...all in the most compact package at the lowest cost in the computer field.

A Subsidiary of Packard Bell Computer A Subsidiary of Packard Bell Electronics, 1905 Armacost Avenue, Los Angeles 25, California

by Charles W. Adams, President, Charles W. Adams Assoc.

A CHART FOR EDP EXPERTS

LAST SPRING Jack Gilmore, the vice president of our embryonic consulting firm, in heated discussion with several top-level representatives of an important client, was asked a very simple question: "What is the access time of the RCA-501?"

In common with all those who have a wide interest in electronic data processing, and particularly with those who have the gall to represent themselves as consultants in the field, Jack had looked over the extensive technical information which RCA had provided. Back at the office on the five-foot shelf there was a manual which gave not only the access time but almost all other pertinent information on the system. It happened, however, that Jack had not worked with the 501, had not anticipated any interest in the system by this particular client, had not yet taken a Dale Carnegie course on memory improvement, and did not have our five-foot shelf in his pocket.

"What we need," he told his unsympathetic associates later, "is a pocket-sized chart listing all of the important characteristics of all of the computers that we should be expected to know about." The work involved in preparing such a chart seemed so prodigious that his friends greeted him with silence. With sudden inspiration he added, "It would be just the thing to print on the back of our new brochure so that the people who receive it won't be quite so likely to throw it away." Thus unburdened, he turned his back on the quietness that often greets a good idea to go on about his business.

A few weeks later Norman Statland, Adams Associates' walking encyclopedia of computer facts, found himself with two free days; so with Allen Rousseau's help he put together a chart of the type Gilmore had suggested. Four months, 87 phone calls, 117 letters, eight visits by Alder Jenkins to Boston's best compositor, and 56 man-days of work later, the results of Norman's two-day effort appeared before the computer world in a privately-published brochure and simultaneously, in condensed form, in an article about it prepared by the editors of BUSINESS WEEK. The complete chart, brought up to date through October 15 and arranged in a format suitable to DATAMATION, is presented here.

which and what

The most immediate problem facing one who sets out to make a chart of computer characteristics is, of course, which computers to include and what data to present about them. Since the basic purpose of our chart was to serve as a convenient, compact reference for technically competent EDP people, a number of items of data were quite obviously needed. Arranging these data into columns served the dual purpose of making the chart more manageable in size and of permitting a rapid scanning of individual columns should one need to know which of the available computers have a fast on-line printer, built-in floating point, or any other feature desirable for a particular job.

Numbers standing unqualified in columns often lead to difficulties for the computer characteristics chartist. Frequently there are two or more devices available, optionally or in combination, so that a single number alone is misleading. Sometimes the speed, size, or even the existence of a particular feature becomes a question of semantics or a problem of averaging. This is no doubt the reason that few charts similar to the one presented here have ever been compiled and that fewer still have received widespread acceptance.

For better or worse, these problems were resolved by us in a combination of three ways: a second row of numbers for each computer was included wherever necessary; values which seemed to need qualification or clarification were referenced to footnotes; and the definitions of some of the column headings were deliberately left loose (caveat emptor). Most important of all, since each computer has unique or unusual features which cannot readily be expressed as numbers in columnar form, these features together with footnote information unique to one computer were put together into relatively terse sentences comprising a kind of editorial remark about each individual computer.

speed and price

What is an average monthly rental? What is the effective speed of a computer? For what uses is it primarily intended?

The reader, I am sure, will agree with us that there is no general answer to these questions. We hope he will agree that the data we have presented, while making no pretense of answering these questions, is useful information. No doubt he will feel, and perhaps we will agree, that other data could have been provided in place of or in addition to that which was actually chosen. For example, while detailed rental costs, option by option, seemed out of the question, minimum monthly rental might have been a valuable added column. There is no widely accepted criterion for measuring effective speed, but multiply time might have been useful.

On the other hand, average rental does at least establish the ball park in which each system can compete, and can be used as a criterion to bring systems of like size close to one another in the chart. The optimized add time and the average access time actually given in the chart, taken together with the number of instruction addresses and other information, should give the computer specialist a good multi-parametric feeling for the speed of the machine. And, in the final analysis, one must remember that this chart was never intended to replace completely the reference manuals available for each computer.

In the chart, which follows on the next four pages, characteristics given for all but the first two machines have been confirmed by their respective manufacturers. CIRCLE 128 ON READER CARD

Following are the manufacturers and their computers represented in the chart: AUTONETICS, Recomp II; BENDIX, G-20 and G-15; BURROUGHS, 220, 205 and E-103; CON-TROL DATA, 1604 and 160; DIGITAL EQUIPMENT, PDP-3 and PDP-1; EL-TRONICS, Alwac III-E; GENERAL ELECTRIC, 210 and 225; IBM, Stretch (7030), 7090, 7080, 709, 705, 704, 7070, 7074, 650, 1401, 305 and 1620; HONEYWELL, H-800 and H-400; MONROE, Monrobot XI; NCR, 304; PACKARD BELL, PB 250; PHILCO, 2000; RCA, 601, 501 and 301; REMINGTON RAND, Larc, 1105, 1103A, U II, U III, File Computer and SS 80/90; ROYAL MC BEE, RPC 9000, RPC 4000 and LGP-30.

	GENER	RAL	CO/ CHARAC			INT	CH TERNA PEED	•		CTER		PERIF	S C PHERA put			IENT	SPE	CIAL	FEAT	URES
	Average Monthly Rental	Solid-State	Storage Capacity and Type	Word Size	Instruction Addresses	Add Time	Average Access Time	Thousands of Char- acters per Second	Input-Output Channels	Buffering	Maximum Tape Units	Cards per Minute	Paper Tape Char- acters per Second	Cards per Minute	Paper Tape Char- acters per Second	Printer Lines per Minute	Index Registers	Indirect Addressing Floating Point Arith.	Console Typewriter	Random Access File Random Inquiry
IBM 7030 Stretch	Inform exchan Effectiv	atio ge (ve s	16-262K core n is prelin which reli peed will us access	ninary ieves t someti	the c imes	ompu be fas	ter of ster tha	all inpu in show	it-o	utput co	ne cor ntrol)	with	a var	iety (of per	iphera	il equ	n, an lipme	input nt av	ailable.
UNIVAC LARC	\$135,000	\checkmark	10-97K core	12d	1	4μ	4μ	25 1331	1 0	MRWC	60	1	1	1	1	1	99	V , V	′ I/O	~ ~
3	input-o instruc	outp tion	n is prelin ut operati look-ahea formation	ons. À 1d feat	seco ture.	ond co Many	ompute / types	by manuer unit of peri	ean iphe	be adde ral equi	d. Th pmen	e fast t are a	add t availal	ime	shown	is ob	otaine	d by	mean	s of an
IBM 7090	nels. E	pute ach	32K core r which fe Data Cha have equi	eatures nnel a	s mu .cts a	s a se	read-w parate	rite-con input-o	mpu utp	ut unit a	e of a ind as	s many	y as te	n tap	e unit	s can	eight	7607	/ I/O / Data ed. Th	Chan-
BM 7080	of on-l	ble- ine	80-160K core 1K core word leng input-outp ature allow	th con out de	nput	s, incl	1.1μ ich has uding	a 1,000	ram Ipn	n printer	r. Ado	d time	assur	nes a	five-	charao	0 for m cter fi	any o	combi	nations taneous
5 UNIVÁC 1105	\$43,000		8-12K core		2	44μ	8μ	25	2	RWC	20	120	200	1203	60	600 ³	0	~v	/ I/O	
6	display	car	16-32K drun ely buffere 1 be attacl priority ba	d vers hed fo																
IBM 709	may be	e atl	4-32K core ater can hat ached to a cathode-	ave an a syste	auxi em, e	each c	of whic	h has t	of 2 wo	data ch	annel	s. Eac	eh cha	nnel	may	have	766 D up to	o eigl	ynchi it tar	e units
UNIVAC 1103A	\$35,000		4-12K core		2	44μ	8µ	13	2	RC, WC	l 10	120 240 ³	100	120 ³	60	600 ³	0	v	/ I/O	
8	accordi	ing †	16K drun ater utilize to word tin witch to a	s mag nes) to	o red	uce di	rum ac	cess tim	ne. 7	Гape bu:		and a								
CONTROL DATA 1604	A comp and pro	pute ogra	8-32K core er with two m interrup e to scan t	o instr pt feat	uctio	ons pe It is c	ompat	ible wit	h I	erlapped BM tape	l core	1300 mem s. MR	350 ory ba WC is	2004 nks f achi	or inc	10004 reased hroug	l spee	d, rea	/ I/O Il-time of mu	e clock,
RCA 601	\$32,000	\checkmark	8-32K core	56b	2 1	6μ	.9- 1.5μ	22-120	16	MRWC	63	6004	10004	1004		6004 9004	81	√ v	/ I/O	\sim
10	comput	tera	uter uses tre in para usly are fe	llel wi	thin	these	nstruc catego	ries. Ov	erla	apped co	re me	mory	banks	and t	-word he pro	basis ocessii	ig of e	liffer	ent pr	ograms
IBM 704	\$32,000		4-32K core	36b	1	24μ	12µ	15	1	RC, WC	10	250 ⁴		1004		1504 5003	3	v	/ O	\checkmark
11	able to	faci	iter can ha ilitate off-l 1 as a one	line pr	intin	ig sele	ction.	A catho	de-	ray tube	displ	ay is a	lso av	ailab	e for	l Tape outpu	t. Par	t of tl	ector i ne ari	s avail- thmetic
PHILCO 2000	\$30,000	\checkmark	4-32K core	48b	1	$15\mu^1$ 4.5 μ^1	10μ ¹ 2μ ¹	90	16	MRWC	256	20004	10004	1004	604	9004	32	v	/ I/O	√`√
· · · · · · · · · · · · · · · · · · ·	(32,768 increas	8 wo e in	asynchrono ords each) ternal spec ycle times.	are a ed. Th	vaila	with a ble.	a wide Overlaj	pped co	ore	memory	bank	s, mu	ltiple	mem	ory ba wo dif	anks a ferent	and sj core	pecial mem	instr ories o	uctions of 10 us
FOOTNOTES					2				.*	³ — Thi nect	ed to a	a magn	etic tap	e unit	vailabl indepe	e off-li ndently	ne onl y of th	y (i.e. e centi	, it can al con	ns Assoc. h be con- nputer). stics both

¹ — See remarks immediately beneath the computer data in question.
 ² — The IBM 1401 system (entry #28 in the chart) is available for use as an off-line input-output device.

nected to a magnetic tape unit independently of the central computer). 4 — This peripheral equipment is available with the same characteristics both on-line and off-line. 5 — The cost of magnetic tape units has not been included.

h

	GEN	ERAI	. CHARA	CTERIS	STICS	`	ITERNA SPEED	L MA	GN	IETIC T	APE		PHER/	AL E	QUIP Out		SPE	CIAL	FEA	FURES
	Average Monthly Rental	Solid-State	Storage Capacity and Type	Word Size	Instruction Addresses	Add Time	Average Access Time	Thousands of Char- acters per Second	Input-Output Channels	Buffering	Maximum Tape Units	Cards per Minute	Paper Tape Char- acters per Second	Cards per Minute	Paper Tape Char- acters per Second	Printer Lines per Minute	Index Registers	Indirect Addressing Floatina Point Arith.	Console Typewriter	Random Access File Random Inquiry
12 IBM 705	Mode	ls I a l III,	20-80K cor -word len and II by a 767 D ield.	igth co either	a 75	4 Tai	hich ca ce Cont	rol. a 7	77	Tape R	ecord	Coord	linator	, or	r. Mag a 760	Contr	ol an	are d d Stor	rage 1	olled in unit. In
UNIVAC II	\$28,000 Featu Unity	res ty per I	2K core wo instruct I for direct produce	etions p ct reco	er w rding	g of d	ata on r	nagneti	pes c ta	ipe, and	rward la paj	per-ta	pe to :	magr	d. Of netic-t	ape co	nvert	er wh	nich c	des the an also
14 IBM 7070 7074	progra by the	ım, e nun	5-10K core er which execute the ober of di when fou	feature e instru gits in	es pri uctio the f	ns in field t	the latt o be ad	er, and ded. In	the dire	en returi ect addr	n to the essing	e first is lin	at the nited_te	poin o sca	prog t of de tter a	epartu nd gat	witch e). Ac	ld tin	to a ne is v	second ariable
15 HONEYWELL H-800	\$22,000 A com	 pute	4-32K core r with fac lled Ortho ith a word	e 12d	3 r run cour	24μ nning nt, wh	6μ up to ei ien read	641 ght ind ing ma	16 epe gne	MRWC ndent p tic tape	64 rogran s in eit	2404 6504 ns con ther d	2004 10004 Icurren irectio	1004 2504 ntly. n. Th	60 It uses ne con	150 9004 an au nputer	tomat can b	e use	or cor	rection
16 BENDIX G-20	All ing gated rate of	out-o to co £ 240	4-32K core utput uni ontrol buf ,000 digit utput unit	ts may fers. V ts per s	ope arial econ	ole in: id. A j	struction	n- or off n lengt	lin h p	ermits 1	r prog nultip	le ind	ontrol. exing.	. Inp Nur	ut-ou neric	inform	pervi ation	sion o	can b be rea	ad at a
UNIVAC III	instruc Numei	ction ric in	8-32K core r featurin may proc formation ther featu	g a flez cess up 1 can be	to f	our d	ata wor	ds. Sta	nda	rd off-li	ne inp	out-ou	tpút u	nits	ecimal of the	UNIV	/AC]	ry ch ine a:	re ava	ers. An ailable.
BURROUGHS	hundre	ēd m	2-10K core r featurin illion digi Model 29	g a ma its of ra	gnet ando	m ac	cess me	mory a	re a	wailable	e. Care	d inpu	ıt-oułr							
19 RCA 501	A varia and re	able- verse	6-262K core word leng e read and acter field	gth con d dual	npute reco	ording	turing f g. Indire	ect add	ress	ing is li	rad) p mited	aralle to sca	atter an	sfer, nd ga	ather a	operati	ons. 4	$\sqrt{\frac{1}{\sqrt{1}}}$ pes w Add ti	vith fo	√ orward ssumes
20 GENERAL ELECTRIC 210	per mi	pute nute	4-8K core r which fo sorter-rea naracters.	eatures aders (d	s on- of wl	hich a	two-po	cket or	a t	welve-p	ocket	unit is	s availa	ible).	. The j	printer	1 rough can 1	1200 print r	I/O)-docu nagne	iment-
21NCR 304	reperto tion w	oire d ith tl	2-4K core r which u of microflo ne magne hieved.	ises tw ow, sin	o wo gle-a	addre	ss instru	actions.	Pa	ck and 1	al con Inpacl	mman k can	be use	lude ed to	sort, conde	ense n	umeri	ek, un c data	a in c	onnec-
22UNIVAC File Computer I	A searc	ch co	20 core 1K drun r which command for possible	n an hav or loca	e up ting	recor	ds on th	ie drun	ıge 1 is	incorpo	rated.	The d	compu	ter c						
23 UNIVAC SS 80/90	coded	deciı	4K drun 1K fast rt of the nal, some vailable.	operat	ction tions	can b	l indica pe perfo	rmed ir	ado 1 bi	nary. R	andon	n acce	ess dru	ıms (Rand	6004 lition t ex) at	3 o wo six to	rking 24 n	with nillior	√ binary n char-

	GENE	RAL	CHARACI	FERIS	TICS		ERNAL	M/	GN	ETIC TA	PE		PHERA		QUIPN		SPE	CIAL	FEA1	URES
		100					PEED					In	put	_ ! _	Outp	ut				
	Average Monthly Rental	Solid-State	Storage Capacity and Type	Word Size	Instruction Addresses	Add Time	Average Access Time	Thousands of Char- acters per Second	Input-Output Channels	Buffering	Maximum Tape Units	Cards per Minute	Paper Tape Char- acters per Second	Cards per Minute	Paper Tape Char- acters per Second	Printer Lines per Minute	Index Registers	Indirect addressing Floating Point Arith.	Console Typewriter	Random Access File Random Inquirv
24 BM 650	\$9,000	1. 1.032.03	1-4K drun	n 10d	11	.7m	2.4m	15	1.81.60 1	RC, WC	6	155-	60	100-		1504	<u>for solo</u> 3	~		
25	The la BCD 1 Selecte	mode or as a	60 core t of the i (six-bit c an off-line ximum of	nstruc harac e tape	ction ters) e edi	word or str tor. Tl	.1m indicat aight n	tes the iumeri	c fo	lress of rm (fou	the nor- r-bit of	250 ext ins charac	tructic ters).	250 on. T It is	ape re possib	cords le to	can b use th	e writ ie 774	4 Tap	n eithe e Dat
ONEYWELL	\$8,700	\checkmark	1-4K core	12d	3	220µ	8μ	641	3	RW	6	650	1000	100 250	60	900	3			
H-400 26	word f	lexibi	having so lity, i.e., at a rate	eight	alph	abetic	charac	eters, t	ne H welv	I-800. It ve decin	t offe nal cl	rs Ort naract	hotron ers, ar	ic co	ount, n 3 binai	nagne y bit	tic tar s. Nui	oes, a neric	nd th infoi	e sam matio
GENERAL ELECTRIC 225	\$8,000		2-16K core 8-32K drum	20b	1	40µ	20µ	15 55	7	MRWC	64	400	100 1000	100	60	600	3	$\sqrt{}$	0	V , ,
27	netical	e hyp ly en	hen prec coded do vith a tra	ision ocume	ents	are av	vailable	cludeo throu	ıgh	1200-do	cume	nt-pe	ction r-minu							
BURROUGHS	\$8,000		4K drun 80 fast	1 10d	1	1.7m	8.5m .85m	6	1	none	10	300	540	100	60	150	1	\checkmark	I/O	. 🗸 🕚
28	tape for	or up	system w to one mi ystem fea	illion	200-	ouffere charac	ed and eter rec	ords, a												
BM 1401	as an c	able-v off-line ter pe	4-16K core vord leng e input-ou er second ting.	th cou utput	mpu devi	ter usi ce for	ng vari the 701	able-le 70, 708	engt 30, a	h instruc ind 7090) syste	. With ems. A	Add tin	ne as	sumes	a five	-chara	acter	field.	A 500
29 RCA 301	\$5,000	√ .1	0-20K core	1a	2	189µ1	7μ	7.5	2	RC, WC	12	600	100	100	100	600	. 1	√ [.]		~
20	access featuri	is ava ng fa	vord leng uilable thr ster speed ve-charac	rough ls in a	disc rithn	Reco	rd File	s (up t	o fiv	e. each	with	a capa	city of	4.6	millior	ı char	acters). A si	pecial	l mode
30 DEC PDP-3	(25 mi	puter crosed	4-32K core which fe conds con with ligh	nplete	s 511 e), ar	10μ l word nd the	5μ ls of ma memor	15 ain me y is ex	4 mor cpan	y as ind	ex re	gisters 144 w	400 . The ords. A	mult An og	60 iplicat otional	ion ra featu	511 te is 4 re is a	10;000	I/O) per ode-ra	secon
BM 305	\$3,600 ⁵		100 core 2000 drum		2	30m	10m	15	1	RC, WC	.4	125	20 60	100		30-501 150	0		I/O	
32	which sions a	is ava ind cł	ter has a ulable in naracter a rmat con	200-i modu nalys	iles o is ar	of five e usua	to 40 r Ily mae	nillion le thro	cha ough	racters the 30	(avera 5 Cor	ige ac itrol I	ull in a cess tii Panel.	dditi me is	s 250m	nstruc). Inp	ut edi	iting,	logic	al deci
EL-TRONICS ALWAC III-E 33	\$3,600 ⁵ Two, t the op	hree o eratio	4-8K drum or four in n of the o	struct	ions	1m may b Magn	e conta	21 ained v pe unit	vith	RC, WC in one w n be sea	ord.	100 Hexac l simu	lecima	100 l not usly	60 ation n with c	150 nay be ompu	1 e used ter op	with	I/O out a ons.	ffectin
AUTONETICS RECOMP II	\$3,000	\checkmark .	4K disc 16 fast	40b		9.5m 1.49m	9m .95m						400		20	•	0	\checkmark	I/O	
34	output	. The	d compute 49 com ating poi	nands	h ma s are	agneti store	e dise r	nemor per w	y, co ord	ontrol co and fea	onsole ture	e with square	decim root	al re and	adout, absolu	and l te val	ogical ue in	echo struct	chec ions :	king o in boti
RPC 9000	\$2,500	\checkmark	72 delay	¹ 12a	1	.23m	.8m	52 1	15	MRWC	120	400	60 500		30 300	150 1000	0		I/O	\checkmark
	memor output	ry con units	using ma sists of n allow m ch rate. I	ickel utiple	wire e-inp	- magn ut-out	etrostri put and	ctive o 1 searc	lelay ch-o	y lines a n-conter	ınd is	s easil	storing y expa	indal	to one ole. Se	e mill parate	e buff	ers fo	or inp	out and
35 DEC PDP-1	A para	illel-c y is e	1-4K core ircuit con expandabl	npute	r wł	nich fe	5μ eatures rds. Op	logica	l ins	RC, WC struction ices incl	is, tw	elve	400 types o ode-ra	of sh y tuł	60 ifts, an be disp	nd ter olay w	0 n test ith lig	instr	I/O uction en, m	ns. Th

	GENERAL	CHARACTI	RISTIC		TERNAL SPEED	MA	GNETIC	TAPE	<u> </u>	PHERA iput	L <u>E</u> C	QUIPN Outp		SPECI	AL FEAT	URES
36	Average Monthly Rental Solid-State	Storage Capacity and Type	Word Size Instruction Addresses	Add Time	Average Access Time	Thousands of Char- acters per Second	Input-Output Channels	Buffering	Cards per Minute	Paper Tape Char- acters per Second	Cards per Minute	Paper Tape Char- acters per Second	Printer Lines per Minute	Index Registers Indirect Addressing	Floating Point Arith. Console Typewriter	Random Access File Random Inquiry
RPC 4000	\$1,800 √ The last hal repeat exect by one comm	ution comm	nand wł	nich al	8.5m 5.0m d indica lows gro	tes the oups of	addre: from o	ss of the	e next 28 succ	60 500 instruct essive v	ion. word	30 300 A des s to be	k-size e oper	1 d comp ated on	I/O uter featu within n	uring a nemory
37 IBM 1620 38	\$1,600 √ A variable-v resented by	20K core word lengt two decin	1d 2 h comp nal digit	560μ¹ uter w s. Mag	ith over	lapped apes m	1 memo ay be a	ry bank iddéd. A	250 s for in Add tim	150 acreased acreased acreased	125 d spe nes a	15 eed. A a five-o	lphab charao	0 etic cha cter field	I/O tracters a d.	re rep-
BENDIX G-15	\$1,500 ⁵ One part of differential use with and	analyzer a	n word : re availa	1.08m indicat ible. A	tes addr	.43 ess of 1 meric in	next in	, WC struction atput is	4 100 n. Magr comple	400 netic ta tely but	100 pes, fferec	60 cards, 1. Spec	100 grapl cial ac	0 n plotte cessorie	I/O rs, and a es permit	digital on-line
CONTROL DATA	\$1,500 ⁵ √ A desk-size The instruct time may be	d compute ion code a	llows no	ring pairing pa	ess, direo	15 30 circuitry ct addro	1 nor y and ess, inc	versatile	20 1300 e input dress, a	350 -output and rela	cap: itive	60 abilitie addres	1000 es for ss mod	0 √ periph des. Ma	eral equi	pment.
PACKARD BELL PB 250	\$1,200 ⁵ $\sqrt{1}$. The comman ment includ tive delay li	es card eq	e double	24μ -precia and a	1.5m .09m sion arit malog-to	2 hmetic, o-digita	1 nor variab 1 and	le-lengt	6 h mult o-analo	10 300 iply, div g conve	vide, erter	10 110 and so s. Inte	quare rnal s	1 root. P storage	I/O eripheral is magne	equip- tostric-
RPC LGP-30	\$1,100 A desk-sized time. An osc	4K drum d compute cilloscope o	r featur	ing an	interla	ced pat ontrol r	tern of egister,	word a instruc	ddress tion re	200 es on tl gister, a	ne dr and a	20 rum, w accum	/hich ulator	0 reduces	I/O memory	access
BURROUGHS E-101	\$900 A desk-sized are optional being marke	. Simplicit	using p y of pro	gramr	10m d progra ning and	amming 1 opera	g. Mult tor cor	iple par trol are	per-tape major	20 e input characte	and eristi	10 outpu cs of t	60 it and his eq	2 card in uipmen	I/O nput and t. (Machi	output ne now
MONROBOT XI	\$700 \checkmark Limited ran to any comb	1K drum dom acces pination of	s inquir	9m y is av nits, ar	6m vailable re time-s	via the shared.	drum	and on	15 e or tw		15 r-tap	20 be loop	os. Inj	out-outj	1/0 out facilit	

EXPLANATION OF COLUMN HEADINGS

Average Monthly Rental: Rough approximation of what a customer might expect to pay for a complete system with basic peripheral equipment and tapes when available. With so many options available on every system, no precise standard of cost measurement is possible. The figures given should not be used for direct comparison of competitive equipments.

Solid-State: Checkmark indicates that the central system contains few, if any, vacuum tubes. Presumably this, in turn, implies greater reliability, smaller size, lower power requirement, and less heat generation than would be the case were vacuum tubes used.

Storage Capacity and Type: Number of words of addressable internal storage available, K representing "thousand" (e.g., "16-262K core" for the RCA 501 indicates that the internal storage consists of magnetic cores and that from 16,000 to 262,000 words are available at the user's option, a word in this case being a single alphabetic character as shown in the Word Size column). "Fast" indicates a serial-type, fast-access secondary storage, found primarily in drum computers.

Word Size: Number and type of digits comprising one word in storage. (a = alphanumeric, d = decimal, b = binary)

Instruction Addresses: Number of separate storage addresses in a conventional instruction.

Add Time: Time required to acquire and execute one add instruction, in millionths ($\mu = \text{microseconds}$) or thousandths (m = milliseconds) of a second. In the case of drum machines, where the add time is lower than the average access time, maximum optimization has been assumed. Average Access Time: Storage cycle time (including, for example, half of the drum revolution time in the case of drum storage) in millionths (μ) or thousandths (m) of a second.

Thousands of Characters per Second: Transfer rate from computer to tape or vice versa, measured in six-bit characters (one alphabetic, one decimal, or six binary digits) unless otherwise noted.


Input-Output Channels: Number of separate groups of magnetic tapes, usually with a separate buffer for each channel.

Buffering: Combinations of the three operations of reading magnetic tape (R), writing it (W), and computing (C), that can be performed simultaneously. MRWC indicates that multiple reading and writing is possible simultaneously with computing.

Maximum Tape Units: Maximum number of tape units connectable to and addressable by the computer, without regard to simultaneity.

Peripheral Equipment: Speed of each available punched card, punched tape, and printer equipment available. See footnotes for meaning of superscript numbers.

Special Features: Checkmark indicates that some form of the special feature in question is obtainable. In the case of index registers, the maximum available number of such registers is shown, while in the case of console typewriters, O and I/O are used to represent typewriters usable for output or both input and output. Floating point arithmetic can, of course, be programmed in any system in which it is not available as a built-in feature; only built-in features are marked here.



INTEGRAL-INTERLACE

(2000) SERIES: Two inline head stacks (with interlaced channels) mounted on integral "H" block record more channels per inch of tape width, while maintaining high output per channel and strong shielding against channel crosstalk. Patented "gap-mounted" feature ensures accurate location of each stack. IRIG telemetering standard available (exclusive design maintains IRIG time relationship despite normal head wear). Identical (non-interlaced) stacks can be used in redundant analog applications.

INLINE (4000) SERIES: Records or reproduces simultaneously on many channels of a single tape or drum. Precise perpendicularity and colinearity of gaps and accurate track width and location with reference to other tracks and base assures reliable data transfer to and from media. Base and full metal-face machined for correct azimuth and contact angle (standard and special base mountings available).

GAP-MOUNTED®(5000) SERIES: Unique head stack mounting permits quick interchangeability without critical adjustment of head azimuth, contact angle or gap perpendicularity. Adjoining faces of head and mounting structure are lapped with reference to the gap line. Mounting structure is adjusted permanently and four set screws hold head in precise location.

REDUNDANT (6000) SERIES: Two identical head stacks are mounted opposite each other in a single structure, with closely spaced gap lines (down to .150 inch). Digital data recorded by first stack is read for reliability check by the second stack. Close spacing between gaps reduces storage capacity required in checking register.

SIMPLIFY RELIABLE RECORDING SYSTEM DESIGN WITH ...

optional characteristic" magnetic heads

An analysis of present usage and future trends in magnetic recording heads, transports, media, and associated electronics indicates areas for partial standardization of these interdependent components. Within the framework of these partial standards, Clevite offers "optional characteristic" magnetic heads to simplify the design of reliable analog and digital recording systems.

These new designs provide a choice of electrical characteristics. Four basic mechanical configurations are available in six compatible tape formats with track widths from .020 inch to .050 inch, and spacings of .050 inch to .140 inch. These provide from 7 to 20 inline channels per inch.

Detailed mechanical drawings and specifications plus actual electrical performance data are available before the fact. This allows the design engineer to predict reliably the overall recording system performance.

Clevite continually produces beneficial design improvements in such areas as high resolution and flux-responsive readout, and high-efficiency record structures. As these developments are field-proved they are adopted in Clevite "optional characteristic" designs. These dynamic standards thus offer recording system designers magnetic heads that include up-to-date advances in recording technology.

Write today for Bulletin 9398 on Clevite "Optional Characteristic Magnetic Heads"



37TH AND PERKINS

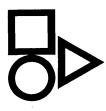
CLEVITE CLEVELAND 14, OHIO

		ELECTRICAL CHARACTE	RISTICS			
	Designation	Description	Inductance (maximum)	Gap Length	Bias Current*	Record Current**
00	ARL	Low impedance record head. Used with transistor driver.	1.30 MH	.0005″	6 to 20 MA, up to 1 mc	0.7 MA 8db below saturation
ANALOG	ARH	High impedance record head. Used with vacuum tube driver.	10 MH	.0005″	2 to 4 MA, up to 500 kc	0.2 MA 8db below saturation
	APH-ACH	High impedance playback head or combination record/ playback head.	80 MH	.00025″	1 MA up to 60 kc	.09 MA
	ACL	Low impedance combination record/playback head for use up to 100 kc at 60 ips with 400 kc bias, or to 200 kc at 120 ips with 1 mc bias on half winding.	15 MH	.00025″	2.5 MA	0.1 MA
AL	DRL	Low impedance record head. Used with transistor driver. 12 volts single ended, or 6 volts double ended.	4.5 MH	.0005″		9 MA peak
DIGITAL	DRH	High impedance record head. Used with vacuum tube driver. Used as playback with DRL head.	55 MH	.0005″		3.5 MA peak
ā	DRP	Redundant record playback head.	18 MH	.0005″ each		4 MA peak

DIVISION OF

November/December_1960

19



new products in DATAMATION

datacom

This electronic display and control link accepts digital information at line speed, automatically translates it to ordinary alpha-numeric characters and presents a cathode ray tube display. As the information is being displayed, the



operator may approve its contents, or he may alter them in part or in total by striking a standard typewriter keyboard. Both incoming and outgoing records are held in the display unit until the operator punches the send button, causing the unit to retranslate the information to coded form and transmit it automatically to the computer or other equipment. Capable of receiving and sending digital data at speeds of approximately 3600 characters per second, the unit provides automatic interface matching between data processing units or between communications and data processing systems. The complete unit is packaged on a desksize console. THE ELECTRADA CORP., Northrop Bldg., 9744 Wilshire Blvd., Beverly Hills, Calif.

CIRCLE 200 ON READER CARD

magnetic shift register elements

A new magnetic shift register element that can operate at low power levels and permits extremely dense packaging of components, can be assembled in modules with up to ten elements per inch. Its wafer construction permits assembly of shift registers of any desired length, and is adaptable to semi-automatic fabrication and testing techniques. Initial electrical design of the serial driven, gated transfer element permits operation at an information rate of 100 kilocycles per second at a peak shift pulse power of only 0.1 watts. With all of the component parts arrayed in a single plane instead of the conventional three-dimensional assembly, the shifting function is accomplished with a single turn on each magnetic core. GENERAL ELECTRIC CO., 212 N. Vignes St., Los Angeles 12, Calif. For information: CIRCLE 201 ON READER CARD

digital computer

The E103 combines all of the features of the E101 with data processing capability, according to the manufacturer. An accounting machine printer and a new control unit will be standard equipment on the E103. The machine's problem-solving capabilities may be extended by optional paper tape and/or punch card equipment for input and output. The general purpose computer also will feature a magnetic drum memory with storage capacity for 220 word (12 digits plus sign). Simplified external pinboard programming permits use of the computer with a minimum of operator training. BURROUGHS CORP., Equipment & Systems Div., Detroit 32, Mich. For information:

CIRCLE 202 ON READER CARD

processing unit

A new portable data processing unit permits "on-the-spot" processing of IBM cards. The unit, while punching IBM holes, simultaneously prints on the card, inline with the punched holes, a number identifying the "tabulating value" of the



hole. An all-electric unit, it allows the insertion of variable data on an IBM card, directly at the source. It is available in two production models, will punch and print 40 columns (model A) or 80 columns (model B). VARIFAB. INC., High Falls, N.Y. For information: CIRCLE 203 ON READER CARD

printed circuit module

A new transistorized printed circuit module translates four bit binary codes to decimal. Called the CM-104 circuit module, it is designed for plug-in mounting and contains ten AND-gates with inverters. Eight input lines enable a four-bit binary code and its complement to be entered for translation. To define a decimal number in binary form, four binary inputs to each not-and gate are necessary. The inputs are obtained by appropriate combinations to the eight inputs. The output of each not-and gate is a binary voltage representing one decimal number. DATEX CORPO-RATION, 1307 S. Myrtle Ave., Monrovia, Calif. For information: CIRCLE 204 ON READER CARD

transistors

Two series of gemanium alloy junction transistors designed for use in computers at increasing frequencies have been announced. The NPN and PNP types, eight in all, have the following maximum ratings: Collector to base voltage -25V, emitter to base voltage -25V, collector current -300 MA, power dissipation in free air - 150MW, and temperature range $-65^{\circ}C$ to +100 C. SYLVANIA ELECTRIC PRODUCTS INC., a Subsidiary of General Telephone and Electronics Corp., 730 Third Ave., New York 17, N.Y. For information:

CIRCLE 205 ON READER CARD


line programming rack

A line programming rack can handle a large number of signal lines and also features change of programming in a matter of seconds. Model 254 line programming rack can crosspatch and/or terminate 2360 signal lines for data separation and data presentation equipment, an unusual amount for the size of the programming rack. Rapid change in programming, which can be accomplished in seconds instead of hours, is made possible through the use of a color coded programming panel and taper pin connections. Another feature is that all rear terminations are located on swinging doors for easy access. A total of 575 patch cords are supplied and a color coded removable programming patch panel is used. E D P CORPORATION, 3501 S. Orange Blossom Trail, Orlando, Fla. For information:

CIRCLE 206 ON READER CARD

binary decade counter

A transistorized binary decade counter, model 11G, is designed to count in the 1-2-4-8-mode. The unit provides compatibility with the IBM data coding. Complementary outputs in the form of



direct collector connections enable up to three milliampere loading for many external logical manipulations. Designed to operate from zero to 100 KC the counter supply voltage may be varied by over 2 to 1 margin. This feature

new from Clary

Now from Clary comes a revolutionary new direct entry keyboard!

It's flexible – works with any checkout, data-logging, testing, or other system; with any computer; with any digital instrument...can be rack or console mounted.

It's versatile – features a 10-key keyboard, with up to 30 control keys. (Standard model shown has 5 control keys.) Indicator lights are available for special applications.

Okan'

It's easily adaptable – requires no outside technical help for integration into existing systems.

It's reliable-made by the company, with over 20 years' experience in designing and manufacturing precision keyboards.

It's low in cost—lower in initial cost, lower in maintenance and repair costs.

For complete information on how this Clary input keyboard can fit in your system, simply write direct to the Clary Electronics Division and state your requirements.

a data input unit that fits in any system!

November/December 1960

Clary

CORPORATION

San Gabriel, California

Invaluable but useless

• • • until the intelligence taped by the computer is printed out in alpha-numeric form. A backlog of unprinted tapes can tie up equipment, manpower and critical programs.

This bottleneck can be relieved by an Anelex Print Station[®] which has been specifically designed for "off-line" use with heavy duty commercial and scientific computer systems, currently operating without the advantages of Anelex High Speed Printers.

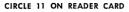
Anelex Series 56-160 High Speed Printers are used in the Anelex Print Station. At printing rates of 667 and 1000 lines per minute with full 47 character font, these Printers handle forms from 4 to 20 inches wide and up to 22 inches long ... single or multiple copies, preprinted forms or card stock.

The reliable performance of Anelex High Speed Printers is proven by ten years experience and assured by their use at Scientific, Military, Commercial, Industrial and Banking installations.

for further information, write or telephone

ANELEX CORPORATION

150-1 CAUSEWAY ST., BOSTON 14, MASS.



NEW PRODUCTS . . .

permits application of the model 11G to existing power sources in the range ± 7.5 volts to ± 17 volts. It is constructed in conformance with MIL-STD-275. ELECTRONICS COUN-TERS, INC., 155 Eileen Way, Syosset, L.I., N.Y.

CIRCLE 207 ON READER CARD

digital tape transport

A new, low speed digital tape transport, model DT 10, will read, write, or read after write from 0.1 to 15 inches per second in specifically selectable speeds or continuously variable speeds controlled manually or remotely for any type computer format. Constant tape tension is insured by separate reel



servos. Uni- or bi-directional fast stopstart modes are possible for all types of programs. Both fast forward and fast reverse modes are servo controlled for constant tape tension, thus assuring gentle tape handling. SHEPHERD IN-DUSTRIES, INC., 103 Park Ave., Nutley 10, N.J. For information: CIRCLE 208 ON READER CARD

transistor

The 2N769 MADT switching transistor features an 800 mc gain bandwidth product, low hole storage factor, and low emitter and collector diode capacities. The new PNP germanium units are intended for usage in saturated switching circuits at switching rates up to 300 mc. The transistor is displayed in a 150 mc binary counter. The circuit is resistor-capacitors coupled and sinewave triggered through three steering diodes. A 75 mc output is shown on an oscilloscope. PHILCO CORP., Lansdale Division, Lansdale, Penna. For information:

CIRCLE 209 ON READER CARD

high-frequency current probe The P6061 ac current probe and type 131 amplifier constitute a current-detecting system for use with a wideband oscilloscope. This system provides accu-

DATAMATION

ANELEX

New from Royal Precision...RPC-9000

THE LOWEST-PRICED COMPLETE DATA PROCESSING SYSTEM ON THE MARKET TODAY!

Economical design: The new, completely-transistorized RPC-9000 is designed for serial mode of operation. This feature utilizing magnetostrictive delay lines for high-speed memory permits great reduction in original equipment costs. Tape transports using continuously revolving loops of magnetic tape rather than "start-and-stop" techniques further cut initial investment.

Efficient operation: The RPC-9000 processes data "in line." Data are accepted in random order, and all affected records are automatically updated in a single uninterrupted sequence of operations. No batching or sorting is necessary. Data are recognized by content, not location. This eliminates the need for location codes, and allows efficient utilization of storage capacity. Eight separate records are searched simultaneously. Completely buffered input-output permits simultaneous operation of all system components.

Tailored to your needs: With the RPC-9000 you buy the exact amount of data processing you require. Start with the basic system—computer, tape-


typewriter, magnetic tape storage unit. Then, as your volume grows, you can add high-speed papertape punches and readers; punched card readers; line printers; additional tape typewriters; more magnetic tape cartridges; more internal memory. You can operate up to 30 of these devices at the same time.

Economical in use: The RPC-9000 is designed for ease of operation and maintenance. It uses power from any ordinary wall outlet, requires no air conditioning or site preparation. This low-cost system will perform the full range of your data processing needs. See your nearby Royal McBee Data Processing Systems Sales Representative without delay, or write to the address below for comprehensive brochure.



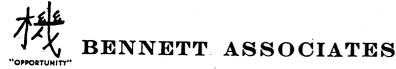
Royal Precision Corporation

Royal Precision—producers of the LGP-30, the RPC-4000 and the RPC-9000—is jointly owned by the Royal McBee and General Precision Equipment Corporations. Sales and service are available coast-to-coast, in Canada and abroad through Royal McBee Data Processing Offices.



MARKETED BY ROYAL MCBEE, DATA PROCESSING DIVISION, PORT CHESTER, N.Y. If you have sales ability, and are interested in electronic data processing contact your nearest Royal McBee Data Processing Office, or write Sales Administration Director, Royal McBee Corporation, Port Chester, New York.

CIRCLE 12 ON READER CARD



EXECUTIVE SEARCHES - INDUSTRIAL RELATIONS PSYCHOLOGICAL TESTING COMMERCIAL TRUST BLDG. • LOCUST 3-4830 PHILADELPHIA 2, PENNSYLVANIA

Dear Mr. Engineer:

We are pleased to report that the new and separate division of Bennett Associates, formed specifically to serve *YOU*, has been accepted whole heartedly by the Computer Industry. As a result of this we are, frankly, being overwhelmed with unique and unusual opportunities in the Computer Industry at *all levels*. We should like to take this opportunity to suggest that those of you interested in availing yourselves of these unique opportunities contact us immediately.

Bennett Associates will attend the Eastern Joint Computer Conference at the Hotel New Yorker, December 13 thru 15, 1960. You are cordially invited to visit our Suite and meet the members of our organization, particularly those responsible for the opening of our new Computer Division. Please see the Special Show insert for our two page display. We will be delighted to program confidential interviews with our client companies for those of you who are attending this show. Please call collect LOcust 3-4830, Philadelphia, Pa. to avail yourself of this service.

To receive full details of our service and our Engineer's Lifetime Scale, please contact us at the above address.

Once again, thank you for your fine response to our new Division.

Sincerely, BENNETT ASSOCIATES

WALLACE President


P.S. May we suggest you address your queries directly to us or better still call collect LO 3-4830, Phila., Penna. during the day or Windsor 5-8092, Edgely, Penna. after 7:00 P.M. in the evenings and on the week-ends.

CIRCLE 72 ON READER CARD

NEW PRODUCTS...

rate displays for observation and measurement of current waveforms of low amplitude and fast risetime. Current range is 1 ma to 10 amps. Passband, with a 30-mc oscilloscope, is 50 cps to 17 mc. A second system comprises the P6061 with a passive termination. Although less versatile, the system provides observation and measurement of current waveforms at frequencies to 20 mc and sensitivity of either 2 or 10 ma/ mv. TEKTRONIX, INC., P.O. Box 500, Beaverton, Oregon. For information: CIRCLE 210 ON READER CARD

analog-to-digital converter The BDA-6 is an accurate digital-toanalog converter available as standard plug-in etched modules. Each module contains 6 stages and can be used as a 6-bit converter. Two identical modules can be interconnected to form a 12-bit



converter, with 0.1% accuracy. Settling time for a full scale voltage change, 10 volts, is 2 usec. The converter can be driven by stroke gates and flip-flops. Output impedance of the converter is 2250 ohms. ABACUS, INC., 3040 Overland Ave., Los Angeles 34, Calif. For information:

CIRCLE 211 ON READER CARD

digital computing units

A new series of low-cost digital computing units is used in data-processing and other equipment where computations are desired but the complexity of a costly general-purpose computer is not needed. The model 3-300 series perform on-line digital computations in any mode-addition, subtraction, multiplication or division. These fully-transistorized units are adaptable to any type of digital system and will handle various data codes. Each unit includes its own power supply, internal programming and control, and self-checking circuitry. APPLIED DEVELOPMENT COR-PORATION, 12838 Weber Way, Hawthorne, Calif. For information:


CIRCLE 212 ON READER CARD

generator and display system A new character generation and display system provides generation and display of symbols, alphanumeric characters, or any arbitrary pattern of lines on the face of a cathode ray tube or other projection G-15 COMPUTER YOU CAN

WITH THE BENDIX

THERE IS NO NEED TO DELAY that important decision to install a computer. At a low initial investment... without adding special personnel or facilities, you can *start now* to provide your firm with the money-saving

speed and precision of proven electronic computation. • And you can inaugurate your computer program with the foreknowledge that the G-15 can be easily expanded, easily adapted to your computational growth...without re-programming, without awkward modifications. You know from the beginning that your G-15 will be able to easily assimilate the full range of input-output devices-paper tape, punched cards and magnetic tape, in addition to special code conversion, printing and graphic output units...all proven in a wide variety of applications. Simplified, minimum-cost application expansion is made possible by an extensive library of Bendix routines and automatic programming systems. • Thus, with equal efficiency, the G-15 has served a one-man company and corporations of many thousands. More important, that one-man company has grown to a team of 47-still economically served by an enlarged G-15 system. • These facts point to the practical economy and ease of initiating your data processing program...moving from a low cost basic G-15 computer to a powerful, integrated medium-scale system, capable of spanning the full range of scientific and commercial applications. They make clear that there is a G-15 system to match your data processing requirements ... starting now.



Engineers, Scientists...

America's top employers are here to talk to you about your future...



The New York Trade Show Building 8th Avenue at 35th Street, New York City December 13, 14 and 15 (10 a.m. to 9 p.m.)

The CAREER CENTER is an employersponsored vocational information facility offering on-the-spot interviews to scientists and engineers.

Free Services

 Talk to employer representatives on the spot – in private interview rooms.

• Browse through current openings listed by scores of leading employers. See movies of their actual operations and facilities.

• Confidential registration. Every employer sees your qualifications – but not your name ... and you meet only when there is mutual interest.

• Ideal location! Just across the street from the Eastern Joint Computer Conference – and convenient to all public transportation – plus free parking if you drive.*

■ Proved and approved! Recent CAREER CENTERS in New York City and Los Angeles resulted in more than 20,000 personal interviews for engineers and scientists – a high proportion at the Master's and Ph.D. levels.

Plan to attend ... or write for your free copy of CAREER, with more than 100 pages of current job leads plus the same confidential registration form used at the CAREER CENTER. Address: CAREER CENTER, Department NY-A, 15 West 45th St., New York 36, N.Y.



The New York Trade Show Building 8th Avenue at 35th Street, N. Y.

*Present your parking receipt at the CAREER CENTER


NEW PRODUCTS . . .

tube equipment. Characters or symbols are formed as a sequence of closely adjacent luminous dots, which are held motionless at the required deflection positions to form a precisely defined spot and then instantaneously deflected to the adjacent position. Simple resistor networks divide a single reference voltage into the desired X, Y coordinates for each spot. A high speed stepping switch selects resistors required to generate a symbol. GENERAL PRECI-SION, INC., Link Division, Binghamton, N. Y. For information:

CIRCLE 213 ON READER CARD

recorder/reproducer

A five-pound magnetic tape recorder/reproducer will record, reproduce and erase teletype communications between the ground and a satellite. It has a capacity for recording five minutes on one channel at 30 inches per second, after which the tape can be reversed and will reproduce on the return. Erasing will be accomplished by a permanent magnet erase head both after reproduce and before record to

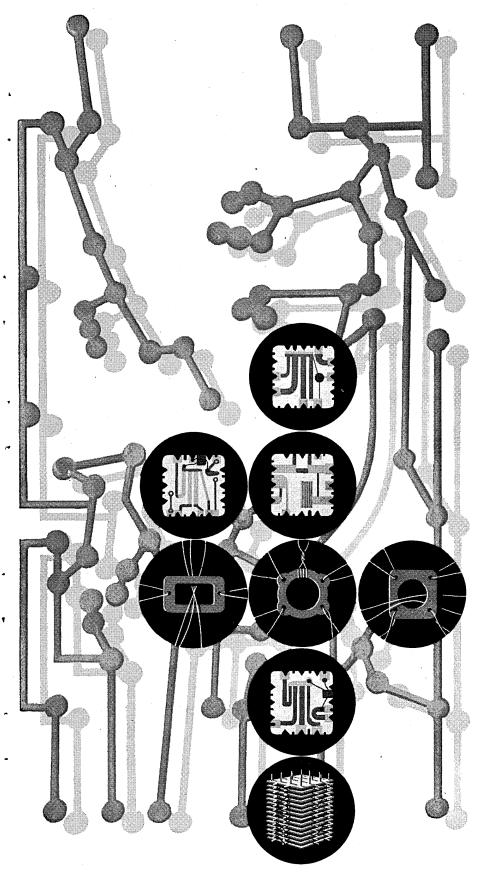


insure reliability. The tape unit includes a tape remaining indicator that transmits its information to the ground along with its communication data. All electronics use solid-state components and include record and reproduce amplifiers and a power supply which converts dc to ac for the drive motor and regulates the dc supply. CONSOLI-DATED ELECTRODYNAMICS CORP., 360 Sierra Madre Villa, Pasadena, Calif. For information:

CIRCLE 214 ON READER CARD

transducer equalizer

A new transducer equalizer provides a method to receive and observe in real time, as well as to accurately record analog data otherwise masked and destroyed by the limitations of the measuring system. It virtually eliminates undesirable ringing which results from the excitation of the transducer at or near the natural resonant frequency. Essentially an analog computer, it performs by inserting into the data a complex transducer function which is reciprocal of the transducer transfer function. Designed for on-line



ADVANCED COMPUTER RESEARCH AT LOCKHEED

Challenging new concepts in the computer field are being investigated at Lockheed's Missiles and Space Division research laboratories in Palo Alto, California. Important progress is being made in pure and applied research as well as in the development of new and unusual design concepts.

Advanced research programs are being carried on in such areas as: Switching theory • Modular codes • Logical design • Mechanical language translation • Digital system theory • Ferrite-wire logic circuits • Tunnel diode circuits • Microwave digital techniques • Magnetic thin films • Micro circuitry

Engineers and Scientists who are able to make contributions in these areas are invited to write to: Research and Development Staff, Dept. L-46, 962 West El Camino Real, Sunnyvale, California. U.S. citizenship or existing Department of Defense industrial security clearance required.

Lockheed

MISSILES AND SPACE DIVISION

Systems Manager for the Navy POLARIS FBM; The Air Force AGENA Satellite in the DISCOVERER, MIDAS and SAMOS Programs

SUNNYVALE, PALO ALTO, VAN NUYS, SANTA CRUZ, SANTA MARIA, CALIFORNIA CAPE CANAVERAL, FLORIDA • HAWAII

when responding, a mention of DATAMATION would be appreciated



use, it can also recover data and thereby simplify this operation. Principally used with high-response data acquisition systems, it analyzes and records high-speed changes in pressure, temperature, acceleration, and luminosity. TELECOMPUTING CORP., 12838 Saticoy St., North Hollywood, Calif. For information:

CIRCLE 215 ON READER CARD

NEW PRODUCTS...

electrostatic printer tubes

Four new electrostatic printer tubes can translate electronic signals into printed words and pictures on paper. The high speed tubes can print 20,000 characters per second or more than 10,000 lines of computer output information a minute. The new tubes resemble flattened cathode ray picture tubes with wire matrices resembling stubby beads across their faces. Wires, .001 in. thick and spaced 250 to the inch, extend brush-like through the faces of the tubes. Two of the new

HERBERT HALBRECHT ASSOCIATES, INC.

Management Counsel - Executive Recruitment

576 FIFTH AVENUE NEW YORK 36, NEW YORK PLAZA 8-2000 REPLY TO: 332 SOUTH MICHIGAN AVENUE CHICAGO 4, ILLINOIS HARRISON 7-2876

Gentlemen:

Halbrecht Associates, Inc. currently assists over 200 firms which have Electronic Data Processing and/or Operations Research programs. Many of our clients are large corporations with already established EDP activities, but a growing amount of our search effort is being given to medium size companies with new or small but expanding departments.

In the past 18 months, we have successfully completed assignments for 47 of our clients. However, more than twice that number of firms still have positions available for qualified EDP professionals.

Halbrecht Associates, Inc. specializes in recruitment and placement in the fields of:

ELECTRONIC DATA PROCESSING

OPERATIONS RESEARCH

MATHEMATICAL SCIENCES

SCIENTIFIC MANAGEMENT

We would invite the opportunity of reviewing the resume of any professional who is serious in his intent to make a change. We will send to all respondents, a detailed list of specific employment opportunities we are currently seeking to fill throughout the United States. Also, we will furnish to him a position appraisal form which he will find helpful in objectively evaluating the various employment opportunities that we refer to him. All of the firms with which we work pay our charges and in no case does any applicant have any financial obligation to Halbrecht Associates, Inc.

All replies will be acknowledged.

Very truly yours,

Herbert Halbrecht

P.S.

WE WILL LOOK FORWARD TO MEETING AS MANY OF YOU AS POSSIBLE AT THE EJCC IN NEW YORK CITY AT THE HOTEL NEW YORKER BETWEEN DECEMBER 11 AND 15. MAY WE HEAR FROM YOU PRIOR TO CONVENTION TIME SO THAT WE MAY ASSURE INTERVIEW ARRANGEMENTS WITH OUR CLIENTS AS WELL AS WITH OURSELVES.

CIRCLE 74 ON READER CARD



tubes were designed for label and short copy printing. The other two can print electronically-stored or transmitted information on full-page sheets. All four of the tubes employ a medium persistence green fluorescence and have magnetic deflection and focusing. RAY-THEON COMPANY, 55 Chapel St., Newton, Mass. For information:

CIRCLE 216 ON READER CARD

digital display

A new digital display employs the stroboscopic principle to provide an inline, in-plane, white-on-black display. Through the use of a unique shutter arrangement, a single diode-encoding matrix is shared by all columns. Because of its speed, a single display can be used to sample several inputs on



command, thus replacing as many as fifteen individual displays of existing types. Since this unit operates directly from the output register of a computer, counter or allied equipment, intervening circuitry is rarely required. GENERAL PRECISION INC., Kearfott Division, 1150 McBride Ave., Little Falls, N.J. For information:

CIRCLE 217 ON READER CARD

logic circuit plug-ins

A new series of 2011 five megacycle Logix Blocks, is a complete set of high speed, logic circuit plug-in cards, for layout and assembly of digital computers, data processing equipment, high speed magnetic memories, digital communication links, digital simulation and related equipments. Transistor operated, with data rates from dc to five megacycles, these new circuit modules feature gates, flip-flops, inverters, amplifiers, and pulse generators. RESE ENGINEERING, INC., 731 Arch St., Philadelphia, Penna. For information:


CIRCLE 218 ON READER CARD

stepping relay

A new midget stepping relay is available for multiple applications including use in computer circuits. High contact rating: three amps resistive, one amp inductive made possible by contactor action, dual make-break, positive circuit isolation contact mechanism. The units eliminates wiping contacts, bridged circuits and, in most applications, slave relays. It operates on continuous duty from 3 to 230 v.d.e.; continuous rotation-up to 30 steps per second. No reset is present in production items which include: dc continuous duty; ac intermittent duty; ac continuous duty now in the development stage. GUARDIAN ELECTRIC MFG. CO., 1550 W. Carroll Ave., Chicago 7, Ill. CIRCLE 219 ON READER CARD

tape verifier, duplicator

Model 1429, used in conjunction with punched tape readers and perforators, automatically duplicates and verifies or verifies and duplicates error free tapes

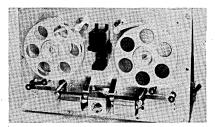


in one operation. The new unit handles tapes from one through eight channels in any code structure. The 1429 will verify duplicate at 60 ch/sec and failure to verify automatically stops the duplication function without punching an error character. Characters in disagreement are displayed for possible correction. Electrical requirements – 115V, 60 cycle AC at approximately four amperes. TALLY REGIS-TER CORP., 1310 Mercer St., Seattle, Wash. For information:

CIRCLE 220 ON READER CARD

punched tape reader

A high-speed punched tape reader capable of stopping on character at the normal tape reading rate of more than 200 eight-bit characters per second is now available. The unit will read characters on punched one-inch Mylar or paper tape, with a tape capacity of 550 ft. An optical scanning system reads the



characters without stopping the tape. Photo-sensitive silicon diodes and completely transistorized circuits provide dc response characteristics in the data channels. WESTREX RECORDING EQUIPMENT DEPARTMENT, 6601 Romaine St., Hollywood 38, Calif. For information:

CIRCLE 221 ON READER CARD

data originator

The first source data originator designed exclusively for data processing in accountancy is available in both singleregister and duplex models. Compatible



Includes everything needed to perform a wide variety of logical operations

Now Digital offers a basic selection of 500 kilocycle logic circuit packages which can be used to design, test and demonstrate up counters, down counters, four-bit shift registers, decimal decoders, Gray-to-binary decoders, two-binary-digit adders and subtracters, and other similar digital pulse apparatus.

Graphic front panels (a Digital first) permit all logical interconnections to be made quickly and easily by means of handy stacking banana-jack patch cords. And the units can be assembled and reassembled in any number of different combinations in the plug-in mounting panel.

Included in the Basic Kit are nine DEC Digital Test Equipment units one inverter, one diode nor, four flip-flops, one delay, one clock, and one pulse generator — and the necessary accessory equipment — power supply, power cable, mounting panel, and one hundred patch cords. Other Building Blocks from Digital's fully compatible 500 kilocycle, 5 megacycle and 10 megacycle lines can be added to increase the versatility of this unique new kit.





Complete Kit (FOB Maynard) \$1038

WEST COAST OFFICE • 8820 SEPULVEDA BOULEVARD • LOS ANGELES 45, CALIFORNIA CIRCLE 27 ON READER CARD

WHICH COMPUTER?

Before you make the decision here are 9 significant facts about Control Data's Customer Services

From the very beginning of your studies... these services are provided:



1. SYSTEM PLANNING

Control Data provides system analysts to assist your personnel in determining system procedures, techniques, and operations.

2. FEASIBILITY STUDIES

Control Data's technical representatives present the facts and answer questions for your feasibility committee about the capabilities of the 1604 Computer and its use in your system.

3. APPLICATION STUDIES

Control Data's application analysts assist you in making the necessary timing analyses, in perfecting optimization techniques, in obtaining subsystem utilization, in performing operational evaluation for your system.

After you have selected the 1604 Computer... these complete customer services are also yours:

4. PROGRAMMING ASSISTANCE

Control Data provides programming assistance to help you obtain the most efficient programs possible. Of course, large numbers of 1604 programs are automatically yours. These include standard service library routines, debugging routines, mathematical functions written in both fixed and floating point arithmetic, input-output routines, tape handling routines—as well as assemblers and simulators.

5. FORTRAN II COMPATIBLE COM-PILER—Control Data provides the Fortran II Compatible Compiler, which will accept any problems written in Fortran language.

6. COMPUTING CENTER FACILITIES Control Data provides your programming personnel the facilities of a high-capacity computing center *while your 1604 Computer is being built*. The center includes the large-scale 1604, the desk-size 160, and complete line of peripheral equipment. Your personnel are also assisted as they assemble, check-out, or time your system programs.

7. CUSTOMER TRAINING COURSES In Control Data's regularly scheduled classes, your personnel are trained in programming, maintenance, and operation of the 1604 Computer. Equipment in the computing center is used by customer trainees as a regular part of the course work.


When your 1604 is installed...

8. INSTALLATION—Installing the 1604 Computer and associated equipment is the responsibility of the *same* project engineer and team who "lived" with the computer during its assembly, check-out, and pre-delivery acceptance tests. *Average installation time is 5 days*.

9. MAINTENANCE—Control Data provides comprehensive maintenance with either the rental or purchase of the 1604 Computer. If you elect to rent a 1604, Control Data places a maintenance team on your site—on call 24 hours a day. Where the 1604 is purchased, Control Data provides complete maintenance under contract, or a technical representative to assist and advise your maintenance personnel.

Other significant facts

Control Data's advanced, large-scale 1604 Computers have been customer-operated an average of 72.3 hours per week since acceptance—with an uptime of 98.5%. The 1604 costs hundreds of thousands of dollars less than comparable computers.




FOR COMPLETE INFORMATION about Control Data's customer services and full-line of completely transistorized computers, Phone FEderal 9-0411 ... wire or write: MR. GEORGE S. HANSON, Director of Sales



When responding, a mention of DATAMATION would be appreciated.

November/December 1960



with data processors of all service bureaus, the portable accountants' program machine universalizes source data origination in processing for accountants. The machine features automatic repetition of all code information, eliminating the need for re-indexing repetitive reference numbers. MONROE CALCULATING MACHINE CO., INC., Orange, N. J. For information: CIRCLE 222 ON READER CARD

printing reperforator

T2PN printing reperforator is the first teletypewriter which will produce a printed message on a standard 11/16" punched tape fully compatible with electronic readers and integrated data processing systems, according to the manufacturer. The T2PN is a fullcapacity teletypewriter. In both sending and receiving messages it pre-


NEW PRODUCTS...

pares a conventional, fully-perforated, 11/16", five-channel tape. At the same time, the machine prints a typewritten message between the feed holes of the perforated tape. The tapes produced by the T2PN are the first printed-and-perforated media which are compatible with optical or electronic tape readers, the manufacturer states. Also, the T2PN provides printed and perforated tapes which can be stored under systems now used only for uninterpreted tapes. That is, tapes from existing reperforators pose a storage problem which is eliminated with the T2PN. For information write The TELautograph Corporation, 8700 Bellanca Ave., Los Angeles 45, Calif. CIRCLE 223 ON READER CARD

CIRCLE 223 ON READER CAR

constant delay line

A lumped constant delay line, totally encapsulated in epoxy resin and utilized internally in computers, eliminates the need for terminal boards which commonly trap moisture. Designated as models F-577A and F-578A the delay lines are moisture proof, reliable and of inexpensive molded construction. Model F-577A has a total delay




of 10.0 microseconds. Rise time is 0.5 microseconds maximum. The unit features multitaps every 0.20 microseconds. Model F-578A has a total delay of 15.0 microseconds with a rise time of 0.4 microseconds maximum. Multiple taps on this particular unit-are featured every 0.125 microseconds. CON-TROL ELECTRONICS CO., INC., 10 Stepar Pl., Huntington Station, L.I., N.Y. For information:

CIRCLE 224 ON READER CARD

transistor tester

Medium and high power transistors can now be tested under variable duty cycle conditions with the model NC-1 direct reading test set. It employs a pulse drive technique to make direct measurements of DC parameters at power levels equal to the maximum dissipation of the transistor. For information write BAIRD-ATOMIC, INC., 33 University Rd., Cambridge 38, Mass., or use reader service card. CIRCLE 225 ON READER CARD





BOARDMASTER VISUAL CONTROL

★ Gives Graphic Picture of Your Operations in Color.

★ Facts at a Glance — Saves Time and Prevents Errors.

★ A Simple, Flexible Tool — Easily Adapted to Your Needs.


- ★ Easy to Use. Type or Write on Cards, Snap on Board.
 ★ Ideal for Production, Schedul-
- ing, Sales, Inventory, Etc. ★ Compact, Attractive. Made of
- Metal. 500,000 in Use.

Complete Price \$4950 Including Cards



24-Page ILLUSTRATED BOOKLET CG-20 Without Obligation

GRAPHIC SYSTEMS, Yanceyville, North Carolina CIRCLE 16 ON READER CARD



Write for your copy today.



BAIRD-ATOMIC, INC.

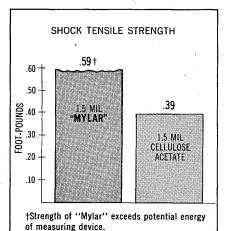
33 university road \cdot cambridge 38, mass.

CIRCLE 17 ON READER CARD

How magnetic tapes of "Mylar"[®]help insure maximum reliability

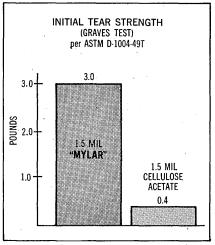
Stresses of high-speed transport . . . quick starts and stops can cause tape breakage or stretching that results in loss of data or chance for error. Magnetic tapes of "Mylar"* polyester film minimize these hazards because of their greater strength and durability. Their additional cost is more than offset by savings on tape replacement and reconstruction of broken or damaged tapes. Here's why



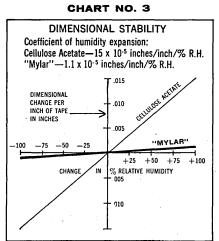


Less breakage from shock. Chart 1 compares shock tensile strength of "Mylar" with that of cellulose acetate. The strength of "Mylar" actually exceeds the range of the measuring device, while acetate failed at 0.39 foot-pounds. With "Mylar" you'll have less tape breakage from high-shock loading sometimes created by operating conditions. And, "Mylar" does not lose its strength with age, repeated playbacks or storage, because it has no plasticizer to dry out.

CHART NO. 2



Reduced breakage from edge nicks. Chart 2 shows the initial tear strength of "Mylar" is over seven times that of acetate. "Mylar" resists edge nicking and retards growth of tears if nicking occurs. Since most tape breaks start as edge nicks, you'll have less tape breakage and loss of valuable information with "Mylar".



Fewer weak or garbled signals. Chart 3 shows dimensional change in "Mylar" with temperature or humidity change is negligible compared with that of cellulose acetate. This exceptional stability prevents tape shrinking, swelling or cupping that could result in shifting of tracks or loss of contact with the recording or playback head. Possibility of signal dropout or garbled or weak signals is minimized, and reliability of recorded data is improved.

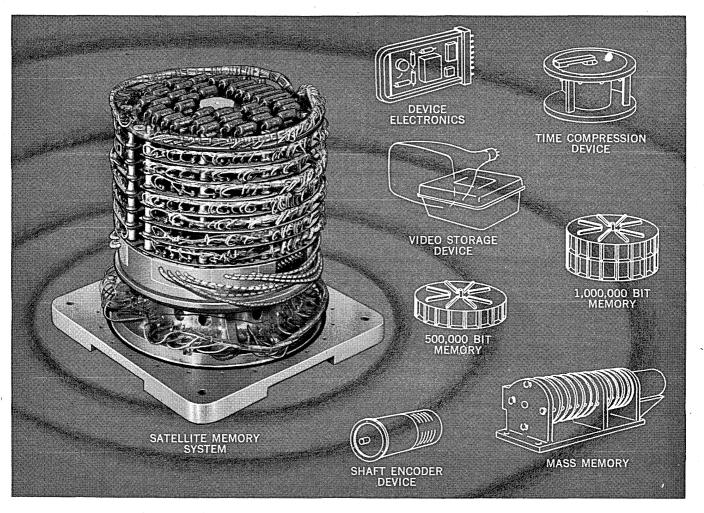
Tapes of "Mylar" can make an important contribution to the reliability and economy of your data processing. Ask your magnetic-tape supplier to recommend the specific tape of "Mylar" for your needs.

QUPOND	*" Mylar" is Du Pont's registered trademark for its polyester film.	
REG. U.S. PAT. OFF. Things for Better Living through Chemistry	E. I. du Pont de Nemours & Co. (Inc.) Film Department, Room #12, Wilmington 98, Delaware	
PONT	Please send free, 12-page booklet of comparative test dat netic-tape reliability.	ta to help me evaluate mag-
MYLAR®	NamePosition Company Address	
POLYESTER FILM	CityZoneState.	

CIRCLE 18 ON READER CARD

Better

Extension of the Bernoulli Disk Principle...



through advanced development programs in the LFE Applied Research Laboratory

An advanced development team of engineers, physicists and mathematicians is performing theoretical studies and experimentation towards the realization of a new generation of data storage, communication and instrumentation devices utilizing the Bernoulli-Disk principle.

The problem of measuring disk to backplate separation has been solved by other highly trained staff members. They have designed and constructed an optical measurement instrument providing an accuracy of plus or minus 40 microinches.

A third order non-linear differential disk equilibrium equation has been derived. It can be solved by computer techniques. Current programs of investigation include measurement of the effects of significant variables, in such areas as video storage, high density recording, file memories, time compression devices and shaft position encoders. These variables include angular velocity, separation, hub diameter, manifold diameter, disk thickness, gas properties, manifold pressure, power, temperature and electrostatic charge.

Such comprehensive investigations of the Bernoulli-Disk principle will add new scope to the LFE line of inherently reliable rotating storage devices and related computer products.

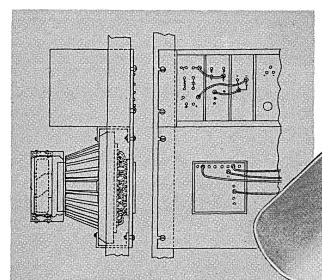


LABORATORY FOR ELECTRONICS, INC.


1079 COMMONWEALTH AVE. • BOSTON 15, MASSACHUSETTS

Meet the men from the Applied Research Laboratory at the Eastern Joint Computer Conference. Booths 26-27.

In Rotating Storage Devices..



Storage Capacity Nominal Bits	100,000
Bits Per Track	1,000-3,000
Bit Rate — kc	50-400
Track Layout As Required Typical: Total Tracks:	40
Data Storage Tracks	32
Spare Track	3
Clock and Timing Track	3
Register Track	2
Number of Registers	4
Register Length — Bits	32
Register Adjustment — Bits	±3
Disk Speed — RPM Induction or Synchronous Motors Available	1800-8000
Power Source — cps	60-400
Magnetic Heads (Compatible with solid state circuits) Typical: (For 200 kc Operation) Inductance (Per Leg. — C. T. Coil) — uh	55
Write Current (O/P Manchester) — ma	125
Read Out (Min, P/P Full Coil) — mv	20
Size — Inches (Less Electronics)	9 x 9 x 5
Weight — pounds	
Basic unit	15
With electronics	25



... LFE Bernoulli Disks Deliver More Reliability Per Pound!

No other rotating storage device can match the LFE Bernoulli-Disk Memories for small size, light weight, low cost and high resistance to shock, vibration and temperature changes.

Simplicity is the key! A flexible magnetic disk, headplate and precision motor are the basic components. Positive separation between disk and headplate is maintained by centrifugal force and Bernoulli principles of fluid motion. The unit's low mass plus a cushion of air make damage to disk or read/write heads virtually impossible under even the most severe environmental conditions.

Available in standard customized models for bench or rack mounting, the BD-100 Series (illustrated) is compatible with all fixed station or mobile digital computers utilizing magnetic storage media. For complete information please write Sales Manager, Data Storage Operations.



LABORATORY FOR ELECTRONICS, INC. 1079 COMMONWEALTH AVE. BOSTON 15, MASSACHUSETTS

Visit our exhibit at the Eastern Joint Computer Conference • Booths 26-27 • December 13, 14, 15, New Yorker Hotel.

November/December 1960

NCR TO PRODUCE LARGE, SMALL 315's

NATIONAL Cash Register Company has under test the prototype of a new general purpose digital computer – a single address, solid state system – the Class 315. Estimated time of delivery of the first production line machine is 18 months.

National had previously designed the 304 which was produced by General Electric with some design modifications and marketed by NCR. The company's announcement of a new machine and their obvious intention to handle all aspects of its sale and service has prompted speculation within the industry that NCR has entered a new phase of computer activity. It is felt that the company may be ready to produce a line of machines and compete across the board with other multi-machine manufacturers.

The central processor of the 315 is new but is similar in some design respects to the NCR 304. Much of the input/output equipment used with the 304 will be incorporated into the 315 system.

The processor is available with five different memory sizes capable of storing 6,000 to 120,000 decimal digits or 4,000 to 80,000 alpha-numeric characters.

The system may include from one to eight magnetic tape files, each containing 3600 feet of ½-inch magnetic tape and capable of storing 21 million alpha-numeric characters or 31 million decimal digits of information.

The input system for the 315 may include up to four magnetic character sorter-readers, a punched card reader, a paper tape reader and the console typewriter as well as the magnetic tape handlers.

The output system may include up to four high-speed line printers and card punches in any combination, a paper tape punch, the console typewriter and the magnetic tape handlers. Input, output or memory units may be added as required.

To permit maximum efficiency in the use of input and output units (time sharing), the peripheral units can interrupt a program automatically. The sorter-readers, the card punches, the card reader, and the high-speed line printers have the ability to interrupt the main program to demand processor attention when they have completed an operation previously assigned to them. Thus, the inputoutput units may be kept running at maximum rate, while the processor is performing some other job. Occasionally the main program will be interrupted for a brief interval to attend to one of the input-output units, and then immediately resume, while the slower unit continues to operate independently at its own speed. These features together enable the processor to coordinate the simultaneous operation of a number of peripheral units, each functioning continuously at its own rate of speed.

Each unit has its own power supply and contains circuitry which provides a sequence of automatic reliability tests. Control panel switches isolate the unit from the rest of the system.

For users requiring a large computer-small computer combination, with the small computer serving as an input/output converter and editor for the large, two memory sizes for the 315 will be available.

Thus programmers need learn but one machine since only the memory sizes will differ and peripheral equipment may be used by either processor depending upon need.

data processor

The processor responds to a fully developed list of computer instructions. The basic cycle time is six micro-seconds.

The processor has 32 index registers and 32 jump registers. It has a directly addressible control register (instruction counter) and automatically stores up to three independent program links.

sorter-reader

The Pitney-Bowes National sorter-reader processes documents at the fixed rate of 750 per minute, regardless of size. It can operate either under control of the processor or independently of the processor.

When the sorter-reader is connected to the processor, the sorter reads documents into the processor memory and may also make a 12-way distribution of the documents as directed by the processor program. The sorter-reader reads each document into its own buffer memory and then transmits the information to the processor at high speed. This leaves the processor free to do other work during more than 99 percent of the time the sorter-reader is operating. The processor may control four sorter-readers at the same time.

When operating independently of the processor, the sorter sorts on a digital basis according to instructions set into its control panel.


The documents may vary in width from $2\frac{1}{2}$ to $4\frac{1}{2}$ inches, in length from $5\frac{1}{4}$ to 10 inches and in thickness from .003 to .007 inches. The sorter-reader reads The American Bankers Association's Type E-13B magnetic ink type font.

punched card reader

The punched card reader photoelectrically reads all the columns or any section of columns of a card at the rate of 400 cards per minute. The cards can be read singly, continuously or in batches of any quantity.

The reader can read any code, standard or non-standard, punched in the cards. This includes codes involving

Operator at console of new National 315



binary, multi-punch or split-column configurations. Reading always proceeds at full speed for any code since the card code is translated into the processor code while the reader is scanning between card columns.

The processor is free to do other work between card columns and also between cards.

paper tape reader

The paper tape reader reads 1000 characters per second photoelectrically from five-, six-, seven-, or eight-channel tape. The system accepts any tape code at full speed, since the paper code is translated into processor code while the reader is scanning between characters. The tape stops between characters when reading is complete.

high speed printer

The high speed printer prints 680 lines of alpha-numeric characters a minute with 120 characters to a line. The unit can print 56 different characters and can produce an original and five copies. Forms may vary from four to 22 inches in width.

When numeric lines are printed, the printing rate automatically increases to 900 lines per minute. The skipping rate is 5040 lines per minute over any number of lines. Vertical format is controlled jointly by a punched loop and by the processor. A multiple-list attachment enables the printer to operate as three independent listers with separate paper transports on each.

paper tape punch

The paper tape punch punches 120 characters per second in any desired output code. The tape may have five, six, seven or eight channels. Punching density is 10 characters per inch. The processor is free to do other work between characters.

card punching

The 315 system will operate a standard 250-card per minute punch through National's card punch buffer. Any code configuration including binary, multi-punch, or split-column may be created in the system. Card punching is a



Panels of extruded aluminum construction feature strength and low weight. Combination of pedestals, special extruded aluminum stringers and lateral braces insures a firm and rigid substructure.

Cut-outs can be made anywhere that cable or duct passage is required. All panels easily removed for underfloor inspection and maintenance.

In standard modular units with the floor covering of your choice.



CIRCLE 20 ON READER CARD

completely time-shared operation.

Up to four card punches and printers in any combination may be operated by a 315 system.

magnetic tape file

The 315 system may incorporate two different tape handler models, one capable of operating at a 40 kc transfer rate, the other capable of operating at 40 kc and 60 kc transfer rates. A transfer rate of 40 kc transmits 40,000 alpha-numeric characters or 60,000 digits per second; at a transfer rate of 60 kc, the figures become 60,000 and 90,000 respectively.

At the highest rate, the system stores 750 decimal digits in an inch of tape, almost 32 million decimal digits in a single reel. Each handler holds one reel of ¹/₂-inch Mylar tape 3600 feet long. Information is stored on the tape in variable length records containing from two to 16,000 alpha-numeric characters.

Both tape handlers are fully compatible with IBM magnetic tapes, reading and writing 200-character per inch tape at 24 kc.

A write-lockout system prevents writing on master file tapes. At the option of the operator, a use-lockout prevents writing on other tapes after rewinding.

As information is recorded on magnetic tape, it is read back and checked to insure that the writing was correct. Up to eight magnetic files may be incorporated in a single system.

console

The system console is a desk-type display unit which permits complete monitoring of the entire system. It provides a binary coded display of the main memory address and a complete indication of the cause of an error halt.

The operator can modify the program or cause the system to operate one cycle at a time through the console. Desired information can be printed out directly by the console printer.

CIRCLE 100 ON READER CARD


COMPUTER SERVICES

You can solve your computer problems quickly and economically by using our 32K-word storage IBM 704. Whether you need long or short runs, they can be readily scheduled on our machine at the same attractive rate for every shift-\$275 per hour, including all peripheral equipment and operators.

Bring your program and work in our Client's Room between runs – Or mail us your program with instructions for running it and we will mail back the printout within 24 hours – Or simply leave your entire problem in the hands of our capable mathematical analysts and programmers.

If you need pipe stress, structural stress, flow analysis, or curve fitting, one of our general programs might well be just what you are looking for.

To use our prompt, efficient computer services, write or call us collect, HIlltop 5-4321, extension 1449.



ELECTRIC BOAT GROTON, CONNECTICUT A DIVISION OF GENERAL DYNAMICS

CIRCLE 21 ON READER CARD

November/December 1960

GERBER DEVELOPS DIGITAL PLOTTER

New design features high accuracy

by H. JOSEPH GERBER, President, Gerber Scientific Instrument Co.

PRESENT DAY plotters with the exception of the new Gerber Digital Plotter Model GDP-48 have one basic thing in common, namely "heritage." Whether a plotter accepts digital or analogue information, whether the input is a voltage or a resistance, the method used to drive the printing head to the required coordinate point is fundamentally the same. Electronic logic, bridge circuitry, amplifiers and servo motors are all used similarly in the overall design.

The analogue approach has many characteristics that make it very useful in applications where high precision and accuracy are not too important. For instance, since the balance of the bridge is upset by varying the reference resistors in the legs of the bridge, the scale factors as well as zero offsets can easily be introduced.

When we speak of accuracy, we must define what we mean. Analogue plotters have been made to meet $\pm 0.05\%$ overall accuracy. Since all components must be much better than .05% to meet this accuracy and must maintain long term stability irrespective of variations in temperature and voltage, the operator must quite often recalibrate and adjust the instrument. In many applications the incoming analogue information is in itself not as accurate as .05%, which makes the analogue plotter accurate enough to record this information and a very useful tool.

An overall accuracy of .05% defines a ratio rather than an absolute quantity. When we speak of digital accuracy, percent accuracy has no meaning. It has little or no meaning when absolute distances are important. To explain this better, let us look at an actual example, such as how we dimension drawings. Suppose we have to dimension two matching sets of holes in two bars with bar lengths of two inches and twenty inches. The center to center distance of the holes in each bar is one inch. If we note on the drawing that the tolerances to be held are within \pm .05%, it is quite obvious that such designation is foolish since the error is not only too large for most machining applications, but is also dependent on a proportion rather than absolute length of say \pm .001". Where four to five digits of digital information are required, .05% plotting accuracy is obviously worthless.

Plotters on today's market designed to accept digital information are really analogue plotters with an additional black box containing relays or transistors which shunt in or out resistances matching the digital input information. The sum total of the pulled resistances approaches the numerical input value to a little better than .05%.

To plot digital information properly, accuracy must be established on a linear measurement basis instead of on a percentage basis. The accuracy of the new Gerber plotter is given as plus or minus one count or plus or minus 00.001".

38

It will maintain this accuracy without drift, irrespective of temperature, friction or drag forces in the system and plotting speed. It will not oscillate over the point of null before plotting but will always approach this point with sufficient force until it reaches coincidence and then plot without overshoot.


The design of the Gerber Digital Plotter is quite different from that of the analogue plotter. The input to the plotter can come from IBM cards, punched paper tape, keyboard or magnetic tape. The incoming information is stored in two relay registers, one for the X direction and the other for the Y direction. An IBM typewriter produces a verification copy simultaneously with information entry. The drive for each axis is provided by a constantly running motor driving a speed and direction control gear box which, in turn, drives a zero backlash ball bearing lead screw and a shaft position digitizer. A relay and diode logic matrix for each axis makes the following decisions: First, it compares the number logged in the input memory with the position digitizer and decides in which direction the carriage should move. Next, it evaluates the distance to the point to be plotted, selects the correct driving speed and controls all approach speed changes. Finally, it actuates the plot command when the plotting head reaches the correct point.

Tests on the new Gerber plotter have shown that accuracies of plus or minus 00.001" on a 48" x 48" plotting surface can be obtained. Approach speeds and slewing speeds can be varied depending on customer requirements.

The plotting surface with respect to the position of the print head is ground flat to $\pm 0.001''$ anywhere in the 48" x 48" plotter field so that if the user wishes to rule precise grid lines or engrave on scribe coat he will have no errors. The surface is made of fairly hard rubber (80-85 durometer) which contains about 100,000 vacuum holes to hold the work rigidly on the surface. These holes are only .025" in diameter, small enough not to interfere with the ruling pen or scribing tool.

The print head has eight individually operated print wheels and a pin to punch the precise location of the plotted point. More print wheels are easily added to the print head. The print wheels carry numbers 0-9 and two symbols. They can be easily made to carry twelve symbols or any combination of numbers and symbols. Individual print wheels can be exchanged. The print head has its own ribbon advance mechanism and standard IBM Mylar typewriter ribbon is used which produces a constant density print. The print head can be removed and replaced with an opaque viewing screen which has two intersecting hairlines marked on the screen surface. The opaque projector will read a surface of $1\frac{1}{4} \times 1\frac{1}{4}$ and enlarge the area sixteen times. In this way, points once plotted can be easily read back by moving the carriage in the X, Y direction until the projected image of the point is at the X, Y hairline until the projected image of the point is at the X, Y hairline intersection. A joystick type, X, Y control handle is provided for easy carriage positioning. Carriage speed is proportioned to joystick deflection.

CIRCLE 101 ON READER CARD



New temperature controlled MICROSTACK[®] meets

55°C to +85°C

MILITARY REQUIREMENT

THE REPORT OF THE PARTY OF THE

4096 x 8 module. Unit can be stacked for any word length required.

> The General Ceramics MICROSTACK, one of the most important advances in memory core packaging, now operates in a temperature range of from -55° C to $+85^{\circ}$ C. Core characteristics remain constant. By maintaining temperature stability inside the MICROSTACK unit, General Ceramics engineers have developed a memory core package that is smaller, more rugged, requires no external cooling or heating, and meets MIL shock and vibration specifications.

For additional information, please write on company letterhead. Address inquiries to Section



APPLIED LOGIC DEPARTMENT GENERAL CERAMICS KEASBEY, NEW JERSEY, U.S.A.

TECHNICAL CERAMICS, FERRITE AND MEMORY PRODUCTS CIRCLE 22 ON READER CARD

November/December 1960

Do you get what you pay for with Honeywell 800...?

YOU GET MUCH MORE!

The ability to do up to 8 jobs simultaneously

We say Honeywell 800 will process more data per dollar per working day than any high-speed electronic system now on any office floor (or on any drawing board). We can afford to say this, because Honeywell 800 lets you process up to 8 jobs all at once. And we're including *big*, *company-size* jobs — like running off a payroll, scheduling production, controlling inventory, or preparing a complete sales analysis. Each job has its own program, too. No complicated system of priorities or costly super-program is needed. In a way, you get up to 8 individual computers to work with.

You can see how this versatility (we call it Automatic Parallel Processing) cuts operating time and costs to the bone. To find out more about this Automatic Parallel Processing and many other design "firsts" built into Honeywell 800, just write Minneapolis-Honeywell, Datamatic Division, Wellesley Hills 81, Mass.

CIRCLE 23 ON READER CARD



EJCC EASTERN JOINT COMPUTER CONFERENCE

THE CHAIRMAN'S WELCOME

THE 1960 EJCC will be held at the Hotel New Yorker and the Manhattan Center in New York City on Tuesday, Wednesday, and Thursday, December 13, 14, and 15. The committee that has been working with me on the plans has held consistently to the objective of making the conference intellectually rewarding to the conferees. Our objectives have been to promote scientific communication by means of formal presentations, opportunities for informal communications, exhibits, and the Proceedings. To support these objectives, we have made every effort to set up agreeable and efficient arrangements in the hotel, lecture hall, and for exhibit space.

We have planned for the wives. There will be a hostess who knows New York and who will provide information and advice. On Tuesday at a coffee, Dr. Grace Murray Hopper will tell the ladies about computers. If enough interest is shown, there will be a fashion show, a tour of Manhattan, a luncheon, a champagne breakfast, and a matinee theatre party. If not, most of these activities will be available on an individual basis.

At the conference banquet, a special prize of \$300 will be awarded for the best paper. In selection of the winning paper, particular emphasis will be given to the speaker's excellence of organization and presentation.

A careful study of conferees' habits and appraisals of the value of other conferences led us to believe that informal communication *in the halls and lobbies* was one of the very important features of a conference. The requirement did not seem to be satisfied by arrangements at previous conferences so the 1960 EJCC will provide a new kind of communication facility. For at least one-half hour after each session, each speaker will be at a specified location in the rear of the lecture hall. People who wish to ask further questions may take this opportunity to do so. Furthermore, people whose interests are aroused by the talk will find near the speaker, others whose interests have been aroused by the same talk. This arrangement will also provide a means for people with similar interests to gather before going to meals. We hope that the conferees will take full advantage of this opportunity.

I hope to welcome many of you in New York in December.



NATHANIEL ROCHESTER, General Chairman of the 1960 EJCC, received his B.S. in Electrical Engineering from MIT in 1941 and joined the MIT Radiation Laboratory where he worked on semiconductor diade rectifiers for radar, In 1943 he joined Sylvania Electric Products where he headed a department which designed and produced model shop batches of radars and other military equipment. One of these jobs was the arithmetic unit of Whirlwind I. In 1948 he joined IBM.


With J. A. Haddad he was jointly responsible for engineering the IBM type 701 and later he managed the engineering of the entire 700 series of machines. In 1955 he turned from engineering to research and is now Director of Experimental Machines Research.



From economy devices to industry's fastest switchers...all of the high-performance computer components you need are immediately available from Texas Instruments! Only TI offers you such a wide line of specifically designed computer components *plus* the ability to supply high-performance devices in mass production quantities...*when you need them*.

TEXAS INSTRUMENTS DEVICES SPECIFICALLY DESIGNED FOR COMPUTER APPLICATIONS

	PERIPHERAL EQUIPMENT	LOGIC	MEMORY	POWER SUPPLY
GERMANIUM	2N1038 Series 2N1046 Series 2N1302 Series 2N250 Series 2N250 Series 2N511 Series 2N511 Series	2N797 Very High Speed 2N705 2N710 2N711 2N1385 N100 N101 2N1302 Series	2N1046 Series Driver	2N1038 Series 2N1042 Series 2N250 Series 2N456 Series 2N1038 Series 2N1046 Series Power
SILICON TRANSISTORS	2N332 Series 2N497 Series 2N734 Series 2N1564 Series 2N1565 Series 2N1586 Series 2N1586 Series 2N1714 Series 2N1717 Series 2N1722 Series	TI 450 TI 450 TI 451 Transistors 2N706A Series 2N753 Series 2N725 Series 2N726 2N696 Series 2N702 Series J-460 Series 2N337 Series Low Speed	2N696 Series 2N1252 Series 2N1508 Series	2N337 Series — A A—Amplifier 2N342B Series—D P—Power 2N389 Series — P D—Driver or 2N497 Series — D Medium Power 2N726 — A 2N734 Series — A 2N738 Series — A 2N1047 Series — P 2N1564 Series — A 2N1572 Series — A 2N1714 Series — P 2N1718 Series — P 2N1718 Series — P 2N1722 — P
SOLID CIRCUIT* Semiconductor Networks		Type 502 bistable multivibrator and custom designs for logic circuits	Type 502 Set-reset Flip-Flop	
SILICON DIODES	1N2175 (Photo)	C 01 Low Cost 1N650 1N651 1N652 1N652 1N653 1N914 Series High Speed	C 01 Low Cost 1N650 1N651 1N652 1N652 1N653 1N914 Series High Speed	1N746 Series Reference 1N1816 Series Power Regulators
	TI-010 TI-025 TI-050 Controlled Rectifiers			1N253 Series 1N538 Series 1N1124 Series 1N1614 Series 2N1595 to 2N1604 { Controlled Rectifiers
CAPACITORS	tan Ticap [®] Solid tantalum electr	olytic capacitors-type SCM-203 star	dard ratings – 6v to $35v - 1 \mu f$ to 330	μf
		on Film—Standard Resistance Values on Film—Standard Resistance Values		
RESISTORS		sion Film—Standard Resistance Values		······································
	1/8 watt to 2 watt-Molded-Precisio	on Film-Standard Resistance Values	from 10 ohms to 45 meg Ω	



CIRCLE 24 ON READER CARD

EJCC

EASTERN JOINT COMPUTER CONFERENCE

BANQUET SPEAKER, WILLY LEY

WILLY LEY, a man considered by many to be the country's foremost writer in the field of space conquest, will be the banquet speaker at the 1960 Eastern Joint Computer Conference. His topic will be "Conquest of Space—With Special Emphasis on Computers and Automata."

Ley, who will address assembled conference guests on Thursday, December 15, after the 6:30 p.m. banquet, has stated that "space exploration is progressing at tremendous speed these days and within 10 or 20 years space flight will be an almost everyday occurance." Computers, Ley adds, "will play a vital part in the evolution of space travel."

Ley's prognostications are based on a solid background of scientific research over more than thirty years. Born in Berlin in 1906, he studied at the Universities of Berlin and Konigsberg in East Prussa, concentrating on paleontology, astronomy and physics. He was, from his early high school days, fascinated both by all aspects of scientific fact and by the history behind scientific discoveries. This interest in scientific history, as Ley readers can attest, is one of the unique features of his books.

As a youth, Ley planned to be a geologist. Then he read the fundamental book on rocket theory by Professor Hermann Osberth in 1925 and became interested in the theoretical work being done on rockets and space travel. A year later, he published his own first book in Germany, "Trip Into Space," which was concerned with rocket ships.

He won the interest of other young German scientists in forming a pioneering rocket research organization, the forerunner of the present day German Rocket Society, of which he is an honorary member. In cooperation with other experimenters in the group, he helped to build liquid fuel rockets and to launch them. He introduced to the organization Wernher von Braun, who later headed the project that created the German V-2 rocket and who today heads the NASA project at Huntsville, Alabama. Ley was von Braun's tutor in rocket research.

In 1935, after the advent of Hitler, Willy Ley left Germany for "an extended vacation" in England; He arrived in the United States later that year and became an American citizen in 1944. In America, Ley found the public and newspapers unsympathetic to rocket theory and made what he calls "a precarious living" writing articles in the field of Zoology and other branches of science for such magazines as Coronet, Esquire, Fauna and Natural History.

During World War II the U.S. Government called on Willy Ley for consultation, particularly after the first V-2 rocket struck London. He served as a research engineer for the Washington (D.C.) Institute of Technology and later as consultant to the office of technical services of the U.S. Dept. of Commerce.

In 1949 Willy Ley's "The Conquest of Space," illustrated with the famous paintings of Chesley Bonestell, was published.



DELAY LINES, INDUCTORS, FILTERS AND CHOKES... ARNOLD IRON POWDER CORES CUT COSTS


Iron powder cores are commonly specified for such applications as delay lines (illustrated below), inductors, filters and filter chokes because of their inherent low cost. And Arnold cores are your logical choice, for the principal reasons of superior dependability and the wide selection available to you.

Arnold's overall magnetic knowledge, and unequalled facilities for manufacture and test, are of prime importance in assuring you a source of cores that are highly uniform, shipment after shipment. You'll find them dependable, not only in permeability and resultant inductance at high frequencies, but in high mechanical strength and dimensional accuracy as well.

The Arnold line also offers a wider range of shapes and sizes of iron powder cores for your selection than any other one brand on the market. It includes bobbin cores, cups, toroids, plain, sleeve and hollow cores, threaded cores and insert cores, etc. Facilities for special cores to your order. Ask for new Bulletin PC-109A. • Write The Arnold Engineering Company, Main Office and Plant, Marengo, Illinois.

ADDRESS DEPT. D-12





DATAMATION

EJCC

EASTERN JOINT COMPUTER CONFERENCE

THE CONFERENCE

FOLLOWING UP ON successful innovations initiated last year, the committee planning the 1960 Eastern Joint Computer Conference has added a few new wrinkles which promise to make this gathering a profitable one indeed.

General Chairman Rochester in his welcome, has pointed up one new venture which should prove quite popular—that of arranging after-session informal gatherings. The single session technical program, the \$300 prize for best address and the broad range of subjects covered . . . all these hold promise of an extremely valuable exchange of technical information.

Six technical sessions—30 addresses—are planned and this year's technical content concentration is heavily in the area of hardware. (The technical program may be found beginning on page 49.)

In the exhibit area, located on the New Yorker's mezzanine floor, 66 firms will display their equipment in 106 booths. Admission to the area is free, of course. Exhibitors may begin installation of their displays at 7 a.m. on Monday, Dec. 12. The exhibit area opens on Dec. 13 at 11 a.m. and will close for the day at 6 p.m. On Dec. 14, exhibit hours are 9 a.m. to 6 p.m. and on the 15th—9 a.m. to 5:30 p.m. Deadline for removal of exhibits is midnight of Dec. 16. (A list of EJCC exhibitors and a map of the exhibit area will be found on pages 46 and 47.)


A special conference registration period has been arranged for Monday from 6 to 10 p.m. at the New Yorker Hotel. Registration during the three days of the conference will take place at Manhattan Center. The times—on Tuesday from 8 a.m. to 4 p.m., on Wednesday from 8 a.m. to 4 p.m. and on Thursday from 8 a.m. to 1 p.m.


All joint computer conferences are sponsored by the Association for Computing Machinery and the computer groups in the Institute of Radio Engineers and the American Institute of Electrical Engineers. As in past years, the Simulation Council is a participating organization.

Registration fee for members of the above-mentioned societies is \$7. Fee for non-members is \$9 and students (with identification cards) need pay only \$1.

A 6:30 p.m. cocktail reception is planned for Tuesday, Dec. 13 at the Manhattan Center ballroom (seventh floor). The EJCC banquet on Thursday, Dec. 15, at the Hotel New Yorker is also scheduled to begin at 6:30. Noted author Willy Ley is guest speaker. The \$300 prize for best presentation of a technical paper will be awarded during the banquet.

Conference attendees will not be charged for EJCC proceedings which will be distributed at the time of registration. Additional copies may be ordered at the conference or from any of the sponsoring societies.







EXHIBITORS

Kenneth E. Hughes Company, Inc... 87 4808 Bergenline Avenue Union City, New Jersey components and building blocks for digital to analog computer systems

Hughes Semiconductor Division ... 40 P.O. Box 278 Newport Beach, California diodes, rectifiers, transistors

Laboratory For Electronics, Inc...26, 27 Computer Products Division 1079 Commonwealth Avenue Boston, Massachusetts SM display equipment and Benoulli disc storage devices

Lenkurt Electric Company, Inc. . . . 77 1105 County Road San Carlos, California high speed data transmission systems

F. L. Moseley Company 91 409 North Fair Oaks Avenue Pasadena, California autograf x-y recorders, digital-analog converters, digital magnetic tape plotting system and photoelectric long strip curve follower

The National Cash Register

Company 34, 35, 36, 37, 38, 39 Main & K Streets Dayton 9, Ohio accounting machines, adding machines and data processing equipment

Navigation Computer

Packard Bell Computer

Corporation73,74 1905 Armacost Avenue Los Angeles 25, California PB250 general purpose computer, digital circuit modules, dc amplifiers, analog to digital converters

BENNETT

ASSOCIATES

SEE US AT THE

CONVENTION

HOTEL

Philco Corporation24, 25 Government & Industrial Group 4700 Wissahickon Avenue Philadelphia 44, Pennsylvania Philco data processing systems

Photocircuits Corporation 90 31 Sea Cliff Avenue Glen Cove, New York

photoelectric tape reader series, printed dc servo motors for computer tape drive, tape reel drive assemblies, electronic speed control systems, printed motors for positioning servos

Potter Instrument



APPETIZERS

Programmers and Systems Analysts	\$6,000 to 20,000
Logical and Circuit Design	8,000 to 15,000
Magnetic Tape—Memory Cores	9,000 to 18,000
Digital—Analog Conversion	11,000 to 14,000
Computer Managers	to 25,000
SOUPS	

Design and Development—Ferrites—Diodes—Transistors Silicones—other semi-conductor devices	to \$20,000
Reliability-Semi-Conductors	to 12,000
Automatic Test Equipment Design	to 12,000
Packaging—Computers—Electronic Equipment	to 18,000

ENTREES

Weapons Systems	\$10,000 to 30,000
Inertial Guidance	8,000 to 20,000
Navigation-Surveillance-Identification	10,000 to 19,000
Director of Reliability	to 25,000
ASW—Sonar	10,000 to 15,000

SALADS

E.D.P. SALES. Any degree + 1 to 2 years sales experience

SALES MANAGER. Experience in computer or large instrumentation. EE degree preferred

SALES ENGINEERS. Computers. Leads to management SALES ENGINEER. With processing experience. National company many territories open

SALES ENGINEER. Electronic components Experience with government agencies

DESSERTS

Space Communications—Instrumentation Microwave—Antenna—Radar

Electron Tubes-Display-Network Synthesis

Space Vehicles-Transmitters-Orbital

Chief Basic Research—Physical—Applied

DATAMATION


floating floors

announces

largest installation in the world – over 150,000 sq. ft.

first complete computer room "package" concept

first non-waxing, non-dusting, protective coating for data processing floor surfaces




Largest floating floors installation in the world—over 150,000 sq. ft. located in New York City. This job is designed with floating floors nonconductive lip, available in any color. Safety factor on floor is 4,000 pounds concentrated load. See test photograph at bottom of next page. a floating floor is...

a floor superimposed upon an existing area providing infinitely accessible space under the floor. floating floors can be bought or leased. Although equipment is densely located in room, complete floor accessibility is still available because of floating floors smaller module.




Floating floors, which provide infinite access, are accessible and light.



Acceptance test above was simulated with elevator weights which were wheeled backwards and forwards approximately 100 times over floating floor vinyl surface and rigid plastic lip. No rippling or indentation occurred—test was successful beyond expectations. floating floors offers first complete

С




computer room "package" unit




This totally new floating floors computer room "package" unit includes air conditioning requirements, power panel, humidity and temperature controls, and partitions. This floating floors "package" will be engineered and guaranteed to meet data processing equipment requirements. Send us your data processing equipment selection, and we will furnish you complete details and information on this floating floors "package" unit.

Various applications of floating floors




Unusual conditions can be met with floating floors. Cable cutouts can be located at any place required. The raised edges prevent casters from dropping into cable opening when moving machines.



Electrical power panel entry into floating floor.

Signal cables between machines can be easily placed and removed, if required. Note that there are no supporting cross members to interfere with cables.



Floating floor panel makes it easy to feed air directly into machine.



Over 3,000,000 square feet of floating floors have been specified by clients such as

Merrill Lynch, Pierce, Fenner & Smith, 70 Pine Street, N. Y. C. Home Insurance Company, 59 Maiden Lane, N. Y. C. Prudential Insurance Company of America, Newark, N. J. Mellon National Bank & Trust Company, Pittsburgh, Pa. Comptroller's Office, City of New York Republic National Bank of Dallas, Texas Westinghouse Corporation, Bettis Field, Pittsburgh, Pa. United Medical Services, Inc., N. Y. C. Skelly Building, Tulsa, Okla. American United Life Insurance Co., Indianapolis, Ind. Vandenburgh Air Force Base, Calif. Brooklyn Army Terminal, N. Y. C. Atomic Energy Commission, Oak Ridge, Tenn. First National City Bank of New York, N. Y. C. International Business Machines Corp.-World Hqs.; Eastern Region Datacenter at Time & Life Bldg.; Eleven B'way Datacenter; San Francisco; Los Angeles; Chicago Shell Oil Company, New York City, Denver and Houston Northern States Power Co., Minneapolis, Minn. Lincoln National Life Insurance, Fort Wayne, Ind. General Tire & Rubber Co., Akron, Ohio Charleston Air Force Base, S. Carolina New York Telephone Co., New York City and Westchester Western Electric Co., various locations in and out of N.Y. The F&R Lazarus & Company, Columbus, Ohio The National Cash Register Co., N. Y. C. and Dayton, Ohio Owens-Corning Fiberglas Corp., Toledo, Ohio Caterpillar Tractor, Peoria, Ill. R. H. Macy, N. Y. C. General Electric Co., San Jose, Calif. and Stamford, Conn. Aluminum Company of America, Pittsburgh, Pa. Radio Corporation of America, Cherry Hill, N. J. Port of New York Authority, N. Y. C. Continental Can Company, N. Y. C. Kaiser Steel Corporation, Fontana, Calif. Equitable Life Assurance Society of U.S., N.Y.C. General Services Administration, Washington, D. C. and other locations Fort Worth National Bank, Ft. Worth, Texas E. R. Squibb, N. Y. C. Bendix Corporation, Detroit and South Bend, Ind. Chemical Corn Exchange Bank, N. Y. C. Maytag Co., Newton, Iowa Texas Instruments, Inc., Dallas, Texas American Fletcher Bank, Indianapolis, Ind. American Airlines, Inc., N. Y. C. Chase Manhattan Bank, 2 locations in N.Y. First National Bank of Oregon, Portland, Ore. Southern New England Telephone Co., New Haven, Conn. State Labor Department, Weathersfield, Conn. Rudin Management, N. Y. C. Utah State Office Building, Salt Lake City, Utah

Bank of America-Los Angeles, San Francisco and Fresno

Bell Telephone Laboratories-Murray Hill, N. J.

Mercury Project—Burns & Roe, Bermuda Nike-Zeus Project, Marshall Islands

7

CANADA

Imperial Oil Ltd. Independent Order of Foresters Office Equipment Co. of Canada

New floating floors protective coating

for data processing floor surfaces

The new floating floor protective coating for data processing surfaces is required in electronic computer rooms because electronic equipment is highly sensitive to dirt and wax particles.

Old methods of wax finishing will cause trouble due to waxing and dusting. If wax or dust particles get into the machine, down time will result. That is why floating floors has developed this revolutionary protective coating surface for data processing floors.

The floating floor sheen is actually a film on the surface, which is harder than wax. It will not flake, streak or yellow.

Write for full details contained in new free 4-page bulletin. Ask for SHEEN.

floating floors branch offices

Chicago Area

Floating Floors Inc. 135 So. LaSalle Street Chicago, III.

West Coast Area

Floating Floors Inc. 550 So. Flower Street Los Angeles, Calif.

floating floors representatives

Dick Thomas Associates 420 Boylston Street Boston, Mass.

Delva Associates 2279 Jenkintown Road Glenside, Pa.

Methods Associates 1346 Connecticut Ave., N. W. Washington 6, D. C.

L. J. Hoffman P. O. Box 10216 945 Central Avenue St. Petersburg 33, Fla.

Wm. A. Howard 2164 Lake Drive Jacksonville 11, Fla.

R. P. Crawford 1720 Investment Bldg. Pittsburgh 22, Pa.

Office Specialty Co. P. O. Box 4615 Richmond, Virginia

Clyde Rudd Associates 308 N. Greene St. Greensboro, N. C.

William Piper Box 4117 Columbus, S. C.

Fletcher Osborne P. O. Box 3153, Station A Greenville, S. C. J. A. Schaeffer 3096 Parkridge Crescent Chamblee, Ga.

Paul W. Harper Co. 21670 Center Ridge Road Cleveland 16, Ohio

John Koch 3281 W. Shore Drive Orchard Lake Village, Mich.

W. H. Gobeille Co. 30 No. LaSalle Street Chicago 2, Ill.

W. H. Gobeille Co. 704 W. Wisconsin Ave. Milwaukee 3, Wisc.

Sterling Office Specialty Co. Box 2666, Gravois Station St. Louis 16, Mo.

R. S. Gilberti 504 Delta Building New Orleans, La.

The Acratod Co. Box 13444 Houston 19, Texas

Nelson Teeple Assoc. 2221 Cedar Springs Ave. Dallas 1, Texas

A. P. Neill 3901 Lockridge Road North Little Rock, Ark. E. H. DuBose Box 11242 San Antonio 8, Texas

Gage Van Horm Box 2947 Odessa, Texas

Machine Accounting Equip. Co. 620 East 20th Avenue Denver 5, Colorado

Sahler Business Forms 2530 Harney Street Omaha, Nebraska

Wenner Office Systems Co. 401 West Second Street Davenport, Iowa

A. A. Billian Co. P. O. Box 2046 Fort Wayne, Indiana

Robert G. Chasteen 10021 Ridgeview Drive Oklahoma City, Okla.

Wenzel Equipment Co. 810 Baltimore Ave. Kansas City 5, Mo.

CANADIAN REPRESENTATIVE

James H. Bruce Co. 12 Cameron Crescent Toronto, Ontario Canada

fioating floors TWX number is NY 1-3618

floating floors inc


22 EAST 42ND STREET • NEW YORK CITY 17 • YUKON 6-9050 COPYRIGHT AND REGISTRATION APPLIED FOR ON THE NAME "FLOATING FLOORS"

Radio Corporation of America45,46,47	Reeves Soundcraft Corpore Great Pasture Road
EDP Division	Danbury, Connecticut
Front & Cooper Streets Camden 2, New Jersey	magnetic recording tape and numerical control tape, computer to
RCA 301, 501 and 601 EDP systems	
Radio Corporation	Remington Rand
of America	Univac Division
Semiconductor & Materials Division	315 Park Avenue South
P.O. Box 591	New York 10, New York
Somerville, New Jersey transistors, micromodules, ferrites, tunnel diodes	Rese Engineering, Inc 731 Arch Street
Ramo-Wooldridge 17 A Division of Thompson Ramo Wooldridae, Inc.	Philadelphia 6, Pennsylvania automatic core testing equipment
8433 Fallbrook Avenue	
Canoga Park, California	Royal McBee Corporation
display and analysis console, data communications	Westchester Avenue
console DC-400 and movie "All About Polymor- phics"	Port Chester, New York LGP-30 electronic digital computer

Menn


11 (41)





COMPLIMENTS OF THE HOUSE

CIRCLE 76 ON READER CARD



Soroban Engineering, Inc.105 Box 1717 Melbourne, Florida data preparation & input-output systems

Sprague Electric Company11,12 Marshall Street North Adams, Massachusetts transistors, digital sub-assemblies and modules, special electronic components for the digital computer industry

Stromberg-Carlson-San Diego . . 50, 51 1895 Hancock Street San Diego 12, California high speed printer

 Tally Register Corporation
 18

 1310 Mercer Street
 Seattle 9, Washington

 perforated tape equipment
 Seattle 9, Washington

Telemeter Magnetics, Inc.3,4 P.O. Box 329 Culver City, California ferrite cores, core arrays, magnetic core buffers, magnetic core memories

Texas Instruments, Inc.41,42 Semiconductor Components Division 13500 North Central Expressway Dallas, Texas semiconductor components designed specifically for computer applications

Union Switch & Signal 21 Division of Westinghouse Air Brake Company Braddock Avenue Pittsburgh 18, Pennsylvania readall readout instruments

November/December 1960

\$8,000 to 15,000+

to 15,000

to 12,000

to 15,000

\$8,000 to 18,000

8,000 to 18,000

8,000 to 18,000 9,000 to 18,000

to 20,000

10,000 +



TECHNICAL PROGRAM INTRODUCTION

 ${f T}$ HE 1960 EASTERN Joint Computer Conference program will include papers which cover a very broad range of subjects. More than 130 excellent papers were submitted for consideration from which the Program Committee selected those of exceptional significance, originality, timeliness and interest.

In order to allow as much freedom as possible in submission and selection of papers, no theme was set for the Conference and little preliminary consideration was given to planned sessions covering fixed topics. Instead, sessions were arranged topically, to the extent possible, after the selection of papers was completed.

Papers include descriptions of new machines and devices as well as unusual applications and programming techniques. They will cover such subjects as data transmission, military systems, techniques for using computers in business as well as scientific data processing, application of computers in the design of new computers and personnel aptitude testing through the use of an electronic logical device.

At this year's Conference, the discussion time for each paper will be shortened and questions will be restricted to those of general interest. Immediately following each session, authors will station themselves at specified locations at the rear of the auditorium, offering an opportunity for direct communication.

It is hoped that this arrangement will allow the Conference to proceed most efficiently, while providing a means for unrestricted discussion.

—E. C. KUBIE

56

55

54

53

52

51

50

TECHNICAL PROGRAM

TUESDAY—morning

Tuesday: December 13 9:30 A.M. SESSION CHAIRMAN: Louis Wilson-Remington Rand **OPENING REMARKS:** N. Rochester, Conference Chairman, IBM and


E. C. Kubie, Program Chairman, CUC

A LOGICAL MACHINE FOR MEASURING PROBLEM SOLVING ABILITY

CAL MACHINE FOR MEASURING PROBLEM SOLVING ABILIT Charles R. Langmuir—Psychological Corporation The magnitude of costs incurred by assigning unsuccessful or even marginal personnel to tasks involving EDP systems design and programming justifies a much greater effort in the selection of personnel than the use of conventional aptitude tests implies. A small desk-top machine named the Logical Analysis Device is described, its logical organization is explained, and its operation as a method of observing and testing an individual's problem solving abilities is illustrated with slides. Some comment describing the wide variation of performance among several hundred college graduates employed in various professions is included but the principal emphasis is given to data pertaining to the performance characteristics of persons in computer and data pocessing activities. activities.

A METHOD OF VOICE COMMUNICATION WITH A DIGITAL COMPUTER

HOD OF VOICE COMMUNICATION WITH A DIGITAL COMPUTER S. R. Petrick and H. M. Willett—Air Force Cambridge Research Labs A pattern recognition procedure for achieving automatic recognition of spoken words has been developed and instrumented using an eighteen channel vocoder and a general purpose medium scale computer. If the speaker's own voice is used to prepare "imasks" of the words he wishes to be recognized, correct identifications are made and printed on the computer flexowriter with almost 100 percent accuracy. Arbitrary new spoken input words may be added in real time to the computer vocabulary. Other programs dependent upon this word recognition facility which have been written include: An interpretive routine which enables a speaker to say a sequence of words which are followed by a print out of the words spoken and the value of the expression defined; a speaker recognition program which identifies the talker with appropriate comments as well as the word he spoke. the word he spoke.



Upon graduation from Columbia University in 1950, ELMER C. KUBIE, the 1960 EJCC Program Chairman, joined the Applied Science Division of IBM as a mathematician. He spent several years in the scientific computing service applying a Card Programmed Calculator to various scientific and engineering problems. In 1952, Kubie was transferred to the IBM Laboratories in Endicott, New York, where he headed the Applied Science Mathematical Planning Group located there. In this assignment, he contributed to the design and release of the IBM 650. In 1954, Kubie became a consultant in General **Electric Company's Management Consultation** Services Division. In 1955, he became one of the founders of Computer Usage Company. As President of CUC, he now heads a staff of more than eighty computer specialists.

EASTERN JOINT COMPUTER CONFERENCE

FILTER--A TOPOLOGICAL PATTERN SEPARATION COMPUTER PROGRAM

-A TOPOLOGICAL PATTERN SEPARATION COMPUTER PROGRAM Daphne Innes—Lawrence Radiation Laboratory The advent of high energy particle accelerators and liquid bubble chamber detectors has added the demands of high-speed data reduction to the many problems of modern nuclear physics re-search. For example, one six month experiment on the University of California 72-inch Hydrogen Bubble Chamber yields photographic records of millions of nuclear events. This paper discusses one of the new measuring and topological identification devices which has been developed to analyze these great volumes of research data. Dr. Bruce McCormick has proposed a scanning technique which allows rapid recognition, separation and measurement of the photographic records of star type nuclear events. A device known as the Spiral Reader measures background and star type event features, impartially discriminating against non-radial patterns by the geometry of its rotating scanning element.

REDUNDANCY EXPLOITATION IN THE COMPUTER SOLUTION OF DOUBLE-CROSTICS

Edwin S. Spiegelthal—Consultant

Edwin S. Spiegelthal—Consultant There are many data-processing applications for which exact algorithmic processing schemes are either not strictly required or defy precise specification or both. Such applications as machine translation, automatic abstracting and automatic indexing fall in this category. The human be-ings who execute these tasks make heavy use of the redundancy of the input data. What is required for their automation is some heuristic scheme for taking advantage of this redundancy. One such scheme is described in the present paper. This scheme, in its first concrete realization, has been used to solve Double-Crostic puzzles. Both the 704 programs for Double-Crostic solution and the general heuristic scheme are discussed in the paper.

TUESDAY—afternoon

Tuesday: December 13 2:00 P.M.

SESSION CHAIRMAN: Sidney Cashton-CEIR

A COMPUTER FOR WEATHER DATA ACQUISITION

PUTER FOR WEATHER DATA ACQUISITION Paul Meissner, J. Cunningham and C. Kettering—National Bureau of Standards In order to meet a growing need for more rapid and detailed reporting of weather information, the U.S. Weather Bureau has been conducting an extensive program for the development of automatic weather stations. The National Bureau of Standards has had an opportunity to partici-pate in this program and has developed a small, specialized computer for use as the control component in such a station. The computer is intended as a research tool for exploring the appli-cation of automatic data processing equipment to this type of problem. Basically, the computer must sample a number of weather-sensing instruments, suitably process the instrument data, and prepare outputs in the form of local displays and teletype messages.

A SURVEY OF DIGITAL METHODS FOR RADAR DATA PROCESSING

F. H. Krantz and W. D. Aurray-Burroughs Corporation This paper reviews the growing number of declassified techniques for automatic processing of radar data by digital means. Emphasis is placed upon signal time-sampling and quantization, integration methods, rejection of stationary targets, radar trigger manipulation, and a new high-speed device for recording digitized radar video. These techniques are discussed individually and are also shown combined in a hypothetical radar data processor design.

THE ORGANIZATION AND PROGRAM OF THE BMEWS CHECKOUT DATA PROCESSOR

A. Eugene Miller-Auerbach Electronics Corporation and

A. Eugene Miller—Averbach Electronics Corporation and Max Goldman—Radio Corporation of America The BMEWS Checkout Data Processor (CDP) is probably the first medium-size digital processor to perform the real-time, on-line checkout of an entire operational radar detection and processing system. This paper is the first to publicly discuss the unique organization of the BMEWS CDP and the unusual structure of the CDP program. The CDP has separate memories; one for storing constants and instructions, and one for storing data. The means for jointly using these two differ-ent types of memories, while maintaining the flexibility associated with single memory ma-chines, is explained. The tailored features of the CDP, efficiently handling its unique problems, are emphasized. They include real time program interrupt signals and a complex input-output.

ULTRA-HIGH SPEED DYNAMIC DISPLAY SYSTEM FOR DIGITAL DATA

Burton G. Tregub-Melpar, Inc.

Burton G. Tregub—Melpar, Inc. A new ultra-high speed direct view cathode ray tube presentation of digital input data is de-scribed. This system is capable of locating a point anywhere on a 16 inch electrostatic cathode ray tube within 5 microseconds with an overall repeatability (including amplifter settling times) of .05 percent. The present system as it exists in production is actually a dual unit which is capable of plotting lines, dots and cursor patterns on the face of the cathode ray tube as ordered by data blocks on a magnetic drum during 33 usec intervals. Color displays are also presented by means of the field sequential technique. Input data utilizes 12 binary bits per point to identify each of the X and Y coordinates for each end of the line.

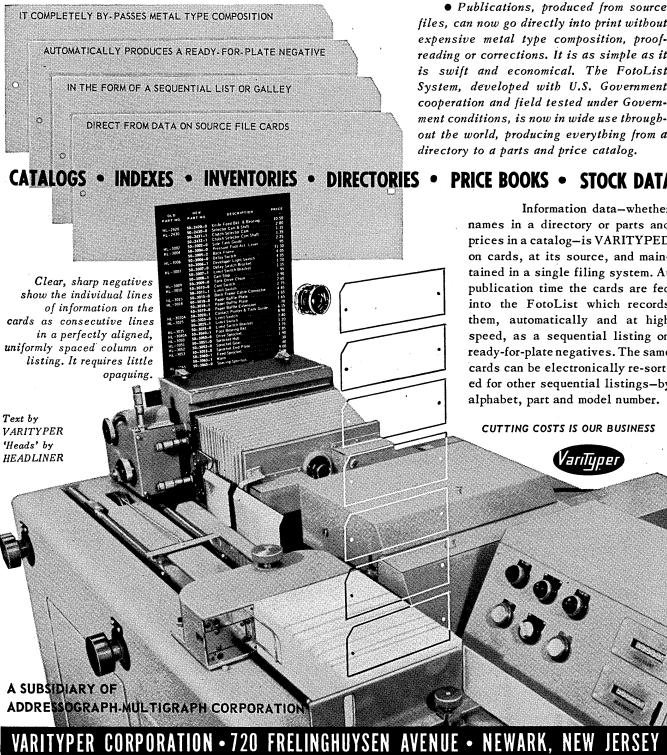
HIGH SPEED DATA TRANSMISSION SYSTEMS

R. G. Matteson and J. D. Barnard—Stromberg-Carlson Company With the rapid increase in the use of digital computers for business scientific control and mil-itary applications requirements are created for the high speed transmission of data so that these computers may be utilized for more and diversified applications and so that computers may be utilized a greater percentage of the time. This paper will describe areas of application of high speed data transmission equipment and will describe equipment developed and installed by Stromberg Carlson for the transmission of digital information over standard telephone lines at 2400 bits per second.

49



Now COld type Enters the Phase of AUTOMATION



files, can now go directly into print without expensive metal type composition, proofreading or corrections. It is as simple as it is swift and economical. The FotoList System, developed with U.S. Government cooperation and field tested under Government conditions, is now in wide use throughout the world, producing everything from a directory to a parts and price catalog.

CATALOGS • INDEXES • INVENTORIES • DIRECTORIES • PRICE BOOKS • STOCK DATA

CIRCLE 37 ON READER CARD

Information data-whether names in a directory or parts and prices in a catalog-is VARITYPED on cards, at its source, and maintained in a single filing system. At publication time the cards are fed into the FotoList which records them, automatically and at high speed, as a sequential listing on ready-for-plate negatives. The same cards can be electronically re-sorted for other sequential listings-by alphabet, part and model number.

CUTTING COSTS IS OUR BUSINESS

DATAMATION

NEW



TECHNICAL PROGRAM

WEDNESDAY—morning

Wednesday: December 14 9:00 A.M. SESSION CHAIRMAN: Charles Jones-Shell Oil Company

PARALLEL COMPUTING WITH VERTICAL DATA

William Shooman—System Development Corporation A novel technique called Vertical Data Processing (VDP), for the manipulation of data on digital computers is presented. Multiple data are processed simultaneously one bit at a time using boolean operations. Several classes of problems appear adaptable to this technique. A hypo-thetical VDP computer which embodies both VDP as well as conventional techniques is proposed and its advantages discussed.

THE TABSOL CONCEPT

BSOL CONCEPT T. F. Kavanagh-General Electric Company This paper describes how Decision Structure Tables can be used to describe complex, sequential, multi-variable, multi-result decision systems. TABSOL, an automatic programming technique for solving structure tables on any computer is also discussed. The structure table and TABSOL concepts are major steps forward in describing complex operating decision systems since they re-place both flow charting and computer coding. In addition, changes can be readily introduced by the systems designer, greatly simplifying the systems anintenance problem. By forcing a logical step-by-step analysis, these techniques highlight business causal relationships and simplify de-bugging in the systems designer's own language.

THEORY OF FILES

Lionello Lombardi—University of California—Dept, of Mathematics A system language called "ABL" is considered which allows the use of mathematical methods for the description of non-numerical information processing. Files and sets of files are defined and discussed mathematically. The nature of the laws which coordinate the flow of data of non-numerical systems is investigated. These laws, which appear to be common to all non-numerical procedures, can be stated by means of certain Boolean variables.

POLYPHASE MERGE SORTING-AN ADVANCED TECHNIQUE

IASE MERGE SORTING—AN ADVANCED TECHNIQUE R. L. Gilstad—Minneapolis Honeywell Regulator Company New merge sorting techniques have been developed by Honeywell that utilize tape drives more efficiently than conventional sorting methods. A report on one of these techniques, the Cascade or "N-1" sort, was presented a year ago. A review of the Cascade sorting method is presented in the current paper as background for a new advancement, called polyphase sorting. The meth-ods used in polyphase sorting are explained in terms recognizable by anyone familiar with merge sorting on computers. Arguments are brought forth comparing the merging power of normal and polyphase sorting represent techniques. These arguments show that Cascade sorting and polyphase sorting represent techniques that make the new generation of computers even more powerful than before, in one of the most common areas of computer usage.

WEDNESDAY—afternoon

Wednesday: December 14 2:00 P.M.

SESSION CHAIRMAN: Richard Clippinger-Minneapolis Honeywell HIGH. SPEED PRINTER AND PLOTTER

Frank T. Innes—Briggs Associates, Inc. The high speed printer and plotter is capable of plotting ten simultaneous curves each at a rate of 100 points per second or of printing at a rate of 66 lines per second. Its principal ap-plication is in producing annotated plots with grid lines and alphanumeric annotation. The machine uses magnetic tape input, hybrid resistor-transistor and diode logic, with a multiple stylus elec-trolytic recorder for output with paper moving at ten inches per second. Programming general or-ganization and design features will be discussed. Typical annotated plots from the machine will be shown.

THE USE OF BINARY COMPUTER FOR DATA PROCESSING

Gomer H. Redmond and Dennis E. Mulvihill-Chrysler Corporation

Gomer H. Redmond and Dennis E. Mulvihill-Chrysler Corporation The paper presents a case concerning the use of binary machines for data processing. Based on experience gained by the Chrysler Corporation, the paper discusses the need for the establishment of a consistency of concept for all phases of problem organization and solution. Specific ad-vantages inherent in binary machines are pointed out, along with some of the pitfalls which would result if the consistency of concept is not maintained. In their treatment of this subject, the authors also sound a warning to those concerned with the development and use of general-ized business oriented languages that certain abilities of binary machines have not been exploited in these programs. In their conclusion, the authors state that the abilities of binary-type machines will become more indispensable as management techniques, extant today, become more sophis-ticated busines. ticated and acceptable.



FOR FASTER

NPUT OF DATA

This is an advanced design embodying broad experience gained from earlier Ferranti tape reader models.

It employs new transistorized circuits and a photoelectric system of reading . . . offers the advantage of speedier input of data, compactness, light weight.

Many design features to meet practical requirements of the user. Power supply is self-contained.

See us at the E.J.C.C. show—booth 44 Write for detailed information



PARE WIDTHE 5, 6, 7 or 0 level, all रणक वापी व्यक्त

SPEED Any speed up to 330 chars/sec. under external CONTINUE

EFECTLONICER All solu sets, including and power supplies

INFUTS: niev ed grs nie wate pover, 2 v 100 mero আচ বলা বলা

CUTFUT St 0 signal outputs, 15 0 05 V 5 milliamps 10 nexter ready signal

SEAR 9% ' % 111% ' % 110' Wargin 32 115

FILLER Grey writkle

EASTERN JOINT COMPUTER CONFERENCE

TECH. PROGRAM

A DESCRIPTION OF THE IBM 7074 SYSTEM R. R. Bender, D. T. Doody and P. N.

R. R. Bender, D. T. Doody and P. N. Stoughton, IBM Poughkeepsie The IBM 7074 System provides increased process-ing power by improvements within the framework of the 7070. A new circuit card and the IBM Stand-ard Modular System of packaging make possible system growth by substitution of functional units rather than by replacement of an entire system. Program compatibility with the 7070 is retained. Circuits, packaging, and machine organization will be described. Examples of instruction execution times will be given and their effect on system per-formance will be discussed.

THE RCA 601 SYSTEM

K. Kozarsky and A. T. Ling - RCA -

K. Kozarsky and A. T. Ling – RCA – Camden, New Jersey The design aspects of the RCA 601 System are dis-cussed with particular emphasis on the three di-mensions which may be readily modified—speed, function and capacity. The structural organization of the system and associated memory formats are described. The programming and system features which enable the system to utilize the fast memory and tapes, an arbitrary degree of simultaneity and the generalized word and character structure are ex-plored. Emphasis is placed upon variable instruc-tion length, address modification and listing struc-ture. Design features, such as a 1.5 microsecond memory, 120 KC tapes, and generalized word struc-ture are also described.

ASSOCIATIVE SELF-SORTING MEMORY

R. R. Seeber, Jr.-IBM-Poughkeepsie, New York

New York A major problem in data processing is the sorting of data. This paper proposes a memory system which automatically performs the sorting function. An associative memory, based on cryotron circuits, is extended to permit high-equal-low comparison of the interrogating word with all words in memory. This comparison permits the new word to be placed between the proper pair of sorted words in the memory. A double shifting operation is used to move the appropriate block of words to make room for the new word.

UNIVAC - RANDEX II - RANDOM ACCESS DATA STORAGE SYSTEM

G. J. Axel - Remington-Rand Univac

G. J. Axel – Remington-Rand Univac Div., Sperry-Rand Corp. A random access drum file, having 198.6 million pulses per inch, and 385 milliseconds average data access time, is described in this paper. Two flying-magnetic-recording-heads transfer data to and from the drum file unit. They are self-supported, by a hydrodynamically generated air film, over two magnetically plated drums (24 inches diameter and 44 inches long). The heads, drums, and head-pressurized chamber to prevent their contamination by foreign material normally found in the atmos-pheric air.

HOT-WIRE ANEMOMETER

PAPER TAPE READER

John H. Jory - Soroban Engineering A hot-wire anemometer type reader is proposed as a method of achieving reliable, high-speed reading of perforated paper tape. The principle of operation concerns the change in resistance of a fine coil of wire of known temperature coefficient of resistance when subjected to an air stream directed through a seriestion in a paper tape balagrand a perforation in a paper tape being read.

DATAMATION

THURSDAY-morning

Thursday: December 15 9:00 A.M. SESSION CHAIRMAN: Donald Pendery-IBM DATA PROCESSING TECHNIQUES IN DESIGN AUTOMATION

W. L. Gordon-Minneapolis-Honeywell

iner anno

No

W. L. Gordon-Minneapolis-Honeywell -Newton Highlands, Mass. By providing a computer with basic information concerning the design of a device as complex as the modern computer one not only obfains an effi-cient record retention system but also brings to bear the full decision making abilities of the com-puter on the design problem itself. A major thesis of this paper is that the automation of the design problem in which the most powerful tools reside in the ability of the computer to perform such jobs as editing, extracting, sorting, and merging pieces of basic design information. This contention is sub-stantiated by describing the system in use to pro-vide mechanized aids to design and production.

IMPACT OF AUTOMATION ON DIGITAL COMPUTER DESIGN

W. A. Hannig and T. L. Mayes-Gen-

W. A. Hannig and T. L. Mayes-Gen-eral Electric-Phoenix The impact of Design Automation techniques upon the design, construction, and maintenance of digi-tal computers is discussed. Specific items described include: The logician's use of these programs as a design tool; the use of the documents produced by these programs; the effect that the use of these programs and program-produced documents has upon the human organization using them. This pa-per further describes the use to which automation programs were put in the design of presently oper-ating digital computers, starting with Boolean equation input data and ending with factory re-lease information.

CALCULATED WAVEFORMS FOR TUNNEL DI-ODE LOCKED PAIR

H. R. Kaupp and D. R. Crosby-RCA

H. R. Kaupp and D. R. Crosby-RCA -Camden, New Jersey This paper presents an introductory analysis of the tunnel diode locked pair circuit. The characteristics of the tunnel diode, together with the simplicity of the locked pair circuit, making it a major contender for use as a high speed computer element. High speed and high gain are the locked pair's main ad-vantages; the three phase power supply and lock of a simple means for logical inversion are its main disadvantages. The basic circuit consists of the tunnel diodes in series, the node common to the tunnel diodes being both the input and output terminal. As a computer element, the locked pair functions in much the same manner as the phase locking harmonic oscillator (PLO). Like the PLO, the locked pair overcomes the difficulty of coincident input and output terminals by using a three phase voltage source.

ON ITERATIVE FACTORIZATION IN NETWORK ANALYSIS BY DIGITAL COMPUTER W. H. Kim, C. V. Freiman and W.

Mayeda, Columbia University, De-


Mayeda, Columbia University, De-partment of Electrical Engineering The need to determine the sum of all tree admit-tance products occurs in almost all applications of topological network theory. This paper describes a method of obtaining this sum through an iterative factorization of the sum of tree admittance prod-ucts of successively more complex subnetworks. Computational efficiency is achieved in that: (1) it is not necessary to test sets of branches for the presence of circuits; and (2) it is not necessary to calculate each tree admittance product. A digital computer program has been developed for use on an IBM-704 which accommodates networks of up to 13 nodes and 77 branches. The program is de-signed to reduce computation time when the pres-ent network corresponds to a minor modification of the previously investigated network.

A COMPUTER-CONTROLLED DYNAMIC SERVO TEST SYSTEM

V. A. Kaiser and J. L. Whittaker—

Y. A. Kaiser and J. L. Whittaker-Douglas Aircraft Company A computer-controlled dynamic servo test system has recently been placed in operation by the Test-ing Division of Douglas Aircraft Company. The manual operations normally performed in the test-ing of a missile control system are now entirely accomplished by this computer installation. In ob-taining the frequency response and stability characcomplished by this computer installation. In ob-taining the frequency response and stability char-acteristics of a control system, the computer oper-ates to (1) generate a prescribed sequence of driving functions, (2) sample the resulting outputs, (3) compute from these samples the gain and phase characteristics, and (4) provide tabulated or plotted results in a form ready for analysis. A description of the equipment used and the analytical tech-niques employed to enable automatic dynamic testing is given.

moving parts in **FERRANTI** Magnetostriction



Ferranti engineers have a depth of experience unmatched in this specialty.

Delay Lines

We can provide stock units that have been proved in performance - or custom design to your special applications.

Features that characterize Ferranti Delay Lines: Temperature stable . . . wide temperature operating range . . . High digit rates up to 1 Mc/s for delays up to 3 milliseconds . . . Small size, light weight . . . No moving parts . . . Low cost, highly reliable elements for delay, storage and correlation - fixed and variable.

See us at the E.J.C.C. show—booth 44 Write for detailed literature



FERRANTI ELECTRIC, INC. **ELECTRONICS DIVISION INDUSTRIAL PARK** PLAINVIEW, N.Y.

CIRCLE 26 ON READER CARD

OPPORTUNITIES IN ASTRO ★ NAUTICS

Bendix Systems Division, prime contractor for major satellite communications programs including ADVENT for the Signal Corps and STEER for the Air Force, and major missile weapons systems such as the Navy's EAGLE, offers career opportunities in:

COMMUNICATIONS

Development Engineers, 3-10 years' experience, for systems design operational analysis theoretical analysis microwave antenna design microwave circuit design mechanical design satellite packaging propagation

Also, Project Engineers, 3-10 years' communication experiyears' communication experi-ence, for satellite, ground, antijam, and antenna subsystems.

MISSILE DEVELOPMENT

Engineers, 5-15 years' missile experi-ence (preferably air-to-air) as Project Engineers in systems engineering carrier a/c installation guidance systems analysis airborne intercept radar solid rocket propulsion airframe design warheads weight control guidance equipment cockpit displays operational analysis flight test

DATA PROCESSING AND DISPLAY

Engineers, with 5-8 years' experience for

senior programmers systems analysis computer design human factors digital package design display circuit design Also, Project Engineers for data processing and display subsystems.

DESIGN DRAFTSMAN

6-10 years' experience in airborne electronics electronic packaging



Write: Personnel Manager Dept. B11-7 BENDIX SYSTEMS DIVISION

CIRCLE 75 ON READER CARD

Ann Arbor, Michigan

TECH. PROGRAM

THURSDAY—afternoon

Thursday: December 15 2:00 P.M. SESSION CHAIRMAN: Herbert Grosch-Consultant

THE FLYING SPOT SCANNER AS AN INPUT SENSOR TO A CHARACTER READING SYSTEM J. S. Bryan, J. B. Chatten, F. P. Keiper

J. S. Bryan, J. B. Chatten, F. P. Keiper and C. F. Teacher, Philco Corporation It is shown that the Flying Spot Scanner meets most of the requirements of an ideal sensor for a character recognizer. Advanced electron optics and phosphor technology now make practical the all-electronic scanning of an entire page of printed material. The signal to noise ratio is such that pic-ture element errors due to the quantum fluctuations at the photocathode have the probability of oc-curance of only 2.5 x 10⁻⁷ when the video band-width is 6 mc and the CRT beam current is suffi-cently low to insure good tube life. Techniques are presented which minimize spacial quantization er-rors that are inherent in conventional scanning pro-cedures. Other techniques are discussed which in-crease the readability of degraded printing for a recognizer.

USE OF A DIGITAL/ANALOG ARITHMETIC UNIT WITHIN A DIGITAL COMPUTER

Donald Wortzman - IBM Advanced Systems Development Division

Systems Development Division This report discusses the use of a Digital/Analog Arithmetic Unit in order to increase the computa-tional power of digital computers. In some prob-lems the inherent high accuracy of digital com-puters is unwarranted either because the input digital information is limited in accuracy or be-cause the input information is in analog form. It is in these instances that the Digital/Analog Arith-metic Units' high speed, ease of programming, and ability to operate on combined analog and digital information may be welcomed.

PB250 A HIGH SPEED SERIAL GENERAL PUR-POSE DIGITAL COMPUTER USING MAGNETO-STRICTIVE DELAY LINE STORAGE

Robert Mark Beck-Packard Bell Com-

buter Corp. The requirements for a small general purpose com-puter that can serve as a system component as well as a general computing device are described, together with an analysis of alternate methods of mechanization. The PB250 is then described and evaluated as an optimum solution to these re-quirements methods for minimizing active elements and logical devices that service to increase flexi-bility are described in detail.

THE INSTRUCTION UNIT OF THE STRETCH COMPUTER

R. T. Blosk-IBM Poughkeepsie The purposes of this paper are to describe the major functions of the unit, to give a general pic-ture of the internal machine organization, and to present several examples of how some perform-ance goals are achieved. The INSTRUCTION unit, which is a large, complex, high speed computer, is designed and built to provide the major func-tion and control ability for the STRETCH Computer. The INSTRUCTION unit has a variety of functions-most important are the fatching and indexing of all instructions for the computer, and the execu-tion of a large set of instructions dealing with in-dex arithmetic, branching, and word transmission. The size and complexity of the unit are determined by the instruction buffering and the extensive amount of simultaneous operations required to R. T. Blosk-IBM Poughkeepsie amount of simultaneous operations required to achieve the high performance goals set for the computer.

THE PRINTED MOTOR: A NEW APPROACH TO INTERMITTENT AND CONTINUOUS MOTION DEVICES IN DATA PROCESSING EQUIPMENT

DEVICES IN DATA PROCESSING EQUIPMENT R. P. Burr-Circuit Research Company The printed DC motor is characterized by high pulse torque capability and freedom from cogging or preferred armature positions. These attributes lead to a variety of applications in data process-ing equipment ranging from reel and capstan drives in magnetic and paper tape transports through detenting and positioning mechanisms. Analysis of the motor on a velocity basis yields a simple equivalent circuit which is a powerful tool for designing both the machine and its drive cir-cuits into a specific requirement. Since there is no rotating iron in the structure and since there is no rotating iron in the structure and since the field is supplied by permanent magnets, the speed-torque defines a "mechanical source impedance." Inertia of the proposed load appears as a capacitor in the same dimensional system. A typical example of an application in a paper tape transport is de-scribed.

SR. DIGITAL COMPUTER ENGINEERS

Ford Instrument Company

Invites You To Investigate The Professional Opportunities Available In The Pioneering Areas Of Digital Technology

Ford Instrument Company is presently engaged in a growing number of research and development programs that are directed toward solving long-standing problems with advanced digital techniques.

An indication of Ford Instrument's imaginative engineering approaches in this field can be found in its "Strapped-Down Inertial System"-a sophisticated navigation system that combines the theory and basic components of inertial systems with newly-developed digital techniques. The result is the smallest and lightest inertial configuration attainable because bulky mechanical platform and gimbaling are replaced by a miniaturized digital computer.

The development of Strapped-Down Inertial Systems is but one of several programs that afford ambitious engineers and scientists an opportunity to work at the forefront of digital computer technology. You are invited to discuss how your previous experience can be effectively utilized in one of these stimulating areas:

- Logical Design
- Systems Engineering
- Solid State Circuit Design
- Analog/Digital Converters
- DDA Techniques
- Microminiaturization

For a confidential interview, call or write: **R. F. Martin, Employment Manager**



Division of Sperry Rand Corporation

31-10 Thomson Avenue Long Island City 1, N.Y. STillwell 4-9000 CIRCLE 14 ON READER CARD

An Explanation of ALGOL 60

BY SIMPLY CALLING FORTH the procedure identifier, a large piece of processing can be specified anywhere in the program. The procedure declaration gives the directions for performing this processing.

The syntax of this declaration is found in Figure 13. The type (integer, etc.) (a) may precede the procedure symbol (b). Just one identifier follows (c) as part of the procedure head (d). Next comes a formal parameter list (e). If present, it contains the dependent variable (f) followed by other parameter names and corresponding symbols (g). In the value part (h), if such is required, the symbol value (i) is followed by a list of identifiers (k). All of these identifiers must have values assigned to them when the procedure statement is made.

The specification part (m), of which none, one, or several may be present, contains a specifier (n) and is followed by one or more identifiers (o). Each specifier may be identified by type (p) but must have a symbol (q) indicating its nature.

Finally, a statement (r) comprises the body (s) of the procedural declaration. It tells how to combine the parameters and variables to yield the desired function. Here are a few examples:

procedure Spur (a) Order : (n) Result : (s); value n; array a: integer n; real s; begin integer k;

s := 0;

for
$$k := 1$$
 step 1 until n do $s := s + a[k, k]$

end

The Spur procedure for matrix a of order n has results called s. The value n must be supplied as well as an array a. We find n is an integer and s is real. We start with an integer k and set s to 0. Then we find

$$\sum_{k=1}^{n} a [k, k] \text{ and put it at } s.$$

end

end Transpose

The transpose procedure for a matrix a of order n requires a value for n, an array a and n must be an integer. The block begins with a type declaration. Here a is a working storage needed

PART TWO by DR. IVAN FLORES, Consultant,

Dunlap & Associates, Inc., Stamford, Conn.

when a[i, k] are interchanged. Notice that the initial value of k is l+i in order to prevent an already transposed element from being reworked.

procedure Absmax (a) size : (n, m) Result : (y)

Subscripts : (i, k); comment The absolute greatest element of the matrix a, of size n by m is transferred to y, and the subscripts of this element to i and k;

array a ; integer n, m, i, k ; real y ;

begin integer p, q ;

y := 0;

for p := 1 step 1 until n do for q := 1 step 1 until m do if abs (a[p,q]) > y then begin y := abs (a[p,q]);i := p; k := q

end end Absmax

The comment after the procedure head tells the story here. As each element is examined, the largest abs so far is placed in y and its indices in i and j. The procedure is complete when a[n,m] is examined.

type declarations [5.1]

The type of a simple variable can be declared using the syntax of Figure 14A. Local or own (1) may be specified; the variable may be declared to be real, integer, or Boolean (2); the identity of such variable is then given (3).

array declarations [5.2]

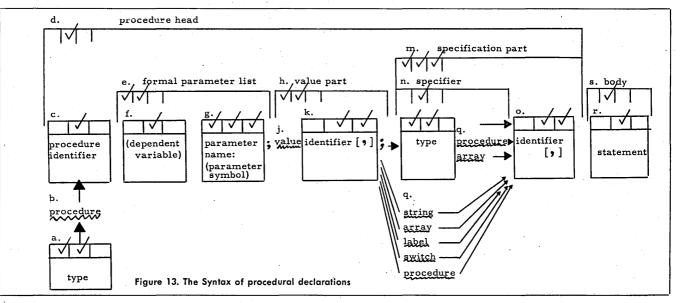
The array of any dimension is declared as in Figure 14B. First type is declared if desired (1); then the fact that this is an array is made known (2); one or more array segments follow (3). The segment contains one, none, or several variable symbols followed by one, none, or more composites; each composite is a variable symbol followed by one or more pairs of upper and lower bounds in square brackets. Here are examples:

real array
$$q[-7:-1]$$
 (1)
own integer array A[if $c < 0$ then 2 else 1:20] (2)

switch declarations [5.3]

The switch declaration defines all the number of "positions" of a "multiposition switch." Each position has a positive integer associated with it. The first item in the list has 1 associated with it, and so forth. In using the switch, it is called for by name and a position is specified. This brings forth the expression in the corresponding position in the switch list.

In Figure 14C the switch symbol (1) is followed by the switch name (2) and the switch list (3). The latter is a set of designational expressions. Here are examples:



- CIRCLE 28 ON READER CARD

switch $Q := S1, S2, R[M]$		(1)
switch $T := fl$, w, if $v > -5$ then S3 else S4		(2)
basic symbols [2]	-	

Any language must have basic symbols. For a reference or publication language, this "alphabet" can be large; for the hardware language, it is necessarily restricted to those recognizable to the computer. We shall be concerned here only with the reference language.

ALGOL 60 uses the *letters* and *digits* with which we are familiar. They appear in Table 1. The Boolean truth values are symbolized by **true** and **false**. Then there are delimiters. The arithmetic operators refer to the arithmetic processes; add, subtract, multiply, divide and exponentiate (the arrow pointing up). The relational operators are qualitative (less than, etc.). Logical operators are also familiar, and represent, reading from left to right in Table 1, "if and only if," "if . . then," "or," "and," and "not." The sequential operators are self-explanatory.

In the list of separators (10) is used for floating point notation; comment is used to insert narrative information within the program which the compiler is to ignore up to the next semicolon. Brackets must be used in pairs. Each kind of bracket has a meaning: variables in functions are enclosed in parentheses; square brackets enclose the indices of arrays. The declarators and specifactors have been discussed earlier.

identifiers [2.4]

Any combination of letters and digits beginning with a letter may be used as an identifier.

numbers [2.5]

Number are of conventional types and their syntax is displayed in Figure 15.

strings [2.6]

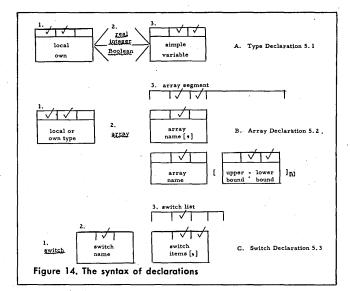
Arbitrary sequences of basic symbols can be composed by placing quotes about them. This entity is called a string. A space in the string is indicated by #.

expressions [3]

There are many meaningful ways to combine the basic symbols to

Table 1. Basic Symbols.

A B C ... Y Z Letters abc<u>...</u>yz 0123456789 Digits Values true false Delimiters Operators Arithmetic + - × / ÷ *≼* =>>≠ Relational Logical \sim \sim Sequential go to if then else for do , . : ; := # step until while **Separators** comment **Brackets**)[] begin end Declarator own Boolean integer real array switch procedure Specificator string label value



make cogent units. These are now discussed.

variables [3.1]

A variable's name is an identifier which may be followed by a subscript list. The list is enclosed by brackets. Within are one or more arithmetic expressions separated by commas, as below.

X[3.1]		1.	(1)
f[12, g [7, 5]]	•		(2)

function designators [3.2]

A function designator defines a value. This value is obtained by following a procedure. This procedure is either:

defined in a procedure declaration,

or is one of the standard functions of Table 2.

The function designator illustrated in Figure 17 hence resembles the procedure statement. Here are examples:

sin
$$(a - b)$$
 (1)
s $(x - 5)$ Temperature : (T) Pressure : (P) (2)
arithmetic expressions [3.3]

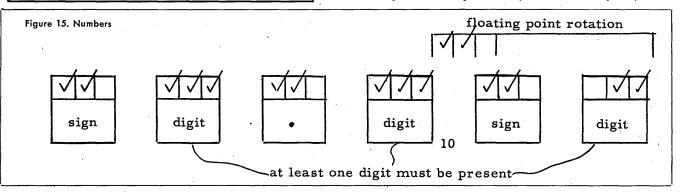
In Figure 18 we start with primaries (a) which may be: unsigned numbers, function designators, variables, or parenthesized arithmetic expressions. These may be raised to a power of a primary to form factors (b). These may be multiplies or divided by factors to make terms (c). Terms may be added or subtracted to form simple arithmetic expressions (d). Notice that nesting takes place so that "3" can be used as a primary, factor, term, simple arithmetic expression, or arithmetic expression.

The simple expression may be preceded by an *if clause* and an *else clause* whose object is an arithmetic expression.

boolean expressions [3.4]

In Figure 19 we begin with a Boolean primary (a). This may be a logical value, variable, function designator, or parenthesized Boolean expression. It may also be a relation composed of two arithmetic expressions connected by a single relational operator. The primary may or may not be negated (b) to form the secondary (c). The *and* function connects secondaries to form Boolean functions (d); these are connected by *or* to make Boolean terms (e); these in turn, connected by "if . . . then." become implication (f). The biconditional connects implications to get simple Boolean expressions (g).

A simple Boolean expression may be surrounded by an if clause




DATAMATION


ADVANCED FACILITY TO IMPLEMENT ADVANCED CONCEPTS IN COMPUTER SYSTEMS

Merritt MacKnight, Manager, Systems Development Department, demonstrates the sophisticated design of a Litton digital computer assembly for the new Grumman A2F.





Welded wire techniques substantially increase component packing densities.



This 180,000-square-foot building is the first unit of a facilities complex which eventually will comprise 825,000 square feet in the Los Angeles suburb of Woodland Hills, California. This facility of the Electronic Equipments Division of Litton Industries is designed for maximum convenience, comfort, and efficiency.

The primary areas of work here are the research, development and production of advanced real-time digital computer systems miniaturized for airborne applications; and high speed general purpose digital computers which incorporate the latest advances in the state of the art.

In our Guidance Systems Laboratory, pure inertial, astro-inertial, and inertial-doppler guidance systems are brought from newborn concepts to operating equipments.

If personal reasons dictate that you seek a new association at any time during the year, contact Mr. Sheldon Hirsch, Head, Research & Engineering Staff, Ventura Freeway at Canoga Avenue, Woodland Hills, California.



LITTON SYSTEMS, INC. Electronic Equipments Division

Woodland Hills, Canoga Park, Beverly Hills, California • Waltham, Massachusetts

Computer & Control Systems • Tactical Data Processing Systems • Inertial Guidance & Navigation • Advanced Communication Techniques

(h) and and else clause (j) whose object is a Boolean expression. This is then the Boolean expression.

designational expressions [3.5]

The purpose of this kind of expression is to provide a means for supplying a destination in the form of a label in "go to" statements. A label consists of a combination of digits and letters. As in Figure 20 this may be done with a simple designational expression (a) using a switch designator (b) consisting of a switch identifier (c) and a subscript expression (d) in square brackets. Otherwise a label on another parenthesized designation expression is used. The simple designational expression may be surrounded by both an *if clause* and an *else clause* whose object is a designation expression.

a programming example

The Euler series transformation is defined for an oscillating series of terms, a_i. The fact that it oscillates is indicated by sign $(a(i)) := sign ((-1) \uparrow i).$

The Euler transformation carries

$$a_0 + a_1 + a_2 + \dots$$
 (1)

 $+ a_1 + a_2 + \dots$ int

$$\frac{a_0}{2} + \frac{a_0 + a_1}{2^2} + \frac{a_0 + 2a_1 + a_2}{2^3} + \frac{a_0 + 3a_1 + 3a_2 + a_4 + \dots (2)}{2^4}$$

01

(3) + 01 + 02 +

where

$$\sum_{i=1}^{i-1} b(i, k+1) a_k$$

and

b (i, k) are the binomial coefficients.

Below is a table of binomial coefficients:

i\k	1	2	3	4	5	6	7
1	1	0	0	0	0	0	0
2	1	1	0	0	0	0	0
3	1 .	2	. 1	0	0	• 0	0
4	1	3	3	1	0	0	0
5	1	4	6	4	1	0	0
6	1	5	10	10	5	1	0
7 .	1	6	15	20	15	6	1

Notice that to obtain the binomial coefficient in a given horizontal row and vertical column, we examine the row above it and add the number in the same column to the number directly to its left. Thus 5 in row 6, col. 2 is found by adding 4 (in row 5, col. 2) to 1 (row 5, col. 1); and 10 (row 6, col. 3) is found by adding 6 (row 5, col. 3) to 4 (row 5, col. 2). In general

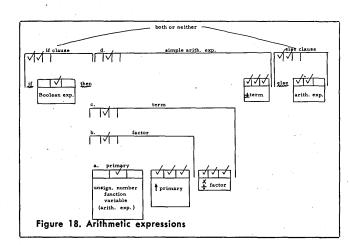
$$b(k,i) = b(k-1,i) + b(k-1,i-1)$$

Suppose we have the binomial coefficient, b (i) in row k; we can transform them to those of row k + l in ALGOL as follows:

binomial k := k + 1; for i := k step -1 until 1 do

$$b(i) := b(i) + b(i - 1);$$

Now to get a new term in the Euler series we first sum the products of the binomials and the terms of the original series thus for i := 0 step 1 until k do



begin sum := 0; sum = sum + a (i) \times b (i) end (7) This must be divided by 2^k thus

$$c(k) := \frac{sum}{2} \uparrow k; \qquad (8)$$

Our series calculation would continue indefinitely unless we have a criterion for stopping. Let us say that we stop if the new term is less than epsilon (eps) a specified number of times (tim) in a row or after 15 terms are calculated, thus

if (abs (c [k]) \leq eps) \bigvee (k \geq 15 - tim)	
then $t := t + 1$ else $t := 0$	
if $t < tim$ then go to binomial	(9)
The output is the sum of the terms	
for i := 0 step 1 until k do	
out := out + c(i)	(10)

Now let us incorporate these steps into a routine.

procedure eulertrans (fct, out, eps, tim); value eps, tim; integer tim; real procedure fct; real out, eps;

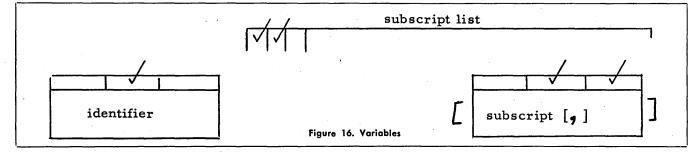
- comment eulertrans computes the sum of fct(i) for i from zero to infinity by means of the euler transformation. The process is stopped when the new term is less than eps, tim times in succession, or after 15 times. Required are a function fct with integral argument, an upper bound eps and an integer tim. Out is the output;
- begin integer i, j, k, n; array b [0:15], a [0:15], c [0:15]; i := j := k := n := sum := 0; i := 0 step 1 until 15 do b [i] := c [i] := 0;
- for i :=
- for i := 0 step 1 until 15 do a (i) := fct (i);
- binomial: k := k + 1 for i := k step -1 until 1 do b[i] := b[i] + b[i·l];

for i := 0 step 1 until k do sum:

Table 2. Symbols for standard functions.

Symbol	Representing
abs (X)	absolute value of X
sign (X)	sign associated with X
sqrt (X)	square root of X
sin (X)	sine of X
cos (X)	cosine of X
arctan (X)	principal value of arctangent of X
In (X)	natural logarithm of X
exp (X)	e ^X

Note: The occurence of X on the right means "the value of the expression, X.



(6)

(4)

DATAMATION

Applied Mathematicians and Computer Programmers to Participate in Advanced Space Programs

The Missile and Space Vehicle Department of General Electric — a recognized leader in the development of instrumented re-entry vehicles is now pursuing a number of even more advanced space programs. Basic to progress in these programs is the solution of a diversity of interesting mathematical problems. These include trajectory and navigation studies and analysis of flight telemetry data and space communications.

APPLIED MATHEMATICIANS

The applied mathematics group provides consulting services to our entire engineering staff. Salary and professional growth are given corresponding emphasis. Desirable experience and background would include strong analytical ability, extensive knowledge of advanced techniques in numerical analysis for computers, and experience in mathematical investigations on advanced engineering programs. MS or PhD in Mathematics or Theoretical Physics required.

SENIOR DIGITAL COMPUTER PROGRAMMERS

As Senior Programmers at the Missile and Space Vehicle Department you will have all the advantages of an extensive computer facility which centers around an IBM 7090. The work covers analysis and programming for technical data systems, flight test data systems and advanced space programs. Requirements include ability to direct junior programmers, a BS or advanced degree, minimum of 2 years experience on a large scale, binary computer.

ANALOG COMPUTER PROGRAMMERS

BSEE, Physics or Math degree required. Will plan sequence of computer operation, determine the circuitry for engineering problems, set up and operate computer.

The work is in a growing analog facility which includes Electronic Associates and Reeves Analog Equipment, a combined Analog-Digital Facility and a passive element analog computer.

For further information regarding opportunities here, write Mr. D. G. Curley, Div. 21-MK.

MISSILE AND SPACE VEHICLE DEPARTMENT



CIRCLE 77 ON READER CARD

November/December 1960

ALGOL 60

	begin sum := 0; sum := sum + a $[i] + b [i]$
	end sum
term:	$c[k] := sum/2 \uparrow k;$
test:	if (abs (c [k]) < eps) ∨ (k > 15-tim)
	then $t := t + 1$ else $t := 0;$
check:	if $t < tim$ then go to binomial;
finale:	for i := 0 step 1 until k do
	out := out + c [i] end euler

summary and conclusions

The algorithmic language ALGOL 60 has been reviewed here. A summary of the kind of entities in ALGOL 60 and their areas of usefulness in a problem language is found in Table 3.

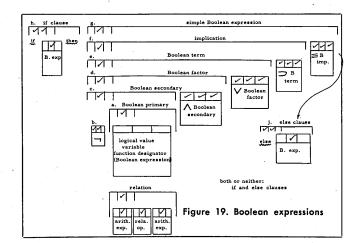
Table 3 shows that all the entities used in ALGOL 60 do have a need in problem languages. As far as a comparison of the structure of this language with that of others is concerned, this will have to await a more sophisticated treatment. Suffice it to say that the symbology of ALGOL 60 is concise and explicit and should prove satisfactory.

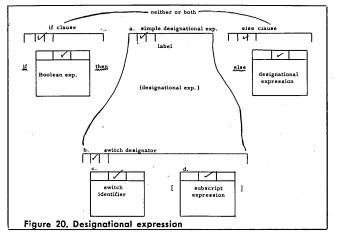
Let us refer to The List introduced at the beginning of the paper and see how many of the functions are provided for. Items 1, 2, and 4, of The List are input/output functions and do not have representations in ALGOL; however, these functions can often be built into the compiler program and hence can be provided for semiautomatically. Arithmetic (3a) is provided by the language by the connective; information transportation and reflexive operations are inherent in the statement structure. Editing is lacking.

ALGOL provides sufficient flexibility for most scientific problems but not for business problems. The latter require an extensive

Table 3.Kinds of entities in problem language and
their need.

Entity	Need
Statements	Commands
FOR	Loops
Conditional	Decisions
Dummy	Program revision
Go To	Decisions, procedures
Assignment	Evaluation
Procedure	Compactness
Blocks	Ease of handling symbols
Compound	Ease of handling symbols
Declarations	Reference
Procedure	To implement procedure
	statement
Туре	Record keeping
Array	Looping
Switch	Decision making
Expressions	Manipulation
Arithmetic	Processing
Function designators	Complex processing
Boolean	Decision making
Designational	Decision making
Variable	Evaluation
Basic elements	Alphabet and dictionary





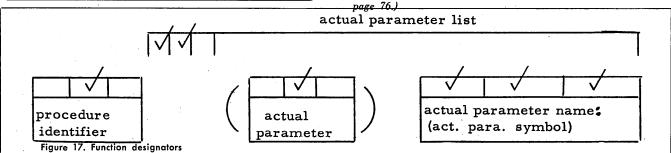
editing facility and format control which are provided only with an extensive command structure for input/output control and editing. Editing could be implemented if the string definition were given teeth by providing string manipulation statements.

Another feature which is lacking in ALGOL is provision for program debugging. FORTRANSIT, for instance, provides a *pause*; this causes the computer to stop when at this point in the object language routine for the operator to check intermediate results. The conditional punch command of FORTRANSIT does a similar job for punching. Unlabeled punch statements produce machine language statements which are obeyed only when the appropriate console switch is depressed. Again this feature may be incorporated automatically in the compiler, but it then loses flexibility.

The common business language, COBOL, a problem language designed especially for business problems, seems to provide the editing and input/output facility which ALGOL lacks. COBOL is just about "out of committee" and compilers are already being prepared for it by some manufacturers.


combination language

It would be nice if, before ALGOL 60 and COBOL become accepted facts, the powers that be could get together and make a combination language (COMBO?) which would include features of both. There are areas for which each is uniquely suited and where each would prevail; the other areas do not differ so much that compromises could not be made. Certainly the result would be a powerful tool. (Corrections of Part One may be found on press 76)





DYSTAC*



A MAJOR BREAKTHROUGH IN PROBLEM SOLVING

*DYSTAC: Dynamic Storage Analog Computer, developed by CSI, incorporates high-speed repetitive capabilities with dynamic storage of analog data to an accuracy of 0.01% and with a time-base accuracy of ± 0.5 microsecond. This development has tremendously increased the versatility, economy, and speed of solution associated with analog computers.

DYSTAC provides unique time-sharing of computer components and high speed reiterations. These features make possible economic and rapid solution of complex problems that have required too many computer components or too long a solution time to be considered practical for either digital or analog techniques. Different combinations of this new development readily solve problems in four broad categories. ■ Sequential calculation, as encountered in the distillation problem. Here, successive solutions to algebraic matrices are obtained from cycle to cycle at a repetitive speed of 60 cps until the problem is solved.

Definite integral calculations. Varying definite integrals are evaluated from one cycle to another and held in memory for the successful solution of optimization problems.

■ Rapid evaluation of multiple integrals. This technique can be employed for the solution of partial differential equations.

Transient problems and difference-differential equations are solved with continuous memory.

For complete information or to arrange for a demonstration write, phone, or wire :



COMPUTER SYSTEMS, INC., Culver Road, Monmouth Junction, N. J. • DAvis 9-2351 A Schlumberger Subsidiary • formerly Mid-Century Instrumatic Corp.

November/December 1960



One of the nation's pioneer scheduled airlines

needs experienced

PROGRAMING MANAGER, SYSTEMS PLANNERS and PROGRAMMERS

for

NEW LARGE SCALE IBM COMPUTER INSTALLATION

in real time application

First phase of new real time application for airline reservations now under way. Delta's computer program offers excellent job opportunity and new challenge. Additional applications for computer now in planning stages. Actual development work on offline programs to begin next year.

Salary commensurate with background and experience. Liberal airline pass privileges. Full range of fringe benefits including attractive retirement plan. Friendly community life with expanding industry in progressive city enjoying ideal year-round climate.

If you are interested in pioneering the latest in commercial real time computer programs, write to Delta Air Lines today giving personal summary and resume of experience. Commercial experience on 650 Tape, Tape RAMAC, 705 or 7070 or real time experience preferred.

Confidential consideration accorded all replies Forward resume to: D. W. JURGENSEN, Asst. to Vice President – Personnel



the air line with the BIG JETS CIRCLE 78 ON READER CARD

A report on:

Northwest Joint Computer Conference

by W. J. STADLER, Boeing Airplane Co., Seattle, Wash.

INSPIRATION and information dealing with general computing and special applications were some of the features which made the Third Annual Northwest Joint Computing Conference at Portland, Ore. (Sept. 30, Oct. 1) memorable.

There have been larger conferences; about 200 persons attended. And there have been longer conferences; only two days were required. However, all too few meetings provide audience and speakers alike with the intangible extras which were provided at Portland. Participants really believed that their ten-hour-per-day work was significant.

Jackson W. Granholm provided the inspiration in his keynote address which challenged listeners to admit that, "our work is changing the face of the world." He prophesied that computers will, "revolutionize the arts of communication, control, accounting, diagnosis, teaching, journalism, and many others." As in other messages (March/April '60 DATAMATION), Granholm declared that technical people are loathe to think or talk in terms of human creativeness; this is considered corny. He points out that technical accomplishments are made by individual effort, not by committees. We should, "take ourselves a little less seriously, and our work, a little more seriously."

ordinary data gathering?

Without allowing the audience to fall into the usual polite listening-trance, Dr. A. R. Tunturi, from the University of Oregon Medical School, shocked newly-awakened imaginations with slides showing experiments on animal nervous systems. In particular, one picture showed a fifty-wire probe, sending data to fifty cathode ray tubes, from the auditory cortex of an animal brain. It has been found that specific locations in that region of the brain yield representations of sound intensity and frequency in reference to the external environment. "Statistical studies of the electrical activity in these areas have shown that the memory of an anesthetized animal is rather good but in the unanesthetized animal all information appears to be destroyed." Whatever new avenues of research this paradox opens-the necessary data gathering and computing equipment, as used in the experiments, no longer seemed "ordinary" to the audience.

"data evaluation"

Dr. William McKune, of Patrick Air Force Base, Florida, discussed the data involved in the testing and launching of scientific satellites. Dr. McKune is supervisor of programs planning for Pan American World Airways which contracts to provide launch support in collecting, transmitting, and processing data at the Atlantic Missile Range. Their laboratory is unique . . . "extending from Florida approximately halfway around the world and up, or out, depending on one's viewpoint." Dr. McKune told about ten-thousandths of a second timing of missiles over a 9000 mile range and of the inexact survey methods which complicate his work. Even the tides cause difficulties in computation because Cape Canaveral is "floating."

humans and machines

Final immunization against audience lethargy was administered by Edmund C. Berkeley with, "The Social Implications of Computers and Automation." If Mr. Berkeley meant to start a thinking controversy, he certainly succeeded. If he meant precisely what he said (and Mr. Berkeley is a very precise speaker), then some passage of time will test his theorems:

1. A machine can do anything a human can do.

2. The machine can probably do it better. **applied mathematics**

Professor A. T. Lonseth discussed, "Applied Mathematics." He said that, "At Oregon State, mathematics has considerable breadth . . . Number theorists and topologists mingle with numerical analysts, computer logicians and experts on boundary value problems, integral transforms, and radar signal detection."

Dr. M. C. Gilliland of Beckman Instruments, presented, "Evaluation of Digital Techniques With The Analog Computer."

reports to management


Harold J. Etkin, British Columbia Electric Company, discussed "Budget Control." He emphasized that management requires rapid assimilation of the various factors which affect business. Computers can be used to indicate areas which require attention in order to maintain a profitable earnings situation. In reply to a question, he indicated that a large scale computer is required to process volumes of information in a small amount of time in order to be useful.

computing information

R. E. Trueman of Touche, Ross, Baily, and Smart presented "The Use of Linear Programming in the Determination of Optimum Product Mix." R. J. Hansen discussed computer usage in the Washington State Highway Department. Thomas N. Allen presented "Post Office Automation." Various workshops were available on subjects such as, "Numerical Analysis," "Banking Automation," and "Operations Research." Leo Hegstrom of the Oregon State Motor Vehicle Department entertained and enlightened with his, "Evaluation and Selection of EDPM Systems."

The conference was jointly sponsored by the Oregon State System of Higher Education, General Extension Division, Oregon State University, and the Northwest Computing Association (NCA).

DO MORE - SAVE MORE with ALUMA-PLANK FLEXIBLE COMPUTER FLOORS



MODULAR elevated infinite access FLOORING SYSTEMS of light weight extruded aluminum offer:

- EASE OF OPERATION Maximum under-floor accessibility; Simplified relocation.
- NO TOP CONNECTIONS Panels are removed by suction cups, leaving floor area clear.
- AUTOMATIC RELOCATING CAM ACTION Planks repositioned accurately for complete stability.
- SMALL MODULES Multiples of 9" lengths reduce waste and lessen area affected by relocations.



ITEECO, A Division of Idaho Maryland Industries Inc. 12906 Saticoy, North Hollywood, California, TRiangle 7-9821 CIRCLE 31 ON READER CARD

PROGRAMMER POSITIONS...



Programmer openings are now available for GPL's nation-wide air traffic control system, under development for the Federal Aviation Agency. Sophisticated, real-time, large-scale computers are used to accept and store flight traffic information from many sources, probe for conflicts and present solutions to the air traffic controller. This system promises to achieve major strides in developing the safe and efficient flow of air traffic. You can qualify for one of the following three project assignments if your education has included college math and you have had at least three years' programming experience.

1 Assist small design, development and maintenance team with responsibility for development of programming utility systems. Includes compiler system (IBM 709) and a comprehensive utility system for data processing center.

2 Assist in developing programs for GPL data processing center system, requiring system analysis, program organization and design, direction of junior programmers and integration of program with equipment used in operational air traffic control system. Real-time experience, such as SAGE, desirable.

3 Data processing center programming, including analysis, coding, checkout and operational equipment testing. Experience on large-scale computers and data processing systems desirable.

Qualified personnel will be located at FAA test center near Atlantic City, N.J. Excellent base salaries plus per diem payment for living expenses.

See our representative at the Career Center during the Eastern Joint Computer Conference in New York City, December 13-15, or send resume in complete confidence to: William S. Schell . . .



GPL DIVISION GENERAL PRECISION, INC.

63 Bedford Road, Pleasantville, N.Y. CIRCLE 79 ON READER CARD

November/December 1960



DATAMATION news briefs

FORTRAN HELPS 650 'SEE THE LIGHT' AT SYLVANIA

In a paper presented to the Illuminating Engineering Society, Lambert L. Montgomery of Sylvania Lighting's research and development staff, described how Fortran can be used to predict rapidly the performance of new lighting fixtures. The basic formulas for calculating lighting specifications are first written in Fortran language and punched into cards. These are then fed into the 650, which produces a second deck of cards representing an actual set of machine instructions for repeated future use.

CIRCLE 102 ON READER CARD

'ELECTRONICS AND JUSTICE' CONFERENCE SESSION THEME

The Law School of the University of California, Los Angeles sponsored a National Conference at Lake Arrowhead, October 21-23, for the purpose of exploring the present and future interrelations of law and electronics. An entire session of the conference was devoted to the theme of "Electronics and the Administration of Justice" on the evening of October 21. Speaker at this meeting was Richard F. C. Hayden, past chairman of the American Bar Association's Committee on Electronic Data Retrieval.

READER INQUIRY INFORMATION PROCESSED ELECTRONICALLY

All of DATAMATION's reader inquiries are being handled electronically, according to Frank D. Thompson, president of F. D. Thompson Publications, Inc., and publisher of this magazine.

Marketing Management Associates, Inc., specialists in edp activities generally in the publishing field, and particularly in the area of reader service cards, readership studies, market research and related advertising sales studies, has leased a UNIVAC Step computer for its data processing needs.

Some features of this service include faster inquiry processing for readers and advertisers, duplicate copies of editorial and sales leads provided for each inquiry, file copies of leads, and summary reports with each mailing to give current reader response, previous totals and immediate measurement of reader interest.

CIRCLE 103 ON READER CARD

RCA SCRAMBLING DEVICE WILL BE TOUGH ON FORGERS

Radio Corporation of America has developed a scrambling device which makes its virtually impossible to forge passbook signatures in the withdrawal of savings bank deposits and, also reduces customer waiting time at the

BURROUGHS CORPORATION STATES OFFICIAL STAND ON COBOL

Burroughs Corporation recently informed DATAMATION of its official position on COBOL (COmmon Business Oriented Language).

On Sept. 14, the following statement was forwarded to Mr. C. A. Phillips, Chairman, Executive Committee, Conference on Data Systems Languages:

The Burroughs Corporation is in full support of the CODASYL effort. The Corporation has contributed to the COBOL development throughout the past fifteen months and expects to continue to do so until a common and powerful business problem oriented language has been designed and accepted. We intend to implement COBOL for use with out next electronic data processing system. In order to achieve commonality, we will implement at least those features of the present language which the COBOL Maintenance Committee agrees are required for first level implementation...

In a letter to DATAMATION, Mr. Ken T. Bement further stated (in part): "The Corporation is fully aware that the present specifications still contain certain deficiencies and ambiguities. However, we are confident that the COBOL Maintenance Committee will resolve all necessary points in order to properly freeze the specifications by December 31, 1960 for first level implementation . . ."

(In our March/April 1960 issue, a statement representing IBM's official position regarding COBOL was published and in DATAMATION's July/August issue, RCA officially stated its COBOL intentions.)

tellers window. The device reproduces a passbook signature as an unrecognizable mass of broken lines. The firm expects banks to use the device in conjunction with electronic data processing systems situated in their main offices.

The new protection system makes use of fiber optics to produce an imprint as mixed segments of lines thousandths of an inch in diameter.

CIRCLE 104 ON READER CARD

ENGINEERS JOINT COUNCIL RELATES STRONG EDP AIMS

An information Processing Committee has been formed by the Engineers Joint Council. Stated aims are to provide coordination of activities within the member societies in the fields of design and application of information processing systems . . . and to provide channels of communication between member societies for dissemination of technology and its applications that will expedite the economic use of new information processing systems. Also, to provide a central source of data on information processing technology in engineering for use by member societies, other professions and public agencies.


SDC AWARDED AF CONTRACT CONTINUING SAGE PROGRAM

System Development Corporation has been awarded a \$30.5 million Air Force contract for continuing development and implementation of training programs for the Air Defense Command manual and SAGE system training. The contract also calls for the preparation, adaptation and revision of computer programs used in the SAGE system.

SAGE is rapidly becoming operational throughout the country. The latest SAGE site, was activated August 1, at the Spokane Air Defense Sector, Larson AFB, Wash.

ACM TECHNICAL SYMPOSIUM ADDRESSED BY DR. HUSKEY

The Washington, D.C. Chapter of the Association for Computing Machinery held its First Annual One-Day Technical Symposium October 20 in Washington. Sol Rosenthal presented the



here's where the professional person discovers, and does his most constructive work.

Exciting career opportunities at this "outer edge" now exist in the digital computer group of the General Motors Research Laboratories. Newly instituted projects directed toward the research and development of novel high-speed computer applications have created challenging positions in the following areas:

- Numerical Analysis
- Pattern and Character Recognition
- Development of Advanced Programming Systems
- Development of Engineering Oriented Languages

These long-range projects will involve the latest EDP equipment (including the 7090) and require:

MATHEMATICIANS

• ENGINEERS

PHYSICISTS

(advanced degree preferred)

who have proven capability of doing original work in the above areas.

Qualified and interested? Here are four of the many reasons we invite you to investigate further:

Challenge and advancement in a small but rapidly growing computer group;

Stability of a large corporation with primarily company-sponsored research projects;

Opportunities to grow in professional stature (advanced education at four nearby universities, a liberal publication policy, and promotion based on merit);

A modern campus-like atmosphere in suburban Warren 15 miles north of Detroit's new civic center.

See D. E. HART or J. B. SPARHAWK at the New Yorker Hotel while you are attending the EASTERN JOINT COMPUTER CONFERENCE, New York City, December 13, 14, and 15. or send your resumé in confidence to: J. B. Sparhawk, Personnel Staff

General Motors Research Laboratories ———— Warren, Michigan

November/December 1960 ·



NEWS BRIEFS . . .

welcoming address. The keynote speaker was Dr. Harry Huskey of the University of California and president of ACM. The session topics included Government Computing Activities, Computing Needs for the Future, What's New in the Capital Computing Centers?, and Computer Applications and Operating Systems.

'ALGOL 60' CORRECTIONS APPLY TO FIRST INSTALLMENT

In the September/October issue, DATAMATION ran the first half of an article entitled "An Explanation of ALGOL 60." Due to mistakes made in the original transcript, errors appeared in the text and the following corrections are in order. The "R" and "L" after the page numbers refers to the right or left column.

Page

47R $\frac{1}{em}$ appears twice instead of 1em dashes.

48R Colon missing after "for i" in second ALGOL example under "loop." Colon missing after "for i" un-

der "during statements."

then missing after A = B in line

1 of (2) under "'go to' statements."

Colon missing after "for", line 2 of (2) under "'go to' statements."

49L There should be a period after V + 1 in the procedure statement example. The second example is

Spur (\overline{A}) Order: (7) Results to: (V) 50L There should be a colon before "=" in (lb).

The second half of this feature begins on page 65.

BOWLING ROUTINE DEVELOPED

A special bowling score program has been developed by the civil engineering firm of J. E. Greiner Company of Baltimore for use with the Bendix G-15 general purpose computer. The program accepts the results of three bowling games and computes the total pins and games for each player of ten, ten-man teams (including substitutes and blinds).

CIRCLE 105 ON READER CARD

✓ A Stromberg-Carlson S-C 4020 highspeed microfilm printer/plotter has been leased by the University of California, for installation at the Los Alamos Scientific Laboratory in New Mexico. The printer will be used in conjunction with research sponsored by the Atomic Energy Commission.

CIRCLE 106 ON READER CARD

✓ Occupancy of Computer Systems' recently completed 30,000 sq. ft. plant in Monmouth Junction, N. J., is now 90 per cent complete. The new facility, expandable to 200,000 sq. ft., is fully air-conditioned and houses laboratory, engineering, production and administration facilities. Production of Dystac analog computers, is now proceeding at the rate of two units per month. CIRCLE 107 ON READER CARD


✓ Banks may now purchase any one of seven configurations of the RCA 301. CIRCLE 108 ON READER CARD

✓ Control Data Corporation announced recently the installation of a 1604 at the National Bureau of Standards, Boulder Laboratories, Boulder, Colorado. Frank C. Mullaney, VP and general manager of Control Data's Computer Division, said that the 1604 computer was assembled and operating on the customer's site within a period of two weeks.

CIRCLE 109 ON READER CARD

✓ A 600,000-word Russian-English dictionary has been developed on a

Lockheed Electronics offers complete facilities for



Cores/Memory planes/Stacks

704 at the University of California. The dictionary will be used by a computer as part of a program of linguistic research designed to result in the automatic translation of Russian technical literature solely by means of electronic equipment.

✓ Steven Pardee of the Thompson-Ramo Wooldridge Computer Corporation was guest speaker at the initial meeting of the Atlantic County Computing Association October 4 in Atlantic City. The ultimate aim of the group is the establishment of a chapter of the Association for Computing Machinery.

✓ The Air Force has stamped "unconditional approval" on Burroughs Corporation's 3000-word-per-minute S-203 electorstatic teleprinter, Jack C. Lindley, manager of defense sales has reported. This represents the first approval of a high speed teleprinter given by any of the armed services.

CIRCLE 110 ON READER CARD

✓ The Data Systems Department of United Aircraft Corporation has occupied new facilities at 3501 Harbor Blvd., Costa Mesa, Calif. This move consolidates operations that were formerly conducted at three locations.

✓ Citizens National Bank installed a new IBM 1210 Reader-Sorter in Octo-

ber. The 1210 reads and sorts checks at speeds up to 950 units per minute. CIRCLE 111 ON READER CARD

✓ Over a quarter-million dollar computer development contract has been awarded by the U.S. Navy to Ramo-Wooldridge, a division of Thompson Ramo Wooldridge Inc., Los Angeles. It will be a general purpose computer incorporating "stored logic." CIRCLE 112 ON READER CARD

✓ Data Display, Inc. has received a \$193,600 contract from Lockheed Aircraft's Missiles and Space Division for two high-speed data display systems to be used in current Air Force satellite programs. The system will accept digital inputs from other digital sources, store that data and present visual information for the use of ground control console operators.

CIRCLE 113 ON READER CARD

✓ Laboratory For Electronics, Inc., has been awarded a contract by the Office of Naval Research for continued "Research in Ferromagnetics with Applications to New Storage Device." The firm has been investigating this area of solid-state physics for ONR during the past two years.

CIRCLE 114 ON READER CARD

JA high-speed, 26 column, numeric printer made by Potter Instrument

Company has been selected for use in the Air Force AN/GJQ-9 automatic ground checkout system for the Douglas Skybolt missile. The equipment will be used at depots and launching sites to check launching of the Sky bolt. CIRCLE 115 ON READER CARD

General Electric Company's Computer Department has plans for opening 11 new-data-processing centers in major cities across the nation. Five data-processing centers will open next year with six more scheduled during the first half of 1962.

CIRCLE 116 ON READER CARD

✔ Chemprint Corporation, a new electronics firm with headquarters in Menlo Park, Calif., will produce precision plated circuit boards for military and industrial uses in computers and other electronic equipment. All production will be carried out in Menlo Park.

CIRCLE 117 ON READER CARD


✓A new analog-to-digital conversion and data storage system was recently delivered to Argonne National Laboratories at Lemont, Illinois by Packard Bell Computer Corp. It will be used on nuclear reactors for data acquisition related to reactor power measurements. CIRCLE 118 ON READER CARD

✓ Electronic Associates, Inc. has been ranked fifth in the list of ten top space

One source manufacturing and assembly from cores through memory planes, stacks, and memory systems provide Lockheed Electronics customers with maximum reliability through the entire manufacturing cycle.

LEC manufactures all of its own printed circuit frames and mass-produces any size memory plane and stack to meet varied customer requirements.

This complete control of every facet of manufacture and assembly guarantees you the



highest performance and reliability in cores, stacks and memory systems.

Other LEC Ceramic Products for both military and commercial use include Multi-Aperture Ferrite Products, Logic Modules and Recording Heads.

For further information regarding your electronic ceramics requirements, write Dept. C-2, Marketing Department, Lockheed Electronics Company, Avionics and Industrial Products Div., 6201 E. Randolph St., Los Angeles 22, California.



November/December 1960

GOODYEAR AIRCRAFT

require the services of highly qualified men. Professional pride will be enhanced and mental stimulus provided by working on the team that is building some of the world's most advanced flight trainers, is developing the SUBROC antisubmarine weapon system, has vital parts in the BMEWS and Nike Zeus antimissile missile systems, and is leading the field in high resolution radar. GAC needs

COMPUTER SPECIALISTS

Math, physics, or EE degree required, MS or higher in most cases. Men who can analyze aircraft systems for simulation, develop analog and digital computer systems for simulation of aircraft behavior, generate input-output block diagrams and logic designs, study digital techniques for simulating multiple radar targets, and many other specialties.

SYSTEMS ENGINEERS MATHEMATICIANS PHYSICISTS

MS or PhD required for most openings, with three to ten years' experience in math and physics. Among openings are operations research, analysis of physical systems, model development, classical mechanics, noise and information theory, statistical analysis, nonlinear systems analysis, undersea warfare concepts and feasibility studies, scientific feasibility experiments; and industrial control systems.

The scientist will find ample laboratory facilities in which to develop his ideas. The company also offers outstanding fringe benefits in addition to salaries commensurate with the capabilities of the man.

Please send résumé to

Mr. C. G. Jones, Dept. 110

GOODYEAR AIRCRAFT

Akron 15, Ohio CIRCLE 81 ON READER CARD

NEWS BRIEFS ...

contractors for the National Aeronautics and Space Administration during fiscal 1960. According to NASA, EAI was awarded \$2,497,000 in contracts during the period.

✓ A Datatron 220 has been purchased by Case Institute of Technology for use in its \$2.5 million Computing Center. The 220 will be used initially by Case students for two fall programs. CIRCLE 119 ON READER CARD

✓ The Republic National Bank of Dallas inaugurated its totally automated electronic check handling and posting system. The system, linking a computer with paper handling equipment, is the first installation of its kind to be installed by IBM.

CIRCLE 120 ON READER CARD

✓ The University of Wisconsin has received a \$400,000 grant from the National Science Foundation to help purchase a CDC 1604. Additional support from the U.S. Army Mathematics Research Center on campus will complete the financing for a computing system whose total cost will be more than \$1,000,000.

✓ Membership in the G-15 User's Exchange Organization grew by 50 percent in the last year, it was reported recently at the fifth annual conference held at the Pittsburgh Hilton Hotel. One-hundred fifty programs were submitted to the library since the last meeting and more than 500 were distributed to members during the same period.

✓ IBM has announced plans to construct a major product development laboratory in Poughkeepsie, N.Y. and another development laboratory in San Jose, Calif. The New York project will add more than 800,000 sq. ft to the firm's facilities in the area. The California addition will be 150,000 sq. ft.

✓ The University of Arizona Numerical Analysis Laboratory's proposed conference on Data Processing Techniques and Systems, scheduled for March 16 and 17, 1961 has been indefinitely postponed. No reasons were given.

✓ The messaging instrumentation serving the Department's of Defense's Courier communications satellite features the first use of paper tape readers developed especially for the project by Tally Register Corp. of Seattle. The Satellite readers were built by Tally

INFORMATION TECHNOLOGY

Top-Level Appointments For Systems Engineers And Program Supervisors

The men we seek already exercise senior technical responsibilities. They already design complex communications systems using sophisticated computers which provide real time on-line control. They already are involved in major projects, breaking down complicated problems and designing intricate systems to fulfill the objectives. They already earn five figures.

Why switch to Auerbach?

It's a *small* company. No manufacturing, no vested interests in hardware, no politics, no catering to a Production Department or Sales Department. With few exceptions, we are all working engineers. Our senior men are known to you; they have played key roles in Information Technology from earliest UNIVAC days on.

.

~

It's a growing company. Leaps and bounds. Major projects for industry and Government (over half non-military). Air-traffic control, air defense, communications, space navigation, many other challenging opportunities for theoretical and applied research.

Hence we offer unparalleled opportunities to climb in career and compensation through *professional* growth, not administrative leap-frog. You may even do a bit better with starting salary. Unusual profit-sharing and bonus guarantees. Prompt and substantial recognition of original contributions.

In brief, at Auerbach you're not the cog (no matter how big);-you're the wheel. Let's talk.

Richard G. Lamb, Business Manager



CIRCLE 82 ON READER CARD

General Electric ComputerDepartmentEmbarks On Vigorous NewProgram InIndustrial And Commercial Computers

It is estimated that the next 2 years will see a 33% increase in non-military use of computer equipment. We are meeting these projected needs with a vigorous program of design, applications and sales. The first steps are 1) G.E.'s new 225 computer system for large and small scale applications; 2) a significant expansion of our sales structure right now.

We are now conducting a successful operation, and anticipate tremendous growth and capture of an even larger share of the market. Since we have set out to establish leadership and accelerate growth, the men we add to our staff must be of the highest competence. For these men, the market situation in which we are operating means that there will be plenty of technical challenge and right with it, room for rapid personal advancement as we expand.

Current Opportunities:

APPLICATIONS CONSULTATION

Consult with customers on systems applications and implementation both before and after order. After training in Phoenix, assignments will be made to customer locations throughout the U.S. Requires 2-3 years experience in computer programming and systems analysis. BS in Business Administration, Math and/or Engineering.

SALES REPRESENTATION

Can grow to managing a district sales office. Initial assignment on business data processing line. Will include preparation of customer presentations, development and maintenance of customer relations. Requires experience in computer sales or programming and applications. BS in Business Administration, Math and/or Engineering.

COMPUTER DESIGN & APPLIED RESEARCH at Phoenix, Arizona and Pala Alto, California

Advanced Logic & Circuit Design Computer Systems Engineering Peripheral Equipment Design & Kinematics

Thin Magnetic Films Parametric Devices Pattern & Character Recognition Document Handling Equipment Requires: BS or MS in EE, Physics, Math or ME. Experience in computers or electronics systems design.

ALSO OPENINGS IN:

Product Planning Product Service Programming Applied Mathematics Operations Research Quality Control

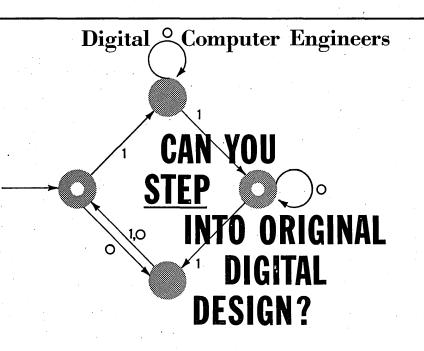
Please write in confidence to Mr. J. E. Torrey, Dept. 56-BML

COMPUTER DEPARTMENT



P.O. Drawer 270, Phoenix, Arizona

CIRCLE 83 ON READER CARD



If you are a creative, self-motivated engineer or scientist with computer experience well beyond the routine, you may be the man Kearfott is looking for. New groups now being staffed offer key positions to outstanding men who can initiate, organize and direct a variety of planned programs in digital development. Check into these top priority opportunities in new development at Kearfott:

DIGITAL CIRCUIT DESIGN & DEVELOPMENT

Direct the development of advanced digital computer circuits utilizing solid state devices. Experience in logic and memory circuit design; knowledge of thin film cryogenics, tunnel diode and other advanced circuit elements desirable.

COMPUTER SYSTEM SYNTHESIS & LOGIC DESIGN

Direct mathematical analysis, system synthesis and logic design of advanced digital computer systems. Familiar with advanced logic design and mathematical techniques (Boolean algebra, etc.); various circuit elements; computer systems synthesis.

PROGRAMMER, GROUP LEADER

R & D in evolving theoretical mathematics leading to logic design of central digital computers. Will work closely with the logician on creation of high performance airborne computers. Advanced math degree and 8-10 years' experience including supervisory responsibility.

DISPLAY EQUIPMENT

Initiate and direct programs in research and development of data display equipment using electronic and electro luminescent techniques.

Some intermediate positions also available in the digital field; also, guidance and control, systems components D. and D.

INTERVIEWS IN NEW YORK AT THE EASTERN JOINT COMPUTER CONFERENCE

December 11, 12, 13, 14

Call John McCaffery at LO 3-4214 Sunday through Wednesday to arrange a convenient appointment

or write in confidence to Paul Kull



KEARFOTT DIVISION GENERAL PRECISION, INC.

Dept. 12-W 1150 McBride Ave. Little Falls, New Jersey

CIRCLE 84 ON READER CARD

NEWS BRIEFS . . .

for the Western Development Laboratories of Philco Corp., Palo Alto, which designed and developed the satellite. CIRCLE 121 ON READER CARD

The Western Division of Collins Radio Company, Burbank, will furnish a data transmission system for the Electric Boat Division, General Dynamics Corp. for installation aboard a converted Victory Ship. It will be part of a shipborne missile-tracking system to be used in gathering data for Cape Canaveral missile firings.

CIRCLE 122 ON READER CARD

✓A \$68,400 contract for an exploratory study into file organization which will permit great masses of scientific information to be sorted, classified and made available by the file itself, has been awarded to the Advanced Information Systems Company, a subsidiary of The Electrada Corporation by the National Science Foundation.

CIRCLE 123 ON READER CARD

An IBM 7090 was delivered to Union Carbide Corporation in October. It is being installed on the 36th floor of the firm's headquarters at 270 Park Ave., New York City. The "90" will be shared equally with C-E-I-R. CIRCLE 124 ON READER CARD

✓ The Electrada Corporation, Los Angeles, has formed a new subsidiary, the Advanced Information Systems Company, and named Dr. Robert M. Hayes as president. The new firm will provide a service in the research, design, and implementation of complex information systems.

✓ BIO-RAD Laboratories, Richmond, Calif., has organized a special department to provide a computing service for the solution of complex problems in chemistry and physics. Dr. Frank E. Harris heads the new department. CIRCLE 125 ON READER CARD

✓ Nationwide Mutual Insurance Company will install a National 304 in January. It will be in full-scale operation next spring. The 304 will analyze statistics from Nationwide's 15 regional offices throughout the U.S. representing the firm's more than 2 million

individual policies. CIRCLE 126 ON READER CARD

✓ The nuclear and digital divisions of the Harvey-Wells Corp., a whollyowned subsidiary of Hercon Electronics Corp., have expanded into two separate and independent organizations. The new Harvey-Wells Electronics, Inc., will specialize in the advancement of the parent organization's lines of high-speed digital building blocks and related digital products. CIRCLE 127 ON READER CARD

COMPUTER

The Computer Division of Philco. manufacturer of the PHILCO 2000. the computer that changed the industry is continuing to expand. ■ Computer engineers and scientists are offered unique growth opportunities, association with professional personnel of the highest calibre, competitive salaries and comfortable working conditions. ■ Members of our engineering management will be present in New York throughout the Eastern Joint Computer Conference. You are invited to discuss these outstanding opportunities in detail. Learn how you can expand with Philco!

> EASTERN JOINT COMPUTER CONFERENCE INTERVIEWS Call John Felos, LO 3-0321

Engineering

B.S. OR M.S. IN E.E. OR PHYSICS (Advanced Memory Systems), with a minimum of three years of directly related experience. Advanced work in development of random access core memories involving unusual miniaturization and operational requirements. Strong background in design of magnetic circuits necessary. Should have transistor circuit design experience. Opportunities available for project leadership responsibilities.

M.S. OR Ph.D. IN PHYSICS (Magnetic Major). Desire 3 to 5 years' experience in computer memory development with emphasis on thin magnetic film research. Major field of application will consist of instrumentation and control of magnetic film memories.

B.S. IN E.E. qualified by experience in testing and debugging of large-scale, high-speed, all-transistor digital computer systems for final product evaluation and acceptance.

Marketing

SALES REPRESENTATIVES. Real, ground-floor opportunities exist for high-calibre, aggressive men with proven successful digital computer sales experience.

PROGRAMMERS. Outstanding professional opportunities available for individuals interested in Data Processing Problems involving imaginative approaches and problem solving as found in automatic and/or diagnostic programming.

Also, numerous career opportunities exist for personnel with a minimum of two years' experience in application of large scale computers to scientific problems.

CUSTOMER ENGINEERS. Experienced on installation and maintenance of large-scale, high-speed digital computers. Advanced training on the PHILCO 2000 system provided at our Willow Grove facility.

OR WRITE TO MR. J. FELOS, PHILCO/COMPUTER DIVISION, WILLOW GROVE, PENNSYLVANIA





Career Opportunities!

Opportunity for personal progress and advancement has never been greater than it is today at Remington Rand Univac. An *Atmosphere of Achievement* has created a fresh, new working environment from which superior systems and programming are proving once again the leadership of Univac automatic data processing.

Univac offers you the opportunity to advance your career in a satisfying and rewarding atmosphere of achievement. Investigate these opportunities.

COMPUTER APPLICATIONS ANALYSTS. Engineering, Mathematics or Physics degree with experience in the use of large scale digital computers in realtime control systems with emphasis on timing and control studies, methods of handling data and compiler development.

MILITARY SYSTEMS ANALYSTS. Engineering, Mathematics or Physics degree with experience in weapons and missile guidance systems involving digital control, digital conversion, radar and communications information processing and inputoutput equipment.

BUSINESS SYSTEMS ANALYSTS. College degree with experience in business applications and programming of digital data processing equipment as applied to production control, maintenance logistics, and management reports and decision making.

COMPUTER PROGRAMMERS. College degree and one year or more of experience in programming large scale digital computers. These positions offer experienced programmers an opportunity to immediately assume higher level responsibilities and increase their professional status.

COMPUTER LOGICAL DESIGNERS. Engineering, Mathematics, or Physics degree with experience in the logical design of data processing equipment.

ENGINEER WRITERS & EDITORS. Engineering or Science degree with experience in the preparation of operations or maintenance manuals for data processing equipment.

Send resume of education and experience to: R. K. PATTERSON, Dept. I-12

Remington Rand Univac Division of sperry Rand Corporation

2750 West Seventh St., St. Paul 16, Minn.

There are also immediate openings in all areas of digital computer development at our other laboratories. Inquiries should be addressed to:

F. E. NAGLE, Dept. I-12 1900 West Allegheny Philadelphia 29, Pa. **D. CLAVELOUX,** Dept. I-12 Wilson Avenue South Norwalk, Conn.

CIRCLE 86 ON READER CARD

IMPORTANT DATES IN DATAMATION . .

• The Eastern Joint Computer Conference will be held December 13-15 at the New Yorker Hotel and Manhattan Center in New York City. For information contact Dr. Nathaniel Rochester, IBM, Yorktown Heights, N. Y.

• The Combined Analog Digital Computer Systems Symposium will be held at the Sheraton Hotel, Penn Center Plaza, Philadelphia, December 16 and 17. For information contact Martin Paskman, General Electric Company, Missile & Space Vehicle Dept., Philadelphia, Penna.

• TRANSAC Users Group, Meeting No. 7, will meet January, 1961 in Washington, D. C.

• The IRE National Convention will be held at the New York Coliseum and the Waldorf-Astoria Hotel, New York City, March 20-23, 1961.

• The annual meeting of POOL, the LGP-30 and RPC-4000 computer users group, will be held on March 27-30, at the Jung Hotel, New Orleans, Louisiana.

• The annual meeting and Convention of the National Microfilm Association will be held April 4-6, 1961 at the Hotel Sherman in Chicago, Ill.

• The USE Meeting will be held in El Paso, Texas, April 18-21, 1961. For information contact James W. Nickitas, 315 Park Ave., New York City, N.Y.

• The 5th CUE Meeting, will be held in April, 1961 in Chicago, Ill.

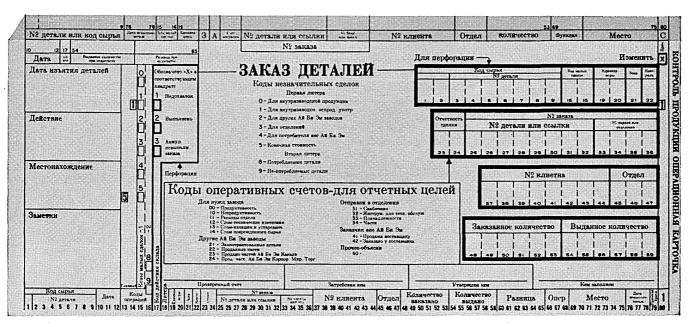
• The Western Joint Computer Conference is scheduled for Los Angeles' Ambassador Hotel, May 9-11, 1961. For information contact Dr. W. F. Bauer, Ramo-Wooldridge Co., 8433 Fallbrook Ave., Canoga Park, Calif.

• TRANSAC Users Group Meeting No. 8 will be held in Hartford, Conn., in May 1961.

• NMAA Annual Meeting will be held June 28-30, 1961. For information contact William F. Mauk, NMAA Administrative Headquarters, 1700 W. Central Rd., Mt. Prospect, Ill.



EVERYONE'S USING COMPUTERS...



BUT HOW MANY ARE USING THEM WELL?

The production potential of modern computing equipment is greater than ever. Yet, within most data processing installations are problems that go unsolved because of heavy routine work loads or shortages of specialized personnel. If this is true of your installation, there's a way to get more out of your computer investment. Use CSC to solve neglected problems and to augment your staff when the need arises.

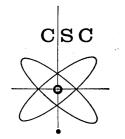
Computer Sciences Corporation furnishes consultation, analysis, and programming in all areas of commercial and scientific data processing. Among CSC clients are such distinguished firms as Minneapolis-Honeywell, Sperry Rand, and Douglas Aircraft. CSC is also available to serve you, whether you manufacture, use, or should be using a computer. A telephone call or letter will bring to your office some of the top computer talent in the country.

For more information about the CSC approach to business and scientific problem-solving, write for the illustrated brochure, DA-1285-2.

• Analysis and Programming of Commercial and Scientific Applications

in the computing and data processing field.

- Programming Systems
- Computer Research Projects
- Management and Staffing of Computer Installations
- Machine Feasibility Studies
- Contract Data Processing



COMPUTER SCIENCES CORPORATION Malaga Cove Plaza, Palos Verdes, California

Challenging and rewarding positions exist at CSC for those who are outstanding



Large blocks of IBM 709 computer time are available on an off-shift basis at Aeronutronic. Large volume, high speed operation and maximum flexibility are major features of the 709.

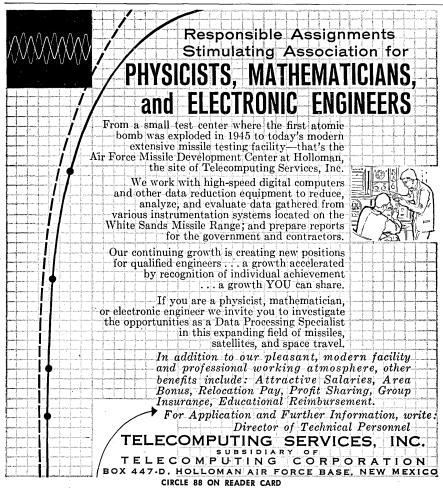
The Computer has 32K memory, 9 tape units, two data channels, a special 500 card per minute readers, standard printer and punch. High speed IBM 720 tape-to-printer equipment is also available. Arrangements can be made for additional tape units for major users, or you may use your own. Attractive rental rates.

For full information, write or telephone:

AERONUTRONIC Division of *Tord Motor Company*, Ford Road, Newport Beach, California

Attn: G. A. Lasky-OR 5-1234, ext. 1884.

CIRCLE 33 ON READER CARD



People Moving Up . . .

★ Chrono-log Corporation, Philadelphia, has elected Saul Meyer and Arthur Freilich vice presidents. They will be responsible for the management of the firm. Meyer was previously associated with Eckert Mauchly (UNIVAC) Division of Remington Rand and was technical advisor for the Systems Division of Minneapolis-Honeywell Regulator Co.

★ L. Peter Retzinger has been named director of the Computer Systems Laboratory of the Guidance and Control Systems Division of Litton Systems, Inc. He replaces John R. Thorne, who resigned recently to pursue new interests in the electronics field. Francis Dedona has been named assistant director of the laboratory.

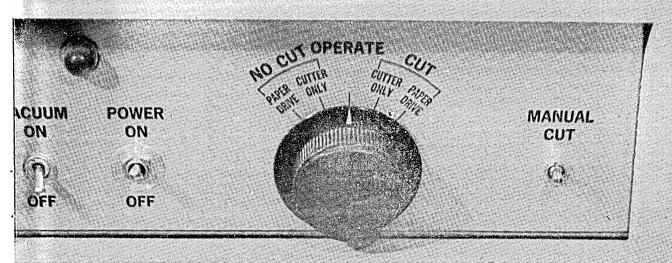
 \star W. A. Ogletree has been named general manager of Computer Systems, Inc. He has held a series of technical management posts during seven years with Burroughs Corp. His last position there was manager of engineering for the Military Electronic Computer Division.

★ Control Data corporation, Minneapolis, has named Seymour R. Cray as director of development. He will be responsible for the development of new products in the Computer Division. Also, R. N. Kisch has been named the division's director of operations and James E. Thornton has been appointed head of the Computer Development Dept.

★ Richard P. Halverson is now a staff consultant on the professional engineering staff at the Remington Rand Univac Military division, St. Paul. He has been employed at various times as an engineer, consultant and instructor at Univac and Minneapolis-Honeywell Regulator Co., Aero Division.

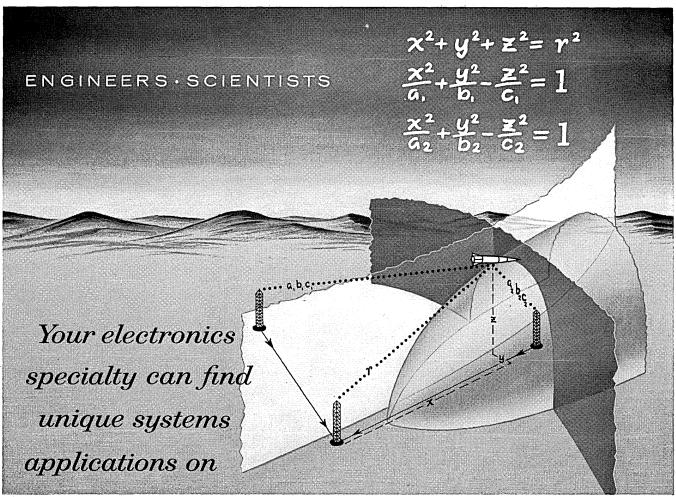
★ Computer Sciences Corp., Inglewood, Calif., has named David Roberts, Dr. H. Gordon Rice and Joel Erdwinn to positions with the firm. Roberts, formerly with STL, will be involved with computer applications of test missile problems with emphasis on data analysis. Dr. Rice will serve as a consultant specializing in systems design and automatic programming.

★ Norman Statland, chief architect of the computer chart which appears elsewhere in this issue, has been elected a vice president of Charles W. Adams Associates, Inc.



See high-speed computer printout from remote source at Eastern Joint Computer Conference. Stromberg-Carlson High-Speed Binary Data Transceiver and High-Speed Communications Printer will be demonstrated.

STROMBERG-CARLSON / GENERAL DYNAMICS



MISTRAM

... the next generation system for precise missile trajectory measurement being developed by General Electric's Defense Systems Department

OPPORTUNITIES AVAILABLE NOW

By joining Defense Systems Department now, you can take an increasingly important part in the long-term development of MISTRAM. And, you'll be able to broaden your technical knowledge by applying your specialty in the ever more critical field of large-scale system engineering. Significant experience in any of the following areas can qualify you:

Test Equipment • Consoles Digital Data Transmission & Recording Power Generation & Transmission Digital & Analog Computing • C-W Radars Feedback Control • Acquisition & Tracking Airborne Transponders Microwave Communications

GENEP

For a more complete technical description of MISTRAM
 - and full details of current opportunities on a broad scope of systems programs at DSD – write today to Mr. E. A. Smith, Box 11-U.

DEFENSE SYSTEMS DEPARTMENT A Department of the Defense Electronics Division ▲ Basic MISTRAM system features radio receiving stations in "L"-shaped configuration. Signals from missile transponder are measured on CW carrier for computer calculation of phase differences. These yield missile position, velocity and trajectory data through spatial intersection of a sphere (range from central receiving station) and hyperboloids of revolution (range differences from remote receiving stations).

DSD's important new MISTRAM System embodies these features:

■ Greater accuracy and range than any existing missile trajectory measurement system

Reduction of many previously standard tracking system components by eliminating high precision radar tracking antennas

■ Instantaneous correction of electrical baseline length errors through phase stabilization techniques

■ Ability to utilize orbiting satellite to virtually eliminate present day survey errors

Defense Systems Department is Prime Contractor for MISTRAM.

DSD is now developing a basic system unit which can be multiplied many times over and integrated into a vastly extended MISTRAM system, using G-E's 'building block' approach. Ultimately this would provide hemispheric coverage for missile trajectory measurement.

Northern Lights Office Building, Syracuse, New York

CIRCLE 92 ON READER CARD

SMALL COMPUTERS IN A LARGE



WHILE THE CASUAL READER IS SKIMMING this 4-minute article, Douglas Aircraft Company will be far from casual about spending some \$600 (every four minutes) for data processing equipment and the salaries of the personnel directly connected with its use.

Specifically, nearly 1000 people are employed to utilize 45 computers, costing approximately \$650,000 per month. Needless to say, certain problems are inherent in an operation of this magnitude. One problem in particular, which is the basis for the present discussion, stems from the fact that the Douglas Company is not primarily in the data processing business.

Douglas designs and manufactures airplanes and missiles. Activity in missiles at Douglas began prior to World War II. Since 1940, Douglas has produced over 35,000 missile units and systems.

Missile research and design is the function of Missiles and Space Systems Engineering Department and this one department is responsible for seven of the aforementioned 45 computers at an expenditure of approximately \$160,000 per month. It is the largest departmental user within the company. These 7 computer systems range from a large scale IBM 709 system (IBM 7090 on order) down to 4 Bendix G-15D computers.

The proper use of these computers in Missiles and Space Systems Engineering is one of the responsibilities of the Computing Engineering Section.

But what is meant by "proper use" of this equipment? Certainly, the professional and technical specialists in the Computing Engineering Section are in the data processing business but the department's business is missiles research and design. Thus, the computing equipment is implemented to serve other engineering goals.

It can be shown that one buys the most computer power per dollar by using the newest, largest, fastest equipment on the market. But this in itself certainly will not lead to proper use. The computing group is responsible for both computing power per dollar and the processing of a wide range of engineering problems. All too often the latter responsibility suffers to some extent when measured by its role as the prime responsibility.

Missiles and Space Systems, as an engineering organ-

COMPUTER ENVIRONMENT

by FRANK COLE, Missiles & Space Systems Engineering Department, Douglas Aircraft Co.

The G-15D in use at Douglas.

ization, competes successfully for a widely diversified technical staff and this results in groups of highly sophisticated engineering talent. When employees of this caliber boil design problems down to the data processing stage, the computing equipment and, in fact, the computing group may emerge as a roadblock in the mind of the engineer. This is understandable since the engineer has seemingly surrendered his contribution to a machine. Somewhere between the large machine in a closed room and the desk calculator lies the correct system for each individual engineer with data processing problems.

By providing the proper environment, the computing group can encourage increased automatic data processing by orders of magnitude. First, and most efficient, organize a professional programming group which can accept an engineer's problem statement, program the problem on large scale equipment, and get good answers out fast. Second, provide suitable general purpose abstractions which can be programmed by the engineer for processing on large scale equipment. And, third, select smaller computing systems for direct access programming and operating by the engineer. In some degree, all three tools are available to all engineers in Missiles and Space Systems Engineering at Douglas.

There is a mistaken impression that small problems belong on small machines and large problems belong on large machines. Actually, all problems belong on the largest machine available – if cost is a primary concern. Why provide the small direct access computer at all?

There are at least three good reasons for the small direct access computer in an engineering organization. One, immediate access for small problems requiring rapid service. Two, since the small machine is no more expensive per hour than the engineer, halting the machine and online monitoring are permissible, and this may be important at times. Three, there is often legitimate reason for keeping certain design problems at the finger tips of the engineer, and this may very well include the computing phase of the problem.

Computing speed is important in all the foregoing, but how important?

The engineer has a problem which would take a month

small computers

of hand calculations. On the small machine, it may take one hour.

As used in Missiles and Space Systems Engineering Douglas feels the small direct access computer has amply demonstrated its place and worth.

The engineer couldn't care less if another machine would do the problem in 30 minutes. After all, he has probably spent four hours programming the problem, 30 minutes input time, one hour of checkout, debugging, and correction and finally the computing phase, which is a small part of his total time. Now, if the problem has to be run repeatedly, or takes 12 hours to run a one-shot case, he probably should have used the large system. So, speed is a factor, but not all-important.

In any use of the small machine, the engineer needs facilities to input, troubleshoot, correct, compute, preserve for possible re-run, and obtain answers in reasonable format. And, since he is not a computer specialist he wants to do these things with as little operating procedure as possible. Then how important are all the special features, such as variable width paper tape, magnetic tape, punched cards, interchangeable plug-in circuits, solid state components, off-line input/output adaptability, compatibility with other systems, non-volatile memory, etc.

Let's look at the literature on any small computer. It emphasizes speed – which is not a primary concern – and a variety of features – which detract from possible design simplicities.

Industry is certainly sufficiently familiar with the Bendix G-15 to make its description here unnecessary. Our use for it is entirely in the floating point mode by means of the Bendix Intercom abstraction. Douglas has trained nearly 300 engineers and technical employees in its use by means of an initial 8 hour in-plant course.

It was at first thought that potential users requesting instruction would diminish, but as it turns out, the more users we have, the longer the waiting list grows. Also, it was originally hoped that the machines would be used about 80% of the time, thus making them readily available for problems demanding immediate answers. During the past one and one-half years, G-15 usage has never dropped below 110% of the first shift during any week, and generally runs about 125%. (Naturally, the percentage over 100 represents overtime these users considered necessary.)

There may come a time when the G-15's will be replaced by equipment not yet available or by large scale abstractions to which thought is presently being given.

What sort of system are we looking for?

In the past, we have specified the various characteristics a machine and coding system should have for engineer direct access use. Specifications of this nature have proven of limited value. In fact, we do not care whether the next machine is core or drum, whether it has an access time of 1.5 micro-seconds or 0.1 seconds, whether it has 450 pentodes or is completely transistorized, and so on.

What is required of the next system?

It is hoped that the following list will provide some idea of the approach.

1. Programming System

- a. Adaptable to the complete spectrum of engineering problems.
- b. Can be readily learned by the non-programmer engineer.
- c. Can be easily recalled by the engineer after 6 months disuse.
- d. Easily and readily transcribed on paper by the engineer.

2. Machine Hardware

- a. Cigar box operating console containing 3 (maybe4) functionally labelled buttons and 2 (maybe 3) status labelled display lights.
- b. Breadbox input console providing some yet to be developed technique for rational number input. The present typewriter keyboards, full 10-key calculator keyboards, and 10-key adding machine keyboards require too much procedural knowledge. The ideal console may also contain a display light.
- c. Receptacle-reader for accepting hand written programming forms on first check-out pass and possibly machine generated program input medium on subsequent passes, the latter capable of being loaded with one hand.
- d. Printed output mechanism; output easily removable with one hand.

In view of this list, what would the reader guess is our opinion of punched paper tape (for example) as a program preservation medium? The new reader-punches read up to 500 characters per second. Should this influence us toward the machine employing such readers? If the engineer decides to automate some numeric solution, he will be involved 4-12 hours from start to finish, including a one-shot pass on the machine. The old tape punches may eat up as much as 10 minutes of this time and the newer punches will do the same job in 1 minute. So what? Similar comparisons and conclusions are reached concerning the photo-reader involved in each re-run.

But this argument is nonsense. Everyone knows that when it comes to paper tape mechanisms, fast is Good and slow is Bad. But why require the engineer to handle paper tape at all? It has only 3 uses.

- 1. Can be punched out by the machine.
- 2. Can be read by the machine.
- 3. Complicates the engineer's handling procedure.

Now, if 3 above is eliminated, that leaves output and input, and nothing else. The conclusion is not to output it. Keep the program in the machine, and in face do away with the paper tape entirely.

Arguments similar to the preceding can be applied to most of the present hardware characteristics. Certainly a machine and system as basic as required for our applications has a reduced market potential and may be (?) more costly, but market potential and cost are at best relative value judgments and certainly should not cause activity to be directed in opposite directions to those discussed here.

As used in Missiles and Space Systems Engineering Douglas feels the small direct access computer has amply demonstrated its place and worth.

CIRCLE 129 ON READER CARD

THE RECORDING THAT WASN'T

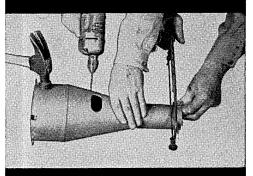
... It's happened to lots of magnetic tape users



Test factually demonstrates shielding effectiveness of Netic alloy material and enclosure design. Instrumentation used: magnetic field radiating source. AC vacuum tube voltmeter, Variac. pickup probe and Netic Tape Data Preserver. For complete test details and results, request Data Sheet 142.



For safe, distortion-free storage of large quantities of vital magnetic tapes. Designed for Military Establishments, Radio & TV Broadcasters, Automated Plants, Libraries, Laboratories, Gov't. Agencies, etc.



Composite photo demonstrating that magnetic shielding qualities of NETIC alloy material are not affected by vibration, shock (including dropping) etc. Furthermore, NETIC does not retain residual magnetism nor require periodic annealing.

Maybe you've been one of these unfortunates . . . who've spent thousands of dollars . . . plus many man hours . . . to record valuable information on magnetic tapes . . . only to find the data useless from accidental distortion or erasure.

Unexpected exposure to an unpredicted magnetic field, and presto!—your valuable data is filled with irritating odd noises. Distortions may result in virtual data erasure.

Unprepared tape users never realize the danger of loss until it's too late.

Such losses have become increasingly common from damaging magnetic fields during transportation or storage. These fields may be produced by airplane radar or generating equipment or other power accessories. Also by generators, power lines, power supplies, motors, transformers, welding machines, magnetic tables on surface grinders, magnetic chucks, degaussers, solenoids, etc.

Since 1956, many military and commercial tape users successfully avoid such unpleasant surprises. Their solution is shipping and storing valuable tapes in sturdy NETIC Tape Data Preservers. Data remains clear, distinct and distortion-free in NETIC Pre-

servers. Original recorded fidelity is permanently maintained.

Don't take chances with your valuable magnetic tapes. Keep them *permanently clear* and *distinct* for *every* year of their useful life in dependable NETIC Preservers. Can be supplied in virtually any size and shape to your requirement. Write for further details today.




For complete, distortion-free protection of valuable tapes during transportation or storage. Single or multiple containers available in many convenient sizes or shapes.

MAGNETIC SHIELD DIVISION PERFECTION MICA CO.

1322 No. Elston Avenue, Chicago 22, Illinois Originators of Permanently Effective Netic Co-Netic Magnetic Shielding

CIRCLE 36 ON READER CARD



DATAMATION abroad

U.S.S.R.

The Presidium of the Academy of Sciences Ukrainian SSR has organized new sections on cybernetics within the Institute of Mathematics. One section is concerned with the simulation of higher nervous activity and is headed by Dr. M. M. Amosov. The basic tasks of the Institute of Cybernetics, when it is finally organized in the near future, will include the study of the theoretical principles of cybernetics (general theory of automata, algorithms and controlling systems, information theory, game theory, and theory of random processes), automation of accounting and planning (cybernetic problems of economics), and the study of human higher nervous activity, theory of regulation in living organisms, simulation of sensory organs, and problems of mathematical linguistics and the theory of information machines (including the question of automatic diagnostics).

SWITZERLAND

national Organization for Standardization held in Geneva, Switzerland, five new international standards projects were approved and technical committees created. Through the American Standards Association, the United States has the secretariat for standardization in the field of digital computers and data processing machines.

At the recent meeting of the Council of the Inter-

An international licensing agreement between AB Atvidabergs Industrier, Stockholm, Sweden and North American Aviation, Inc. involving the products of Facit Electronics has been signed. Terms of the agreement provide for the manufacture and distribution of Facit electronic computer accessory equipment by Autonetics in the U.S., Canada and Mexico. The Swedish firm will have similar rights in Sweden, Norway, Denmark and Finland with Autonetics' Recomp computer and Nifte automatic factory testing equipment.

Students of electrical engineering at the Technical University of Denmark are taught the operation and use of the digital computer from their first year of study. Although the study of computer programming is optional in the beginning of the student's under-graduate career, he is required to take a course introducing him to the operation of the computer in his final year at the university. Five and one-half years are required for a master's degree (no bachelor's degree is offered).

A 7070 has been installed by Neckermann Versand KG in Frankfurt, Germany, one of Europe's largest mail order houses. The system is the largest installed so far in Europe. With it the firm can step up order-filling operations by 40% and make possible the processing of 150,000 orders a day.

SWEDEN

<u>DENMARK</u>

GERMANY



The equations: ALGOL language:

RE=2050Q/D; F=O.I (KI/Log(RE)-K2);

DP-0.135 F.L.Q*2/D*5


Now, with this new high-speed Algebraic Compiler, you can use a concise algebraic notation—the natural language of problem solving—to formulate problems for solution on the Burroughs electronic computer systems.

NOW AT WORK FOR BURROUGHS COMPUTER USERS

High-speed development harnesses ALGOL international language, reduces programming time, speeds results Already in operation at a large number of Burroughs electronic computer installations, the new Algebraic Compiler features high translation speeds of 500 machine-language instructions per minute on the average, and extensive, built-in diagnostic facilities and symbolic debugging aids. Rudiments of this automatic programming system can be mastered in a few hours. (Note the straightforward quality of the ALGOL statement of the equations for computing head loss in a specific piping problem.)

Other features of the Burroughs Algebraic Compiler: one-pass operation; semi-automatic segmentation; powerful indexing ability; comprehensive means for communicating with external equipment and with sub-programs, including independent, self-contained procedures; and extensive switching, decisionmaking and editing facilities.

Take advantage of the important savings in programming time, in effort and in problem-solving costs inherent in the Compiler. For full information, call our nearby branch, or write Burroughs Corporation, Detroit 32, Michigan.



*algorithmic language

Burroughs

Burroughs Corporation

"NEW DIMENSIONS / in electronics and data processing systems"

CIRCLE 29 ON READER CARD

米

IN TOUCH WITH NEW DIMENSIONS

Another achievement of IBM Applied Scientists: general computer program for job shop simulation

Creating imaginative solutions to problems never solved before is a job of IBM Applied Science Representatives. Through unique applications of data processing, they are exploring new dimensions in engineering, the sciences, and business.


One team of Applied Scientists, for example, worked closely with customers to simulate industrial job shop operations on a computer. A general program for this purpose allows firms to pre-test changes in production scheduling.

Other Applied Science Representatives are working on design analysis, forecasting, problems of mathematical computation, and process control. The range of projects is unlimited.

You may play an important and rewarding part in this stimulating profession. There are openings in many cities for men and women with advanced degrees in engineering, mathematics, or a physical science, or a degree in one of these areas plus a Master's in business administration or experience in programming.

For a confidential interview, please call any IBM Branch Office or one of these Regional Managers of Applied Science:

L. M. Fulton	R. W. DeSio	L. C. Hubbard
IBM Corporation	IBM Corporation	IBM Corporation
425 Park Avenue	618 S. Michigan Ave.	3424 Wilshire Blvd.
New York 22, N.Y.	Chicago 5, III.	Los Angeles 5, Calif.



new DATAMATION literature

OPTICAL SCANNING PUNCH: A new eight-page, multi-color brochure describes an optical scanning punch. The unit performs its reading and punching work at the rate of 150 cards a minute. By eliminating the need for manual card punching from original source documents, it effects a reduction in what is normally the most timeconsuming phase of any punchedcard data processing procedure. It automatically detects improperly marked cards. The publication includes diagrams and specifications. **REMINGTON RAND**, Div. of Sperry Rand Corp., 315 Fourth Ave., New York 10, N.Y. For copy:

CIRCLE 260 ON READER CARD

DIGITAL VOLTMETER: A new six-page, two-color brochure describes the V44 all-electronic digital voltmeter for high-speed measuring and data logging applications requiring maximum accuracy, reliability and stability. The new publication lists specifications, charts, photos and other technical information concerning the V44. The front panel displays four digits. NON-LINEAR SYSTEMS, INC., Del Mar, Calif. For copy:

CIRCLE 261 ON READER CARD

PROCESSING SYSTEMS: A new 28-page booklet covers over a dozen major data processing systems which are controlled automatically by business machines. Step-by-step illustrations and concise explanations of such diversified applications as letter writing, purchasing, manufacturing control, and bank check coding convey the overall flexibility of this equipment. Most of the manufacturer's tape operated machines are presented. The building block concept is also indicated, whereby various auxiliary input-output units may be connected to a unit to provide degrees of automation as the system demands. FRIDEN, INC. 1 Leighton Ave., Rochester 2, N.Y. For copy: CIRCLE 262 ON READER CARD

DIGITAL COMPUTER: The PB 250, a recently announced general purpose digital computer, is fully described in a new three-color, six-page brochure. The command repertoire as well as complete specifications is included in the presentation. PACKARD BELL COMPUTER, 1905-1907 Armacost Ave., Los Angeles 25, Calif. For copy: CIRCLE 263 ON READER CARD

PORTABLE RECORDERS: A new fourpage, three-color, illustrated brochure describes the Mark II portable directwriting recorders including both electric and ink writing types. The new brochure discusses the choice of either ink or electric writing for specific applications and the types of data that can be recorded on the four channels of the Mark II systems. Described are the ways which chart paper can be loaded, the sensitivity offered by the built-in amplifiers, and the overall flexibility of operation. Operating data and front panel controls are listed, and an adapter for rack mounting the Mark II is illustrated. BRUSH **INSTRUMENTS**, 37th and Perkins, Cleveland 14, Ohio. For copy: CIRCLE 264 ON READER CARD

PROGRAM CONTROLLERS: A four-page application note describes the use of the manufacturer's instruments as automatic program controllers. The note, AN-102, outlines the requirements for optimum digital and analog program controllers, and points out how digital to analog translators and curve or line followers effectively meet these requirements. Among the instruments described in the note is the new type F-2 optical line follower, which tracks a pencil or pen line and produces a continuously varying output voltage in accordance with the program. F. L. MOSELEY CO., 409 N. Fair Oaks Ave., Pasadena, Calif. For copy:

CIRCLE 265 ON READER CARD

STANDARD PROGRAMMING PACKAGE: A new brochure briefly describes the components of a standard programming package for the 1401 data processing system. Also included in the publication are some of the features which may be applied to the user's advantage. The primary purposes in the development of this material are: Elimination of the necessity for individual input-output routines; standardization and interchangeability of program sections and subroutines; establishment of rigid programming standards which optimize core usage and reduce programming cost; and sharing of experience in systems development, programming and documentation. WALTER R. OREA-MUNO & CO., 40 Exchange Pl., New York 5, N.Y. For copy:

CIRCLE 266 ON READER CARD

ALGO MANUAL: A manual is available to both users and non-users describing a universal language programming system after the proposal of the Association for Computing Machinery and other members of the ALGOL committee. Its close parallel to algebra allows inexperienced programmers to solve problems on the computer with the aid of a self-teaching manual that makes previous knowledge of computers and programming techniques unnecessary, says the manufacturer. The BENDIX CORP., Computer Division, 5630 Arbor Vitae St., Los Angeles 45, Calif. For copy:

CIRCLE 267 ON READER CARD

SEMICONDUCTOR CATALOG: A 24page catalog covers over 800 semiconductor devices, including ratings, characteristics and descriptive data on silicon glass diodes, silicon small power, medium power and high power rectifier cells, high voltage cartridge rectifiers, zener diodes and reference elements, silicon controlled rectifiers, silicon and selenium rectifier stacks, silicon solar cells and selenium contact protectors. Also included is a comprehensive listing of rectifier types, with cross reference to device classification, rating and page number. For copy write, on company letterhead only, to INTERNATIONAL RECTI-FIER CORP., 1521 E. Grand Ave., El Segundo, Calif.

CIRCLE 268 ON READER CARD

SPECIAL PURPOSE COMPUTERS: A new concept in the design and application of special computers is described in a 4-page brochure. Advantages of special purpose computers in terms of low initial investment and minimum upkeep are also described. LOCKHEED ELECTRONICS COMPANY, U.S. Highway 1, Metuchen, N. J. For copy: CIRCLE 269 ON READER CARD

PRODUCT CATALOG: A new 4-page form catalog contains brief description and prices of all the latest products of the manufacturer. The catalog lists the new magnetic tape search and control systems, time code generators. data handling equipment and products of the firm's Anaheim division. ELEC-TRONIC ENGINEERING COM-PANY, 1601 E. Chestnut Ave., Santa Ana, Calif. For copy: CIRCLE 270 ON READER CARD

Bryant Memory Drums For Every Storage Application

Whatever your immediate or long-range computer requirements, Bryant is equipped to provide "right now" response to your needs for prompt delivery of custom-designed memory drums, standard storage units, read/record heads, and other precision memory system components.

Remember-Bryant Magnetic Memory Drums offer these special features: Dynamically balanced at operating speed

- Time-proven reliability
- Super-precise ball bearing suspension
- Dynamic runout less than .0001"

GENERAL MEMORY

Capacity-20,000 to 2,500,000 bits @ 130 bits per inch ... Tracks—40 to 420 Speed—600 to 24,000 rpm Size-5" dia. x 2" long to 10" dia. x 19" long . . . Access time -As low as 2.5 ms (one head per track).

Precision integral-drive


Exclusive tapered drum design

induction motors

MASS MEMORY

Capacity—Up to 6,210,500 bits on a single drum . . . Tracks --- Up to 825 . . . Speed--900, 1800 or 3600 rpm . . . Size -18.5" dia. x up to 34" long . . . Access time-As low as 16.6 ms (one head per track).





BUFFER APPLICATIONS

Capacity-Up to 225,000 bits . . . Tracks-Up to 150 . . . Speed-Up to 60,000 rpm . . . Size-3" to 5" dia. x 1" to 8" long... Access time—As low as 0.25 ms (4 heads per track @ 60,000 rpm).

AIRBORNE SYSTEMS Capacity-60,000 to 180,000 bits . . . Tracks-50 to 150 ... **Speed**—Up to 18,000 rpm ... **Size**—As small as 6" dia. x 6" long ... Weight—As light as 7 lbs. ... **Access time**—As low as 3.3 ms (one head per track).






SPECIAL PURPOSE MEMORIES

Analog recording . . . Multispeed operation . . . Speed-As low as 2.5 rpm . . . Aerodynamic heads for high density, high frequency recording . . . Flux-sensitive heads for lowspeed playback . . . Air bearing drums . . . Magnetic Disc Files for mass storage up to 150,000,000 bits.

For more detailed information, or if you'd like to discuss your particular storage drum application problems, contact your Bryant Representative, or write direct.



Move Over ACM

NMAA Meet Rated N.G.

by JACKSON W. GRANHOLM, Computer Consultant, Thousand Oaks, Calif.

ORGANIZATION BATING is a simpler process than people bating. All one needs to do is single out some great amorphous group of humanity (like "the government") and tee off typewriterwise, giving them whatfor all over the landscape. In people bating one gets more specific. A state-ment like, "Joe Clitch is a fat-head!" can be dangerous. Glitch might shoot you; or, at least, sue you. This is true even if he is a fat-head.

ACM bating, in particular, seems a catholic sport. The reverend leadership of the ACM has been durned and dashed so thoroughly for everything from lackadaisical outlook to chronic weenieism that incumbent and and emeritus members of the Council have been known to flinch even when not shot at. So common and ordinary is ACM bating, in fact, that yr. obt. author, when writing in defense of the ACM (no easy thing to do), has received irate letters accusing him of all manner of sins from myopia to Grosch error, thus illustrating the commonly-accepted axiom that the ACM is going to be spoken of derisively, if spoken of at all.

Therefore it is indeed news of the first water when someone resorts to NMAA bating. This has been done in an editorial (unsigned) on page 50 of the August, 1960, issue of DATA PROCESSING.

Here is truly information of the man-bites-dog variety. Heretofore, one

Sometime DATAMATION contributor Jackson Granholm, editor and publisher of COM-PUTING NEWS, is waging a spirited war against chronic fault-finders in an industry where it is admittedly quite easy to find fault. While we feel we must resort to the pat "publication of Mr. Granholm's views do not necessarily imply endorsement of those views by DATAMA-TION," we will rarely pass up a chance to print his offerings.

DATAMATION

New. automatic X-Y Plotter

assures accuracy to ±00.001"

on 48" x 48" working surface

Here is Gerber's answer to the pinpoint precision demanded in today's cartography, missile tracking, aircraft lofting, meteorology, automatic machining, seismography, printed circuit layouts and related areas.

It's the world's largest and most accurate, automatic Digital X-Y Plotter.

And its introduction means that now ---for the first time - engineers can plot data with the same exactitude used in collecting, recording and computing it. For the first time, in short, you can plot any data you can collect and reduce.

To obtain this high precision, Gerber has developed a plotter relying on all digital logic, completely eliminating warm-up time and possibility of drift. The input converter and all relay drivers are transistorized.

Newest addition to Gerber's complete line

The accuracy and reliability of Gerber's standard X-Y Plotters and data reduction equipment have long been recognized by engineers.

Now this new 48" x 48" plotter introduces even greater precision. And the digital logic concept makes it possible for Gerber to design this accuracy into even larger plotters if desired.

Gerber engineers will be pleased to discuss with you either the standard line or new plotters developed to meet your needs.



89 Spruce St., Hartford, Conn. • BU 9-2731 Branch sales and service offices at: Washington, D.C. RE 7-6992 🔹 Los Angeles, Calif. MU 1-5745 🍨 Dayton, Ohio AX 8-4607 🍨 Toronto, Canada AX 3-7011 CIRCLE 39 ON READER CARD

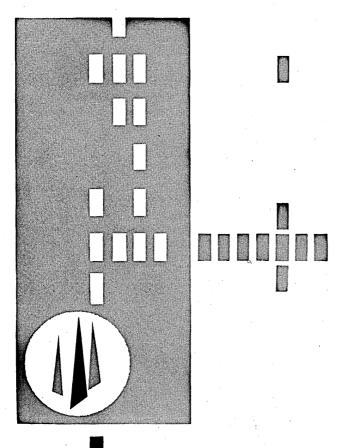
A new concept in

accuracy & versatility

- Plotting area: 48" x 48" (inquiries for special sizes invited)
- Accuracy: to ±00.001" (digital range 0 to 99,999 over a 48" surface)
- Slewing Speed: .004", .08", .8" or 4" per second; faster speeds also available
- Plotter Inputs: punched cards, punched paper tape, keyboard, magnetic tape
- Printing Head: eight print wheels with twelve symbols or numbers each plus precise location prick marks (addi-tional wheels if desired); scribing tool and ruling pen available for grid lines; routing head also available.

All Digital Logic: No drift.

November/December 1960



PROGRAMMERS... Calculate Your Chances For the Future at Thiokol

SPECTACULAR GROWTH has been experienced by THIOKOL in UTAH in the past three years of highly successful research and development work on the USAF MINUTEMAN ICBM.

THIOKOL HAS FIRM CONTRACTS to continue its R & D activities in the SOLID PROPELLANT FIELD and to manufacture the first stage engines for the MINUTEMAN.

OPPORTUNITIES for advancement will continue to be excellent with the expansion of the Utah operations.

RECREATIONAL FACILITIES are unusually good in the "Center of Scenic America" ... good climate ... many liberal employee benefits.

To explore these opportunities, send resume, including earnings history to

Don R. Clawson Box X66



CHEMICAL CORPORATION Utah Division — Wasatch Division Brigham City, Utah CIRCLE 90 ON READER CARD had come quite naturally to assume that the NMAA genus of the computermanship family was made up of a finite set of simon-pure species, but such is apparently not the case.

If one may believe the DATA PROCESSING editorial, the NMAA convention in San Francisco (June, 1960) was an utter kludge. First of all, it missed the anticipated attendance of 1500 by three or four hundred. Further, those who attended ". . . were disappointed to find that more than half of the seminars were conducted by manufacturers or suppliers of data processing products or services."

One wonders why the attendees were so disappointed. Couldn't they read the program before they went? One should also note carefully the description "manufacturers or suppliers of data processing products or services." One could presume that every member of the NMAA is at least a supplier of data processing services.

In these days, it is well to note that even the big makers of computers are also big users of computers and computer-like devices. It is possible that some very interesting seminar information might come out of their representatives.

The DATA PROCESSING editorial grouses on, noting that San Francisco is too far out in the weeds to qualify as a convention city. So, apparently, is New Orleans – next year's convention city. The editorial suggests some "conveniently located" city, such as Chicago. Chicago is convenient to Detroit. It is on a big railroad, if one is still running. However, only very brave people fly into Chicago. Most who value their lives get off and walk in from South Bend.

The opinion sampling which led up to the editorial may have been left over from the LITERARY DIGEST, for there seemed to be a number of folks in San Francisco in June who were having a pretty good time rummaging around in "the planned inadequacy of the facilities" at the Fairmont, the Mark Hopkins, and the Masonic Building. The Fairmont Hotel, of course, is noted for having three more bars than any other two hotels combined in the United States and Canada. If this be "inadequacy of the facilities," we need more of it.

At any rate, Mr. Neumiller and his committee have duly gotten their lumps. They can now ask the Council of the ACM to move so there will be room to lie down alongside.



rate the highly reliable features of military tape tronics, proportional reel drive servo systems, transport systems developed by the Cook and tension error sensing by synchro transmit-Electric Company for the Atlas, Titan, Polaris ters. Field adjustments are eliminated by buildand other missile programs. These features include exclusive use of solid state casting.

Data Stor Model 59 tape transports incorpo- circuitry for all control and read/write elecing tolerances into a single rugged tape deck

TAPE SPEEDS TO 150 IPS • LESS THAN 3 MS STOP/START • REWIND SPEEDS TO 400 IPS NO PROGRAMMING RESTRICTIONS

OPERATES FROM CONTROL PULSES OR LEVELS OF EITHER POLARITY • FRONT PANEL ACCESS • CHOICE OF NARTB, IBM, OR SPECIAL REELS • CONDUC-TIVE LEADER, LIGHT TRANSMISSIVE, OR LIGHT REFLECTIVE END OF TAPE SENSORS • METAL FACED READ/WRITE MAGNETIC HEADS • AVAILABLE AS HIGH SPEED PHOTOELECTRIC READER.

Experienced recording systems engineers are invited to apply for existing employment opportunities. फ्रिक्सक्राजन जाम जल्दात्वर की सुभगती जामे जामेग्रमां जान्छात्वान व्यक्तमीहित अभ्यतास effesteratundere inneretare inter mennender jeranetharet ingjelennater Cook Electric Company ADDRESS YOUR INQUIRIES TO 8100 MONTICELLO AVENUE SKOKIE, ILLINOIS

CIRCLE 41 ON READER CARD

IF YOU WANT TO TAKE A CHANCE ON FALLING IN LOVE WITH A COMPUTER

hen we designed Recomp we had just two people in mind: the man who would use it and the man who would approve the investment.

We told our design engineers we wanted Recomp to 1] have a large capacity, 2] be versatile, and 3] be easy to program. Then we urged our cost engineers to see to it that Recomp stayed in the lower price range.

Quite honestly, this posed some problems. On occasion a designer would plead for his brainchild while the cost analyzers demurred.


No coins were tossed to settle such disagreements. If the designer could prove his idea made Recomp a better computer it was incorporated. That's how Recomp came to be the first solid-state digital computer on the market. And also why it was (and still is) the only compact computer with built-in floating-point arithmetic.

Fortunately when we were all through we found Recomp would sell at a sensible price. So, due to this strict attention to the computer's capability and cost, we're truly able to say **Recomp is the very best computer in the low-cost computer field.**

While they were at it, our engineers had some rather original ideas on how to present Recomp to you. "No gobbledygook," they said, "just give them the facts." So we painstakingly winnowed down a mass of superlatives to these plain facts:

- 1] Exclusive built-in floating
- point arithmetic.
- Easy to program.

- 3] Efficient programming; 49 basic instructions expandable to 72.
- 4] Fast access time due to high-speed loops.
- 5] Magnetic disk memory with large capacity – up to 8192 instructions.
- 6] Large word length of 40 binary bits.
- 7] Each word contains two instructions.



- 8] Solid-state reliability.
- 9] Built-in square root command.
- 10] Large sub-routine and
 - program library.
- 11] Active users group.
- 12] Built-in automatic conversion from decimal to binary.
- 13] Visual display of any word in memory.
- 14] Simple correction of errors.
- 15] Easily installed anywhere.
- 16] Can use conventional teletype equipment.
- 17] Low cost per computation.
- 18] High-speed input and output.
- 19] Programming training provided.

20] Large program exchange.21] Coast-to-coast sales & service.

With all respect to our engineers, facts are fine but they can hardly do full justice to Recomp. For example, it's only fair to mention Recomp's appearance. Its soft color and modern shape bespeaks quiet efficiency; blends in the finest of surroundings. In this case you *can* tell the book by the cover. Recomp is truly a masterpiece of design (both in function and form). It's built to look as good as it is; a genuine pleasure to have around.

By the way, many of the points we listed above can be claimed by some other compact computers—but Recomp is the *only one* that can claim them *all*, and as standard equipment. You're never hemmed in on a problem by a lack of equipment.

True, you can get a computer that does more than Recomp, but this should only be if the size of the job justifies a much larger investment (and Recomp *does* have features you won't find in computers costing three times as much). Naturally, you can always find a computer, that costs less.

But if you want a low-cost compact computer that performs favorably with the giants in size and cost, you should make a date to see Recomp. However, it's only fair to warn you, unless you want to take a chance on falling in love with a computer, don't write AUTONETICS INDUSTRIAL PRODUCTS, Dept. 122,

3400 East 70th Street, Long Beach, California. The Autonetics Division of North American Aviation, Inc.



DATAMATION

ADVERTISERS' INDEX

Adams, Charles W. Associates, Inc	103
Aeronutronic, A Division of Ford Motor Co	84
Anelex Corporation	22
Arnold Engineering Co	44
Auerbach Electronics Corp	78

Baird Atomic, Inc	32
Bendix Computer Division	25
Bendix Systems Division	56
Benson Lehner Corp	7
Bennett Associates	49
Brush Instruments	19
Bryant Computer Products Div	98
Burroughs Corporation	-

C-E-I-R, Inc	8
Careers, Inc	26
Clary Corporation	21
Computer Sciences Corp 8	3
Computer Systems, Inc 7	'1
Control Data Corp	2

Datamatic Division Minneapolis-Honeywell 40)
Data-stor, A Division of Cook Electric	
Delta Airlines	2
Digital Equipment Corp 29)
Digitronics Corp	2
E. I. du Pont de Nemours & Co. (Inc.)	3

Ferranti Electric, Inc	54, 55
Floating Floors	57 thru 64
Ford Instruments	

General Dynamics Corp., Electric Boat Div	37
General Electric, Defense Systems	
General Electric, Computer Department	
General Electric, Missile and Space Vehicle Dept	
General Motors Research Laboratory	75
General Precision Laboratories	
General Ceramics	39
Gerber Scientific	
Goodyear Aircraft	
Graphic Systems	

IBM Data Processing10, 11, 9	96
Industrial Tubular Equipment Co	73
International Electric Corporationcover	3

Kearfott 80

Laboratory for Electronics, Inc	5
Liskey Aluminum, Inc	,
Litton Industries, Electronic Equipment Division	,
Lockheed Missiles and Space Div	,
Lockheed Electronics Div76, 77	,

National Cash Register
North American Aviation, Autonetics Division102
Packard-Bell Computer Division
Perfection Mica Co., Magnetic Shield Division
Philco Computer Division
Philco Government & Industrial Groupcover 4
Remington Rand Univac
Royal McBee Corp 23
Space Technology Laboratories, Inc
Stromberg-Carlson-San Diego
Cally Register Corp 4
Telecomputing Services, Inc
Celemeter Magnetics, Inc
Texas Instruments Incorporated
Thiokol Chemical100
/arityper Corporation

IF YOU FIND THIS EASY TO READ, YOUR MIND IS RUNNING BACKWARDS. Ours does too, sometimes, but we are Nonetheless having lots of

FUN

AND MAKING ALMOST ENOUGH

MONEY

FACING UP TO CONSIDERABLE

TRAVEL

MEETING MANY INTERESTING

PEOPLE

AND DOING WORK WHICH OFFERS

VARIETY CHALLENGE OPPORTUNITY

IF YOU ARE AN EDP ANALYST-PROGRAMMER WHOSE MIND CAN ALSO RUN FORWARD AND MAKE THE SHIFT QUICKLY, WE HOPE YOU'LL LOOK US UP AT THE HOTEL NEW YORKER DURING THE

EJCC

OR WRITE OR PHONE US COLLECT.

charles w adams associates inc.

142 THE GREAT ROAD . BEDFORD . MASSACHUSETTS . CRestview 4-8050 ELECTRONIC DATA PROCESSING CONSULTING SERVICES

CIRCLE 40 ON READER CARD

COMPUTER ENGINEERS Seniors & Intermediates

DIGITAL

COMPUTER

EXPANSION

AT NCR CREATES OPENINGS IN LOS ANGELES FOR:

ENGIN

OUT OF CIT

Experienced graduate E.E.'s with 3 to 5 years in logic design and transistorized circuit design of digital equipment. Assignments will entail logic and circuit design of buffer storage units and digital peripheral equipment.

TRANSISTOR CIRCUIT ENGINEERS Seniors & Intermediates

Highly creative positions are available in circuit analysis and design. Duties include: advanced mathematical studies in transistor circuitry, evaluation of transistor circuitry, component studies and keeping abreast of computer circuit advances. Circuit analysis ability and solid understanding of transistor theory essential. E. E. degree required.

PRODUCT ENGINEERS Seniors & Intermediates

Assignments entail design analysis and technical liaison to develop a producible product; establishment of design requirements from standpoint of cost, product ability and standardization; recommendation of changes for ease of manufacture. Positions require substantial knowledge of manufacturing methods, practices, shop equipment and facilities; solid background in electronic design of digital equipment; E.E. degree.

SYSTEMS ENGINEER

Experience required in formulating functional design specifications for digital computer systems (buffer storage, punch card, paper tape, magnetic tape, random access devices, system organizations, command structures). Training in logical design, data-handling methods and programming techniques desirable. Assignments entail formulating functional specifications for business computers.

TRANSISTOR POWER SUPPLY ENGINEER


For assignment in specifying power supplies for both large and small digital systems, supervising the design of supplies internally or by vendors, and evaluating supplies to determine conformance to specifications. Requires knowledge and design experience in solid state computer power supplies, their specification, and associated transistor circuitry. Requires experienced graduate E. E. or man with formal training and appreciable practical transistor power supply experience.

Confidential interviews can be arranged in Los Angeles or at the Eastern Joint Computer Conference in New York, Dec. 13-15. Please send resume now to Norval E. Powell, Personnel Manager.



The National Cash Register Company, ELECTRONICS DIVISION 1401 E. El Segundo Bivd, Hawthorne (Los Angeles), California PL 7-1811 *TRADEMARK REG. U.S. PAT. OFF.

CIRCLE 41 ON READER CARD



CLOBAL SYSTEMS ENGINEERING

(c) the address of the contract of the contract.

Constant of this duratif data processing system factories operation, research, specific duals sigtomethation of equipment requirements, programming and the systems of geneering of an intevented complex of contradic sub-systems to most operational requirements. Electronic systems engiall offered all positivity and obset to the sequence (contents operation and performance of acceptune test design and application of peripheral equipment. Programmer positions involve creation of advaced technologies in each time, reaganumer, automatic programming simulation and automatic recovery. To implie about these positions, write Me. J. J. Crawford, Director of monstrial Relations.

	a second second	2.900 Billion (1.900
(FYHREATEREE, MERTERE) CEPPERETERE		
in a start of the st		
Reate Tray Guiden State Plaza, Flavanias, New Josephy		

See Our Technical Representatives at the Convention Hotel Eastern Joint Computer Conference — New York — December 13-14-15





ALTAC is the Phileo mathematical language compiler which operates in conjunction with TAC, the Phileo Translator Assembler-Compiler...a powerful, computer-oriented language with extensive library features.

ALTAC is completely compatible with the most popular algebraic languages in use today . . . permitting thousands of existing programs to be run on the Philco 2000 Computer without



change. It produces a fast, efficient running program. TAC language inserts may be included at will in ALTAC language programs.

ALTAC is now in full operation at customer installations.

Philco automatic programming techniques enable you to learn and use the Fbilco 2000 Computer faster. For more complete information, write:

PHILCO TRPORATION - GOVERNMENT & INDUSTRIAL GROUP COMPUTE DIVISION, 3900 WELSH ROAD, WILLOW GROVE, PA.

