equipment



Datapoint Equipment Directory Index

	Pa	age
Datapoint 2200/	Version I	2
	Version II	
	Communications Adaptors	
	Asynchronous	4
	Serial RS232B data	
	300 Baud Modem	
	1200 Baud Modem	
	High Level Keyer	
	Synchronous	
	Parallel Data Interface	5
	Multiple Port Communications Adaptor	6
	2200 Servo Printer	7
	Card Reader	10
	Selectric Typewriter Interface	11
	Datapoint 2200/Shelf Attachment	12
	Datapoint 2200/Paper Holder	12
D. I	Ontone Programme	4.0
	Interactive Terminal	
	Tape Unit	
	Acoustic Coupler	
	Thermal Printer	15
	Datapoint 3000/Interactive Terminal	16
	Datapoint 3360/Display Unit	17
	Datashare Video Terminal	18
Datapoint Trainir	ng. Documentation, and Supplies	19

Datapoint 2200

the business mini-computer

Versions I and II

The Datapoint 2200. Version I is an integrated data system which offers alphanumeric keyboard for data entry. a cathode ray screen for data display and two digital cassette recorders for bulk data storage. The system also integrates a general purpose digital computer for both system control and data processing tasks along with the capability for extensive communications interfacing and for interfacing with external devices or peripherals. Version I of the Datapoint 2200 contains a maximum of 8.196 words of recirculating MOS memory. This integrated system. computer, memory, and peripherals, has gained wide acceptance in a variety of data processing and communication applications.

Version II of the Datapoint 2200 maintains the original concept but incorporates numerous improvements and additions to augment its processing power. It appears physically identical to Version I and retains all the advantages of the earlier Datapoint. In fact, in keeping with the concept of upward compatibility, programs generated for the Version I Datapoint will run substantially faster on Version II Datapoint. Memory size of Version II is a maximum of 16.384 words of 8 bit memory.

Version II provides the programmer the added advantage of interrupt capability. This hardware interrupt feature enables the programmer to service peripherals requiring attention without the necessity of periodic addressing and status checking in his main program. Other improvements include: an additional set of 7 registers and 4 control flip-flops (alpha and beta modes), program access to the stack through the new Push and Pop instructions. These changes have all been incorporated into the 2200 Version II without the need to modify or convert user software written for the Version I 2200, except for delay loops.

The availability of two terminals allows the user to match the power of the internal processor and memory to the application. Tasks requiring substantial logical operations and computing will lend themselves to a Version II machine while operations involving light computing duty or non-critical speed requirements will find the Version I provides a powerful, yet economical alternative.

Both versions are physically identical in appearance and the operator need not be re-trained for operation on both types.

Version I machines may be converted to Version II if the need arises.

GENERAL SPECIFICATIONS

The Datapoint 2200 has the following general characteristics:

- a. 115 v.a.c., 60 cycle, 180 watts, power input (50 cycle optional);
- b. 47 pounds weight;
- c. 95%" high, 1812" wide, by 195%" deep outside dimensions:
- d. 0° to 50° C (32° to 122° F), 10 to 90 percent relative humidity operation environment.

CRT DISPLAY

The Datapoint 2200 CRT Display provides the following features:

- a. 7" x 31/2" viewing area;
- b. 960 characters;
- c. 80 character by 12 line format:
- d. 4/32" x 3/32" character size;
- e. Entire 94 character ASCII set;
- f. 60 frames per second refresh rate (50 frames per second when using 50 cycle power):
- g. 5 x 7 matrix character generation;
- h. 5 x 7 solid, blinking cursor, alternates with character, nondestructive;
 - i. P31 green phosphor:
 - j. Single control line erasure, frame erasure, and page roll-up; and
- k. Direct control of all CRT functions by the 2200 processor, providing tab, editing, form control, etc.

KEYBOARD

The integral keyboard provides a basic 41 key alphanumeric key group, an 11 key numeric group and five system control keys. The keyboard provides a unique multi-key (n-key) roll-over characteristic providing maximum ease of typing. Transfer of characters from the keyboard is under control of the 2200 processor. An audible click providing an acoustical feedback to the typist is available under processor control. A programmable audio "beep" is also provided when it is desired to gain a typist's attention.

PROCESSOR

The integral processor provides all control functions and includes:

- a. 50 different instruction types;
- b. 14 addressable registers;
- c. 16 deep pushdown stack;
- d. 8 bit memory word length;
- e. Up to 16,384 word memory;
- f. Complete parallel I/O system; g. Automatic power-up restart.

CASSETTE TAPE DECKS

Two read-write tape decks are provided for program and data storage. The deck accepts Norelco (Phillips)-type cassettes and provides:

a. 47 characters per inch density;



- b. Forward-reverse operation;
- c. Processor controlled data transfer, direction control, and high-speed rewind.

MEMORY

The basic Version II Datapoint 2200 is supplied with 4.096 eight-bit words of memory. Additional modules of 4.096 words each may be incorporated with the maximum memory capacity of the processor being 16,384 words.

The Datapoint 2200 Version II memory is a random access MOS memory with an access time of 3.2 microseconds. Each memory cycle takes 1.6 microseconds and each instruction takes 2, 3 or 4 cycles to complete. Due to the random access nature of the memory, the time required to read or write to the memory is the same regardless of the address.

The Version I memory also has 8-bit words (byte) but is somewhat slower than the Version II. Instruction execution times run from 8 to 16 microseconds. Sequential memory accesses take only 8 microseconds.

Version I also uses MOS-type memory although the technique is different. The use of this serial/parallel memory allows some savings to the user in cost.

PUSHDOWN STACK

A unique feature of the Datapoint 2200 is the incorporation into the processor's structure of a "pushdown stack." This is useful for subroutine calling, as it saves the last used address while doing a memory reference to a different address, calculating an address and then jumping to it without having to overstore a JUMP instruction, making an abortive exit from a subroutine (returning control to a location other than the one after the CALL instruction), and saving the state of the machine if there is at least one free stack location.

INTERRUPTS

Included in the Datapoint 2200 processor is a hardware interrupt feature. The interrupt signal occurs at a one millisecond rate. This one millisecond rate is accurate to within $\pm 0.05\%$.

Datapoint 2200/Communications Adaptors

ASYNCHRONOUS

Internal data transfers in the Datapoint 2200 are in parallel form. Communications and many peripheral devices used in today's data processing operations require a serial start-stop data structure. The Asynchronous Communications adaptor provides this asynchronous serial data format and opens the Datapoint to many versatile applications.

The adaptors connect directly to the Datapoint 2200 and are completely under program control. No manual adjustments are present. Both data rate and character length can be program specified. Start and stop pulses are automatically added and subtracted from the transmitted or received data.

With the 2200-400 unit (no internal modem installed), a Bell Dataphone can be connected through a standard EIA cable which is supplied. The adaptors can also be connected to a wide variety of other devices which operate on asynchronous, start-stop data such as teleprinters, modems, and serial input printers.

For complete telephone communications capability, two other versions are available with Datapoint manufactured, Bell-compatible, 103 and 202 type modems. These

digitally synthesized modems are located in the same box with the adaptor and allow the user to dial and answer on the standard telephone network without a handset present. All these operate under program control providing complete unattended calling and answering operations. Multidrop and polling operations can also be configured using this standard hardware.

If your system involves telegraph-line operations, a model is available to handle neutral or polar high-level telegraph keying.

SYNCHRONOUS

A Synchronous communications format provides the Datapoint 2200 user with a highly efficient means of information transmission.

Start or stop bits are not used in synchronous transmission, therefore creating a higher data throughput than the asynchronous format. In effect, all of the data transmitted is useful information except for the control characters, which serve to direct the data flow between devices.

The synchronous adaptor connects directly to the Datapoint 2200 with no other hardware required. The output attaches through a supplied cable to a Bell 201 Dataphone or other modem capable of handling synchronous data.

General Specifications ASYNCHRONOUS ADAPTORS

Data Rate

37.5 to 9600 baud, programmable

Data Length

7-11 bit code, including start and stop programmable pulses

Interface

Connects directly to Datapoint 2200 I/O bus

Codes

Any asynchronous

Data Format

Serial asynchronous, start-stop

Physical Specifications (all communications adaptors)

Power

The Datapoint 2200 will supply power for up to two adaptors. More require auxiliary power supply.

Mounting

Wall, console, or stand-alone.

Dimensions

10.5 W x 15.5 H x 2.7 D (inches)

MODEL CODE 2200-400 Serial Data Adaptor

Signa

RS232C level signal, full or half duplex

Rate

37.5 to 9600 baud, programmable

Connection

Teleprinters, Bell Dataphone®, other serial devices

MODEL CODE 2200-401 300 Baud Modem

Signal

Equivalent to Bell 103 Dataphone®

Rate

300 Baud (450-Baud max), full duplex

Operations

Auto-dial, autoanswer, direct connection

Connection

Bell 1001 B Direct Access Arrangement or private wire

MODEL CODE 2200-402 1200 Baud Modem

Signa

Equivalent to Bell 202 Dataphone®

Rate

1200 Baud (1800 Baud max.), half duplex (full duplex using reverse channel for data)

Operations

Auto-dial, auto answer, connect

Connection

Bell 1001 B Direct Access Arrangement or private wire

MODEL CODE 2200-403 High Level Keyer

Signa

Neutral or polar, high level keyer

Operation

Telegraph current loop keying

Connection

Direct to telegraph line


The adaptor contains powerful hardware error-checking capabilities. Several formats are used with the ASCII and EBCDIC codes and the adaptor handles these within its own hardware. Polynomial, vertical redundancy (VRC), and longitudinal redundancy checking (LRCC) can all be accomplished by hardware.

For users with IBM Binary-synchronous hardware, the adaptor will also handle this discipline.

PARALLEL INTERFACE

Many useful data communication devices and associated peripheral equipment maintain communication linkage through parallel data transmission. Parallel transmission techniques enable these devices to transmit one word (byte) of information at a time as opposed to serial transmission techniques. In parallel communication, transmitted information is presented on a group of parallel communication wires, each wire corresponding to a single bit of the transmitted word.

The Datapoint 2200/Parallel Interface is designed to provide the most efficient and flexible parallel communication capability to the Datapoint 2200. Users with applications involving interface to various types of peripheral equipment or electronic instrumentation will find the Parallel Interface useful for this purpose.



MODEL CODE 2200-404 Synchronous Data Adaptor

Data Format

Synchronous

Data Rate

Rate determined by modem used.

Codes

ASCII or EBCDIC (must be specified)

Interface

Connects directly to Datapoint 2200 via I/O BUS

Connection

Bell 201 series Dataphone® or other modem.

Operations

Polynomial error check, VRC, LRCC

MODEL CODE 2200-420 Parallel Interface

Data Input

8-wire Parallel Data 8-wire Parallel Status

Data Output

8-wire Parallel Data
8-wire Parallel Command Word
System Reset Strobe
Status Input Strobe
Data Input Strobe
External Command Strobe 1
External Command Strobe 2
External Command Strobe 3
External Command Strobe 4
Device Addressed Level

Data Output Levels

All data levels can be either 0 and +5 volts or 0 and +12 volts by internal jumper.

Special Features

Status input circuitry can be altered to permit latching of individual status bits. Pulse status conditions can be easily detected in this mode. The latching status mode is enabled by inserting a jumper on the parallel interface circuit card for each desired latching bit. When the latching mode is used, the execution of INPUT, following the execution of EX STATUS, will clear the status latches if the interface is addressed

Physical Description

The 2200-420 consists of one printedcircuit card mounted in the standard communications adaptor housing. The 2200-420 circuitry consists mainly of TTL MSI logic.

The three connectors on the housing have the following functions:

- J1 Datapoint 2200 I/O BUS interface, containing parallel inputs and outputs, command strobes and power to the 2200-420 (male connector).
- J2 A duplicate of J1 (female connector).
- J3 Parallel interface containing all signal lines for operation with external devices.

A Datapoint 2200 will provide power for up to two 2200-420 parallel interfaces. If additional interfaces are required, auxiliary power must be supplied.


Mounting

Wall, console, or stand-alone

Datapoint 2200/Multiple Port Communications Adaptor

Many digital data communications systems and data processing devices utilize a start-stop asynchronous mode of communication. The Multiple Port Communications Adaptor (2200-460) can be used to interface the Datapoint 2200 with this serial form of communication. The 2200-460 has eight ports so that up to eight serial asynchronous channels can be interfaced to the Datapoint 2200 with a single external I/O device. The Multiple Port Adaptor converts the parallel I/O Bus data of the Datapoint 2200 into a serial form complete with start and stop bits. The serial output and input signal levels conform to the Electrical Industries Association RS-232-C specifications.

The 2200-460 is assigned a unique address and attached directly to the Datapoint 2200 I/O Bus. The character length and number of stop bits are selected for each port independently via program control. The selected number of start and stop bits are then automatically added and subtracted when data is transmitted and received.



Specifications

Data Rate

Standard baud rates are 110, 300 and 1200 baud, selected by wire jumpers on printed circuit cards.

Data Length

7-11 bit code, including start and stop programmable pulses

Interface

Connects directly to Datapoint 2200 I/O Bus

Codes

Any asynchronous

Data Format

Serial asynchronous, start stop

Output Signal

RS-232-C compatible, full or half duplex

Connection

Serial asynchronous devices such as Bell Dataphone, Teletype, Printer, Terminal, etc.

Mounting

Wall, console, or stand-alone

Dimensions

10.5W x 18.0H x 2.7D (inches)

Power

The 2200-460 derives its power from the 2200 I/O Bus. A total of two 2200-460's can be powered from the I/O Bus with additional Multiple Port Adaptors requiring auxiliary power supplies.

Datapoint 2200/Servo Printer

The Servo Printer contains a variety of highly desirable data processing features not usually found in one printer. The heart of the printer is a servo-driven, rosette shaped, type wheel made of flexible plastic. This type wheel is positioned according to the character desired and struck by a small electric hammer against a cloth or carbon ribbon.

This straightforward construction results in a heavyduty printer that runs much quieter than a standard office typewriter and has few moving parts. Print quality equals or surpasses most standard typewriters and the type wheels can be easily changed to accommodate a variety of upper and lower case fonts.

Print speed is 30 characters/second although the printer's production rate can be much higher than conventional 30 cps printers due to an ability to shuttle or "slew" across blank areas. The 30 cps rate applies to solid text as the print mechanism can move at 30 inches per second over blank areas. Using this print and slew technique, the Servo Printer can match conventional printers with higher print speed ratings. Either friction or sprocket feed can be used.

Most data processing printers can only move one character space to the right or left. The Servo Printer can space as little as 1/60 inch per space giving the user an ability to justify text by inserting fractions of character spaces at appropriate intervals. The printer may also be instructed to feed paper forward or reverse. Users



requiring a dot-plotting graphic function will find this feature useful.

While the rugged, simple construction of the Servo Printer allows constant use in standard data processing work, the exceptional print quality will permit the user to apply this device to tasks usually requiring a typewriter style printer such as text-processing and letter-typing.

The Servo Printer plugs directly into the Datapoint 2200 with no additional equipment required. Multiple printers may be used.

Functional Characteristics

Printing Speed

30 CPS (asynchronous)

Carriage Slew Rate

30 inches per second

Paper Skipping Rate

24 LPS

Print Positions Per Line

132 (when using 10 characters per inch)

Printable Characters 96

Three printwheels available: Courier 72 Pica Flite

Horizontal Increment

60 per inch

Vertical Increment

48 per inch

Printing Method

Impact, Rotating Printwheel

Form

Capable of handling tractor feed forms (max 14.875") or ordinary typewriter paper.

Interconnection

Direct connection to Datapoint 2200 I/O bus

Operator Controls

Line Feed Key Form Feed Key Platen Knob for forms adjustment Forms Thickness adjustment

Physical Characteristics

Dimensions

2200-250 2200-251
Width: 53 inches 36 inches
Height: 37 inches 35 inches
Depth: 37 inches
Weight: 215 lbs. 2200-251
36 inches
37 inches
195 lbs.

Power Requirements

110 v.a.c., 60 Cycle, 150 watts 220 v.a.c., 50 Cycle, 150 watts

Model Codes

2200-250 Printer/Desk Console 2200-251 Printer/Free-standing Console 2200-203 230 v.a.c., 50 hz option (factory installed only) 2200-803 Shelf attachment

2200-260 Cloth Ribbon 2200-261 Carbon Ribbon 2200-270 Courier 72 Printwheel

2200-271 Pica Printwheel 2200-272 Elite Printwheel

Datapoint 2200/Tape Drives

7- and 9-Channel

The Datapoint 2200 tape systems offer the 2200 user a complete line to suit his tape storage requirements. Two models are available—9 channel, 800 bpi, and 7 channel, 800 or 556 bpi. Either of these fully industry-compatible tapes can be console mounted with the 2200 or free-standing in a separate cabinet. In either case, the units connect directly to the Datapoint 2200 with no interfacing or other adaptors required.

The tape control unit is included in the cabinet and automatically generates vertical parity (VP), a cyclic redundancy check character (CRCC), and a longitudinal redundancy check character (LRCC). Upon reading the tape, the VP, CRCC, and LRCC are automatically regenerated and checked. A 1,057 byte buffer provides intermediate storage of characters, permitting asynchronous data transfer to and from the deck. Records can be written up to a length of 1,057 words.



Functional Characteristics

Recording Format (Industry-Compatible)

2200-300, -301

2200-302, -303

9-track, NRZI 800 BPI 7-track, NRZI 556/800 BPI

Tape Speed

12.5 inches per second

Reel Capacity

8-1/2, 7 inch or mini reels of 1/2 inch tape

Maximum Record Length

1057 bytes

Error Control

Industry compatible Fully automatic VP, LRCC, CRCC Read-after-write

Interconnection

Direct connection to Datapoint 2200 I/O bus

Physical Characteristics

Dimensions

Weight: 290 lbs.

2200-300, -302 2200-301, -303 idth: 52.5 Inches 29.4 Inches

280 lbs.

 Width:
 52.5 Inches
 29.4 Inches

 Height:
 36.5 Inches
 36.5 Inches

 Depth:
 22.7 Inches
 22.7 Inches

Power Requirements

115 v.a.c., 60 Hz, 275 watts (not including 2200)

Model Codes

2200-300 9-track, Desk Console 2200-301 9-track, Free-standing Console

2200-302 7-track, Desk Console

2200-303 7-track, Free-standing Console

2200-304 Tape cleaning kit 2200-305 220 v.a.c., 50 Hz

(factory installed only)

Datapoint 2200/Disk System

A Datapoint 2200/Disk provides the user with a random-access, non-volatile, mass memory system. The disk is a removable cartridge-type with each cartridge containing over 2.4 million bytes (8 bits) of data.

The disk cartridges are fully enclosed and easily inserted and removed from the drive. By use of the replaceable disk, an almost unlimited number of programs and data files may be kept on hand and ready for immediate use. The operator need only to press the load button and the disk is automatically brought on-line.

The Datapoint 2200-350 Disk System can be expanded. Up to three 2200-354 disk drive extension units can be added making a total of four disks. The 2200-354 extender disks are identical in appearance to the 2200-350 controller and disk.

System programmers will find the disk controller offers many powerful features. The controller contains 1,024 character memory which is divided into four 256 character areas. This buffer or memory can be addressed randomly by the 2200 facilitating the updating or sorting of data within a sector. All error detection and appropriate control characters are done automatically by the controller.

The 2200/Disk connects directly to the Datapoint 2200 via a standard I/O cable. No other interface is required.



Functional Characteristics

Capacity

Surfaces 2 Tracks/Surface 203 Sectors/Track 24 Bytes/Sector Bytes/Disk (8 bits) 2,494,464

Bit Density

2200 BPI

Track Density

100 TP I

Bit Transfer Rate

1562 KHz

Disk Timing

Rotation Speed 1500 rpm Average Latency 70 MS Track-to-Track 15 MS Max.

Operator Controls

Load/Run Protect

Indicator Lamps

Load Ready Protect Check

Physical Characteristics

Dimensions

2200-350 2200-351 Width: 53.0 inches 36.0 inches Height: 28.0 inches 28.0 inches Depth: 24.0 inches 24.0 inches Weight: 200 lbs. 175 lbs.

Power Requirements

115 v.a.c., 60 Hz, 1050 watts, (220 v.a.c., 50 Hz optional)

Model Codes

2200-350 Console mounted controller with one drive unit 2200-351 Freestanding controller with

one drive unit 2200-352 Console controller with two

drive units (one console mounted and one free-standing)

2200-353 Controller with two disk drive units (both disks in freestanding cabinets)

2200-354 Single disk drive extension unit. (free-standing)

Datapoint 2200/Card Reader

A medium speed optical card reader, the Datapoint 2200-500 is designed for continuous duty in a wide variety of applications. Standard 80-column cards may be read at demand rates of up to a nominal 400 or 600 cards per minute.

The 2200/Card Reader attaches directly to the I/O Bus of the Datapoint 2200 through a buffered interface. Data is transmitted in two 8-bit bytes along with status information. The Card Reader can only be used with a Version II Datapoint 2200 because of the high character transfer rate.

The Card Reader is easily operated by inexperienced personnel and cards may be loaded and unloaded while the reader is operating. The optical reading mechanism is self-cleaning thus keeping maintenance to a minimum.

Operator controls along with status indicators are readily accessible from the front panel. The construction of the Card Reader not only offers a simplicity of operation but an unusual high tolerance of bent or damaged cards that would ordinarily jam other types of readers.



Specifications

Card Rate

Up to 400 or 600 cards per minute, nominal

Card Type

80 column cards conforming to ASA X3.11-1966. USAS X3.21-167 and EIA Standard 292. Black, blue and brown cards are excluded.

Capacity

Input hopper: 600 cards, output stacker 1000. Cards may be added or removed during operation.

Reading Mechanism

Fiber optics with solid state sensor

Program Commands

Motor on Motor off Card Motion

Device Status

Hopper Empty Device Ready Read Ready Card Motion

Operator Controls

Power switch Start/Stop

Indicator Lamps

Hopper empty (or Feed Failure) Stacker Full Data error

Interconnection

Direct connection to 2200 I/O Bus All necessary cables included.

Physical Characteristics

Dimensions

2200-500 Card Reader Width: 14.25 inches Height: 19.0 inches Depth: 18.0 inches Weight: 52 lbs.

Power Requirements

115 v.a.c.. 60 Hz. 300VA

Model Codes

2200-500 Card Reader 2200-502 220V, 50 Hz model

Datapoint 2200/Selectric Interface

For applications requiring a low-speed, typewriter quality printer, the Datapoint 2200-240 Selectric Interface provides a means to connect a Model 735 IBM Selectric typewriter to the Datapoint 2200. The typewriter is available from IBM Corporation.

This interface allows the printer to operate at its full

rated speed of 14.8 characters. The interface does not allow the Selectric to be used as a keyboard data entry device. However, the Selectric may be used as a standard office typewriter when not under control of the Datapoint 2200.

No extra power supplies are required. The 2200-240 interface plugs directly into the I/O connector of the Datapoint 2200 and the Selectric connects to the interface via a furnished cable.



Functional Characteristics

Code

Correspondence Code

Connection

Through Interface Adaptor via supplied cables.

Selectric Typewriter Specifications

IBM Model 735 (130 char. line) or 731 (80 char. line)
Correspondence code wired
24 VDC coils
Reversed diode polarity
Courier type style (suggested)
Sandstone beige color (suggested)
115 v.a.c., 60 Hz motor (or as required)

Physical Characteristics

Dimensions

Height: 15.5 inches Width: 10.5 inches Depth: 2.7 inches

Mounting

Wall. Console, or Free-Standing of Interface Adaptor

Power Required

Power supplied by Datapoint 2200

Model Codes

2200-240 Selectric Interface Adaptor


Datapoint 2200/Shelf Attachment

The shelf attachment increases the table width of a Datapoint console by ten inches. The shelf is the same depth as the table (22-11/16"). This additional work space may be attached with the provided screws to either end of any Datapoint console or stand-alone.

Technical Description

Dimensions

Width: 10 inches
Depth: 22-11/16 inches
Material: Plywood and Steel
Color: 2200 Brown



Datapoint 2200/Paper Holder

The 2200-165 Paper Holder is designed to fasten to the front of the 2200 above the screen. It is useful for system operators who are either keying in or verifying data from source materials. Easy to attach or remove, the Paper Holder adds a highly desirable convenience to system operation.



Datapoint 3300 Interactive Terminal

The Datapoint 3300 is an interactive data terminal designed primarily for the computer time sharing user. Standard features of the 3300 include complete interchangeability with standard teletypewriter equipment, high-speed data transmission capabilities, a high capacity and flexible CRT display, easy to read characters, solid state construction throughout, modern styling, totally self contained and a 64-character set keyboard. Optional features include magnetic tape memory, hard copy printer and a ten-key numerical keyboard.

The 3300 is intended primarily for use by the remote computer user who utilizes "dialogue" with a computer to arrive at a solution to a problem. Typically, this "interactive" user is an engineer, scientist or similar professional whose work requires substantial and immediate assistance from a computer. The 3300 will permit this user to tap the power of the remote computer more effectively.

The Datapoint 3300 screen can accommodate 25 full lines with 72 characters in each line—a total of 1800 characters in a single display. The characters displayed on the CRT are easy to read because of the 60-CPS "refresh" rate and line synchronization, which keep characters totally stable and distinct. The interactive user, through the keyboard, can add, correct, revise or delete any line or character. The large screen makes it possible for him to comprehend, in full, many problems



in a single glance and where necessary to make modifications and revisions. Program debugging is greatly simplified. With the 3300, the remote computer becomes a much more flexible aid to human thought processes. Data transmission rates of up to 2400 bits per second are available on the Datapoint 3300.

Optionally available with the 3300 is a magnetic tape memory unit designed as a companion unit to the Datapoint 3300. This memory, which utilizes replaceable tape cassettes, offers the remote user the flexibility of both forward and reverse line-incremental playback of data up to a capacity of 200 full "frames" (25 lines of 72 characters each). This stored data is available to the 3300 operator upon demand.

Specifications

Screen size

Standard 12 inch rectangular tube

Character size

0.16 inches x 0.11 inches

Number of characters

1800

Characters per line

72

Number of lines

25

Refresh rate

60 CPS, line synchronized

Type of memory

MOS semiconductor

Power

115 v.a.c., 60 Hz, 180 watts

Keyboard

Electronic, with Model 33 Teletype layout including additional controls and optional 10 key numerical entry n-key remover

Controls

Cursor:

up, down, left, right, home

up, home down

Erase:

to end of line, to end of

frame up, down

Frame roll: Power:

on, off

Mode:

remote-local select

Transmission: full duplex-half duplex select

Cursor

Flashing, remote or local control

Input/Output Data rate

110, 150, 220, 300, 440, 600, 880, 1200, 1760, 2400 BPS

Communication interface

RS 232B or current loop TTY (using 3300-110) ASCII 8-level start-stop code

Dimensions

Width: 18 inches Height 14 inches

Depth: 19 inches Weight: 48 lbs.

Model Codes

3300-101 Interactive CRT Terminal

3300-102 Answerback option

(factory-installed only)

3300-110 Telegraph Loop Keyer

3300-111 230 v.a.c., 50 Hz option (factory-installed only)

3300-112 Auto carriage-return/line-feed

deletion kit

3300-113 Coded Cursor Key Kit

3300-114 Backspace Coding Kit

3300-115 Escape Key Coding Kit

3300-116 Space Over-write Latch Kit

Datapoint 3300/Tape Unit

The Datapoint 3300 Magnetic Tape Unit is used in conjunction with the Datapoint 3300 CRT Terminal to provide a permanent record of all transactions. The Tape Unit consists of a cartridge magnetic tape transport with storage buffer and controls to provide:

On-line data storage

Off-line message preparation

High speed off-line message retrieval, forward and reverse


On-line transmission

Editing capability

The CRT and Tape Unit operate as a system in the following modes:

Record Mode—The Tape Unit storage buffer accepts data from the CRT Terminal keyboard and communications interface system. The data is accumulated in blocks and transferred to magnetic tape. The data blocks are formed coincident with displayed data lines on the CRT Terminal and may be fully edited before they are committed to tape.

Reproduce-Local Mode—The Tape Unit provides high speed—60 characters per second-recall of the stored data to the CRT display. The data is reproduced as a scroll and may be accessed in the forward or reverse directions. This mode does not interfere with the on-line status of the Terminal and allows the operator to review previous transactions that have progressed off the screen of the CRT.



Reproduce-Remote Mode — The Tape Unit is placed under the control of the communications interface system of the CRT Terminal. Data is reproduced in start-stop format at the speed setting of the interface. The "X-on", "X-off" controls may be applied to provide automatic computer access of a message prepared off-line. The data is also displayed on the CRT during transmission.

Specifications

Model Code 3300-300

Tape cassette

Phillips type

Storage capacity

450,000 characters per cassette

Input-Output data rate

Up to 2400 BPS (240 characters per second)

Interface

Operates in conjunction with Datapoint 3300 CRT Terminal

Controls

Record

Reproduce – Local (controlled by Datapoint 3300 ROLL control keys) Reproduce – Remote

Power

25 watts (obtained from Datapoint 3300 CRT Terminal)

Size

7.5 inches wide, 18 inches long, 5 inches high (styled as companion unit to the Datapoint 3300 CRT Terminal)

Weight

12 pounds

Datapoint 3300/Data Coupler

To provide the Datapoint user with a simple, low-cost Bell System compatible method of accessing the telephone network, Datapoint Corporation offers the Datapoint 3300/Data Coupler. The Coupler is compatible with the Bell System 103-type Dataphones B and operates in the originate mode.

The Data Coupler provides acoustical coupling to the telephone network through the handset of a Bell System 500-series telephone set, eliminating the need of any direct electrical connection. It operates at any data rate up to 300 bits per second in full or half duplex mode. A fully industry-compatible (Electronic Industries Association RS-232B) electrical interface for interconnection to Datapoint terminals is provided. An additional output is also provided for use with auxiliary teleprinters or other devices.

Functional Characteristics

Data Rate

Up to 300 bits per second

Modulation

Bell System 103 compatible, originate mode

Line Conditioning

Bell System DDD network lines No special lines required

Transmission Mode

Full or half duplex

Line Interface

Acoustic coupling

Terminal Interface

EIA RS-232B

Auxiliary Interface

EIA RS-232B (Transmit only)

Operator Controls

Full/half duplex Power on/off

Indicator

Carrier detection



Physical Characteristics

Dimensions

Width: 11.75 inches Height: 4.5 inches Depth: 11.2 inches Weight: 4 pounds

Power Requirements

115 v.a.c. 60 Hz, 12 watts

Model Code


3300-400

Datapoint 3300/Thermal Printer

The Datapoint Thermal Printer unit is a lightweight, compact, economical device designed to be used with the Datapoint 3300 or Datapoint 2200 (through a communications adaptor). The printer unit provides a hard copy record capability and can produce alphanumeric characters at speeds up to 30 characters per second. It can accept incoming data at 110, 150, 220 or 300 bps.

The Thermal Printer can serve as a satellite printer for 5 Datapoint 3300's, permitting substantial economy. The printer unit is fully compatible with the Datapoint 3300/Tape Cassette Unit and the Datapoint 3000 CRT terminal. The unit is cable connected to the Datapoint 3300 and utilizes standard serial data logical interfaces. Power is provided from any standard wall outlet.

Using a standard 8-1/2" paper roll, the Thermal Printer can produce a wide variety of formatted reports, averaging less than a penny per sheet. Printing is accomplished through a thermal process utilizing a CRT-compatible 5x7 dot matrix which does not entail any mechanical impact. Because no inked ribbon is used, the operation is remarkably clean. Operation is



quiet because less than 25 moving parts are used. Lubrication requirements are minimal. The Datapoint 3300/Thermal Printer and its companion units are handsomely styled with solid state construction throughout.

Specifications

Model Number

3300-200

Size 12" x 15" x 51/2"

Weight 24.7 pounds

Plug-in Standard wall outlet

Power requirement 57.5 watts

Print speedsUp to 30 characters per second

Speed selection

Available at 110, 150, 220 and 300 BPS through automatic selection

Datapoint 3300 & 2200 Interface Standard RS232B

Character Set

96 character ASCII, upper and lower case

Print Process

Thermal, heat sensitive paper

Print head

CRT compatible 5x7 dot matrix

Ribbon

None required

Moving Parts

Less than 25

Lubrication requirements

Minimal

Construction

Solid State Less than 25 moving parts

Character Size

.110" high x .082" wide

Character Spacing

10 per inch horizontal 6 per inch vertical


Model Codes

3300-200 Thermal Printer 3300-201 Coded Print Control 3300-202 Thermal Roll Paper

Datapoint 3000/Interactive Terminal

Based on concepts proven in the Datapoint 3300, the Datapoint 3000 was developed to provide the time sharing user with an inexpensive, interactive display terminal with full-screen teletypewriter compatibility. The terminal is attractively styled and quiet enough to fit the most critical office environment.

The Datapoint 3000 operates at data rates of 110, 150, 220, and 300 bits/second (10, 15, 20, and 30 characters per second), and can be used with a Datapoint 3300 Thermal Printer for hard copy. A separate eleven-key number pad and ten function keys provide a functional keyboard arrangement.



Functional Characteristics

Screen Size

12 inch rectangular tube

Character Size

 $0.16" \times 0.11"$

Number of Characters

1800

Characters Per Line

.

Number of Lines

25

Refresh Rate

60 frames per second

Character Set (ASCII)

27 alphabetic 10 numeric 26 special

Controls

Cursor: up, down, right. left, home up,

home down

Erase: to end of line, to end of frame

Frame roll: up, down Power: on, off Mode: remote/local

Transmission: full duplex/half duplex Rate: 110, 150, 220, 300 bits/second

Physical Characteristics

Dimensions

Width: 18 inches Height: 14 inches Depth: 19 inches Weight: 48 lbs.

Power Requirements

115 v a.c., 60 Hz, 140 watts

Model Codes

3000-100 Interactive CRT Terminal 3300-102 Answerback option

(factory-installed only)

3300-110 Telegraph Loop Keyer 3300-111 230 v.a.c., 50 Hz option

(factory-installed only)

3300-112 Auto carriage-return/line-feed deletion kit

3300-113 Coded Cursor Key Kit

3300-114 Backspace Coding Kit

3300-115 Escape Key Coding Kit

3300-116 Space Over-write Latch Kit

3300-200 80 Column Printer 3300-201 Print Control option for

2200 200

3300-200 3300-400 Data Coupler


Datapoint 3360 Display Unit

The Datapoint 3360-100 video terminal is a systems oriented terminal, capable of 480 character-per-second operation. Screen capacity is 2000 characters, formatted as 80 characters per line, by 25 lines. In addition to the 80 characters per line, two additional characters can be printed at the left margin separated by a space from the main text and used for line numbering or indexing of the first 24 lines.

This terminal transmits serial data in an interactive or full duplex mode. In addition to the interactive mode, this terminal also has a block transmit mode capable of transmitting one complete line of data as a block. The block transmitted data is selected by positioning the cursor to the information desired on the screen, and block transmit is initiated by a control "B" received by the terminal.

The serial data is transmitted in ASCII format at one of four selected baud rates. The baud rate select switch is physically located on the back panel near the lower left corner of the terminal.

The terminal may be used where system requirements call for a computer-controlled buffered terminal. All operations with the 3360-100 must be on-line. No off-line operations are possible, as the terminal must operate in a full-duplex manner.



Many options are available for this terminal, one of which is Auto-Tab. This option extends the flexibility of the 3360 Terminal by providing direct cursor positioning to any location directed by program control. This option will also allow the terminal to search out and locate for program control the exact location of three separate and distinct symbols and multiple locations of these symbols.

Specifications

Terminal

Screen Size

Standard 12" rectangular tube

Character Size

0.16" x 0.11"

Refresh Rate

60 cps, Line Synchronized

Buffer Memory

2000 Characters

Characters per Line

80

Number of Lines 3360A

24 (plus optional command line)

Keyboard

Full uppercase ASCII Keyboard plus control keys featuring "n"-key rollover and 10 key numerics pad

Cursor

Solid or Flashing, on/off under program control Remotely positionable

Code Type

Serial ASCII Start-Stop

Data Rate

300, 1200, 2400, or 4800 baud selectable

Electrical Interface

E.I.A.-RS 232B (Data Set compatible in both socket and signal)

Power

180 Watts, 115 v.a.c., 60 Hz

Physical Dimensions

18" wide, 18" long, 14" high, 48 lbs.

Cursor Controls

Up Cursor
Down Cursor
Left Cursor
Right Cursor
Home Up
Back Space
Line Feed
Carriage Return
Turn off Cursor and Printer
Turn On Cursor
Direct Cursor position

Other Control Functions

Bell Ring Start Printer Block Transmit Line Cursor is on Erase screen to end of line Erase screen to end of frame

Datashare Video Terminal

The Datapoint 3360-102 is the video terminal offered specifically for use with the Datashare multi-terminal timesharing system. In this application the Datashare Video Terminal communicates with a Datapoint 2200 via the Multiple Port Communications Adaptor.

Screen capacity is 2000 characters formatted as 80 characters per line, by 25 lines. In addition to the 80 characters per line, two additional characters can be printed at the left margin separated by a space from the main text and used for line numbering or indexing of the first 24 lines.

This terminal transmits and receives serial data in an interactive full duplex mode to and from the Multiple Port Communications Adaptor via direct connection or over telephone lines using Data Sets. The serial data is transmitted in ASCII format at one of four selectable baud rates (300, 1200, 2400, 4800).

The Auto-Tab feature of the 3360-102 extends flexibility by providing direct cursor positioning to any screen location from the Datashare program controlling the 3360-102 port.



Specifications

Terminal

Screen Size

Standard 12" rectangular tube

Character Size

.100" x .058"

Refresh Rate

50/60 cps (power line frequency)

Buffer Memory

2048 Characters

Characters Per Line

82

Keyboard

Full uppercase ASCII Keyboard plus control keys featuring "n"-key rollover and 10 numerics pad

Cursor

Flashing, on/off under program control remotely positionable

Code Type

Serial ASCII Start-Stop

Data Rate

300, 1200, 2400, 4800 baud selectable

Electrical Interface

E.I.A.-RS 232B (Data Set compatible in both socket and signal)

Power

180 watts, 115 v.a.c., 50/60 Hz option 3360-111 for 230 v.a.c., 50/60 Hz

Physical Dimensions

18" wide, 18" long, 14" high, 48 lbs.

Cursor Controls

Up Cursor
Down Cursor
Left Cursor
Right Cursor
Home Up
Back Space
Line Feed
Carriage Return
Turn off Cursor
Turn on Cursor
Direct Cursor Position

Other Control Functions

Bell Ring Erase Screen to end of line Erase Screen to end of frame

Datapoint Training

The Datapoint Training Center offers a series of comprehensive courses designed to acquaint the programmer with the Datapoint product line.

Databus Programming Course (5 days)

COURSE TOPICS: DATABUS is a high level interpretive language for use on the Datapoint 2200. The statement and command features are specifically tailored to allow the programmer to quickly implement a task on the Datapoint. Tape handlers, CRT routines, print routines, disk file handling routines, communications routines, arithmetic routines, and many other features make DATABUS a powerful programming tool. Programmers with business applications will find this course helpful in constructing software systems in a short time.

Datapoint 2200/Assembly Language Programming Course (5 days)

COURSE TOPICS: This course allows a programmer to gain a detailed insight into the architecture and assembly level language of the Datapoint 2200. The course will provide not only the knowledge of the Datapoint's central processor operation, but familiarity with tape, keyboard, and CRT programming. This approach yields an overall ability with the 2200 so that the programmer or analyst can apply it to his application in minimum time. The course assumes some prior knowledge of machine and assembly level language, but many compiler level language programmers have found the assembly language straightforward and have had no difficulty in implementing a program.

Datapoint 2200/Disk Operating System Programming (2 days)

Datapoint provides a powerful Disk Operating System to be used in conjunction with a Datapoint 2200 and Disk. This course covers the file structure of the Datapoint DOS, the subroutines available and the powerful interrupt handler. The Assembly Language Programming course is a prerequisite for the DOS.

Datapoint 2200/Peripheral Programming (1 day)

COURSE TOPICS: For systems having additional devices such as printers, tapes, card readers and disks, this course will provide the programmer with a thorough knowledge of each device. Both software and hardware aspects are covered.

Datapoint 2200/Communications Programming Course (2 days)

COURSE TOPICS: Special programming techniques are used to construct a system with data communications by direct-line or modem. Communications programs involve procedures directing hardware to follow a specific sequence of events. Whether Datapoint-manufactured

modems or Bell Data Sets are used, each type of device has a particular "handshaking" sequence. The theory and implementation of this sequence are covered along with the basic concepts of data communications. It is recommended that the student should attend the Assembly Language course prior to the Communications course because coding examples are offered.

Datapoint 2200/Maintenance Training

COURSE TOPICS: Datapoint 2200 maintenance training is available on an as needed basis to all system purchasers, including OEM's. Training includes operation of software and diagnostics plus detailed instruction on Datapoint equipment.

Datapoint Documentation

Datapoint Corporation makes available a complete roster of documentation and support literature for each of the Datapoint products. These are designed to give the user full information on the capability of these systems and how they can be put to work most effectively. All of these materials are available through Datapoint field sales offices or from Corporate headquarters.

Datapoint Supplies

To insure that your Datapoint equipment maintains top efficiency, Datapoint Corporation constantly evaluates the support materials that a smooth running data processing organization depends upon.

Cassette Tapes

Magnetic tapes for the Datapoint 2200 and 3300 units are expected to have a long operating life under heavy business usage. To meet this goal, the cassette tape supplied by Datapoint Corporation is not only digitally verified for consistency, but also individually checked for a smooth, non-wearing oxide coating. Only Datapoint cassette tapes will insure an error free and long life for your tape system.

Model Code: 2200-150 Cassette Tape, 300 feet 2200-161 Blank Tape Labels

Printer Supplies

A complete line of printing materials is available for your Datapoint.

Model Codes: 2200-202 Ink roller for 2200/Printer

2200-260 Servo Cloth Ribbon 2200-261 Servo Carbon Ribbon 2200-270 Servo Courier 72 Printwheel 2200-271 Servo Pica Printwheel 2200-272 Servo Elite Printwheel 3300-202 Paper for 3300/Thermal Printer

Coding Pads

2200-151 Pad of coding forms, 25/Pad. Pad is suitable for use with Assembly Language or DATABUS, a high level language.

For further information on Datapoint products, please write or call the Datapoint Corporation office nearest you.


Datapoint

Home Office:

9725 Datapoint Drive/ San Antonio, Texas 78284/ (512) 696-4520

Direct Sales Offices:

Atlanta (404) 458-6423 Chicago (312) 671-5310 Cleveland (216) 921-9200 Dallas (214) 630-1342 Detroit (313) 557-6092 Greensboro (919) 299-8401 Houston (713) 688-5791 Los Angeles (213) 645-5400 Minneapolis (612) 854-4054 Newark (201) 568-1225 New York (212) 759-4656 Philadelphia (215) 643-5767 Phoenix (602) 265-3909 Portland (503) 244-0101 San Francisco (415) 968-7020 Washington D.C. (703) 525-6924



Sales Representatives:

AIDES, Inc./Lawrence, Kansas/ (913) 842-1147 AIDES, Inc./Omaha, Nebraska/ (402) 397-0166 AIDES, Inc./Kansas City, Missouri/ (816) 781-0400 AIDES, Inc./St. Louis, Missouri/ (314) 721-4205 PLS Associates/Denver, Colorado/ (303) 771-0140 PLS Associates/Albuquerque, New Mexico/ (505) 255-0120 PLS Associates/Salt Lake City, Utah/ (801) 272-3681

International Sales Representatives:

AUSTRALIA/Sigma Data/Australia (PTY) Ltd./Sydney BELGUIM/Sait Electronics/Brussels/Telex: 846-21601 CANADA/TRW Data Systems/Scarborough/ (416) 438-9800; Telex: 06-23166 DENMARK/Regnecentralen/Hovedveien 9/Telex: 855-15468 ENGLAND/Ventek, Ltd./London/Telex: 851-923038 FINLAND/Ov Nokia Ab Electronics/Helsinki/Telex: 857-12579 FRANCE/Matra S.A./Paris/Telex: 842-62777 GERMANY/Gier Electronics G.m.b.H/Hanover/Telex: 841-923449 HAWAII/The Systems Corporation/Honolulu/ (808) 955-6638/Telex: 723414 HOLLAND/Regnecentralen/Rotterdam 3/Telex: 844-24078 ISRAEL/I.S. Information Systems, Ltd./Ramat Abiv/Telex: 922-33816 JAPAN/CJK Company, Ltd./Tokoyo/Telex: 781-02322315 MEXICO/Control Y Proceso Electronico, S.A./Mexico·City/ (905) 563-9902

NORWAY/SCANIPS/Oslo/Telex: 856-18549 SOUTH AFRICA/Computer Advances/Johannesburg/Telex: 960-430774 SWEDEN/Nokia Ab Electronik/Hagersten/Telex: 854-1802

SWITZERLAND/TRW Communications/Lyss/Berne/Telex: 845-34446 U.S.A./TRW Electronics-International/Los Angeles/Telex: 674593