VMS

digital

VMS DECwindows Xlib Routines Reference Manual: Part I

VMS DECwindows Xlib Routines Reference Manual

Order Numbers: Part I: AA-MG26A-TE Part II: AA-MG27A-TE

December 1988

This manual describes the VMS DECwindows Xlib programming routines.

Revision/Update Information: Software Version: This is a new manual. VMS Version 5.1 -

digital equipment corporation maynard, massachusetts

December 1988

The information in this document is subject to change without notice and should not be construed as a commitment by Digital Equipment Corporation. Digital Equipment Corporation assumes no responsibility for any errors that may appear in this document.

The software described in this document is furnished under a license and may be used or copied only in accordance with the terms of such license.

No responsibility is assumed for the use or reliability of software on equipment that is not supplied by Digital Equipment Corporation or its affiliated companies.

© Digital Equipment Corporation 1988.

All Rights Reserved. Printed in U.S.A.

The postpaid Reader's Comments forms at the end of this document request your critical evaluation to assist in preparing future documentation.

The following are trademarks of Digital Equipment Corporation:

CDA	MASSBUS	VAX RMS
DDIF	PrintServer 40	VAXstation
DEC	Q-bus	VMS
DECnet	ReGIS	VT
DECUS	ULTRIX	XUI
DECwindows	UNIBUS	
DIGITAL	VAX	
LN03	VAXcluster	digital
LN03	VAXcluster	digital

The following are third-party trademarks:

PostScript is a registered trademark of Adobe Systems, Inc.

X Window System, Version 10 and its derivations (X, X10, X Version 10, X Window System) are trademarks of the Massachusetts Institute of Technology.

X Window System, Version 11 and its derivations (X, X11, X Version 11, X Window System) are trademarks of the Massachusetts Institute of Technology.

Production Note

This book was produced with the VAX DOCUMENT electronic publishing system, a software tool developed and sold by DIGITAL. In this system, writers use an ASCII text editor to create source files containing text and English-like code; this code labels the structural elements of the document, such as chapters, paragraphs, and tables. The VAX DOCUMENT software, which runs on the VMS operating system, interprets the code to format the text, generate a table of contents and index, and paginate the entire document. Writers can print the document on the terminal or line printer, or they can use DIGITAL-supported devices, such as the LN03 laser printer and PostScript printers (PrintServer 40 or LN03R ScriptPrinter), to produce a typeset-quality copy containing integrated graphics.

PREFACE

CHAPTER 1 INTRODUCTION TO THE DECWINDOWS XLIB ROUTINES

1.1	ROUTINE DOCUMENTATION FORMAT	1–4
1.1.1	Routine Name	1–4
1.1.2	Overview	1–4
1.1.3	VAX Format	
1.1.4	MIT C Format	
1.1.5	Returns	
1.1.6	Argument Information	1–9
1.1.7	Description	1–9
1.1.8	X Errors	1–9
1.2	DATA STRUCTURES	1–9
1.3	PROTOCOL REQUEST AND UTILITY ROUTINES	1–10

CHAPTER 2 DISPLAY ROUTINES

2.1	DISPLAY ROUTINES		2–4
	ALL PLANES	2–5	
	BITMAP BIT ORDER	2–6	
	BITMAP PAD	2–7	
	BITMAP UNIT	2–8	
	BLACK PIXEL	2–9	
	BLACK PIXEL OF SCREEN	2–10	
	CELLS OF SCREEN	2–11	
	CLOSE DISPLAY	2–12	
	CONNECTION NUMBER	2–14	
	DEFAULT COLORMAP	2–15	
	DEFAULT COLORMAP OF SCREEN	2–16	
	DEFAULT DEPTH	2–17	
	DEFAULT DEPTH OF SCREEN	2–18	
	DEFAULT GC	2–19	

XXV

1–1

2–1

DEFAULT GC OF SCREEN	2–20
DEFAULT ROOT WINDOW	2-21
DEFAULT SCREEN	2–22
DEFAULT SCREEN OF DISPLAY	2–23
DEFAULT VISUAL	2–24
DEFAULT VISUAL OF SCREEN	2–25
DISPLAY CELLS	2–26
DISPLAY HEIGHT	2–27
DISPLAY HEIGHT MM	2–28
DISPLAY NAME	2–29
DISPLAY OF SCREEN	2–31
DISPLAY PLANES	2–32
DISPLAY STRING	2–33
DISPLAY WIDTH	2–35
DISPLAY WIDTH MM	2–36
DOES BACKING STORE	2–37
DOES SAVE UNDERS	2–38
EVENT MASK OF SCREEN	2–39
FREE	2–40
HEIGHT MM OF SCREEN	2–41
HEIGHT OF SCREEN	2–42
IMAGE BYTE ORDER	2-43
LAST KNOWN REQUEST PROCESSED	2–44
MAX CMAPS OF SCREEN	2–45
MIN CMAPS OF SCREEN	2–46
NEXT REQUEST	2-47
NO OP	2–48
OPEN DISPLAY	2–49
PLANES OF SCREEN	2–51
PROTOCOL REVISION	2–52
PROTOCOL VERSION	2–53
Q LENGTH	2–54
ROOT WINDOW	2–55
ROOT WINDOW OF SCREEN	2–56
ROTATE BUFFERS	257
SCREEN COUNT	2–59
SCREEN OF DISPLAY	2–60
SERVER VENDOR	26 1
STORE BUFFER	2–63
STORE BYTES	265
VENDOR RELEASE	267
WHITE PIXEL	2–68

WHITE PIXEL OF SCREEN	2–69
WIDTH MM OF SCREEN	2–70
WIDTH OF SCREEN	2–71

	WINDOW ROUTINES		3–
3.1	SET WINDOW ATTRIBUTES DATA STRUCTURE		3–
3.2	WINDOW CHANGES DATA STRUCTURE		3-
3.3	WINDOW ATTRIBUTES DATA STRUCTURE		3-
3.4	WINDOW ROUTINES		3–1
	CHANGE WINDOW ATTRIBUTES	3–15	
	CIRCULATE SUBWINDOWS	3–18	
	CIRCULATE SUBWINDOWS DOWN	3–20	
	CIRCULATE SUBWINDOWS UP	3–22	
	CONFIGURE WINDOW	3–24	
	CREATE SIMPLE WINDOW	3–27	
	CREATE WINDOW	3–31	
	DESTROY SUBWINDOWS	3–35	
	DESTROY WINDOW	3–37	
	GET GEOMETRY	3–39	
	GET WINDOW ATTRIBUTES	3-42	
	LOWER WINDOW	3–44	
	MAP RAISED	3–46	
	MAP SUBWINDOWS	3-47	
	MAP WINDOW	3–48	
	MOVE RESIZE WINDOW	3–50	
	MOVE WINDOW	3–53	
	QUERY POINTER	3–55	
	QUERY TREE	3–58	
	RAISE WINDOW	3–61	
	RESIZE WINDOW	3–62	
	RESTACK WINDOWS	3–64	
	SET WINDOW BACKGROUND	3–66	
	SET WINDOW BACKGROUND PIXMAP	3–68	
	SET WINDOW BORDER	3–70	
	SET WINDOW BORDER PIXMAP	3–72	

SET WINDOW BORDER WIDTH	3–74
TRANSLATE COORDINATES	3–75
UNMAP SUBWINDOWS	3–78
UNMAP WINDOW	3–79

CHAPTER 4	EVENT ROUTINES	<u></u>	4–1
4.1	EVENT DATA STRUCTURE		4–3
4.2	THE EVENT MASK		4-4
4.3	THE PREDICATE PROCEDURE	<u></u>	4–6
4.4	TIME COORDINATE DATA STRUCTURE		4–6
4.5	ERROR HANDLING		4–7
4.6	ERROR EVENT DATA STRUCTURE		4–9
4.7	EVENT ROUTINES		4–11
	CHECK IF EVENT	4–12	
	CHECK MASK EVENT	4–14	
	CHECK TYPED EVENT	4–16	
	CHECK TYPED WINDOW EVENT	4–18	
	CHECK WINDOW EVENT	4–20	
	EVENTS QUEUED	4–22	
	FLUSH	4–24	
	GET ERROR DATABASE TEXT	4–25	
	GET ERROR TEXT	4–27	
	GET MOTION EVENTS	4–29	
	IF EVENT	4–32	
	MASK EVENT	4–34	
	NEXT EVENT	4–36	
	PEEK EVENT	4–37	
	PEEK IF EVENT	4–38	
	PENDING	4–40	
	PUT BACK EVENT	4–41	

SELECT ASYNC EVENT

4-42

SELECT ASYNC INPUT	4–44
SELECT INPUT	446
SEND EVENT	448
SET AFTER FUNCTION	4–51
SET ERROR HANDLER	4–53
SET IO ERROR HANDLER	455
SYNC	4–56
SYNCHRONIZE	4–57
WINDOW EVENT	4–59

CHAPTER 5 GRAPHICS CONTEXT ROUTINES

5–1

5.1	THE GC VALUES DATA STRUCTURE		5–2
5.2	GC MASK		5-22
5.3	GRAPHICS CONTEXT ROUTINES		5–24
	CHANGE GC	5–25	
	COPY GC	5–27	
	CREATE GC	5–29	
	FREE GC	5–32	
	GCONTEXT FROM GC	5–33	
	QUERY BEST SIZE	5–34	
	QUERY BEST STIPPLE	5–37	
	QUERY BEST TILE	5-40	
	SET ARC MODE	5-43	
	SET BACKGROUND	5-45	
	SET CLIP MASK	5-47	
	SET CLIP ORIGIN	5-49	
	SET CLIP RECTANGLES	5–51	
	SET DASHES	5–54	
	SET FILL RULE	5–57	
	SET FILL STYLE	5–60	
	SET FONT	5–62	
	SET FOREGROUND	5–64	
	SET FUNCTION	5–66	
	SET GRAPHICS EXPOSURES	5–68	
	SET LINE ATTRIBUTES	5–70	
	SET PLANE MASK	5–75	
	SET STATE	5–77	

SET STIPPLE	5–80
SET SUBWINDOW MODE	5–82
SET TILE	5–84
SET TS ORIGIN	586

CHAPTER 6	GRAPHICS ROUTINES	6–1
		0.1
6.1	POINT DATA STRUCTURE	6–2
6.2	SEGMENT DATA STRUCTURE	6–3
6.3	RECTANGLE DATA STRUCTURE	6–4
6.4	ARC DATA STRUCTURE	6–5
6.5	IMAGE DATA STRUCTURE	6–6
6.6	GRAPHICS ROUTINES	6–10
	ADD PIXEL	6–11
	CLEAR AREA	6–12
	CLEAR WINDOW	6–15
	COPY AREA	6–17
	COPY PLANE	6–21
	CREATE IMAGE	6–25
	DESTROY IMAGE	6–29
	DRAW ARC	6–30
	DRAW ARCS	6–34
	DRAW LINE	6–37
	DRAW LINES	6-40
	DRAW POINT	6-45
	DRAW POINTS	6–47
	DRAW RECTANGLE	6–51
	DRAW RECTANGLES	6–55
	DRAW SEGMENTS	6–58
	FILL ARC	6–61
	FILL ARCS	6–64
	FILL POLYGON	6–67
	FILL RECTANGLE	6–72
	FILL RECTANGLES	675

7–1

GET IMAGE	6–78
GET PIXEL	6–81
GET SUBIMAGE	6–83
PUT IMAGE	6–87
PUT PIXEL	6–90
SUBIMAGE	6–92

CHAPTER 7 TEXT ROUTINES

7.1	DRAWING TEXT	7–2
7.1.1	Text Item 8-Bit Data Structure	 7–2
7.1.2	Text Item 16-Bit Data Structure	 7–3

7.2	TEXT ROUTINES	7.
	DRAW IMAGE STRING	7–5
	DRAW IMAGE STRING 16	7–8
	DRAW STRING	7–11
	DRAW STRING 16	7–14
	DRAW TEXT	7–17
	DRAW TEXT 16	7–20
	QUERY TEXT EXTENTS	7–23
	QUERY TEXT EXTENTS 16	7–26
	TEXT EXTENTS	7–29
	TEXT EXTENTS 16	7–32
	TEXT WIDTH	7–35
	TEXT WIDTH 16	7–37

CHAPTER 8	PROPERTY ROUTINES	8–1
8.1	SIZE HINTS DATA STRUCTURE	8–3
8.2	ICON SIZE DATA STRUCTURE	8–6
8.3	WINDOW MANAGER HINTS DATA STRUCTURE	8–8

8.4	PROPERTY ROUTINES	8–10
	CHANGE PROPERTY	8–11
	CONVERT SELECTION	8–14
	DELETE CONTEXT	8–16
	DELETE PROPERTY	8–18
	FETCH BUFFER	8–20
	FETCH BYTES	8–22
	FETCH NAME	8–24
	FIND CONTEXT	8–26
	GET ATOM NAME	8–28
	GET CLASS HINT	8–30
	GET ICON NAME	8–32
	GET ICON SIZES	8–34
	GET NORMAL HINTS	8–37
	GET SELECTION OWNER	8–39
	GET SIZE HINTS	8-41
	GET TRANSIENT FOR HINT	8-43
	GET WINDOW PROPERTY	8-45
	GET WM HINTS	8–50
	GET ZOOM HINTS	8–52
	INTERN ATOM	8–54
	LIST PROPERTIES	8–56
	ROTATE WINDOW PROPERTIES	8–58
	SAVE CONTEXT	860
	SET CLASS HINT	8–62
	SET COMMAND	8–64
	SET ICON NAME	8-66
	SET ICON SIZES	868
	SET NORMAL HINTS	8–70
	SET SELECTION OWNER	8–72
	SET SIZE HINTS	8–74
	SET STANDARD PROPERTIES	8–76
	SET TRANSIENT FOR HINT	8–79
	SET WM HINTS	8-81
	SET ZOOM HINTS	8-83
	STORE NAME	885
	UNIQUE CONTEXT	8–87

CHAPTER 9	REGION ROUTINES		9–1
9.1	RECTANGLE DATA STRUCTURE		9–2
9.2	REGION ROUTINES		9–3
	CLIP BOX	94	
	CREATE REGION	9–5	
	DESTROY REGION	9–6	
	EMPTY REGION	9–7	
	EQUAL REGION	98	
	INTERSECT REGION	99	
	OFFSET REGION	9–11	
	POINT IN REGION	9–12	
	POLYGON REGION	9–14	
	RECT IN REGION	9–17	
	SET REGION	9–19	
	SHRINK REGION	9–20	
	SUBTRACT REGION	9–22	
	UNION RECT WITH REGION	9–24	
	UNION REGION	9 –26	
	XOR REGION	9–28	
CHAPTER 10	WINDOW AND SESSION MANAGER ROUTINES	5	10–1
10.1	NETWORK DATA STRUCTURE		10–5
10.2	KEYBOARD CONTROL DATA STRUCTURE	·····	10–6
10.2.1	Keyboard Control Value Mask		108
10.3	KEYBOARD STATE DATA STRUCTURE	<u></u>	10–10
10.4	COMPOSE DATA STRUCTURE		10–12

10.6	WINDOW AND SESSION MANAGER ROUTINES		10–13
	ACTIVATE SCREEN SAVER	10–14	
	ADD HOST	10–15	
	ADD HOSTS	10–17	
	ADD TO SAVE SET	10–19	
	ALLOW EVENTS	10–21	
	AUTO REPEAT OFF	10–25	
	AUTO REPEAT ON	10–26	
	BELL	10–27	
	CHANGE ACTIVE POINTER GRAB	10–29	
	CHANGE KEYBOARD CONTROL	10–32	
	CHANGE KEYBOARD MAPPING	10–34	
	CHANGE POINTER CONTROL	10–37	
	CHANGE SAVE SET	10–39	
	DELETE MODIFIERMAP ENTRY	10-41	
	DISABLE ACCESS CONTROL	10–43	
	ENABLE ACCESS CONTROL	10–45	
	FORCE SCREEN SAVER	10–47	
	FREE MODIFIERMAP	10–49	
	GEOMETRY	10–50	
	GET DEFAULT	10–54	
	GET INPUT FOCUS	10–56	
	GET KEYBOARD CONTROL	10–58	
	GET KEYBOARD MAPPING	10–59	
	GET MODIFIER MAPPING	10–62	
	GET POINTER CONTROL	10–64	
	GET POINTER MAPPING	10–66	
	GET SCREEN SAVER	10–68	
	GRAB BUTTON	10–71	
	GRAB KEY	10–77	
	GRAB KEYBOARD	10–81	
	GRAB POINTER	1084	
	GRAB SERVER	10–89	
	INSERT MODIFIERMAP ENTRY	10–90	
	INSTALL COLORMAP	10–93	
	KEYCODE TO KEYSYM	10–95	
	KEYSYM TO KEYCODE	10–96	
	KEYSYM TO STRING	10–97	
	KILL CLIENT	10–98	
	LIST HOSTS	10–100	
	LIST INSTALLED COLORMAPS	10–102	
	LOOKUP KEYSYM	10–104	

LOOKUP STRING	10–105
NEW MODIFIER MAP	10–107
PARSE COLOR	10–108
PARSE GEOMETRY	10–112
QUERY KEYMAP	10–115
REBIND KEYSYM	10–116
REFRESH KEYBOARD MAPPING	10–118
REMOVE FROM SAVE SET	10–119
REMOVE HOST	10–121
REMOVE HOSTS	10–123
REPARENT WINDOW	10–125
RESET SCREEN SAVER	10–128
SET ACCESS CONTROL	10–129
SET CLOSE DOWN MODE	10–131
SET INPUT FOCUS	10–133
SET MODIFIER MAPPING	10–136
SET POINTER MAPPING	10–138
SET SCREEN SAVER	10–140
STRING TO KEYSYM	10–143
UNGRAB BUTTON	10–144
UNGRAB KEY	10–146
UNGRAB KEYBOARD	10–148
UNGRAB POINTER	10–149
UNGRAB SERVER	10–150
UNINSTALL COLORMAP	10–151
WARP POINTER	10–153

CHAPTER 11 PIXMAP AND BITMAP ROUTINES

11.1	PIXMAP AND BITMAP ROUTINES		11–1
	CREATE BITMAP FROM DATA	11–2	
	CREATE PIXMAP	11–4	
	CREATE PIXMAP FROM BITMAP DATA	11–6	
	FREE PIXMAP	11–8	
	READ BITMAP FILE	11–9	
	WRITE BITMAP FILE	11–12	

CHAPTER 12	COLOR ROUTINES		12–1
12.1	STANDARD COLOR MAP DATA STRUCTURE		12–2
12.2	COLOR DEFINITION DATA STRUCTURE		12–5
12.3	COLOR ROUTINES		12–7
	ALLOC COLOR	12–8	
	ALLOC COLOR CELLS	12–10	
	ALLOC COLOR PLANES	12–13	
	ALLOC NAMED COLOR	12–17	
	COPY COLORMAP AND FREE	12–20	
	CREATE COLORMAP	12–22	
	FREE COLORMAP	12-25	
	FREE COLORS	12–27	
	GET STANDARD COLORMAP	12–29	
	GET VISUAL INFO	12-32	
	LOOKUP COLOR	12–35	
	MATCH VISUAL INFO	12–38	
	QUERY COLOR	12-40	
	QUERY COLORS	12-42	
	SET STANDARD COLORMAP	12-44	
	SET WINDOW COLORMAP	12-46	
	STORE COLOR	12-48	
	STORE COLORS	12–50	
	STORE NAMED COLOR	12–52	
CHAPTER 13	FONT ROUTINES		13–1
13.1	FONT DATA STRUCTURE		13–2
13.2	CHARACTER DATA STRUCTURE		13–6
13.3	FONT PROPERTY DATA STRUCTURE		13–8

13.4	FONT ROUTINES		13–9
	FREE FONT	13–10	
	FREE FONT INFO	13–11	
	FREE FONT NAMES	13–12	
	FREE FONT PATH	13–13	
	GET CHAR STRUCT	13–14	
	GET FONT PATH	13–15	
	GET FONT PROPERTY	13–17	
	LIST FONT	13–19	
	LIST FONT WITH INFO	13–21	
	LIST FONTS	13–23	
	LIST FONTS WITH INFO	13–25	
	LOAD FONT	13–27	
	LOAD QUERY FONT	13–29	
	QUERY FONT	13–31	
	SET FONT PATH	13–33	
	UNLOAD FONT	13–35	
	CURSOR ROUTINES		14–1
14.1	CURSOR ROUTINES		14–1 14–1
	CURSOR ROUTINES CREATE FONT CURSOR	14–2	
	CURSOR ROUTINES CREATE FONT CURSOR CREATE GLYPH CURSOR	144	
	CURSOR ROUTINES CREATE FONT CURSOR CREATE GLYPH CURSOR CREATE PIXMAP CURSOR	14–4 14–7	
	CURSOR ROUTINES CREATE FONT CURSOR CREATE GLYPH CURSOR CREATE PIXMAP CURSOR DEFINE CURSOR	14–4 14–7 14–10	
	CURSOR ROUTINES CREATE FONT CURSOR CREATE GLYPH CURSOR CREATE PIXMAP CURSOR DEFINE CURSOR FREE CURSOR	14–4 14–7 14–10 14–12	
	CURSOR ROUTINES CREATE FONT CURSOR CREATE GLYPH CURSOR CREATE PIXMAP CURSOR DEFINE CURSOR FREE CURSOR QUERY BEST CURSOR	14-4 14-7 14-10 14-12 14-13	
	CURSOR ROUTINES CREATE FONT CURSOR CREATE GLYPH CURSOR CREATE PIXMAP CURSOR DEFINE CURSOR FREE CURSOR QUERY BEST CURSOR RECOLOR CURSOR	14-4 14-7 14-10 14-12 14-13 14-15	
	CURSOR ROUTINES CREATE FONT CURSOR CREATE GLYPH CURSOR CREATE PIXMAP CURSOR DEFINE CURSOR FREE CURSOR QUERY BEST CURSOR	14-4 14-7 14-10 14-12 14-13	
14.1	CURSOR ROUTINES CREATE FONT CURSOR CREATE GLYPH CURSOR CREATE PIXMAP CURSOR DEFINE CURSOR FREE CURSOR QUERY BEST CURSOR RECOLOR CURSOR UNDEFINE CURSOR	14-4 14-7 14-10 14-12 14-13 14-15	14–1
14.1	CURSOR ROUTINES CREATE FONT CURSOR CREATE GLYPH CURSOR CREATE PIXMAP CURSOR DEFINE CURSOR FREE CURSOR QUERY BEST CURSOR RECOLOR CURSOR	14-4 14-7 14-10 14-12 14-13 14-15	
14.1	CURSOR ROUTINES CREATE FONT CURSOR CREATE GLYPH CURSOR CREATE PIXMAP CURSOR DEFINE CURSOR FREE CURSOR QUERY BEST CURSOR RECOLOR CURSOR UNDEFINE CURSOR	14-4 14-7 14-10 14-12 14-13 14-15	14–1

15.3	QUARKS		15–4
15.4	THE RESOURCE MANAGER VALUE DATA STRUC	CTURE	15–5
15.5	RESOURCE MANAGER ROUTINES		15–6
	PERMALLOC	15–7	
	RM GET FILE DATABASE	15–8	
	RM GET RESOURCE	15–9	
	RM GET STRING DATABASE	15–11	
	RM INITIALIZE	15–12	
	RM MERGE DATABASES	15–13	
	RM PARSE COMMAND	15–14	
	RM PUT FILE DATABASE	15–16	
	RM PUT LINE RESOURCE	15–17	
	RM PUT RESOURCE	15–18	
	RM PUT STRING RESOURCE	15–20	
	RM Q GET RESOURCE	15–21	
	RM Q GET SEARCH LIST	15–23	
	RM Q GET SEARCH RESOURCE	15–25	
	RM Q PUT RESOURCE	15–27	
	RM Q PUT STRING RESOURCE	15–29	
	RM QUARK TO STRING	15–31	
	RM STRING TO BIND QUARK LIST	15–32	
	RM STRING TO QUARK	15–33	
	RM STRING TO QUARK LIST	15–34	
	RM UNIQUE QUARK	15–35	

INDEX

FIGURES		
3–1	Set Window Attributes Data Structure (VAX Binding)	3–3
3–2	Set Window Attributes Data Structure (MIT C Binding)	3–6
3–3	Window Changes Data Structure (VAX Binding)	38
3–4	Window Changes Data Structure (MIT C Binding)	3–9
3–5	Window Attributes Data Structure (VAX Binding)	3–9
3–6	Window Attributes Data Structure (MIT C Binding)	3–13
4–1	Event Data Structure (VAX Binding)	4–3
4–2	Event Data Structure (MIT C Binding)	4-4

4–3	Time Coordinate Data Structure (VAX Binding)	46
44	Time Coordinate Data Structure (MIT C Binding)	4–7
45	Error Event Data Structure (VAX Binding)	_ 4–10
4–6	Error Event Data Structure (MIT C Binding)	4–10
5–1	GC Values Data Structure (VAX Binding)	5–3
5–2	Line Styles	510
5–3	Cap Styles	_ 5–11
54	Join Styles	512
5–5	Fill Rules	_ 513
5–6	Arc Fill Options	513
57	GC Values Data Structure (MIT C Binding)	5–15
5–8	Arc Fill Options	_ 5-44
5 –9	Dash Offset and Dash List	_ 5–55
5–10	Odd Dash List	5–56
511	Fill Rules	_ 559
5–12	Line Styles	571
5–13	Cap Styles	572
5–14	Join Styles	5–73
6–1	Point Data Structure (VAX Binding)	62
6–2	Point Data Structure (MIT C Binding)	
6–3	Segment Data Structure (VAX Binding)	_ 6–3
64	Segment Data Structure (MIT C Binding)	64
6–5	Rectangle Data Structure (VAX Binding)	
6–6	Rectangle Data Structure (MIT C Binding)	6–5
6–7	Arc Data Structure (VAX Binding)	6–5
6–8	Arc Data Structure (MIT C Binding)	_ 6–6
6 9	Image Data Structure (VAX Binding)	6_7
6–10	Image Data Structure (MIT C BInding)	_ 6–9
6–11	Rectangular Area Cleared	_ 6-14
6–12	Specifying an Arc	6–32
6–13	Lines Drawn in Different Line Modes	6-43
6–14	Points Drawn in Different Coordinate Modes	6–49
6–15	Outline of a Rectangle	_ 6–53
6–16	Polygon Shapes Drawn in Different Coordinate Modes	6–70
7–1	Text Item Data Structure (VAX Binding)	_ 7–2
7–2	Text Item Data Structure (MIT C Binding)	_ 7–3
7–3	Text Item 16 Data Structure (VAX Binding)	73
7–4	Text Item 16 Data Structure (MIT C Binding)	7_4
81	Size Hints Data Structure (VAX Binding)	83
8-2	Size Hints Data Structure (MIT C Binding)	8–5

8–3	Icon Size Data Structure (VAX Binding)	87
8-4	Icon Size Data Structure (MIT C Binding)	88
8–5	WM Hints Data Structure (VAX Binding)	88
8–6	WM Hints Data Structure (MIT C Binding)	8–10
9–1	Rectangle Data Structure (VAX Binding)	9–2
9–2	Rectangle Data Structure (MIT C Binding)	9–3
9–3	Region Intersection	9–10
9–4	Point Data Structure (VAX Binding)	9–15
9–5	Point Data Structure (MIT C Binding)	9–16
9–6	Shrinking a Region	9–21
9 –7	Subtracting a Region	9–23
9–8	Union of a Source Region and a Rectangle	9–25
9–9	Union of Two Regions	9 –27
9–10	Exclusive OR Operation	9–29
10–1	Network Data Structure (VAX Binding)	10–5
10–2	Network Data Structure (MIT C Binding)	10–5
10–3	Keyboard Control Data Structure (VAX Binding)	10–6
104	Keyboard Control Data Structure (MIT C Binding)	10–7
10–5	Keyboard State Data Structure (VAX Binding)	10–10
10–6	Keyboard State Data Structure (MIT C Binding)	10–11
10–7	Compose Data Structure (VAX Binding)	10–12
10–8	Compose Data Structure (MIT C Binding)	10–12
10–9	Modifier Key Map Data Structure (VAX Binding)	10–13
10–10	Modifier Key Map Data Structure (MIT C Binding)	10–13
10–11	Color Definition Data Structure (VAX Binding)	10–110
10–12	Color Definition Data Structure (MIT C Binding)	10–111
12–1	Standard Color Map Data Structure (VAX Binding)	12–3
12–2	Standard Color Map Data Structure (MIT C Binding)	12–4
12–3	Color Definition Data Structure (VAX Binding)	12–6
124	Color Definition Data Structure (MIT C Binding)	12–7
13–1	Font Data Structure (VAX Binding)	13–2
13–2	Font Data Structure (MIT C binding)	13–5
13–3	Character Data Structure (VAX Binding)	13–7
13–4	Character Data Structure (MIT C Binding)	13–8
13–5	Font Property Data Structure (VAX Binding)	13–9
13–6	Font Property Data Structure (MIT C Binding)	13– 9
15–1	Resource Manager Value Data Structure (VAX Binding)	15–5
15–2	Resource Manager Value Data Structure (MIT C Binding)	15–6

TABLES		
1–1	General Rules of Syntax	1–4
1–2	VAX Usage Entries	1–5
1–3	Access Entries	1–7
1–4	Mechanism Entries	1–8
1–5	Protocol and Utility Routines	1–10
2–1	Display Routines	2–1
3–1	Window Routines	3–1
3–2	Members of the Set Window Attributes Data Structure (VAX Binding)	3–3
3–3	Default Values of the Set Window Attributes Structure	3–5
3–4	Members of the Set Window Attributes Structure (MIT C Binding)	3–6
3–5	Members of the Window Changes Data Structure (VAX Binding)	3–8
3–6	Members of the Window Changes Data Structure (MIT C Binding)	3–9
3–7	Members of the Window Attributes Data Structure (VAX Binding)	3–10
3–8	Members of the Window Attributes Data Structure (MIT C Binding)	3–13
3–9	CHANGE WINDOW ATTRIBUTES Flags	3–16
3–10	Change Mask Bits	3–25
4–1	Event Routines	4–1
4–2	Event Mask Elements	4–5
4–3	Members of the Time Coordinate Data Structure (VAX Binding)	4–7
44	Members of the Time Coordinate Data Structure (MIT C Binding)	4–7
4–5	Xlib Error Codes	4–8
4–6	Members of the Error Event Data Structure (VAX Binding)	4–10
4–7	Members of the Error Event Data Structure (MIT C Binding)	4–11
5–1	Graphics Context Routines	5–1
5–2	Members of the GC Values Data Structure (VAX Binding)	5–4
5–3	Default Values for the GC Values Data Structure	5–14
5-4	Members of the GC Values Data Structure (MIT C Binding) $_$	5–15
5–5	Default Values for the GC Values Data Structure	5–21
5–6	GC Mask Bits	5–22
5–7	Graphics Context Codes for Function Member	5–67

5–8	Graphics Context Codes for Function Member	5–78
6–1	Graphics Routines	6–1
6–2	Members of the Point Data Structure (VAX Binding)	6–3
6–3	Members of the Point Data Structure (MIT C Binding)	6–3
6–4	Members of the Rectangle Data Structure (VAX Binding)	6–4
6–5	Members of the Rectangle Data Structure (MIT C Binding)	65
66	Members of the Arc Data Structure (VAX Binding)	6–5
6–7	Members of the Arc Data Structure (MIT C Binding)	6–6
6–8	Members of the Image Data Structure (VAX Binding)	68
6–9	Members of the Image Data Structure (MIT C Binding)	6–9
7–1	Text Routines	7–1
7–2	Members of the Text Item Data Structure (VAX Binding)	7–2
7–3	Members of the Text Item Data Structure (MIT C Binding)	7–3
7–4	Members of the Text Item 16 Data Structure (VAX Binding)	7–3
7–5	Members of the Text Item 16 Data Structure (MIT C Binding)	7-4
8–1	Property Routines	8–1
8–2	Members of the Size Hints Data Structure (VAX Binding)	8-4
8–3	Members of the Size Hints Data Structure (MIT C Binding)	85
84	Members of the Icon Size Data Structure (VAX Binding)	8–7
8–5	Members of the Icon Size Data Structure (MIT C Binding)	8-8
8–6	Members of the WM Hints Data Structure (VAX Binding)	8–9
8–7	Members of the WM Hints Data Structure (MIT C Binding)	8–10
9–1	Region Routines	9–1
9–2	Members of the Rectangle Data Structure (VAX Binding)	9–3
9–3	Members of the Rectangle Data Structure (MIT C Binding)	9–3
94	Fill Rule Constants	9–15
9 –5	Members of the Point Data Structure (VAX Binding)	9–16
96	Members of the Point Data Structure (MIT C Binding)	9–16
10–1	Window and Session Manager Routines	10–1
10–2	Members of the Network Data Structure (VAX Binding)	10–5
10–3	Members of the Network Data Structure (MIT C Binding)	10–6
104	Members of the Keyboard Control Data Structure (VAX Binding)	10–7
10–5	Members of the Keyboard Control Data Structure (MIT C Binding)	10–7
10–6	Keyboard Control Value Mask	108
10–7	Members of the Keyboard State Data Structure (VAX Binding)	10–10
108	Members of the Keyboard State Data Structure (MIT C Binding)	10–11
10–9	Members of the Compose Data Structure (VAX Binding)	10–12

10–10	Members of the Compose Data Structure (MIT C Binding)	10–12
10–11	Members of the Modifier Key Map Data Structure (VAX Binding)	10–13
10–12	Members of the Modifier Key Map Data Structure (MIT C	10.10
10.10	Binding)	10-13
10-13	Event Mask Description	10-30
10-14	Parse Mask Bits	10-51
10–15	Event Mask Description	10-73
10-16	Event Mask Description	10-85
10–17	Adding a Key Code to a Zero Value	10-92
10–18	Adding a Key Code to a Nonzero Value	10–92
10–19	Members of the Color Definition Data Structure (VAX Binding)	10–110
10–20	Members of the Color Definition Data Structure (MIT C Binding)	10–111
10–21	Parse Mask Bits	10–113
11–1	Pixmap and Bitmap Routines	11–1
12–1	Color Routines	12–1
12–2	Members of the Standard Color Map Data Structure (VAX Binding)	12–3
12–3	Members of the Standard Color Map Data Structure (MIT C Binding)	12–4
12–4	Members of the Color Definition Data Structure (VAX Binding)	12–6
12–5	Members of the Color Definition Data Structure (MIT C Binding)	12-7
12–6	Visual Information Mask Bits	12-33
13–1	Window and Session Font Routines	13–1
13–2	Members of the Font Data Structure (VAX Binding)	13–3
13–3	Members of the Font Data Structure (MIT C Binding)	13–5
13-4	Members of the Character Data Structure (VAX Binding)	13–7
13–5	Members of the Character Data Structure (MIT C Binding)	138
136	Members of the Font Property Data Structure (VAX Binding)	13–9
13–7	Members of the Font Property Data Structure (MIT C Binding)	13–9
14–1	Window and Session Cursor Routines	14-1
15–1	Resource Manager Routines	15–1
15-2	Members of the Resource Manager Value Data Structure (VAX	101
	Binding)	15–5
15–3	Members of the Resource Manager Value Data Structure (MIT C Binding)	15–6

,

Preface

Intended Audience

This document is for experienced programmers who will be creating applications with VMS DECwindows. This document assumes a knowledge of VAX calling standards and of the C programming language.

Document Structure

This document is composed of an Introduction chapter and fourteen Reference chapters.

The Introduction chapter provides information on the documentation format for the VMS DECwindows graphics programming routines.

The Reference chapters provide the following information on each programming routine:

- How to call the routine according to the VMS calling standard for any VAX supported language.
- How to call the routine according to the MIT C programming standards.
- A description of each argument in the routine.
- A description of how the routine functions.
- A list of values returned by the routine.

This document is in two parts. Part I contains the Introduction chapter and the Reference chapters for the following sets of routines:

- Display routines
- Window routines
- Event routines
- Graphics context routines
- Graphics routines
- Text routines

Part II contains the Reference chapters for the following sets of routines:

- Property routines
- Region routines
- Window and session manager routines
- Pixmap and bitmap routines

Preface

- Color routines
- Font routines
- Cursor routines
- Resource manager routines

Associated Documents

Readers may find the following documents useful when programming with DECwindows Xlib routines:

- VMS DECwindows Xlib Programming Volume—Describes how to program DECwindows routines using the VAX and MIT C bindings
- VMS DECwindows Guide to Application Programming—As well as offering a guide to programming the DECwindows toolkit, this manual provides an overview of programming in the DECwindows environment
- XUI Style Guide—Describes the standard DECwindows user interface

Conventions

The following conventions are used in this manual:

mouse	The term <i>mouse</i> is used to refer to any pointing device, such as a mouse, a puck, or a stylus.
	In examples, a horizontal ellipsis indicates one of the following possibilities:
	 Additional optional arguments in a statement have been omitted.
	 The preceding item or items can be repeated one or more times.
	 Additional parameters, values, or other information can be entered.
	A vertical ellipsis indicates the omission of items from a code example or command format; the items are omitted because they are not important to the topic being discussed.
()	In format descriptions, parentheses indicate that, if you choose more than one option, you must enclose the choices in parentheses.
[]	In format descriptions, brackets indicate that whateve is enclosed is optional; you can select none, one, or all of the choices.
8	In format descriptions, braces surround a required choice of options; you must choose one of the option listed.

boldface text	Boldface text represents the introduction of a new term or the name of an argument, an attribute, or a reason.
UPPERCASE TEXT	Uppercase letters indicate the name of a routine, the name of a file, the name of a file protection code, or the abbreviation for a system privilege.
numbers	Unless otherwise noted, all numbers in the text are assumed to be decimal. Nondecimal radixes—binary, octal, or hexadecimal—are explicitly indicated.

.

Introduction to the DECwindows Xlib Routines

The VMS DECwindows Xlib programming library routines provide the programming interface to the X Window System, Version 11. Many of these routines provide input directly to or receive output directly from the X server and are therefore the lowest level of programming interface. Other sets of VMS DECwindows tools are built on top of these routines to provide higher levels of programming interface.

The VMS DECwindows Xlib library (hereafter referred to as Xlib) is a subset of the MIT X Window System Release 2 Xlib with several additions.

Xlib provides a complete implementation of the Xlib C Language X Interface (Release 2) with the exception of the X Window System, Version 10 compatibility routines and the X extension routines. The following routines and macros are *not* provided in Xlib:

X Version 10 compatibility routines:

XCreateAssocTable XDeleteAssoc XDestroyAssocTable XDraw XDrawFilled XLookUpAssoc XMakeAssocTable

X Version 11 extension routines/macros:

Data GetReq GetRegExtra GetResReg GetEmptyReq LockDisplay **PackData** SyncHandle UnlockDisplay XAddToExtensionList XAllocID Xcalloc **XESetCloseDisplay** XESetCreateFont XESetCreateGC XESetCopyGC XESetError XESetErrorString **XESetEventToWire** XESetFlushGC **XESetFreeGC XESetFreeFont**

Introduction to the DECwindows Xlib Routines

XESetWireToEvent XFindOnExtensionList XFlushGC Xfree XFreeExtensionList XInitExtension XListExtensions Xmalloc XQueryExtension _XAllocScratch _XFlushGCCache _XRead _XReply _XSend

Xlib provides several additions to the MIT Xlib, including support for asynchronous programming and entry points that conform to the VAX Procedure Calling Standard. You can perform Xlib calls at Asynchronous System Trap (AST) level, and these can be mixed with other calls at non-AST level. Xlib also extends the LOOKUP STRING routine to support DIGITAL international keyboards and the ISO Latin 1 character set.

The routines are organized according to function. Within each functional group, they are organized alphabetically. The categories of Xlib routines are as follows:

- Display routines connect and disconnect the server, send and retrieve data to and from the server, and obtain default information about the display with which you are working.
- Window routines create, map, move, change, and destroy windows. This category also includes routines that obtain information about a window.
- Event and error handling routines select and check input/output events and handle error conditions.
- Graphics context routines create, change, and delete graphics context structures and attributes.
- Graphics routines draw, fill, and erase points, lines, polygons, and arcs. This category also includes routines that handle complex images.
- Text routines manipulate text in a window.
- Property routines create, use, and destroy window properties. This category also includes context routines.
- Region routines create, use, and destroy regions within a window.
- Window and session management routines, which are special purpose routines normally only used by the window manager and session manager.
- Pixmap and bitmap routines create and free pixmaps and bitmaps.
- Color routines manipulate color maps and allocate, define, and use colors. This category also includes visual information routines.

- Font routines specify, load, and free fonts.
- Cursor routines create, use, and delete cursors.
- Resource manager routines store, retrieve, and search for resources.

For each functional group of routines, an overview section at the beginning of each chapter describes the routines in general. The overview section also includes descriptions of each predefined data structure used within that functional group.

Most routines can be formatted and called according to the following bindings:

- VAX binding—Where the routine follows the VAX Procedure Calling Standard
- C binding—Where the routine follows the MIT C language binding

Xlib can be used by programs written in any language that follows the VAX Procedure Calling Standard. Xlib library definition files are provided for the following 8 languages and may be found in SYS\$LIBRARY:

- VAX Ada
- VAX BASIC
- VAX BLISS
- VAX C
- VAX FORTRAN
- VAX MACRO
- VAX Pascal
- VAX PL/I

Xlib programs that desire to retain binary compatibility with future releases of DECwindows should not be coded to use the MIT C language macros. Instead they should use the corresponding routine calls. No commitment is made to retain binary compatibility for programs that use the macro interface.

Xlib should not be used by VAX C language programs that have been compiled with the /G_FLOAT qualifier. Xlib has been compiled with the default /D_FLOAT qualifier and should not be intermixed with VAX C /G_FLOAT modules.

If your program is going to use other portions of code written in another VAX language, use the VAX binding to ensure that the VAX Procedure Calling Standard is met. If the programming language you are using cannot easily support the style used in many of the MIT C binding routines (such as parameters passed by value and structure types used), you might want to use the VAX binding. If the programming language you are using easily accommodates the MIT C language binding (for example, C and perhaps VAX BLISS), use the MIT C binding.

Introduction to the DECwindows Xlib Routines

1.1 Routine Documentation Format

1.1 Routine Documentation Format

Each Xlib routine is documented for both bindings using a standard template. This section describes each category in this template, the information that is presented under each category, and the format used to present the information.

The following subsections describe each part in the documentation format.

1.1.1 Routine Name

The generic name of the routine that is used to refer to the routine for both the VAX or C bindings.

1.1.2 Overview

A statement describing what the routine does. The overview is relevant to both the VAX and C bindings.

1.1.3 VAX Format

The VAX routine call format. The format syntax is summarized in Table 1-1.

Element	Syntax Rule
Routine entry point name	The name is shown in all capital letters with the prefix X. The routine entry point name is required.
Equals sign	For specific return values, the equals sign is required.
Parentheses	Open and close parentheses surround the argument list in a routine call. They are required.
Argument names	Argument names, including names of return arguments, are always shown in lowercase characters. All arguments not enclosed by brackets ([]) are required. They must be listed in the same order in your program as they appear in the format.
Spaces	One or more spaces are shown between the entry point name and the first argument, and between each argument. They are not required.
Brackets	Brackets ([]) surround optional arguments. Commas that appear inside brackets are optional and appear only when the optional argument appears. The brackets are not required.
Commas	Commas must appear between required arguments. When commas appear inside brackets ([]), they appear only when the optional argument appears.

Table 1–1 General Rules of Syntax

The VAX format is followed by a table that lists information about each argument listed in the format. Arguments are described in the order they

Introduction to the DECwindows Xlib Routines 1.1 Routine Documentation Format

appear in the format. The table lists the argument name, usage, data type, access, and mechanism for each argument.

The following information is provided for each argument:

Usage

The Usage column specifies the general VAX binding argument type. For example, if the argument is a resource identifier, the Usage field is "identifier." This field provides additional information about the argument that is helpful when declaring the argument within a program. Refer to Table 1-2 for a list of usage entries used in Xlib routines.

Entry	Description
address	Unsigned longword containing the virtual address of data or code, but not of a procedure entry mask (which is a procedure entry).
array	An array with the specific description of its elements provided in the argument description.
Boolean	Unsigned longword with the predefined values of 1 for true and 0 for false.
byte	A signed byte integer.
uns byte	An unsigned byte integer.
char string	String of 0 to 65,535 8-bit characters.
cond value	Unsigned longword specifying that a predefined condition value will be returned in R0.
identifier	A value used to refer to a resource. It is originally returned by the system. In the VAX binding, an identifier is a <i>longword</i> <i>integer (unsigned)</i> .
longword	A signed longword integer
uns longword	An unsigned longword integer
mask longword	An unsigned longword interpreted as a bit mask.
procedure	Entry mask to a procedure.
record	A data structure with the specific description of the structure provided in the argument description.
word	A signed word integer
uns word	An unsigned word integer

Table 1–2 VAX Usage Entries

Data Type

The data type column specifies the standard VAX data type of the argument. For example, if the argument is a resource identifier, the data type is "longword (unsigned)." If the argument has a predefined value, it is provided in the description of the argument. The following are the VAX data type entries used in the Xlib routines:

- byte
- character string

Introduction to the DECwindows Xlib Routines

1.1 Routine Documentation Format

- longword
- longword (unsigned), notated as uns longword
- vector longword
- word (signed)
- word (unsigned), notated as uns word
- The name of a VAX data structure. The following are the valid VAX data structure names that can appear in this column:

x\$any_event x\$arc x\$button_event x\$char 2b x\$char_struct x\$circ_request_event x\$circulate_event x\$class_hint x\$clie_message_event x\$color x\$colormap_event x\$compose_status x\$conf_request_event x\$configure_event x\$creat_window_event x\$crossing event x\$depth x\$destr_window_event x\$display x\$error event x\$event x\$expose_event x\$ext_codes x\$ext_data x\$focus_change_event x\$font_prop x\$font_struct x\$frame x\$gc_struct x\$gc_values x\$graph_expose_event x\$gravity_event x\$host_address x\$icon size x\$image x\$key_event x\$keyboard_control x\$keyboard_state x\$keymap_event x\$map_event x\$map_request_event x\$mapping_event x\$modifier_keymap

Introduction to the DECwindows Xlib Routines 1.1 Routine Documentation Format

x\$motion event x\$no_expose_event x\$point x\$property_event x\$rectangle x\$reparent_event x\$resource_req x\$resz_request_event x\$rm_value x\$screen x\$screen_format x\$segment x\$sel_request_event x\$select_clear_event x\$selection_event x\$set_win_attributes x\$size_hints x\$standard_colormap x\$text_item x\$text_item_16 x\$time_coord x\$unmap_event x\$visibility_event x\$visual x\$visual info x\$window_attributes x\$window_changes x\$wm_hints

Access

The access column specifies the way in which the called routine accesses the argument. For example, when the argument is passed as input, the access is "read only" for both bindings and when the argument is returned by the routine, the access is "write only" for both bindings. Refer to Table 1–3 for a list of access entries used in the Xlib routines.

Table 1–3 Access Entries

Entry	Description
read	Input data needed by the routine to perform its operation must be readable. When an argument specifies input data, the access entry is readable. The routine cannot write data back to this argument.
write	Output data returned by the routine to a specific location. When an argument specifies output data, the access entry is writable. The routine does not read the contents of the location either before or after it writes into the location.

(continued on next page)

Introduction to the DECwindows Xlib Routines 1.1 Routine Documentation Format

Table 1–3 (Cont.) Access Entries

Entry	Description
read/write or modify	The routine reads the input data, which it uses in its operation, and then overwrites the input data with the results (the output data) of the operation. Thus, when the routine completes execution, the input data specified by the argument is lost.

Mechanism

The mechanism column specifies the passing mechanism used by the called routine. For example, when the argument is the value itself, the mechanism is "by value" and when the argument is a pointer to the value, the mechanism is "by reference." Refer to Table 1–4 for a complete list of mechanism entries used in the Xlib routines.

Table 1–4 Mechanism Entries

Entry	Description
value	The argument contains the actual data to be used by the routine. Note that because an argument is only one longword in length, only data that can be represented in one longword can be passed by value.
reference	The argument contains the address of the data to be used by the routine. The argument is a pointer to the actual data.
descriptor	The argument contains the address of a descriptor. A descriptor consists of two or more longwords (depending on the type of descriptor used), which describe the location, length, and the VAX standard data type of the data to be used by the called routine. The argument is a pointer to a descriptor that itself is a pointer to the actual data.

1.1.4 MIT C Format

The section contains the MIT C routine call format. The MIT C format follows the same conventions listed in Table 1–1, with the exception of the routine entry point name. In MIT C, the name is shown in initial capitals with the prefix X. The format is followed by the MIT C declarations for each argument.

1.1.5 Returns

Most routines return a value. This section describes what the returned value specifies. In the VAX binding, the first item in the argument table describes how to declare the return value. In the MIT C binding, the declaration for the return value is the first item in the declaration list. If a routine does not have a return value, this section is omitted.

Introduction to the DECwindows Xlib Routines 1.1 Routine Documentation Format

1.1.6 Argument Information

Detailed descriptions of each argument follow the Returns section. These descriptions cover what the arguments specify and any predefined values.

1.1.7 Description

This section describes how to use the routine. Generally, the topics covered can include what the routine is used for, how it is processed, other routines to use before or after it, other routines to use to accomplish similar tasks, and any other useful routine-specific information. For a more tutorial description of how to use the Xlib routines, see VMS DECwindows Xlib Programming Volume.

1.1.8 X Errors

This section lists the X errors that the routine can return. An X error event is generated by the server when it detects erroneous or inconsistent information in a client request. Error events contain an error code that tells the client what problem the server has with the request; for instance, X\$C_BAD_VALUE or BadValue would indicate a problem with the value of some setting in the request. The X errors section contains a table that lists the VAX and MIT C names for the error and a description of the error.

The X error description sections for utility routines list only the first-level errors that the routines can generate. The utility routines may indirectly generate additional errors if they call protocol requests that fail.

1.2 Data Structures

Predefined data structures are provided for complex data structures used by Xlib routines. The data structures are presented in the overview section for each functional group of routines. They are presented in two formats:

- VAX binding format—The data structure in a generic VAX language. The generic language provides the VAX binding names for the data structure and individual fields within the data structure. It also provides the basic VAX data type for each field. The data type used for a specific language must be subsequently derived. For information on how to derive the data type for each supported VAX language, see the *Introduction to VMS System Routines* in the VMS documentation set.
- MIT C binding format—The data structure in the MIT C programming language.

For consistency, this manual refers to fields in data structures as *members*.

Introduction to the DECwindows Xlib Routines

1.3 Protocol Request and Utility Routines

1.3 Protocol Request and Utility Routines

Although many Xlib routines make protocol requests directly, some do not. Xlib routines that do make protocol requests directly are called the *protocol* routines; those that do not are called the *utility* routines. The utility routines make certain programming tasks easier.

For example, you can create clip areas using two routines: SET CLIP RECTANGLES or SET REGION. SET CLIP RECTANGLES is a protocol routine because it calls the SetClipRectangles protocol request directly. SET REGION is a utility routine because it calls the Xlib routine SET CLIP RECTANGLES, which then calls the SetClipRectangles protocol request.

Table 1–5 lists each Xlib routine. If the routine makes a direct protocol request, the name of the protocol request is listed. If it is a utility routine, the term "Utility" appears. Only the Xlib routines are documented in this reference manual, not the protocol requests.

Xlib Routine	Protocol Request or Utility Routine
ACTIVATE SCREEN SAVER	ForceScreenSaver
ADD HOST	ChangeHosts
ADD HOSTS	ChangeHosts
ADD PIXEL	Utility
ADD TO SAVE SET	ChangeSaveSet
ALLOC COLOR	AllocColor
ALLOC COLOR CELLS	AllocColorCells
ALLOC COLOR PLANES	AllocColorPlanes
ALLOC NAMED COLOR	AllocNamedColor
ALLOW EVENTS	AllowEvents
ALL PLANES	Utility
AUTO REPEAT OFF	ChangeKeyboardControl
AUTO REPEAT ON	ChangeKeyboardControl
BELL	Bell
BITMAP BIT ORDER	Utility
BITMAP PAD	Utility
BITMAP UNIT	Utility
BLACK PIXEL	Utility
BLACK PIXEL OF SCREEN	Utility
CELLS OF SCREEN	Utility
CHANGE ACTIVE POINTER GRAB	ChangeActivePointerGrab
CHANGE GC	ChangeGC

Table 1–5 Protocol and Utility Routines

Xlib Routine	Protocol Request or Utility Routine
CHANGE KEYBOARD CONTROL	ChangeKeyboardControl
CHANGE KEYBOARD MAPPING	ChangeKeyboardMapping
CHANGE POINTER CONTROL	ChangePointerControl
CHANGE PROPERTY	ChangeProperty
CHANGE SAVE SET	ChangeSaveSet
CHANGE WINDOW ATTRIBUTES	ChangeWindowAttributes
CHECK IF EVENT	Utility
CHECK MASK EVENT	Utility
CHECK TYPED EVENT	Utility
CHECK TYPED WINDOW EVENT	Utility
CHECK WINDOW EVENT	Utility
CIRCULATE SUBWINDOWS	CirculateWindow
CIRCULATE SUBWINDOWS DOWN	CirculateWindow
CIRCULATE SUBWINDOWS UP	CirculateWindow
CLEAR AREA	ClearArea
CLEAR WINDOW	ClearArea
CLIP BOX	Utility
CLOSE DISPLAY	Utility
CONFIGURE WINDOW	ConfigureWindow
CONNECTION NUMBER	Utility
CONVERT SELECTION	ConvertSelection
COPY AREA	CopyArea
COPY COLORMAP AND FREE	CopyColormapAndFree
COPY GC	CopyGC
COPY PLANE	CopyPlane
CREATE BITMAP FROM DATA	CreateGC, CreatePixmap, FreeGC, PutImage
CREATE COLORMAP	CreateColormap
CREATE FONT CURSOR	CreateGlyphCursor
CREATE GC	CreateGC
CREATE GLYPH CURSOR	CreateGlyphCursor
CREATE IMAGE	Utility
CREATE PIXMAP	CreatePixmap
CREATE PIXMAP CURSOR	CreateCursor
CREATE PIXMAP FROM BITMAP DATA	CreateGC, CreatePixmap, FreeGC, PutImage
CREATE REGION	Utility

Table 1–5 (Cont.) Protocol and Utility Routines

Xlib Routine	Protocol Request or Utility Routine
CREATE SIMPLE WINDOW	Create Window
CREATE WINDOW	CreateWindow
DEFAULT COLORMAP	Utility
DEFAULT COLORMAP OF SCREEN	Utility
DEFAULT DEPTH	Utility
DEFAULT DEPTH OF SCREEN	Utility
DEFAULT GC	Utility
DEFAULT GC OF SCREEN	Utility
DEFAULT ROOT WINDOW	Utility
DEFAULT SCREEN	Utility
DEFAULT SCREEN OF DISPLAY	Utility
DEFAULT VISUAL	Utility
DEFAULT VISUAL OF SCREEN	Utility
DEFINE CURSOR	ChangeWindowAttributes
DELETE CONTEXT	Utility
DELETE MODIFIER MAP ENTRY	Utility
DELETE PROPERTY	DeleteProperty
DESTROY IMAGE	Utility
DESTROY REGION	Utility
DESTROY SUBWINDOWS	DestroySubwindows
DESTROY WINDOW	DestroyWindow
DISABLE ACCESS CONTROL	SetAccessControl
DISPLAY CELLS	Utility
DISPLAY HEIGHT	Utility
DISPLAY HEIGHT MM	Utility
DISPLAY NAME	Utility
DISPLAY OF SCREEN	Utility
DISPLAY PLANES	Utility
DISPLAY STRING	Utility
DISPLAY WIDTH	Utility
DISPLAY WIDTH MM	Utility
DOES BACKING STORE	Utility
DOES SAVE UNDERS	Utility
DRAW ARC	PolyArc
DRAW ARCS	PolyArc
DRAW IMAGE STRING	ImageText8

 Table 1–5 (Cont.)
 Protocol and Utility Routines

Xlib Routine	Protocol Request or Utility Routine
DRAW IMAGE STRING 16	ImageText16
DRAW LINE	PolySegment
DRAW LINES	PolyLine
DRAW POINT	PolyPoint
DRAW POINTS	PolyPoint
DRAW RECTANGLE	PolyRectangle
DRAW RECTANGLES	PolyRectangle
DRAW SEGMENTS	PolySegment
DRAW STRING	PolyText8
DRAW STRING 16	PolyText16
DRAW TEXT	PolyText8
DRAW TEXT 16	PolyText16
EMPTY REGION	Utility
ENABLE ACCESS CONTROL	SetAccessControl
EQUAL REGION	Utility
EVENT MASK OF SCREEN	Utility
EVENTS QUEUED	Utility
FETCH BUFFER	Utility
FETCH BYTES	GetProperty
FETCH NAME	GetProperty
FILL ARC	PolyFillArc
FILL ARCS	PolyFillArc
FILL POLYGON	FillPoly
FILL RECTANGLE	PolyFillRectangle
FILL RECTANGLES	PolyFillRectangle
FIND CONTEXT	Utility
FLUSH	Utility
FORCE SCREEN SAVER	ForceScreenSaver
FREE	Utility
FREE COLORMAP	FreeColormap
FREE COLORS	FreeColors
FREE CURSOR	FreeCursor
FREE FONT	CloseFont
FREE FONT INFO (MIT C only)	Utility
FREE FONT NAMES (MIT C only)	Utility
FREE FONT PATH (MIT C only)	Utility

Table 1–5 (Cont.) Protocol and Utility Routines

Xlib Routine	Protocol Request or Utility Routine
FREE GC	FreeGC
FREE MODIFIERMAP	Utility
FREE PIXMAP	FreePixmap
GCONTEXT FROM GC	Utility
GEOMETRY	Utility
GET ATOM NAME	GetAtomName
GET CHAR INFO (VAX oniy)	Utility
GET CHAR STRUCT (VAX only)	Utility
GET CLASS HINT	Utility
GET DEFAULT	Utility
GET ERROR DATABASE TEXT	Utility
GET ERROR TEXT	Utility
GET FONT PATH	GetFontPath
GET FONT PROPERTY	Utility
GET GEOMETRY	GetGeometry
GET ICON NAME	Utility
GET ICON SIZES	GetProperty
GET IMAGE	GetImage
GET INPUT FOCUS	GetInputFocus
GET KEYBOARD CONTROL	GetKeyboardControl
GET KEYBOARD MAPPING	GetKeyboardMapping
GET MODIFIER MAPPING	GetModifierMapping
GET MOTION EVENTS	GetMotionEvents
GET NORMAL HINTS	GetProperty
GET PIXEL	Utility
GET POINTER CONTROL	GetPointerControl
GET POINTER MAPPING	GetPointerMapping
GET SCREEN SAVER	SetScreenSaver
GET SELECTION OWNER	GetSelectionOwner
GET SIZE HINTS	GetProperty
GET STANDARD COLORMAP	Utility
GET SUBIMAGE	Utility
GET TRANSIENT FOR HINT	Utility
GET VISUAL INFO	Utility
GET WINDOW ATTRIBUTES	GetWindowAttributes
GET WINDOW PROPERTY	GetProperty

 Table 1–5 (Cont.)
 Protocol and Utility Routines

Xlib Routine	Protocol Request or Utility Routine
GET WM HINTS	GetProperty
GET ZOOM HINTS	GetProperty
GRAB BUTTON	GrabButton
GRAB KEY	GrabKey
GRAB KEYBOARD	GrabKeyboard
GRAB POINTER	GrabPointer
GRAB SERVER	GrabServer
HEIGHT MM OF SCREEN	Utility
HEIGHT OF SCREEN	Utility
IF EVENT	Utility
IMAGE BYTE ORDER	Utility
INSERT MODIFIERMAP ENTRY	Utility
INSTALL COLORMAP	InstallColormap
INTERN ATOM	InternAtom
INTERSECT REGION	Utility
KEYCODE TO KEYSYM	Utility
KEYSYM TO KEYCODE	Utility
KEYSYM TO STRING	Utility
KILL CLIENT	KillClient
LAST KNOWN REQUEST PROCESSED	Utility
LIST FONT (VAX only)	ListFonts
LIST FONTS	ListFonts
LIST FONT WITH INFO (VAX only)	ListFontsWithInfo
LIST FONTS WITH INFO	ListFontsWithInfo
LIST HOSTS	ListHosts
LIST INSTALLED COLORMAPS	ListInstalledColormaps
LIST PROPERTIES	ListProperties
LOAD FONT	OpenFont
LOAD QUERY FONT	OpenFont, QueryFont
LOOKUP COLOR	LookupColor
LOOKUP KEYSYM	Utility
LOOKUP STRING	Utility
LOWER WINDOW	ConfigureWindow
MAP RAISED	ConfigureWindow, MapWindow
MAP SUBWINDOWS	MapSubwindows

Table 1–5 (Cont.) Protocol and Utility Routines

Xlib Routine	Protocol Request or Utility Routine
MAP WINDOW	MapWindow
MASK EVENT	Utility
MATCH VISUAL INFO	Utility
MAX CMAPS OF SCREEN	Utility
MIN CMAPS OF SCREEN	Utility
MOVE RESIZE WINDOW	ConfigureWindow
MOVE WINDOW	ConfigureWindow
NEW MODIFIERMAP	Utility
NEXT EVENT	Utility
NEXT REQUEST	Utility
NO OP	NoOperation
OFFSET REGION	Utility
OPEN DISPLAY	CreateGC
PARSE COLOR	LookupColor
PARSE GEOMETRY	Utility
PEEK EVENT	Utility
PEEK IF EVENT	Utility
PENDING	Utility
PERMALLOC	Utility
PLANES OF SCREEN	Utility
POINT IN REGION	Utility
POLYGON REGION	Utility
PROTOCOL REVISION	Utility
PROTOCOL VERSION	Utility
PUT BACK EVENT	Utility
PUT IMAGE	PutImage
PUT PIXEL	Utility
Q LENGTH	Utility
QUERY BEST CURSOR	QueryBestSize
QUERY BEST SIZE	QueryBestSize
QUERY BEST STIPPLE	QueryBestSize
QUERY BEST TILE	QueryBestSize
QUERY COLOR	QueryColors
QUERY COLORS	QueryColors
QUERY FONT	Utility
QUERY KEYMAP	Utility

 Table 1–5 (Cont.)
 Protocol and Utility Routines

Xlib Routine	Protocol Request or Utility Routine
QUERY POINTER	QueryPointer
QUERY TEXT EXTENTS	QueryTextExtents
QUERY TEXT EXTENTS 16	QueryTextExtents
QUERY TREE	QueryTree
RAISE WINDOW	ConfigureWindow
READ BITMAP FILE	CreateGC, CreatePixmap, FreeGC, PutImage
REBIND KEYSYM	Utility
RECOLOR CURSOR	RecolorCursor
RECT IN REGION	Utility
REFRESH KEYBOARD MAPPING	Utility
REMOVE FROM SAVE SET	ChangeSaveSet
REMOVE HOST	ChangeHosts
REMOVE HOSTS	ChangeHosts
REPARENT WINDOW	ReparentWindow
RESET SCREEN SAVER	ForceScreenSaver
RESIZE WINDOW	ConfigureWindow
RESTACK WINDOWS	ConfigureWindow
RM GET FILE DATABASE	Utility
RM GET RESOURCE	Utility
RM GET STRING DATABASE	Utility
RM INITIALIZE	Utility
RM MERGE DATABASES	Utility
RM PARSE COMMAND	Utility
RM PUT FILE DATABASE	Utility
RM PUT LINE RESOURCE	Utility
RM PUT RESOURCE	Utility
RM PUT STRING RESOURCE	Utility
RM Q GET RESOURCE	Utility
RM Q GET SEARCH LIST	Utility
RM Q GET SEARCH RESOURCE	Utility
RM Q PUT RESOURCE	Utility
RM Q PUT STRING RESOURCE	Utility
RM QUARK TO STRING	Utility
RM STRING TO BIND QUARK LIST	Utility
RM STRING TO QUARK	Utility
RM STRING TO QUARK LIST	Utility

Table 1–5 (Cont.) Protocol and Utility Routines

Xlib Routine	Protocol Request or Utility Routine
RM UNIQUE QUARK	Utility
ROOT WINDOW	Utility
ROOT WINDOW OF SCREEN	Utility
ROTATE BUFFERS	RotateProperties
ROTATE WINDOW PROPERTIES	RotateProperties
SAVE CONTEXT	Utility
SCREEN COUNT	Utility
SCREEN OF DISPLAY	Utility
SELECT ASYNC EVENT	Utility
SELECT ASYNC INPUT	Utility
SELECT INPUT	ChangeWindowAttributes
SEND EVENT	SendEvent
SERVER VENDOR	Utility
SET ACCESS CONTROL	SetAccessControl
SET AFTER FUNCTION	Utility
SET ARC MODE	ChangeGC
SET BACKGROUND	ChangeGC
SET CLASS HINT	Utility
SET CLIP MASK	ChangeGC
SET CLIP ORIGIN	ChangeGC
SET CLIP RECTANGLES	SetClipRectangles
SET CLOSE DOWN MODE	SetCloseDownMode
SET COMMAND	ChangeProperty
SET DASHES	SetDashes
SET ERROR HANDLER	Utility
SET FILL RULE	ChangeGC
SET FILL STYLE	ChangeGC
SET FONT	ChangeGC
SET FONT PATH	SetFontPath
SET FOREGROUND	ChangeGC
SET FUNCTION	ChangeGC
SET GRAPHICS EXPOSURES	ChangeGC
SET ICON NAME	Utility
SET ICON SIZES	ChangeProperty
SET INPUT FOCUS	SetInputFocus
SET IO ERROR HANDLER	Utility

 Table 1–5 (Cont.)
 Protocol and Utility Routines

,

Xlib Routine Protocol Request or Utility Routine SET LINE ATTRIBUTES ChangeGC SET MODIFIER MAPPING **SetModifierMapping** SET NORMAL HINTS ChangeProperty SET PLANE MASK ChangeGC SET POINTER MAPPING **SetPointerMapping** SET REGION Utility SET SCREEN SAVER SetScreenSaver SetSelectionOwner SET SELECTION OWNER SET SIZE HINTS ChangeProperty SET STANDARD COLORMAP Utility SET STANDARD PROPERTIES **ChangeProperty** SET STATE ChangeGC SET STIPPLE ChangeGC SET SUBWINDOW MODE ChangeGC SET TILE ChangeGC SET TRANSIENT FOR HINT Utility SET TS ORIGIN ChangeGC SET WINDOW BACKGROUND **ChangeWindowAttributes** SET WINDOW BACKGROUND ChangeWindowAttributes PIXMAP SET WINDOW BORDER **ChangeWindowAttributes** SET WINDOW BORDER PIXMAP **ChangeWindowAttributes** SET WINDOW BORDER WIDTH ConfigureWindow SET WINDOW COLORMAP **ChangeWindowAttributes** SET WM HINTS **ChangeProperty** SET ZOOM HINTS ChangeProperty SHRINK REGION Utility STORE BUFFER ChangeProperty STORE BYTES **ChangeProperty** STORE COLOR StoreColors STORE COLORS StoreColors STORE NAME ChangeProperty STORE NAMED COLOR StoreNamedColor STRING TO KEYSYM Utility SUBIMAGE Utility SUBTRACT REGION Utility

Table 1–5 (Cont.) Protocol and Utility Routines

Xlib Routine	Protocol Request or Utility Routine
SYNC	GetInputFocus
SYNCHRONIZE	Utility
TEXT EXTENTS	Utility
TEXT EXTENTS 16	Utility
TEXT WIDTH	Utility
TEXT WIDTH 16	Utility
TRANSLATE COORDINATES	TranslateCoordinates
UNDEFINE CURSOR	ChangeWindowAttributes
UNGRAB BUTTON	UngrabButton
UNGRAB KEY	UngrabKey
UNGRAB KEYBOARD	UngrabKeyboard
UNGRAB POINTER	UngrabPointer
UNGRAB SERVER	UngrabServer
UNINSTALL COLORMAP	UninstallColormap
UNION RECT WITH REGION	Utility
UNION REGION	Utility
UNIQUE CONTEXT	Utility
UNLOAD FONT	CloseFont
UNMAP SUBWINDOWS	UnmapSubwindows
UNMAP WINDOW	UnmapWindow
VENDOR RELEASE	Utility
WARP POINTER	WarpPointer
WHITE PIXEL	Utility
WHITE PIXEL OF SCREEN	Utility
WIDTH MM OF SCREEN	Utility
WIDTH OF SCREEN	Utility
WINDOW EVENT	Utility
WRITE BITMAP FILE	Utility
XOR REGION	Utility

 Table 1–5 (Cont.)
 Protocol and Utility Routines

2 Display Routines

This chapter includes routines that open and close a display, provide information about an open display, and manipulate buffers.

The Xlib routines allow you to perform window operations on any supported *display* in a network. You can think of a display as the connection between a client program and an instance of the X server.

Client programs can run in any CPU in the network and open explicit connections to displays to perform input and output. The X server is said to control the display because it maintains client status information, such as the state of the graphics context, and manages input and output for the connection. Client programs can open connections to one or more displays at one time; X servers can maintain multiple client connections at one time.

For example, an instructor who wants to draw a box on all displays in a class could write a program that opened a connection to each display. This program could use its event mask to accept input from one or more of the connections. For more information about creating an event mask, see Chapter 4. If the students in the class write programs that open connections to their own displays, their instance of the server prioritizes the client requests and schedules them accordingly.

Xlib routines provide functions that allow you to specify the display on which you want to perform window operations. Xlib also provides C language macros that return information about a specific display. This section describes routines that enable you to perform the following operations:

- Open (connect to) a display
- Obtain information about a display
- Close (disconnect) a display

For concepts related to display routines and information on how to use display routines, see VMS DECwindows Xlib Programming Volume.

The routines described in this chapter are listed in Table 2–1.

 Table 2–1
 Display Routines

Routine Name	Description
ALL PLANES	Returns a value with all bits set on. This value can then be used in a plane argument to a procedure.

Routine Name	Description
BITMAP BIT ORDER	Returns the value of the leftmost bit in a bitmap.
BITMAP PAD	Returns a number of bits by which all scan lines must be padded.
BITMAP UNIT	Returns the size of a bitmap's unit.
BLACK PIXEL	Returns the color index (pixel value) that yield black on the specified screen.
BLACK PIXEL OF SCREEN	Returns the black pixel of the specified screer
CELLS OF SCREEN	Returns the number of color map cells on the specified screen.
CLOSE DISPLAY	Closes a connection between a client program and the display that you specify.
CONNECTION NUMBER	Returns the connection number of the display
DEFAULT COLORMAP	Returns the default color map for allocation of the specified screen.
DEFAULT COLORMAP OF SCREEN	Returns the default color map of the specified screen.
DEFAULT DEPTH	Returns the depth of the default root window for the specified screen.
DEFAULT DEPTH OF SCREEN	Returns the default depth of the specified screen.
DEFAULT GC	Returns the default graphics context for the root window of the specified screen.
DEFAULT GC OF SCREEN	Returns the default graphics context of the specified screen.
DEFAULT ROOT WINDOW	Returns the default root window for a specifie display.
DEFAULT SCREEN	Returns the default screen referenced in OPEN DISPLAY.
DEFAULT SCREEN OF DISPLAY	Returns the default screen of the specified display.
DEFAULT VISUAL	Returns the default visual type for the specifie screen.
DEFAULT VISUAL OF SCREEN	Returns the default visual of the specified screen.
DISPLAY CELLS	Returns the number of color map cells on the specified screen.
DISPLAY HEIGHT	Returns a number that specifies the height of the screen in pixels.
DISPLAY HEIGHT MM	Returns a number that specifies the height of the screen in millimeters.

Table 2–1 (Cont.) Display Routines

Display Routines

Routine Name	Description
DISPLAY NAME	Returns the name of the display that you were trying to open.
DISPLAY PLANES	Returns the number of planes on the specified screen.
DISPLAY STRING	Returns the name of the string that was passed to OPEN DISPLAY when the current display was opened.
DISPLAY WIDTH	Returns a number that specifies the width of the screen in pixels.
DISPLAY WIDTH MM	Returns a number that specifies the width of the screen in millimeters.
DOES BACKING STORE	Returns a value that indicates whether the screen supports backing stores.
DOES SAVE UNDERS	Returns a Boolean value that indicates whether the screen supports save unders.
DISPLAY OF SCREEN	Returns the display of the specified screen.
EVENT MASK OF SCREEN	Returns the initial root event mask of the specified screen.
HEIGHT MM OF SCREEN	Returns the height, in millimeters, of the specified screen.
HEIGHT OF SCREEN	Returns the height, in pixels, of the specified screen.
IMAGE BYTE ORDER	The required byte order for images for each scan line unit in XYFormat (bitmap) or for eac pixel value in ZFormat.
LAST KNOWN REQUEST PROCESSED	Extracts the serial number of the last request known by Xlib to have been processed to the X server.
MAX CMAPS OF SCREEN	Returns the maximum number of color maps supported by the specified screen.
MIN CMAPS OF SCREEN	Returns the minimum number of color maps supported by the specified screen.
NEXT REQUEST	Extracts the serial number that is to be used for the next request.
OPEN DISPLAY	Opens a connection between a client progran and the display that you specify.
PLANES OF SCREEN	Returns the number of planes in the specified screen.
PROTOCOL REVISION	Returns the minor protocol revision number that the X server is using.
PROTOCOL VERSION	Returns the version number of the X protocol associated with the connected display.

Table 2–1 (Cont.) Display Routines

Display Routines

Routine Name	Description
Q LENGTH	Returns the length of the input queue for the connected hardware display.
ROOT WINDOW	Returns the identifier of the root window.
ROOT WINDOW OF SCREEN	Returns the root window of the specified screen.
ROTATE BUFFERS	Rotates the ring of cut buffers from 0 to 7.
SCREEN COUNT	Returns the number of available screens.
SCREEN OF DISPLAY	Returns a pointer to the screen of the specified display.
SERVER VENDOR	Returns a pointer to a string that identifies the owner of the X server implementation.
STORE BUFFER	Stores data in a specified cut buffer.
STORE BYTES	Stores data in cut buffer zero.
VENDOR RELEASE	Returns the number of the release of the X server, as assigned by the vendor.
WHITE PIXEL	Returns the color index (pixel value) that yields white on the specified screen.
WHITE PIXEL OF SCREEN	Returns the white pixel of the specified screen.
WIDTH MM OF SCREEN	Returns the width, in millimeters, of the specified screen.
WIDTH OF SCREEN	Returns the width, in pixels, of the specified screen.

 Table 2–1 (Cont.)
 Display Routines

2.1 Display Routines

The following pages describe the Xlib display routines.

ALL PLANES

Returns a value with all bits set on. This value can then be used in a plane argument to a procedure.

VAX FORMAT	value_return = X\$ALL_PLANES						
argument		<u> </u>					
information	Argument	Usage	Data Type	Access	Mechanism		
	value_return	uns longword	uns longword	write	value		
MIT C FORMAT	value_return = XAIIPlanes						
argument information	unsigned long XAllPlanes()						
RETURNS	value_return The returned value with all bits set to 1.						
DESCRIPTION	ALL PLANES returns a value with all bits set on. This value can then be used in a plane argument to a procedure.						

BITMAP BIT ORDER

Returns whether the bits in a bitmap are ordered with the least significant bit first or the most significant bit first.

VAX FORMAT	order_return = X\$BITMAP_BIT_ORDER (display)						
argument information							
mormation	Argument	Usage	Data Type	Access	Mechanism		
	order_return display	longword identifier	longword uns longword	write read	value reference		
MIT C FORMAT	order_retur	n = XBitma	apBitOrder	(display))		
argument information	int XBitmapBit Display	COrder(displ *display;	ay)				
RETURNS	order_return The value of the leftmost bit in the bitmap, as displayed on the screen. Valid values are shown in the following table:						
	VAX	С	Description	1			
	X\$C_LSB_FIRST X\$C_MSB_ FIRST	LSBFirst MSBFirst		The least significant bit is displayed first. The most significant bit is displayed first.			
					an a		
ARGUMENTS	display The display info	ormation orig	inally returned b	y OPEN DIS	SPLAY.		
DESCRIPTION	BITMAP BIT ORDER returns whether the bits in a bitmap are ordered with the least significant bit first or the most significant bit first. Within each bitmap unit, the leftmost bit in the bitmap (as displayed on the screen) is either the least significant bit or the most significant bit in the bitmap unit.						

BITMAP PAD

Returns a number of bits by which all scan lines must be padded.

VAX FORMAT	pad_return = X\$BITMAP_PAD (display)						
argument information	Argumont	Usago	Data Type	Access	Mechanism		
	Argument pad_return display	Usage longword identifier	longword uns longword	write read	value		
MIT C FORMAT	pad_retu	rn = XBitma	pPad (displ	ay)			
argument information	int XBitmapPad(display) Display *display;						
RETURNS	pad_return The number of bits by which all scan lines must be padded.						
ARGUMENTS	display The display information originally returned by OPEN DISPLAY.						
DESCRIPTION	BITMAP PAD returns a multiple of bits by which all scan lines must b padded. When an image is sent to the server, the number of bits in each scan line must be a multiple of pad_return . If the number of bits in the scan line is greater than the number of bits in the image, the server ignores the extra bits.						

BITMAP UN	Т						
	Returns the si	ize of a bitmap's	unit.				
VAX FORMAT	size_retur	n = X\$BITM	AP_UNIT (display)			
argument information	Argument	Usage	Data Type	Access	Mechanism		
	size_return display	uns longword identifier	uns longword uns longword	write read	value reference		
MIT C FORMAT	size_retur	n = XBitmap	Unit (disp	lay)			
argument information	-	int XBitmapUnit(display) Display *display;					
RETURNS	size_return The size, in bits, of the bitmap's unit.						
ARGUMENTS	display The display information originally returned by OPEN DISPLAY.						
DESCRIPTION	equal 8, 16, o		mage is sent to t	he server, th	c. This value can ne server receives IAP UNIT.		

BLACK PIXEL

Returns the color index (pixel value) that yields black on the specified screen.

VAX FORMAT	color_index_return = X\$BLACK_PIXEL (display, screen_number)						
argument information							
	Argument	Usage	Data Type	Access	Mechanism		
	color_index_return	identifier	uns longword	write	value		
	display	identifier	uns longword	read	reference		
	screen_number	uns longword	uns longword	read	reference		
MIT C FORMAT	color_index_r (display, sc						
argument information	unsigned long XBlackPixel(display, screen_number) Display *display; int screen_number;						
RETURNS	color_index_return The identifier of the color index (pixel value) that yields black on the specified screen.						
ARGUMENTS	display The display inform	nation originall	y returned by C	PEN DISE	PLAY.		
	<i>screen_number</i> The number of the screen for which the black pixel is requested.						
DESCRIPTION	BLACK PIXEL returns the color index (pixel value) that yields black on the specified screen.						
	To obtain the color index (pixel value) that yields white on a specified screen, use WHITE PIXEL.						

BLACK PIXEL OF SCREEN

Returns the black pixel of the specified screen.

VAX FORMAT	color_index_return = X\$BLACK_PIXEL_OF_SCREEN (screen_id)						
argument information	Argument	Usage	Data Type	Access	Mechanism		
	color_index_return screen_id	identifier identifier	uns longword uns longword	write read	value reference		
MIT C FORMAT	color_index_return = XBlackPixelOfScreen (screen_id)						
argument information	unsigned long XBlackPixelOfScreen(screen_id) Screen *screen_id;						
RETURNS	color_index_ The identifier of t specified screen.		x (pixel value) th	at yields bl	lack on the		
ARGUMENTS	screen_id The identifier of the screen for which the black pixel is requested.						
DESCRIPTION	BLACK PIXEL OF SCREEN returns the black pixel of the specified screen.						
	To obtain the whi SCREEN.	te pixel of a	specified screen, u	ise WHITE	PIXEL OF		

CELLS OF SCREEN

Returns the number of color map cells on the specified screen.

VAX FORMAT	cells_return = X\$CELLS_OF_SCREEN (screen_id)							
argument information	Argument	Usage	Data Type	Access	Mechanism			
	cells_return screen_id	longword identifier	longword uns longword	longword read	write reference			
MIT C FORMAT	cells_return = XCellsOfScreen (screen_id)							
argument information		<pre>int XCellsOfScreen(screen_id) Screen screen_id;</pre>						
RETURNS	cells_return The number of color map cells on the specified screen.							
ARGUMENTS	screen_i The identifie requested.		n for which the n	umber of color	r map cells is			
DESCRIPTION	CELLS OF S screen.	SCREEN return	ns the number of	color map cell	ls on the specified			

CLOSE DISF	PLAY				
	Closes a cor specify.	nection betwee	n a client program	and the disp	lay that you
VAX FORMAT	X\$CLOS	E_DISPLAY	(display)		
argument information	Argument	Usage	Data Type	Access	Mechanism
	display	identifier	uns longword	read	reference
MIT C FORMAT	XCloseD	isplay (di	splay)		
argument information		.ay(display) .ay *display;			
ARGUMENTS	display The display	information ori	ginally returned b	y OPEN DIS	SPLAY.
DESCRIPTION	in the displa		cts a client's conne PEN DISPLAY ret ne display.		
	identifiers (V other resources of the been changes resources sh discards any sent. Because exits, you not The server p to the displa	Window, Font, H rces (such as gra his display, unl ed. Therefore, th ould never be r output events se these operations formally do not r performs a num	all windows creat Pixmap, Colormap, aphics contexts) th ess the closedown hese windows, res- referenced again. I that have been bu- tons automatically need to call CLOSI ber of automatic o ses. These operat <i>cming Volume</i> .	, Cursor, and nat the client mode of the ource identif in addition, (iffered but h (implicitly) E DISPLAY perations wh	d GContext), or c application has resource has fiers, and other CLOSE DISPLAY ave not yet been occur if a process explicitly.

X ERRORS

VAX	С	Description
X\$C_BAD_GC	BadGC	A value that you specified for a graphics context argument does not name a defined graphics context.

CONNECTION NUMBER

Returns an integer identifying the connection.

VAX FORMAT	int = X\$CONNECTION_NUMBER (display)							
argument information			Data Tana		Marchard			
	Argument	Usage	Data Type	Access	Mechanism			
	int	longword	longword	write	value			
	display	identifier	uns longword	read	reference			
MIT C FORMAT	int = XCo	<i>int</i> = XConnectionNumber (display)						
argument information	int ConnectionNumber(display) Display *display;							
RETURNS	int The connection number of the specified display.							
ARGUMENTS	display The display information originally returned by OPEN DISPLAY.							
DESCRIPTION	CONNECTION NUMBER returns an integer that identifies the connection. This routine is defined to be operating system specific b MIT, and there is no direct analogue to the Unix file descriptor in VI							

DEFAULT COLORMAP

Returns the default color map for allocation on the specified screen.

VAX FORMAT	colormap_id_return = X\$DEFAULT_COLORMAP (display, screen_number)						
argument information							
	Argument	Usage	Data Type	Access	Mechanism		
	colormap_id_return	identifier	longword	write	value		
	display	identifier	uns longword	read	reference		
	screen_number	uns longword	uns longword	read	reference		
MIT C FORMAT	_colormap_id (display, sci	return = XD reen_numbe		map			
argument information	Colormap XDefaultColormap(display, screen_number) Display *display; int screen_number;						
RETURNS	colormap_id_return The identifier of the default color map for the specified screen.						
ARGUMENTS	display The display inform	nation originally	v returned by OI	PEN DISPI	LAY.		
	screen_num The number of the requested.		ich the default o	color map i	s being		
DESCRIPTION	DEFAULT COLOF the specified scree this color map.				-		

DEFAULT COLORMAP OF SCREEN

Returns the default color map of the specified screen.

VAX FORMAT	colormap_id_return = X\$DEFAULT_COLORMAP_OF_SCREEN (screen_id)					
argument information	Argument	Usage	Data Type	Access	Mechanism	
	colormap_id_return screen_id	identifier identifier	uns longword uns longword	write read	value reference	
MIT C FORMAT	colormap_id_re (screen_id)	eturn = XD	efaultColor	mapOfs	Screen	
argument information	Colormap XDefault Screen *scr	-	reen(screen_ic	1)		
RETURNS	colormap_id_ The identifier of the	return e default color	map of the spec	cified scree	en.	
ARGUMENTS	screen_id The identifier of the	e screen for w	hich the colorma	ap is reque	sted.	
DESCRIPTION	DEFAULT COLORI specified screen.	MAP OF SCR	EEN returns the	e default c	olor map of t	

DEFAULT DEPTH

Returns the depth of the default root window for the specified screen.

VAX FORMAT	depth_return = X\$DEFAULT_DEPTH (display, screen_number)						
argument information	Argument	Usage	Data Type	Access	Mechanism		
	depth_return display screen_number	uns longword identifier uns longword	uns longword uns longword uns longword	write read read	value reference reference		
MIT C FORMAT	depth_return = XDefaultDepth (display, screen_number)						
argument information	int XDefaultDepth(display, screen_number) Display *display; int screen_number;						
RETURNS	depth_return The depth (number of planes) of the default root window for the specified screen.						
ARGUMENTS	display The display information originally returned by OPEN DISPLAY.						
	SCREEN_NU The number of		ociated with the	default colo	r map used.		
DESCRIPTION	window for the		ne number of pla en. The identific WINDOW.				

DEFAULT DEPTH OF SCREEN

Returns the default depth of the specified screen.

VAX FORMAT	depth_return = X\$DEFAULT_DEPTH_OF_SCREEN (screen_id)						
argument information	Argument	Usage	Data Type	Access	Mechanism		
	depth_return screen_id	longword identifier	longword uns longword	write read	value reference		
MIT C FORMAT	depth_ret (screen		aultDepthOf	Screen			
argument information		tDepthOfScre n *screen_id	en(screen_id) ;				
RETURNS	depth_re		s, of the specified	screen.			
ARGUMENTS	screen_i The identifie		for which the de	epth is reques	sted.		
DESCRIPTION	DEFAULT D the specified		REEN returns th	e default der	oth, in pixels, o		

DEFAULT GC

Returns the default graphics context for the root window of the specified screen.

VAX FORMAT context_id_return = X\$DEFAULT_GC (display, screen number)

argument information

Argument	Usage	Data Type	Access	Mechanism
context_id_return	identifier	uns longword	write	value
display	identifier	uns longword	read	reference
screen_number	identifier	uns longword	read	reference

MIT C FORMAT context_id_return = XDefaultGC (display, screen_number)

argument	
information	GC XDefaultGC(display, screen_number) Display *display;
	int screen_number;

RETURNS *context_id_return* The identifier of the default graphics context for the root window of the specified screen.

ARGUMENTS <u>display</u>

The display information originally returned by OPEN DISPLAY.

screen_number

The number of the screen associated with the graphics context.

DESCRIPTION DEFAULT GC returns the identifier of the default graphics context for the root window of the specified screen.

If you change the default graphics context using the CHANGE GC, SET CLIP RECTANGLES, or SET DASHES routines, a subsequent call to DEFAULT GC returns the new default graphics context.

DEFAULT GC OF SCREEN

Returns the default graphics context of the specified screen.

VAX FORMAT	gc_return = X\$DEFAULT_GC_OF_SCREEN (screen_id)							
argument information	Argumont	lloogo	Doto Tuno	Access	Mechanism			
	Argument gc_return screen_id	Usage identifier identifier	Data Type uns longword uns longword	write read	value reference			
MIT C FORMAT		gc_return = XDefaultGCOfScreen (screen_id)						
argument information		tGCOfScreen(s en *screen_id						
RETURNS	gc_retur The identifie		lt graphics contex	t of the speci	fied screen.			
ARGUMENTS	SCREEN The identific requested.		n for which the d	efault graphi	cs context is			
DESCRIPTION	DEFAULT (specified scr		EN returns the de	fault graphics	s context of the			

.

Display Routines DEFAULT ROOT WINDOW

DEFAULT ROOT WINDOW

.

Returns the default root window for a specified display.

VAX FORMAT	window_id_return = X\$DEFAULT_ROOT_WINDOW (display)						
argument information					······		
	Argument	Usage	Data Type	Access	Mechanism		
	window_id_return display	identifier identifier	uns longword uns longword	write read	value reference		
	window id ro			indow			
MIT C FORMAT	<pre>window_id_return = XDefaultRootWindow (display) Window XDefaultRootWindow(display) Display *display;</pre>						
argument information							
RETURNS	window_id_r The identifier of th		w.				
ARGUMENTS	display The display inform	nation origina	lly returned by C	PEN DISE	PLAY.		
DESCRIPTION	DEFAULT ROOT window for a speci		turns the identifi	er of the d	efault root		

Returns the default screen referenced in OPEN DISPLAY.

VAX FORMAT	screen_number_return = X\$DEFAULT_SCREEN (display)						
argument information							
	Argument	Usage	Data Type	Access	Mechanism		
	screen_number_return display	identifier identifier	uns longword uns longword	write read	value reference		
MIT C FORMAT argument information	screen_number_return = XDefaultScreen (display)						
	int XDefaultScreen(Display *disp						
RETURNS	screen_numbe The identifier of the c		n referenced in	OPEN DI	SPLAY.		
ARGUMENTS	display The display informati	on originall	y returned by O	PEN DISI	PLAY.		
DESCRIPTION	DEFAULT SCREEN I in the OPEN DISPLA		dentifier for the	e default so	creen reference		

Display Routines DEFAULT SCREEN OF DISPLAY

DEFAULT SCREEN OF DISPLAY

Returns the default screen of the specified display.

VAX FORMAT	screen_id_return = X\$DEFAULT_SCREEN_OF_DISPLAY (display)				
argument information	Argument	Usage	Data Type	Access	Mechanism
	screen_id_return display	record identifier	x\$screen uns longword	write read	value reference
MIT C FORMAT	<pre>screen_id_return = XDefaultScreenOfDisplay (display)</pre>				
argument information	Screen *XDefaultScreenOfDisplay(display) Display *display;				
RETURNS	screen_id_return The identifier of the default screen for the specified display.				
ARGUMENTS	display The display information originally returned by the OPEN DISPLAY routine.				
DESCRIPTION	DEFAULT SCREEN OF DISPLAY returns the default screen of the specified display.				

DEFAULT VISUAL

Returns a visual structure for the specified screen.

VAX FORMAT status_return = **X\$DEFAULT_VISUAL** (display, screen_number, visual_return)

argument information

Argument	Usage	Data Type	Access	Mechanism
status_return	cond_value	uns longword	write	value
display	identifier	uns longword	read	reference
screen_number	uns longword	uns longword	read	reference
visual_return	record	x\$visual	write	reference

MIT C FORMAT	visual_return = XDefaultVisual
	(display, screen_number)

argument		
information	Visual *XDefaultVisual(display, Display *display;	screen_number)
	int screen number:	

RETURNS *status_return (VAX only)*

Specifies whether the routine completed successfully.

visual_return (MIT C only)

The returned visual structure.

ARGUMENTS displa

display The display information originally returned by OPEN DISPLAY.

screen_number

The number of the screen for which you are requesting the visual structure.

visual_return (VAX only)

The returned visual structure.

DESCRIPTION DEFAULT VISUAL returns the default visual structure for the specified screen.

DEFAULT VISUAL OF SCREEN

Returns the default visual of the specified screen.

VAX FORMAT	X\$DEFAULT_VISUAL_OF_SCREEN (screen_id, visual_return)					
argument information	Argument	Usage	Data Type	Access	Mechanism	
	screen_id visual_return	identifier record	uns longword x\$visual	read write	reference	
MIT C FORMAT	visual_ret (screen		faultVisualO	fScreen		
argument information	Visual *XDefaultVisualOfScreen(screen_id) Screen *screen_id;					
RETURNS	visual_return (MIT C only) The default visual structure for the specified screen.					
ARGUMENTS	screen_id The identifier of the screen for which the default visual is requested.					
`		e turn (VAX 1 visual struct				
DESCRIPTION	DEFAULT V the specified		CREEN returns th	ne default vis	sual structure of	

DISPLAY CELLS

Returns the number of color map cells on the specified screen.

VAX FORMAT cells_return = X\$DISPLAY_CELLS (display, screen_number)

argument information

Argument	Usage	Data Type	Access	Mechanism
cells_return	longword	longword	write	value
display	identifier	uns longword	read	reference
screen_number	uns longword	uns longword	read	reference

MIT C FORMAT	cells_return = XDisplayCells
	(display screen number)

(display, screen_number)

argument information	<pre>int XDisplayCells(display, screen_number) Display *display; int screen_number;</pre>
RETURNS	cells_return The number of color map cells on the specified screen.
ARGUMENTS	display The display information originally returned by OPEN DISPLAY.
	screen_number The number of the screen for which the number of cells is to be determined.
DESCRIPTION	DISPLAY CELLS returns the number of color map cells present on the specified screen.

DISPLAY HEIGHT

Returns a number that specifies the height of the screen in pixels.

VAX FORMAT	height_return = X\$DISPLAY_HEIGHT (display, screen_number)						
argument information	Argument	Usage	Access	Mechanism			
	height_return display screen_number	uns longword identifier uns longword	Data Type uns longword uns longword uns longword	write read read	value reference reference		
MIT C FORMAT	~ -	ırn = XDispl screen_nur					
argument information	<pre>int XDisplayHeight(display, screen_number) Display *display; int screen_number;</pre>						
RETURNS	<i>height_ret</i> The height, in	UIN pixels, of the sj	pecified screen.				
ARGUMENTS	display The display information originally returned by OPEN DISPLAY. screen number						
DESCRIPTION	DISPLAY HEI	GHT returns a	which the heigh n integer that sp		tained. neight, in pixels,		
	of the specified When you war DISPLAY HEI	nt to obtain the	height of a scre	en in millin	neters, use		

DISPLAY HEIGHT MM

Returns a number that specifies the height of the screen in millimeters.

VAX FORMAT

height_return = X\$DISPLAY_HEIGHT_MM (display, screen_number)

argument information

Argument	Usage	Data Type	Access	Mechanism
height_return	uns longword	uns longword	write	value
display	identifier	uns longword	read	reference
screen_number	uns longword	uns longword	read	reference

MIT C FORMAT *height_return =* **XDisplayHeightMM** *(display, screen_number)*

argument information	<pre>int XDisplayHeightMM(display, screen_number) Display *display; int screen_number;</pre>
RETURNS	height_return The height, in millimeters, of the specified screen.
ARGUMENTS	display The display information originally returned by OPEN DISPLAY. screen_number The number of the screen for which the height is to be obtained.
DESCRIPTION	DISPLAY HEIGHT MM returns an integer that specifies the height, in millimeters, of the specified screen. When you want to obtain the height of a screen in pixels, use DISPLAY HEIGHT.

DISPLAY NAME

Returns the name of the display that you were trying to open.

VAX FORMAT	status = X\$DISPLAY_NAME (disp_string, disp_name_return [,disp_len_return])					
argument information						
	Argument	Usage	Data Type	Access	Mechanism	
	status	cond_value	uns longword	write	value	
	disp_string	char string	char string	read	descriptor	
	disp_name_return	char string	char string	write	descriptor	
	disp_len_return	longword	uns longword	write	reference	
MIT C FORMAT	char = XDispl (disp_string				<u></u>	
argument information	char *XDisplayNa char *stri		3)			
RETURNS	status (VAX only) Specifies whether or not the routine completed successfully.					
	char (MIT C only) The name of the display that you are currently using is returned to this argument.					
ARGUMENTS	disp_string The name of the display that you are trying to open. If you specify a null string, DISPLAY NAME looks in the environment for the display and returns the name of the display that OPEN DISPLAY would attempt to use.					
	VAX only					
	The string argument is the address of a character string descriptor that points to the string.					
	MIT C only					

The string argument is a pointer to the null-terminated character string.

Display Routines DISPLAY NAME

disp_name_return (VAX only)

The address of a character string descriptor that points to the string. DISPLAY NAME returns the display name to this argument.

disp_len_return (VAX only)

DISPLAY NAME returns the length of the display name string to this optional argument.

DESCRIPTION DISPLAY NAME returns the name of the display that you were trying to open. Errors are usually reported relative to a display. If your client program fails in an attempt to open a connection to a display, you can use DISPLAY NAME to find out the name of the display.

DISPLAY OF SCREEN

Returns the display of the specified screen.

VAX FORMAT	X\$DISPLAY_OF_SCREEN (screen_id, display_return)					
argument information	Argument	Usage	Data Type	Access read write	Mechanism	
	screen_id display_return	identifier record	uns longword x\$display		reference value	
MIT C FORMAT	display_return = XDisplayOfScreen (screen_id)					
argument information	Display *XDisplayOfScreen(screen_id) Screen *screen_id;					
RETURNS	display_r The display o	eturn (MI f the specifie	T C only) d screen.			
ARGUMENTS	screen_ic The identifier display_r The display o	r of the screen eturn (VA		lue is reques	ted.	
DESCRIPTION		-	turns the display	of the specifi	ed screen.	

DISPLAY PLANES

Returns the number of planes on the specified screen.

VAX FORMAT planes_return = X\$DISPLAY_PLANES (display, screen_number)

argument information

Argument	Usage	Data Type	Access	Mechanism
planes_return	longword	longword	write	value
display	identifier	uns longword	read	reference
screen_number	uns longword	uns longword	read	reference

MIT C FORMAT *planes_return =* **XDisplayPlanes** (*display, screen_number*)

argument information int XDisplayPlanes(display, screen_number) Display *display; int screen_number;

RETURNS planes_retui

planes_return The number of planes on the specified screen.

ARGUMENTS display

The display information originally returned by OPEN DISPLAY.

screen number

The number of the screen for which you want to obtain the number of planes.

DESCRIPTION DISPLAY PLANES returns the number of planes on the specified screen.

DISPLAY STRING

Returns the name of the string that was passed to OPEN DISPLAY when the current display was opened.

VAX FORMAT status_return = **X\$DISPLAY_STRING** (display, name return [,len return])

argument

information

Argument	Usage	Data Type	Access	Mechanism
status_return	cond_value	uns longword	write	value
display	identifier	uns longword	read	reference
name_return	char string	char string	write	descriptor
len_return	unsigned_word	uns word	write	reference

MIT C FORMAT status_return = XDisplayString (display) argument

information char *XDisplayString(display) Display *display;

RETURNS status_return

Specifies whether the routine completed successfully.

ARGUMENTS display

The display information originally returned by OPEN DISPLAY.

name_return (VAX only)

The name of the string that was passed to OPEN DISPLAY when the current display was opened.

The **name_return** argument is the address of a character string descriptor that points to the string.

len_return (VAX only)

The length of the returned string. This argument is optional.

DESCRIPTION DISPLAY STRING returns the name of the string that was passed to OPEN DISPLAY when the current hardware display was opened. If the string was null, DISPLAY STRING returns the value of the logical name when the current display was opened.

DISPLAY STRING is useful to applications that want to open a new connection from the child process to the same hardware display.

DISPLAY WIDTH

Returns a number that specifies the width of the screen in pixels.

VAX FORMAT	width_return = X\$DISPLAY_WIDTH
	(display, screen_number)

argument information

Argument	Usage	Data Type	Access	Mechanism
width_return	uns longword	uns longword	write	value
display	identifier	uns longword	read	reference
screen_number	uns longword	uns longword	read	reference

MIT C FORMAT	width_return = XDisplayWidth (display, screen_number)
argument information	int XDisplayWidth(display, screen_number) Display *display; int screen_number;
RETURNS	width_return The width, in pixels, of the specified screen.
ARGUMENTS	display The display information originally returned by OPEN DISPLAY.
	screen_number The number of the screen for the width is to be obtained.
DESCRIPTION	DISPLAY WIDTH returns an integer that specifies the width, in pixels, of the specified screen.
	When you want to obtain the width of a screen in millimeters, use DISPLAY WIDTH MM.

DISPLAY WIDTH MM

Returns a number that specifies the width of the screen in millimeters.

VAX FORMAT width_return = **X\$DISPLAY_WIDTH_MM** (display, screen_id)

argument information Argument Usage Data Type Access Mechanism width_return uns longword uns longword write value identifier reference display uns longword read screen id identifier uns longword reference read **MIT C FORMAT** width return = XDisplayWidthMM (display, screen_id) argument int XDisplayWidthMM(display, screen id) information Display *display; int screen_id; RETURNS width return The width, in millimeters, of the specified screen. **ARGUMENTS** display The display information originally returned by OPEN DISPLAY. screen id The identifier of the screen for which the width is to be obtained. DESCRIPTION DISPLAY WIDTH MM returns an integer that specifies the width, in millimeters, of the specified screen. When you want to obtain the width of a screen in pixels, use DISPLAY WIDTH.

DOES BACKING STORE

Returns a value that indicates whether the screen supports backing stores.

VAX FORMAT	support_value = X\$DOES_BACKING_STORE (screen_id)					
argument information	Argumont		Data T	<u>.</u>	Access	Mechanism
	Argument support_value screen_id	Usage longword identifier	longwo		write read	value reference
MIT C FORMAT	support_va (screen_		(DoesBac	king	Store	
argument information	ret XDoesBack Screen *	singStore	_)		
RETURNS	support_value A value that indicates whether the screen supports backing stores. This can be one of the following values:					
	VAX	(C	Descr	iption	
	X\$C_ALWAYS	,	Always		erver always ma cured window r	aintains the contents egions.
	X\$C_WHEN_MA	PPED	WhenMapped	obscu	erver maintains red window reg w is mapped.	the contents of jions when the
	X\$C_NOT_USEF	FUL I	NotUseful		erver does not cured window r	maintain the contents regions.
ARGUMENTS	screen_id The identifier	of the scr	een for whic	h the va	lue is reques	ted.

DESCRIPTION DOES BACKING STORE returns a value that indicates whether the screen supports backing stores.

DOES SAVE UNDERS

Returns a Boolean value that indicates whether the screen supports save unders.

VAX FORMAT	Bool =X\$DOES_SAVE_UNDERS (screen_id)					
argument information		, ,				
	Argument	Usage	Data Type	Access	Mechanism	
	Bool	Boolean	uns longword	write	value	
	screen_id	identifier	uns longword	read	reference	
MIT C FORMAT	Bool = XI	DoesSavel	Jnders (scr	een_id)		
argument information		aveUnders(scr n *screen_id;	een_id)			
RETURNS			en true, indicates se, the screen doe			
ARGUMENTS	SCREEN The identifie		n for which the va	lue is reques	ted.	
DESCRIPTION	DOES SAVE	E UNDERS ind	licates whether th	e screen sup	ports save unders.	

Display Routines EVENT MASK OF SCREEN

EVENT MASK OF SCREEN

Returns the initial root event mask of the specified screen.

VAX FORMAT	mask_return = X\$EVENT_MASK_OF_SCREEN (screen_id)					
argument information						
	Argument	Usage	Data Type	Access	Mechanism	
	mask_return	longword	longword	write	value	
	screen_id	identifier	uns longword	read	reference	
MIT C FORMAT	mask_ret (screer		ntMaskOfSc	reen		
argument information		MaskOfScreen *screen_id;	(screen_id)			
RETURNS	mask_re The initial re		of the specified	screen.		
ARGUMENTS	screen_i The identifie		for which the ev	ent mask is :	requested.	
DESCRIPTION	EVENT MAS		IN returns the in	itial root eve	ent mask of the	

FREE

Frees a data buffer that was created by an Xlib routine.

VAX FORMAT	X\$FREE (buff_ptr[,buff_len])					
argument information	Argument	Usage	Data Type	Access	Mechanism	
	buff_ptr buff_len	byte longword	v. uns byte longword	read read	reference reference	
C FORMAT	XFree	(buff_ptr)				
argument information	XFree (buf: char *)	f_ptr) buff_ptr				
ARGUMENTS	buff_ptr A pointer to		r that is to be fr	eed.		
	The size, in		ouffer. This argu		nal; if it is not ted byte stream.	
DESCRIPTION	FREE frees	a data buffer t	hat was created	by an Xlib ro	utine.	

HEIGHT MM OF SCREEN

Returns the height, in millimeters, of the specified screen.

VAX FORMAT	height_return = X\$HEIGHT_MM_OF_SCREEN (screen_id)				
argument information	Argument	Usage	Data Type	Access	Mechanism
	height_return screen_id	longword identifier	longword uns longword	write read	value reference
MIT C FORMAT	height_rei (screen		ightMMOfSc	reen	
argument information	-	MMOfScreen(s n *screen_id	· · ·		
RETURNS	height_re The height, i	e turn n millimeters	, of the specified s	creen.	
ARGUMENTS	screen_ic The identifier		a for which the he	ight is reque	sted.
DESCRIPTION	specified scre	en.	N returns the hei he height of a scr		neters, of the , use HEIGHT OF

HEIGHT OF	SCREEN	Ν			
	Returns the h	eight, in pixels	, of the specified s	screen.	
VAX FORMAT	height_rei (screen		EIGHT_OF_	SCREEN	
argument information					
	Argument	Usage	Data Type	Access	Mechanism
	height_return	longword	longword	write	value
	screen_id	identifier	uns longword	read	reference
argument information	(SCREEN_				
RETURNS	height_re The height, in	e turn n pixels, of th	e specified screen		
ARGUMENTS	screen_ic The identifier		n for which the he	eight is reque	sted.
DESCRIPTION	HEIGHT OF	SCREEN ret	urns the height, i	n pixels, of tł	ne specified screen.
	When you wa		the height of a s		-

Display Routines IMAGE BYTE ORDER

IMAGE BYTE ORDER

The required byte order for images for each scan line unit in XYFormat (bitmap) or for each pixel value in ZFormat.

VAX FORMAT	order_return = X\$IMAGE_BYTE_ORDER (display)					
argument information						
	Argument	Usage	Data Type	Access	Mechanism	
	order_return	longword	longword	write	value	
	display	identifier	uns longword	read	reference	
MIT C FORMAT	order_retu (display)		geByteOrder			
argument information	int XImageByt Display	ceOrder(disp / *display;	lay)			
RETURNS		for images for value in ZFor	or each scan line u mat. IMAGE BYT			
RETURNS	The byte order for each pixel	for images for value in ZFor		'E ORDER r		
RETURNS	The byte order for each pixel following const	c for images for value in ZForn tants: C	mat. IMAGE BYT	'E ORDER r	eturns one of the	
RETURNS	The byte order for each pixel following const VAX	r for images for value in ZForn tants: C LSBFire	mat. IMAGE BYT Descri st Least s	'E ORDER r	eturns one of the	
RETURNS	The byte order for each pixel following const VAX X\$C_LSB_FIRS X\$C_MSB_FIRS display	r for images for value in ZForn tants: C T LSBFirs T MSBFir	mat. IMAGE BYT Descri st Least s	'E ORDER r ption ignificant bit fi gnificant bit fir	eturns one of the	

LAST KNOWN REQUEST PROCESSED

Extracts the serial number of the last request known by Xlib to have been processed to the X server.

VAX FORMAT request_return = X\$LAST_KNOWN_REQUEST_PROCESSED (display)

argument information					
	Argument	Usage	Data Type	Access	Mechanism
	request_return	uns longword	uns longword	write	value
	display	identifier	uns longword	read	reference
MIT C FORMAT	request_re (display)		tKnownRed	JuestPro	cessed
argument information		wnRequestProce / *display;	ssed(display)		
RETURNS	request_re The serial nur processed to th	nber of the last	request known	by Xlib to ł	nave been
ARGUMENTS	display The display in	formation origin	nally returned by	y OPEN DIS	SPLAY.
DESCRIPTION	last request ki	nown by Xlib to	ROCESSED extr have been proce y Xlib when rep	essed to the	

MAX CMAPS OF SCREEN

Returns the maximum number of installed color maps supported by the specified screen.

VAX FORMAT	colormaps_return = X\$MAX_CMAPS_OF_SCREEN (screen_id)						
argument information		llasas	Data Tara		Marchaniana		
	Argument	Usage	Data Type	Access	Mechanism		
	colormaps_return	longword	longword	write	value		
	screen_id	identifier	uns longword	read	reference		
	an an Banan - ann an Ann an ganaga chanan.						
MIT C FORMAT	colormaps_return = XMaxCmapsOfScreen (screen_id)						
argument information	<pre>int XMaxCmapsOfScreen(screen_id) Screen *screen_id;</pre>						
RETURNS	colormaps_r The maximum nur screen.	eturn mber of instal	led color maps s	supported	by the specified		
ARGUMENTS	screen_id The identifier of the requested.	he screen for	which the num	ber of colo	rmaps is		
DESCRIPTION	MAX CMAPS OF color maps suppor			um numbe	r of installed		

MIN CMAPS OF SCREEN

Returns the minimum number of installed color maps supported by the specified screen.

VAX FORMAT colormaps_return = X\$MIN_CMAPS_OF_SCREEN (screen_id)

argument information

Argument	Usage	Data Type	Access	Mechanism
colormaps_return	longword	longword	write	value
screen_id	identifier	uns longword	read	reference

MIT C FORMAT	colormaps_return = XMinCmapsOfScreen
	(screen_id)

argument	
information	int XMinCmapsOfScreen(screen_id)
	Screen *screen id;

RETURNS	colormaps_return The minimum number of installed color maps supported by the specified screen.
ARGUMENTS	screen_id The identifier of the screen for which the number of colormaps is requested.

DESCRIPTION MIN CMAPS OF SCREEN returns the minimum number of installed color maps supported by the specified screen.

NEXT REQUEST

Extracts the serial number that is to be used for the next request.

VAX FORMAT	request_return = X\$NEXT_REQUEST (display)						
argument information		lloons	Data Tura		Machaniam		
	Argument	Usage	Data Type	Access	Mechanism		
	request_return display	uns longword identifier	uns longword uns longword	write read	value reference		
MIT C FORMAT	<pre>int XNextRequest (display)</pre>						
argument information							
RETURNS	request_re		s to use for the 1	next request.			
ARGUMENTS	display The display in	formation origin	nally returned b	y OPEN DIS	SPLAY.		
DESCRIPTION	•		e serial number are maintained				

NO OP Sends a no-operation protocol request to the server. X\$NO_OP **VAX FORMAT** (display) argument information Argument Usage Data Type Access Mechanism display identifier uns longword read reference **MIT C FORMAT XNoOp** (display) argument XNoOp(display) information Display *display; **ARGUMENTS** display The display information originally returned by OPEN DISPLAY. DESCRIPTION NO OP generates a no-operation server protocol request. It does not explicitly flush the output buffer.

OPEN DISPLAY

Opens a connection between a client program and the display that you specify.

VAX FORMAT	display_return = X\$OPEN_DISPLAY (display_name)						
argument							
information	Argument	Usage	Data Type	Access	Mechanism		
	display_return display_name	identifier char string	uns longword char string	write read	value descriptor		
MIT C FORMAT	display_return = XOpenDisplay (display_name)						
argument information	Display *XOpenDisplay(display_name) char *display_name;						
RETURNS	display_return An identifier that uniquely identifies the connection to the display that yo opened.						
ARGUMENTS	display_name The name of the hardware display to which you want to connect. The display_name argument is a string that has the following format:						
	hostname::number.screen.						
	The string elements are as follows:						
	hostname		he host machine to vecify 0 if the client proved				
	number		the server on that h o one server, which a		•		

Display Routines OPEN DISPLAY

screen The number of the screen on that server. An X server can control multiple screens on one display. The screen sets an internal variable that can be accessed by using the DefaultScreen macro or the DEFAULT SCREEN function.

VAX only

The **display_name** argument is the address of the character string descriptor that points to the string.

C only

The **display_name** argument is a pointer to a null-terminated character string.

DESCRIPTION

OPEN DISPLAY connects a client program to the specified display. You pass to OPEN DISPLAY the name of the display to which you want to connect. If successful, OPEN DISPLAY establishes the connection to the display and returns a pointer to a display identifier. If OPEN DISPLAY does not succeed, it returns a null value in the MIT C binding and a zero in the VAX binding.

After you successfully connect the client to the display, you can obtain data from the display using other Xlib routines. However, OPEN DISPLAY should be called before calling any other Xlib routines.

PLANES OF SCREEN

Returns the number of planes in the specified screen.

VAX FORMAT	planes_return = X\$PLANES_OF_SCREEN (screen_id)						
argument information	Argument	Usage	Data Type	Access	Mechanism		
	planes_return screen_id	longword identifier	longword uns longword	write read	value reference		
MIT C FORMAT	planes_re (screen		anesOfScree	en P			
argument information	int XPlanesOfScreen(screen_id) Screen *screen_id;						
RETURNS	planes_re The number of		ne specified screen	n.			
ARGUMENTS	screen_ic The identifier	f of the screen	1				
DESCRIPTION	PLANES OF screen.	SCREEN ret	urns the number	of planes in	the specified		

Returns the minor protocol revision number that the X server is using.

VAX FORMAT	revision_return = X\$PROTOCOL_REVISION (display)						
argument information	Argument	Usage	Data Type	Access	Mechanism		
	revision_return display	longword identifier	longword uns longword	write read	value reference		
MIT C FORMAT	revision_return = XProtocolRevision (display)						
argument information	int XProtocolRevision(display) Display *display;						
RETURNS	revision_return The minor protocol revision number that the X server is using.						
ARGUMENTS	display The display in	formation orig	ginally returned b	y OPEN DIS	SPLAY.		
DESCRIPTION	PROTOCOL R the X server is		urns the minor pr	rotocol revisi	on number that		

Display Routines PROTOCOL VERSION

PROTOCOL VERSION

Returns the version number of the X protocol associated with the connected display.

orgumont			LUNGIN				
argument information	Argument	Usage	Data Type	Access	Mechanism		
	version_return display	longword identifier	longword uns longword	write read	value reference		
MIT C FORMAT	version_return = XProtocolVersion (display)						
argument information	int XProtoco Displa	lVersion(dis) y *display;	play)				
RETURNS	version_return The version number of the X protocol associated with the connected hardware display.						
ARGUMENTS	display The display in	formation orig	inally returned b	y OPEN DIS	SPLAY.		
DESCRIPTION	PROTOCOL V	ERSION retu	rns the version n	umber of th	e X protocol		

Q LENGTH						
	Returns the length of the input event queue for the connected hardware display.					
VAX FORMAT	length_return = X\$Q_LENGTH (display)					
argument information	Argument	Usage	Data Type	Access	Mechanism	
	length_return display	longword identifier	longword uns longword	write read	value reference	
MIT C FORMAT	length_ret	urn = XQLe	ength (displ	ay)		
argument nformation	int XQLength Displa	(display) y *display;				
RETURNS	length_return The length of the input event queue for the connected hardware display.					
ARGUMENTS	display The display information originally returned by OPEN DISPLAY.					
	Q LENGTH returns the length of the input event queue for the con hardware display. See also the EVENTS QUEUED routine.					

ROOT WINDOW

Returns the identifier of the root window.

VAX FORMAT root_window_id_return = **X\$ROOT_WINDOW** (display, screen_number)

argument

information

Argument	Usage	Data Type	Access	s Mechanism	
root_window_id_return	identifier	uns longword	write	value	
display	identifier	uns longword	read	reference	
screen_number	uns longword	uns longword	read	reference	

MIT C FORMAT root_window_id_return = **XRootWindow** (display, screen_number)

argument		
information	Window XRootWindow(display, Display *display;	screen_number)
	int screen_number;	

RETURNS *root_window_id_return* The identifier of the root window.

 ARGUMENTS
 display The display information originally returned by OPEN DISPLAY.

 screen_number

The number of the screen for which the root window is to be obtained.

DESCRIPTION ROOT WINDOW obtains the identifier of the root window. ROOT WINDOW is useful with other Xlib routines that take a parent window as an argument.

ROOT WINDOW OF SCREEN

Returns the root window of the specified screen.

VAX FORMAT	window_id_return = X\$ROOT_WINDOW_OF_SCREEN (screen_id)					
argument information	Argument	Usage	Data Type	Access	Mechanism	
	window_id_return screen_id	identifier identifier	uns longword uns longword	write read	value reference	
MIT C FORMAT	window_id_re (screen_id)	turn = XRo	otWindowC	ofScree	n	
argument information	Window XRootWind Screen *sc		screen_id)			
RETURNS	window_id_return The identifier of root window of the specified screen.					
ARGUMENTS	screen_id The identifier of th	ne screen for v	which the root w	vindow is r	equested.	
DESCRIPTION	ROOT WINDOW (screen.	OF SCREEN	returns the root	; window o	f the specified	

ROTATE BUFFERS

Rotates the ring of cut buffers from 0 to 7.

VAX FORMAT X\$ROTATE_BUFFERS (display, rotate)

argument information

Argument	Usage	Data Type	Access	Mechanism
display	identifier	uns longword	read	reference
rotate	longword	longword	read	reference

MIT C FORMAT XRotate	Buffers (display, rotate)
----------------------	---------------------------

argument information

XRotateBuffers(display, rotate)
 Display *display;
 int rotate;

ARGUMENTS *display*

The display information originally returned by OPEN DISPLAY.

rotate

Specifies how much to rotate the cut buffers.

DESCRIPTION ROTATE BUFFERS rotates the cut buffers based on the value that you specify. Buffer 0 becomes buffer n, buffer 1 becomes buffer n+1 MOD 8, and so on. This method of numbering cut buffers is global to the display. Note that ROTATE BUFFERS generates an error if any of the eight buffers have not been created.

X ERRORS

VAX	С	Description
X\$C_BAD_ATOM	BadAtom	The value that you specified in an atom argument does not name a defined atom.
X\$C_BAD_MATCH	BadMatch	Possible causes are as follows:
		 In a graphics request, the root and depth of the graphics context do not match those of the drawable. An input-only window is used as a drawable. One argument or pair of arguments has the correct type and range but fails to match in some other way required by the request. An input-only window lacks this attribute.
X\$C_BAD_WINDOW	BadWindow	A value that you specified for a window argument does not name a defined window.

SCREEN COUNT

Returns the number of screens in the specified display.

VAX FORMAT	count_return = X\$SCREEN_COUNT (display)					
argument information	Argument	Usage	Data Type	Access	Mechanism	
	count_return display	longword identifier	longword uns longword	write read	value reference	
MIT C FORMAT	count_return = XScreenCount (display)					
argument information		Count (display) ay *display;				
RETURNS	request_return The number of screens in the specified display.					
ARGUMENTS	display The display in	nformation orig	inally returned by	y OPEN DIS	PLAY.	
DESCRIPTION	SCREEN COUNT returns the number of screens in the specified display.					

SCREEN OF DISPLAY

Returns the identifier of the screen of the specified display.

VAX FORMAT X\$SCREEN_OF_DISPLAY

(display, screen_number, screen_return)

argument information

Argument	Usage	Data Type	Access	Mechanism
display	identifier	uns longword	read	reference
screen_number	uns longword	uns longword	read	reference
screen_return	record	x\$screen	write	reference

MIT C FORMAT screen_id_return =**XScreenOfDisplay** (display, screen_number)

argument information Screen *XScreenOfDisplay(display, screen_number) Display *display; int screen number;

RETURNS *screen_id_return (MIT C only)*

The identifier of the screen associated with the specified display.

ARGUMENTS display

The display information originally returned by the OPEN DISPLAY routine.

screen_number

The number of the returned screen.

screen_return (VAX only)

The identifier of the screen associated with the specified display.

DESCRIPTION SCREEN OF DISPLAY returns the identifier of the screen associated with the specified display.

SERVER VENDOR

Returns a pointer to a string that identifies the owner of the X server implementation.

VAX FORMAT X\$SERVER_VENDOR

(display, vendor_name_return, [len_return])

argument

information

Argument	Usage	Data Type	Access	Mechanism
string_name	char string	char string	read	descriptor
display	identifier	uns longword	read	reference
vendor_name_return	char string	char_string	write	descriptor
len_return	word	uns word	write	reference

MIT C FORMAT vendor_name_return = **XServerVendor** (display)

argument		
information	char	*XServerVendor(display) Display *display;

RETURNS	vendor_name_return (MIT C only) The name of the string that identifies the owner of the X server implementation.
	The vendor_name_return argument is a pointer to the null-terminated

character string.

ARGUMENTS display

The display information originally returned by OPEN DISPLAY.

vendor_name_return (VAX only)

The name of the string that identifies the owner of the X server implementation.

The **vendor_name_return** argument is the address of a character string descriptor that points to the string.

len_return (VAX only) The length of the returned string. This argument is optional.

DESCRIPTION SERVER VENDOR returns a pointer to a character string that identifies the owner of the X server implementation.

STORE BUFFER

Stores data in a specified cut buffer.

VAX FORMAT X\$STORE_BUFFER (display, bytes, num bytes, buffer)

argument

information

Argument	Usage	Data Type	Access	Mechanism
display	identifier	uns longword	read	reference
bytes	array	byte	read	reference
num_bytes	longword	longword	read	reference
buffer	longword	longword	read	reference

MIT C FORMAT XStoreBuffer

(display, bytes, num_bytes, buffer)

argument information

XStoreBuffer(display, bytes, num_bytes, buffer)
 Display *display;
 char bytes[];
 int num_bytes;
 int buffer;

ARGUMENTS display

The display information originally returned by OPEN DISPLAY.

bytes

A pointer to the array of bytes that you want to store. The length of the array is specified by **num_bytes**. The byte string is not necessarily ASCII or null terminated.

num_bytes

The number of bytes that you want to store in the **bytes** argument.

buffer

The buffer in which you want to store the byte string. Valid entries are 0 through 7.

DESCRIPTION STORE BUFFER stores the string of bytes in the buffer that you specify. Clients can retrieve the contents of the cut buffer by calling FETCH BUFFER.

Display Routines STORE BUFFER

X ERRORS

VAX	С	Description
X\$C_BAD_ALLOC	BadAlloc	The server did not allocate the requested resource for any cause.
X\$C_BAD_ATOM	BadAtom	The value that you specified in an atom argument does not name a defined atom.
X\$C_BAD_WINDOW	BadWindow	A value that you specified for a window argument does not name a defined window

STORE BYTES

Stores data in cut buffer zero.

VAX FORMAT X\$STORE_BYTES (display, bytes, num_bytes)

argument information

Argument	Usage	Data Type	Access	Mechanism
display	identifier	uns longword	read	reference
bytes	array	byte	read	reference
num_bytes	longword	longword	write	reference

MIT C FORMAT XStoreBytes

(display, bytes, num_bytes)

argument information

XStoreBytes(display, bytes, num_bytes)
 Display *display;
 char bytes[];
 int num_bytes;

ARGUMENTS display

The display information originally returned by OPEN DISPLAY.

bytes

A pointer to the array of bytes that you want to store. The byte string is not necessarily ASCII text or a null-terminated string. The length of the array is specified by **num_bytes**.

num_bytes

The number of bytes in the string that you want to store.

DESCRIPTION STORE BYTES returns the number of bytes to be stored to the **num_bytes** argument.

Clients can retrieve the contents of the cut buffer by calling FETCH BYTES.

X ERRORS

VAX	С	Description
X\$C_BAD_ALLOC	BadAlloc	The server did not allocate the requested resource for any cause.
X\$C_BAD_WINDOW	BadWindow	A value that you specified for a window argument does not name a defined window

VENDOR RELEASE

Returns the number of the release of the X server, as assigned by the vendor.

VAX FORMAT	release_return = X\$VENDOR_RELEASE (display)					
argument information	Argument	Usage	Data Type	Access	Mechanism	
	release_return display	longword identifier	longword uns longword	write read	value reference	
MIT C FORMAT	release_re (display)		ndorRelease			
argument Information	int XVendorRe Display	elease(display;	ay)			
RETURNS	release_re The number o		f the X server, as	assigned by	the vendor.	
ARGUMENTS	display The display in	formation orig	ginally returned by	y OPEN DIS	SPLAY.	
DESCRIPTION	VENDOR REI assigned by th		s the number of t	he release of	`the X server, a	

color_index_return identifier uns longword write valu display identifier uns longword read refer MIT C FORMAT color_index_return = XWhitePixel (display, screen_id) refer argument information unsigned long XWhitePixel(display, screen_id) refer Display *display; int screen_id; nt screen_id; return RETURNS color_index_return Display *display; int screen_id; screen_id ARGUMENTS display The identifier of the color index (pixel value) that yields white or specified screen. ARGUMENTS display The display information originally returned by OPEN DISPLAY. screen_id The identifier of the screen for which the white pixel is requested	HITE PIXE	L				<u></u>
argument Argument Usage Data Type Access Me color_index_return identifier us longword write validisplay display identifier uns longword read refe MIT C FORMAT color_index_return = XWhitePixel (display, screen_id) argument unsigned long XWhitePixel (display, screen_id) Display *display; int screen_id; Int screen_id; RETURNS color_index_return ARGUMENTS display more than the dentifier of the color index (pixel value) that yields white or specified screen. ARGUMENTS display The display information originally returned by OPEN DISPLAY. screen_id The identifier of the screen for which the white pixel is requested		Returns the color inc	dex (pixel valu	e) that yields whit	e on the sp	ecified scree
Information Argument Usage Data Type Access Me color_index_return identifier uns longword write valu display identifier uns longword read refe screen_id identifier uns longword read refe MIT C FORMAT color_index_return = XWhitePixel read refe (display, screen_id) unsigned long xWhitePixel(display, screen_id) refe argument unsigned long xWhitePixel(display, screen_id) refe Display *display; int screen_id; return RETURNS color_index_return return ARGUMENTS display return ARGUMENTS display return The display information originally returned by OPEN DISPLAY. screen_id The identifier of the screen for which the white pixel is requested The identifier of the screen for which the white pixel is requested	AX FORMAT			VHITE_PIXE	L	
Argument Usage Data Type Access Me color_index_return identifier uns longword write value display identifier uns longword read reference MIT C FORMAT color_index_return = XWhitePixel reference reference MIT C FORMAT color_index_return = XWhitePixel reference argument (display, screen_id) read reference argument unsigned long XWhitePixel (display, screen_id) pisplay *display; int screen_id; RETURNS color_index_return The identifier of the color index (pixel value) that yields white or specified screen. ARGUMENTS display The display information originally returned by OPEN DISPLAY. screen_id The identifier of the screen for which the white pixel is requested		<u></u>				
display identifier uns longword read reference MIT C FORMAT color_index_return = XWhitePixel (display, screen_id) argument information unsigned long XWhitePixel (display, screen_id) Display *display; int screen_id; RETURNS color_index_return The identifier of the color index (pixel value) that yields white on specified screen. ARGUMENTS display The display information originally returned by OPEN DISPLAY. Screen_id The identifier of the screen for which the white pixel is requested	formation	Argument	Usage	Data Type	Access	Mechanism
screen_id identifier uns longword read refer MIT C FORMAT color_index_return = XWhitePixel (display, screen_id) argument information unsigned long XWhitePixel(display, screen_id) Display *display; int screen_id; RETURNS color_index_return The identifier of the color index (pixel value) that yields white or specified screen. ARGUMENTS display The display information originally returned by OPEN DISPLAY. screen_id The identifier of the screen for which the white pixel is requested		color_index_return	identifier	uns longword	write	value
MIT C FORMAT color_index_return = XWhitePixel (display, screen_id) argument information unsigned long XWhitePixel (display, screen_id) Display *display; int screen_id; RETURNS color_index_return The identifier of the color index (pixel value) that yields white or specified screen. ARGUMENTS display The display information originally returned by OPEN DISPLAY. screen_id The identifier of the screen for which the white pixel is requested		display	identifier	uns longword	read	reference
(display, screen_id) argument information unsigned long XWhitePixel(display, screen_id) Display *display; int screen_id; RETURNS Color_index_return The identifier of the color index (pixel value) that yields white or specified screen. ARGUMENTS display The display information originally returned by OPEN DISPLAY. screen_id The identifier of the screen for which the white pixel is requested		screen_id	identifier	uns longword	read	reference
The identifier of the color index (pixel value) that yields white or specified screen. ARGUMENTS display The display information originally returned by OPEN DISPLAY. screen_id The identifier of the screen for which the white pixel is requested		unsigned long XWhitePixel(display, screen_id) Display *display;				
The display information originally returned by OPEN DISPLAY. screen_id The identifier of the screen for which the white pixel is requested	ETURNS	The identifier of th		(pixel value) that	t yields wh	ite on the
The identifier of the screen for which the white pixel is requested	RGUMENTS	display The display inform	ation originall	y returned by OI	PEN DISPI	LAY.
		and the second se	e screen for w	hich the white pi	xel is requ	ested.
DESCRIPTION WHITE PIXEL returns the color index (pixel value) that yields we the specified screen.	ESCRIPTION			index (pixel valu	ıe) that yie	elds white or
To obtain the color index that yields black on the specified screen BLACK PIXEL.			index that yi	elds black on the	specified s	screen, use

WHITE PIXEL OF SCREEN

Returns the white pixel of the specified screen.

VAX FORMAT	color_index_return = X\$WHITE_PIXEL_OF_SCRE (screen_id)					
argument information	······································					
mormation	Argument	Usage	Data Type	Access	Mechanism	
	color_index_return	identifier	uns longword	write	value	
	screen_id	identifier	uns longword	read	reference	
MIT C FORMAT	color_index_re (screen_id)	eturn = XW	hitePixelOf	Screen		
argument information	unsigned long XWhitePixelOfScreen(screen_id) Screen *screen_id;					
RETURNS	color_index_ The identifier of th specified screen.		(pixel value) tha	t yields w	hite on the	
ARGUMENTS	screen_id The identifier of the	e screen for w	hich the white p	ixel is req	uested.	
DESCRIPTION	WHITE PIXEL OF screen.	SCREEN ret	urns the white j	pixel of the	e specified	
	5010011.					

WIDTH MM OF SCREEN

Returns the width, in millimeters, of the specified screen.

VAX FORMAT	width_return = X\$WIDTH_MM_OF_SCREEN (screen_id)					
argument information	Argument	Usage	Data Type	Access	Mechanism	
	width_return screen_id	longword identifier	longword uns longword	write read	value reference	
MIT C FORMAT	width_ret (screer		IthMMOfScr	en		
argument information		hMMOfScreen(n *screen_id				
RETURNS	width_re The width, in		of the specified s	creen.		
ARGUMENTS	screen_i The identifie		1 for which the wi	idth is reques	sted.	
DESCRIPTION	WIDTH MM specified scro		returns the widt	th, in millime	eters, of the	
	When you w SCREEN.	ant to obtain t	the width of a scr	een in pixels	, use WIDTH OF	

WIDTH OF SCREEN

Returns the width, in pixels, of the specified screen.

VAX FORMAT	width_return = X\$WIDTH_OF_SCREEN (screen_id)					
argument information		lleene				
	Argument width_return screen_id	Usage longword identifier	Data Type longword uns longword	Access write read	Mechanism value reference	
MIT C FORMAT	width_return = XWidthOfScreen (screen_id)					
argument information	long XWidthOfScreen(screen_id) Screen *screen_id;					
RETURNS	width_return The width, in pixels, of the specified screen.					
ARGUMENTS	screen_id The identifier of the screen for which the width is requested.					
DESCRIPTION		ant to obtain t		-	specified screen. eters, use WIDTI	

3 Window Routines

The Xlib window routines enable you to perform the following operations:

- Create windows
- Destroy windows
- Map windows
- Unmap windows
- Configure windows
- Raise and lower windows
- Change window attributes
- Provide window information
- Translate window coordinates

For concepts related to window routines and information on how to use window routines, see the VMS DECwindows Xlib Programming Volume.

The routines described in this chapter are listed in Table 3-1.

Table	3–1	Window	Routines
10.010	•••		

Routine Name	Description
CHANGE WINDOW ATTRIBUTES	Sets the attributes of a specified window.
CIRCULATE SUBWINDOWS	Circulates the appropriate child of a window in a specified direction.
CIRCULATE SUBWINDOWS DOWN	Lowers the highest mapped child window of a window that occludes another window.
CIRCULATE SUBWINDOWS UP	Raises the lowest mapped child of an occluded window.
CONFIGURE WINDOW	Reconfigures a window's size, position, border, and stacking order.
CREATE SIMPLE WINDOW	Creates a subwindow of a specified parent window from an application.
CREATE WINDOW	Creates a subwindow of a parent window and defines the attributes of the subwindow.
DESTROY SUBWINDOWS	Destroys all subwindows of a window.
DESTROY WINDOW	Destroys a window and all of its subwindows from an application.
GET GEOMETRY	Obtains the current geometry of the specified drawable.

Routine Name	Description		
GET WINDOW ATTRIBUTES	Obtains the attributes of a specified window.		
LOWER WINDOW	Lowers a window so that it does not obscure any sibling windows.		
MAP RAISED	Maps the specified window and raises it to the top of the stack.		
MAP SUBWINDOWS	Maps all subwindows of a specified window.		
MAP WINDOW	Maps a window and all of its subwindows that have had map requests.		
MOVE RESIZE WINDOW	Changes the location and the size of a specified window.		
MOVE WINDOW	Moves and raises a window without changing its size.		
QUERY POINTER	Obtains the root window where the pointer is currently located and the pointer coordinates relative to the root window's origin.		
QUERY TREE	Lists the parent, the children, and the number of children for a window.		
RAISE WINDOW	Raises a window so that no sibling window obscures it.		
RESIZE WINDOW	Changes the size of a window.		
RESTACK WINDOWS	Restacks an array of windows from top to bottom.		
SET WINDOW BACKGROUND	Sets the background of a specified window to the specified pixel.		
SET WINDOW BACKGROUND PIXMAP	Changes the background tile of a specified window.		
SET WINDOW BORDER	Sets a window's border to a specified pixel.		
SET WINDOW BORDER PIXMAP	Changes and repaints the border tile of a specified window.		
SET WINDOW BORDER WIDTH	Changes the border width of a window.		
TRANSLATE COORDINATES	Transfers coordinates from the coordinate space of one window to another.		
UNMAP SUBWINDOWS	Unmaps all subwindows of a specified window		
UNMAP WINDOW	Unmaps a window.		

 Table 3–1 (Cont.)
 Window Routines

The routines use the following data structures:

- Set window attributes
- Window changes
- Window attributes

3.1 Set Window Attributes Data Structure

The set window attributes data structure specifies and receives information about window attributes. The data structure for the VAX binding is shown in Figure 3–1, and information about members in the data structure is described in Table 3–2.

Figure 3–1 Set Window Attributes Data Structure (VAX Binding)

	_
x\$I_swda_background_pixmap	0
x\$I_swda_background_pixel	4
x\$I_swda_border_pixmap	8
x\$l_swda_border_pixel	12
x\$I_swda_bit_gravity	16
x\$l_swda_win_gravity	20
x\$l_swda_backing_store	24
x\$l_swda_backing_planes	28
x\$t_swda_backing_pixel	32
x\$l_swda_save_under	36
x\$I_swda_event_mask	40
x\$I_swda_do_not_propagate_mask	44
x\$I_swda_override_redirect	48
x\$I_swda_colormap	52
x\$I_swda_cursor	56
	-

Table 3–2	Members	of the Set	Window	Attributes	Data	Structure	(VAX	Binding)
-----------	---------	------------	--------	------------	------	-----------	------	----------

Member Name	Contents		
X\$L_SWDA_BACKGROUND_PIXMAP	Defines the window background of an input-output window. This member can assume one of three possible values: pixmap identifier, the constant x\$c_none (default), or the constant x\$c_parent_relative.		

Member Name	Contents		
X\$L_SWDA_BACKGROUND_PIXEL	Specifying a value for the X\$L_SWDA_BACKGROUND_PIXEL member causes the server to override the X\$L_SWDA_BACKGROUND_PIXMAP member. This is equivalent to a specifying pixmap of any size filled with the background pixel and used to paint the window background.		
X\$L_SWDA_BORDER_PIXMAP	Defines the window border of an input-output window. This member can be either X\$C_COPY_FROM_PARENT or a pixmap identifier.		
X\$L_SWDA_BORDER_PIXEL	Specifying a value for X\$L_SWDA_BORDER_PIXEL causes the server to override the X\$L_SWDA_BORDER_PIXMAP member. This is equivalent to specifying a pixmap of any size filled with the border pixel and used to paint the window border.		
X\$L_SWDA_BIT_GRAVITY	Defines how window contents should be moved when an input- only or input-output window is resized. By default, the server does not retain window contents.		
X\$L_SWDA_WIN_GRAVITY	Defines how the server should reposition the newly-created input-only or input-output window when its parent window is resized. By default, the server does not move the newly created window.		
X\$L_SWDA_BACKING_STORE	Provides a hint to the server about how the client wants it to manage obscured portions of the window. In this release clients must maintain window contents.		
X\$L_SWDA_BACKING_PLANES	Indicates (with bits set to one) which bit planes of the window hold dynamic data that must be preserved if the window obscures or is obscured by another window. In this release clients must maintain data to be preserved.		
X\$L_SWDA_BACKING_PIXEL	Defines what values to use in planes not specified by the X\$L_SWDA_BACKING_PLANES member. In this release clients must maintain values.		
X\$L_SWDA_SAVE_UNDER	Setting the X\$L_SWDA_SAVE_UNDER member to true informs the server that the client would like the contents of the screen saved when an input-output window obscures them. Clients must maintain the contents of screens.		
X\$L_SWDA_EVENT_MASK	Defines which types of events associated with an input-only or input-output window the server should report to the client. A complete table appears in Chapter 4.		
X\$L_SWDA_DO_NOT_PROPAGATE_MASK	Defines which kinds of events should not be propagated to ancestors.		

Table 3–2 (Cont.) Members of the Set Window Attributes Data Structure (VAX Binding)

Member Name	Contents		
X\$L_SWDA_OVERRIDE_REDIRECT	Specifies whether calls to map and configure an input-only or input-output window should override a request by another client to redirect those calls. Typically, this is used to inform a window manager not to tamper with the window, for example when the client is creating and mapping a menu.		
X\$L_SWDA_COLORMAP	Specifies the color map, if any, that best reflects the colors of ar input-output window. The color map must have the same visual type as the window. If it does not, the server issues an error.		
X\$L_SWDA_CURSOR	Specifying a value for the cursor member causes the server to use a particular cursor when the pointer is in an input-only or input-output window.		

Table 3–2 (Cont.) Members of the Set Window Attributes Data Structure (VAX Binding)

Table 3–3 lists default values for the SET WINDOW ATTRIBUTES structure.

Member	Default Value		
X\$L_SWDA_BACKGROUND_PIXMAP	None		
X\$L_SWDA_BACKGROUND_PIXEL	Undefined		
X\$L_SWDA_BORDER_PIXMAP	Copied from the parent window		
X\$L_SWDA_BORDER_PIXEL	Undefined		
X\$L_SWDA_BIT_GRAVITY	Window contents not retained		
X\$L_SWDA_WIN_GRAVITY	Window not moved		
X\$L_SWDA_BACKING_STORE	Window contents not retained		
X\$L_SWDA_BACKING_PLANES	All 1s		
X\$L_SWDA_BACKING_PIXEL	0		
X\$L_SWDA_SAVE_UNDER	False		
X\$L_SWDA_EVENT_MASK	Empty set		
X\$L_SWDA_DO_NOT_PROPAGATE_MASK	Empty set		
X\$L_SWDA_OVERRIDE_REDIRECT	False		
X\$L_SWDA_COLORMAP	Copied from parent		
X\$L_SWDA_CURSOR	None		

Table 3–3 Default Values of the Set Window Attributes Structure

The data structure for the MIT C binding is shown in Figure 3–2, and information about members in the data structure is described in Table 3–4.

```
typedef struct {
        Pixmap background_pixmap;
        unsigned long background pixel;
        Pixmap border_pixmap;
unsigned long border_pixel;
        int bit_gravity;
        int win gravity;
        int backing_store;
        unsigned long backing_planes;
        unsigned long backing_pixel;
        Bool save_under;
        long event mask;
        long do_not_propagate_mask;
        Bool override_redirect;
        Colormap colormap;
        Cursor cursor;
} XSetWindowAttributes
```

Table 3–4	Members of the Set Window	Attributes Structure	(MIT C Binding)
-----------	---------------------------	-----------------------------	-----------------

Member Name	Contents
background_pixmap	Defines the window background. The background_pixmap member can assume one of three possible values: pixmap identifier, the constant None (default), or the constant ParentRelative.
background_pixel	Specifying a value for the background_pixel member causes the server to override the background_pixmap member. This is equivalent to a specifying pixmap of any size filled with the background pixel and used to paint the window background.
border_pixmap	Defines the window border. This can either be CopyFromParent or a Pixmap.
border_pixel	Specifying a value for border_pixel causes the server to override the border_pixmap member. This is equivalent to specifying a pixmap of any size filled with the border pixel and used to paint the window border.
bit_gravity	Defines how the contents of the window should be moved when the window is resized. By default, the server does not retain window contents.
win_gravity	Defines how the server should reposition the newly-created window when its parent window is resized. By default, the server does not move the newly created window.

Member Name	Contents		
backing_store	Provides a hint to the server about how the client wants it to manage obscured portions of the window. The hint does not guarantee the server will maintain window contents. The following are possible:		
	 The constant WhenMapped—Advises the server that the client wants it to maintain the contents of obscured regions when the window is mapped. 		
	 The constant Always—Advises the server that the client wants it to maintain the contents of obscured regions even when the window is unmapped. The server might maintain complete contents of a window when part of the window is obscured. If the server maintains the contents, exposure events are not generated, but the server may stop maintaining contents at any time. The constant NotUseful—Advises the server that it does not need to maintain the contents of the window. 		
backing_planes	Indicates (with bits set to one) which bit planes of the window hold dynamic data that must be preserved if the window obscures or is obscured by another window.		
backing_pixel	Defines what values to use in planes not specified by the backing_planes member. The server is free to save only specified bit planes and to regenerate the remaining planes with the specified pixel value. Bits that extend beyond the number per pixel of the window are ignored.		
save_under	Setting the save_under member to true informs the server that the client would like the contents of the screen saved when the window obscures them. Saving the contents of obscured portions of the screen is not guaranteed.		
event_mask	Defines which types of events associated with the window the server should report to the client. See the complete table in Chapter 4.		
do_not_propagate_mask	Defines which kinds of events should not be propagated to ancestors.		
override_redirect	Specifies whether calls to map and configure the window should override a request by another client to redirect those calls. Typically, this is used to inform a window manager not to tamper with the window, for example when the client is creating and mapping a menu.		
colormap	Specifies the color map, if any, that best reflects the colors of the window. The color map must have the same visual type as the window. If it does not, the server issues an error.		
cursor	Specifying a value for the cursor member causes the server to use a particular cursor when the pointer is in the window.		

Table 3-4 (Cont.) Members of the Set Window Attributes Structure (MIT C Binding)

3.2 Window Changes Data Structure

The window changes data structure specifies and receives information about a window. You use the window changes data structure in the CONFIGURE WINDOW routine, when you want to reconfigure a window's size, position, border, and stacking order.

Window Routines 3.2 Window Changes Data Structure

The data structure for the VAX binding is shown in Figure 3–3, and information about members in the data structure is described in Table 3–5.

Figure 3–3	Window	Changes	Data Structure	(VAX Binding)
				(····································

x\$l_wchg_x	0
x\$l_wchg_y	4
x\$l_wchg_width	8
x\$I_wchg_height	12
x\$l_wchg_border_width	16
x\$I_wchg_sibling	20
x\$I_wchg_stack_mode	24

Member Name	Contents
X\$L_WCHG_X	Defines the x-coordinate of the new location of the window relative to the origin of its parent. The x and y coordinates specify the upper left outside corner of the window.
X\$L_WCHG_Y	Defines the y-coordinate of the new location of the window relative to the origin of its parent. The x and y coordinates specify the upper left outside corner of the window.
X\$L_WCHG_WIDTH	Defines the new width of the window, excluding the border.
X\$L_WCHG_HEIGHT	Defines the new height of the window, excluding the border.
X\$L_WCHG_BORDER_WIDTH	Specifies the new window border in pixels.
X\$L_WCHG_SIBLING	Specifies the sibling window for stacking order.
X\$L_WCHG_STACK_MODE	Defines how the window is restacked.

The data structure for the MIT C binding is shown in Figure 3-4, and information about members in the data structure is described in Table 3-6.

Window Routines 3.2 Window Changes Data Structure

Figure 3–4 Window Changes Data Structure (MIT C Binding)

```
typedef struct {
    int x,y;
    int width, height;
    int border_width;
    Window sibling;
    int stack_mode;
} XWindowChanges
```

Table 3–6 Members of the Window Changes Data Structure (MIT C Binding)

Member Name	Contents
x	Defines, with the y member, the new location of the window relative to the origin of its parent.
У	Defines, with the x member, the new location of the window relative to the origin of its parent.
width	Defines the new width of the window, excluding the border.
height	Defines the new height of the window, excluding the border.
border_width	Specifies the new window border in pixels.
sibling	Specifies the sibling window for stacking order.
stack_mode	Defines how the window is restacked.

3.3 Window Attributes Data Structure

The window attributes data structure specifies and receives information about a window. Use this data structure when you want to obtain the current attributes of a window with the GET WINDOW ATTRIBUTES routine.

The data structure for the VAX binding is shown in Figure 3–5, and information about members in the data structure is described in Table 3–7.

Figure 3–5 Window Attributes Data Structure (VAX Binding)

x\$I_wdat_x	
x\$l_wdat_y	
x\$l_wdat_width	
x\$l_wdat_height	1
x\$I_wdat_border_width	1

x\$l_wdat_depth	20
x\$l_wdat_visual	24
x\$l_wdat_root	28
x\$I_wdat_class	32
x\$l_wdat_bit_gravity	36
x\$I_wdat_win_gravity	40
x\$l_wdat_backing_store	44
x\$l_wdat_backing_planes	48
x\$l_wdat_backing_pixel	52
x\$l_wdat_save_under	56
x\$l_wdat_colormap	60
x\$l_wdat_map_installed	64
x\$I_wdat_map_state	68
x\$I_wdat_all_event_masks	72
x\$l_wdat_your_event_mask	76
x\$I_wdat_not_propagate_mask	80
x\$I_wdat_override_redirect	84
x\$l_wdat_screen	88

Figure 3–5 (Cont.) Window Attributes Data Structure (VAX Binding)

Table 3–7	Members of the Wine	low Attributes Data	Structure (VAX Binding)
-----------	---------------------	---------------------	-------------------------

Member Name	Contents
X\$L_WDAT_X	Specifies the x-coordinate of the upper left outside corner of the window relative to its parent.
X\$L_WDAT_Y	Specifies the y-coordinate of the upper left outside corner of the window relative to its parent.
X\$L_WDAT_WIDTH	Specifies the width of the window, excluding the window border, in pixels.

Member Name	Contents
X\$L_WDAT_HEIGHT	Specifies the height of the window, excluding the window border, in pixels.
X\$L_WDAT_BORDER_WIDTH	Specifies the width of the window border in pixels.
X\$L_WDAT_DEPTH	Specifies the bits per pixel of the window.
X\$L_WDAT_VISUAL	The VISUAL structure associated with the window. The VISUAL structure specifies how displays should treat color resources.
X\$L_WDAT_ROOT	Identifies the screen with which the window is associated.
X\$L_WDAT_CLASS	Specifies whether the window accepts input and output, or input only.
X\$L_WDAT_BIT_GRAVITY	Specifies how pixels should be moved when the window is resized.
X\$L_WDAT_WIN_GRAVITY	Specifies how the window should be repositioned when its parent is resized.
X\$L_WDAT_BACKING_STORE	Indicates whether or not the server should maintain a record of portions of a window that are obscured when the window is mapped. In this release clients must maintain window contents.
X\$L_WDAT_BACKING_PLANES	Indicates (with bits set to 1) which bit planes of the window hold dynamic data that must be preserved in backing stores and during save unders. In this release clients must maintain their own data.
X\$L_WDAT_BACKING_PIXEL	Defines what values to use in planes not specified by X\$L_WDAT_BACKING_PLANES. In this release clients must maintain their own values.
X\$L_SWDA_SAVE_UNDER	Setting this member to true informs the server that the client would like the contents of the screen saved when the window obscures them. Saving the contents of obscured portions of the screen is not guaranteed.
X\$L_WDAT_COLORMAP	Specifies the color map, if any, that best reflects the colors of the window. The color map must have the same visual type as the window. If it does not, an error occurs.
X\$L_WDAT_MAP_INSTALLED	If set to true, indicates that the color map is currently installed and the window is being displayed in its correct colors.

Table 3–7 (Cont.) Members of the Window Attributes Data Structure (VAX Binding)

Member Name	Contents		
X\$L_WDAT_MAP_STATE	Indicates whether the window is mapped and viewable. Clients can specify the following constants:		
	Constant Name	Description	
	x\$c_is_unmapped	Indicates that the window is not mapped.	
	x\$c_is_unviewable	Indicates that the window is mapped, but that one of its ancestors is unmapped, causing the window to be unviewable.	
	x\$c_is_viewable	Indicates that the window is mapped and viewable.	
X\$L_WDAT_ALL_EVENTS_MASK	Indicates the set of events in which all applications have an interest. X\$L_WDAT_ALL_EVENTS_MASK is the inclusive-OR of all event masks set for the window.		
X\$L_WDAT_YOUR_EVENT_MASK	Indicates the events about which the querying client is interested ir receiving notice.		
X\$L_WDAT_DO-NOT_PROPAGATE_MASK	Defines which events should not be propagated to its ancestors when no application has the event type selected in the window.		
X\$L_WDAT_OVERRIDE_REDIRECT	Specifies whether requests to map and configure the window should override a request by another client to redirect those calls. Typically, this mask, which informs the window manager not to tamper with the window, should be used only on subwindows such as menus.		
	as menus.		

Table 3–7 (Cont.)	Members of the Window	w Attributes Data	Structure (VAX Binding)
		Attimated Bata	on aorano (mor Binaing/

The data structure for the MIT C binding is shown in Figure 3–6, and information about members in the data structure is described in Table 3–8.

	<pre>struct { int x,y; int width,height; int border_width; int depth; Visual *visual Window root; int class; int bit_gravity; int bit_gravity; int backing_store; unsigned long backing_planes; unsigned long backing_pixel; Bool save_under; Colormap colormap; Bool map_installed; int map_state; long all_event_masks; long your_event_mask; long do_not_propagate_mask; Bool override_redirect; Screen *screen } } </pre>
} XWindo	owAttributes

Figure 3–6 Window Attributes Data Structure (MIT C Binding)

Contents
Specifies, with the y member, the coordinates of the upper left corner of the window relative to its parent.
Specifies, with the x member, the coordinates of the upper left corner of the window relative to its parent.
Specifies the width of the window, excluding the window border, in pixels.
Specifies the height of the window, excluding the window border, in pixels.
Specifies the width of the window border in pixels.
Specifies the bits per pixel of the window.
A pointer to a VISUAL structure associated with the window. The VISUAL structure specifies how displays should treat color resources.
Identifies the screen with which the window is associated.
Specifies whether the window accepts input and output, or input only.
Specifies how pixels should be moved when the window is resized.
Specifies how the window should be repositioned when its parent is resized.
Indicates whether or not the server should maintain a record of portions of a window that are obscured when the window is mapped. In this release clients must maintain contents of obscured windows.

 Table 3–8
 Members of the Window Attributes Data Structure (MIT C Binding)

Member Name	Contents		
backing_planes	data that must I	Indicates (with bits set to 1) which bit planes of the window hold dynamic data that must be preserved in backing stores and during save unders. In this release clients must maintain data to be preserved.	
backing_pixel		Defines what values to use in planes not specified by the backing_planes member. In this release clients must maintain values to be saved.	
save_under	would like the c	Setting the save_under member to true informs the server that the client would like the contents of the screen saved when the window obscures them. Saving the contents of obscured portions of the screen is not guaranteed.	
colormap	The color map	Specifies the color map, if any, that best reflects the colors of the window. The color map must have the same visual type as the window. If it does not, an error occurs.	
map_installed		If set to true, the map_installed member indicates that the color map is currently installed and the window is being displayed in its correct colors.	
map_state	Indicates wheth constants:	er the window is mapped. Clients can specify the following	
	Constant Name	Description	
	IsUnmapped	Indicates that the window is not mapped	
	IsUnviewable	Indicates that the window is mapped, but that one of its ancestors is unmapped, causing the window to be unviewable	
	IsViewable	Indicates that the window is mapped and viewable	
all_events_mask		Indicates the set of events in which all applications have an interest. The all_events_mask member is the inclusive-OR of event masks set for the window.	
your_event_mask	Indicates the ev receiving notice	Indicates the events about which the querying application is interested in	
do_not_propagate		Defines which events should not be propagated to its ancestors when no application has the event type selected in the window.	
override_redirect	override a requ mask, which inf	Specifies whether requests to map and configure the window should override a request by another client to redirect those calls. Typically, this mask, which informs the window manager not to tamper with the window, should be used only on subwindows such as menus.	
screen	Specifies the so	Specifies the screen on which the window is mapped.	

Table 3–8 (Cont.) Members of the Window Attributes Data Structure (MIT C Binding)

3.4 Window Routines

The following pages describe the Xlib window routines.

CHANGE WINDOW ATTRIBUTES

Sets the attributes of a specified window.

VAX FORMAT

X\$CHANGE_WINDOW_ATTRIBUTES

(display, window_id, attributes_mask, attributes)

argument information

Argument	Usage	Data Type	Access	Mechanism
display	identifier	uns longword	read	reference
window_id	identifier	uns longword	read	reference
attributes_mask	uns longword	uns longword	read	reference
attributes	record	x\$set_win_ attributes	read	reference

MIT C FORMAT XChangeWindowAttributes

(display, window_id, attributes_mask, attributes)

argument information	XChangeWindowAttributes(display, window_id, attributes_mask, attributes)
	Display *display;
	Window window_id;
	unsigned long attributes mask;
	XSetWindowAttributes *attributes;

ARGUMENTS display

The display information originally returned by OPEN DISPLAY.

window_id

The identifier of the window whose attributes are to be changed. The identifier of the window was originally specified by any CREATE WINDOW request.

attributes_mask

The window attributes defined in the **attributes** argument that will be changed. If the value of **attributes_mask** is 0, the **attributes** argument is ignored and is not referenced. See Table 3–9.

Window Routines CHANGE WINDOW ATTRIBUTES

Flag Name	Member
x\$m_cw_back_pixmap	X\$L_SWDA_BACKGROUND_PIXMAP
x\$m_cw_background_pixel	X\$L_SWDA_BACKGROUND_PIXEL
x\$m_cw_border_pixmap	X\$L_SWDA_BORDER_PIXMAP
x\$m_cw_border_pixel	X\$L_SWDA_BORDER_PIXEL
x\$m_cw_bit_gravity	X\$L_SWDA_BIT_GRAVITY
x\$m_cw_win_gravity	X\$L_SWDA_WIN_GRAVITY
x\$m_cw_backing_store	X\$L_SWDA_BACKING_STORE
x\$m_cw_backing_planes	X\$L_SWDA_BACKING_PLANES
x\$m_cw_backing_pixel	X\$L_SWDA_BACKING_PIXEL
x\$m_cw_override_redirect	X\$L_SWDA_OVERRIDE_REDIRECT
x\$m_cw_save_under	X\$L_SWDA_SAVE_UNDER
x\$m_cw_event_mask	X\$L_SWDA_EVENT_MASK
x\$m_cw_dont_propagate	X\$L_SWDA_DO_NOT_PROPAGATE_MASK
x\$m_cw_colormap	X\$L_SWDA_COLORMAP
x\$m_cw_cursor	X\$L_SWDA_CURSOR

Table 3–9 CHANGE WINDOW ATTRIBUTES Flags

attributes

A pointer to the attribute data structure containing values to be changed.

For more information about the set window attributes data structure, see Section 3.1.

DESCRIPTION
 CHANGE WINDOW ATTRIBUTES sets specific window attributes for a specified window.
 Depending on which attributes are specified in attributes, CHANGE WINDOW ATTRIBUTES can affect the specified window as follows:
 Changing the background does not change the window contents.
 Changing the background of a root window to None or ParentRelative restores the default background pixmap.

- Changing the window gravity does not affect the current window position.
- Changing the color map of a window generates a Colormap Notify event.
- Changing the cursor of a root window to None restores the default cursor.
- If a client attempts to select the Substructure Redirect event, the Resize Redirect event, or the Button Press event and another client has already selected it, the X server generates a Bad Access error.

Window Routines CHANGE WINDOW ATTRIBUTES

X ERRORS

VAX	С	Description
X\$C_BAD_ACCESS	BadAccess	Possible causes are as follows:
		 An attempt to grab a key/button combination that has already been grabbed by another client An attempt to free a color map entry that was not allocated by the client An attempt to store in to a read-onl or unallocated color map entry An attempt to modify the access conrol list from other than the local host An attempt to select an event type that at most one client can select a time, when another client has alread selected it
X\$C_BAD_COLOR	BadColor	A value that you specified for a color ma argument does not name a defined colo map.
X\$C_BAD_CURSOR	BadCursor	A value that you specified for a cursor argument does not name a defined cursor.
X\$C_BAD_MATCH	BadMatch	Possible causes are as follows:
		 In a graphics request, the root and depth of the graphics context do no match those of the drawable. An input-only window is used as a drawable.
		 One argument or pair of arguments has the correct type and range but fails to match in some other way required by the request. An input-only window lacks this
		attribute.
X\$C_BAD_PIXMAP	BadPixmap	A value that you specified for a pixmap argument does not name a defined pixmap.
X\$C_BAD_VALUE	BadValue	Some numeric values fall outside the range of values accepted by the reques Unless a specific range is specified for an argument, the full range defined by the argument's type is accepted. Any argument defined as a set of alternative can generate this error.
X\$C_BAD_WINDOW	BadWindow	A value that you specified for a window argument does not name a defined window.

CIRCULATE SUBWINDOWS

Circulates the appropriate child of a window in a specified direction.

VAX FORMAT X\$CIRCULATE_SUBWINDOWS (display, window_id, direction)

argument information

Argument	Usage	Data Type	Access	Mechanism
display	identifier	uns longword	read	reference
window_id	identifier	uns longword	read	reference
direction	longword	longword	read	reference

MIT C FORMAT XCirculateSubwindows

(display, window_id, direction)

argument information	XCirculateSubwindows(display, window_id, direction) Display *display; Window window_id; int direction;
ARGUMENTS	display The display information originally returned by OPEN DISPLAY.

window_id

The identifier of the parent of the window that you want to circulate. The identifier of the window was originally returned by any CREATE WINDOW request.

direction

The direction in which you want to circulate the window. Valid values are listed as follows:

VAX	С	Description
X\$C_RAISE_LOWEST	RaiseLowest	The lowest window in the same stack as the specified window is raised.
X\$C_LOWER_HIGHEST	LowerHighest	The highest window in the same stack as the specified window is lowered.

Window Routines CIRCULATE SUBWINDOWS

DESCRIPTION CIRCULATE SUBWINDOWS circulates children of a window in a specified direction.

If the specified direction is Raise Lowest, CIRCULATE SUBWINDOWS raises the lowest mapped child (if any) that is occluded by another child to the top of the stack. If the specified direction is Lower Highest, CIRCULATE SUBWINDOWS lowers the highest mapped child (if any) that occludes another child to the bottom of the stack.

If another client selects the Substructure Redirect event on the window specified in **window_id**, CIRCULATE SUBWINDOWS generates a circulate request event and performs no further processing.

X ERRORS

VAX	С	Description
X\$C_BAD_WINDOW	BadWindow	A value that you specified for a window argument does not name a defined window.

CIRCULATE SUBWINDOWS DOWN

Lowers the highest mapped child window of a window that occludes another window.

VAX FORMAT X\$CIRCULATE_SUBWINDOWS_DOWN

(display, window_id)

argument	
information	

Argument	Usage	Data Type	Access	Mechanism
display	identifier	uns longword	read	reference
window_id	identifier	uns longword	read	reference

MIT C FORMAT	XCirculateSubwindowsDown
	(display, window_id)

argument information

XCirculateSubwindowsDown(display, window_id)
 Display *display;
 Window window id;

ARGUMENTS display

The display information originally returned by OPEN DISPLAY.

window_id

The identifier of the parent window of the highest mapped child window. The identifier of the parent window was originally returned by any CREATE WINDOW request.

DESCRIPTION CIRCULATE SUBWINDOWS DOWN lowers the highest mapped child of a window that partially or completely occludes another child window.

Lowering the child window generates exposure events on any window that the child window had occluded.

If another client has selected Substructure Redirect on the window specified in **window_id**, CIRCULATE SUBWINDOWS DOWN generates a circulate request event and performs no further processing.

Window Routines CIRCULATE SUBWINDOWS DOWN

X ERRORS

VAX	С	Description
X\$C_BAD_WINDOW	BadWindow	A value that you specified for a window argument does not name a defined window.

CIRCULATE SUBWINDOWS UP

Raises the lowest mapped child of an occluded window.

VAX FORMAT X\$CIRCULATE_SUBWINDOWS_UP (display, window_id)

argument information

Argument	Usage	Data Type	Access	Mechanism
display	identifier	uns longword	read	reference
window_id	identifier	uns longword	read	reference

MIT C FORMAT	XCirculateSubwindowsUp (display,window_id)	

argument information

XCirculateSubwindowsUp(display, window_id)
 Display *display;
 Window window id;

ARGUMENTS *display*

The display information originally returned by OPEN DISPLAY.

window id

The identifier of the parent of the lowest mapped child window. The identifier of the window was originally returned by any CREATE WINDOW request.

DESCRIPTION CIRCULATE SUBWINDOWS UP raises the lowest mapped child of a partially or completely occluded window.

Raising the child window generates exposure events on portions of the child window that had been occluded, as well as on any descendants of the child window. CIRCULATE SUBWINDOWS UP also generates a Circulate Notify event.

If another client has selected Substructure Redirect on the window specified in **window_id**, CIRCULATE SUBWINDOWS UP generates a circulate request event and performs no further processing.

Window Routines CIRCULATE SUBWINDOWS UP

X ERRORS

VAX	C	Description
X\$C_BAD_WINDOW	BadWindow	A value that you specified for a window argument does not name a defined window.

CONFIGURE WINDOW

Reconfigures a window's size, position, border, and stacking order.

VAX FORMAT X\$CONFIGURE_WINDOW

(display, window_id, change_mask, values)

argument information

Argument	Usage	Data Type	Access	Mechanism
display	identifier	uns longword	read	reference
window_id	identifier	uns longword	read	reference
change_mask	mask_uns longword	uns longword	read	reference
values	record	x\$window_ changes	read	reference

MIT C FORMAT XConfigureWindow

(display, window_id, change_mask, values)

argument	
information	<pre>XConfigureWindow(display, window_id, change_mask, values) Display *display; Window window_id; unsigned int change mask;</pre>
	XWindowChanges *values;

ARGUMENTS d

display

The display information originally returned by OPEN DISPLAY.

window id

The identifier of the window to be reconfigured. The identifier of the window was originally returned by any CREATE WINDOW request.

change_mask

A bit mask that specifies the values that are to be set using the information in the data structure that the **values** argument points to.

Table 3–10 lists each bit for the **change_mask** argument, its predefined value, and its description.

Window Routines CONFIGURE WINDOW

Bit	VAX Value	C Value	Meaning when Set
0	X\$C_CW_X	CWY	Change x-coordinate
1	X\$C_CW_Y	CWY	Change y-coordinate
2	X\$C_CW_WIDTH	CWWidth	Change width
3	X\$C_CW_HEIGHT	CWHeight	Change height
4	X\$C_CW_BORDER_WIDTH	CWBWidth	Change border width
5	X\$C_CW_SIBLING	CWSibling	Change sibling
6	X\$C_CW_STACK_MODE	CWStackMode	Change stack mode
7	NONE	None	Reserved
8	NONE	None	Reserved

Table 3–10 Change Mask Bits

values

A pointer to the window changes data structure.

For more information about the window changes data structure, see Section 3.2.

DESCRIPTION CONFIGURE WINDOW reconfigures a window's size, position, border, and stacking order.

A Bad Match error is generated if a sibling is specified without a stack mode or if the window is not actually a sibling. Note that the computations for stack mode are performed with respect to the window's final geometry, not its initial geometry. Any backing store contents of the window, its inferiors, and other newly visible windows are either discarded or changed to reflect the current screen contents.

VAX	С	Description
X\$C_BAD_MATCH	BadMatch	Possible causes are as follows:
		 In a graphics request, the root and depth of the graphics context do not match those of the drawable.
		 An input-only window is used as a drawable.
		 One argument or pair of arguments has the correct type and range but fails to match in some other way required by the request.
		 An input-only window lacks this attribute.

Window Routines CONFIGURE WINDOW

VAX	С	Description
X\$C_BAD_VALUE	BadValue	Some numeric values fall outside the range of values accepted by the request. Unless a specific range is specified for an argument, the full range defined by the argument's type is accepted. Any argument defined as a set of alternatives can generate this error.
X\$C_BAD_WINDOW	BadWindow	A value that you specified for a window argument does not name a defined window

CREATE SIMPLE WINDOW

Creates a subwindow of a specified parent window.

VAX FORMAT

window_id_return = X\$CREATE_SIMPLE_WINDOW (display, parent_id, x_coord, y_coord, width, height, border width, border id, background id)

argument information

Argument	Usage	Data Type	Access	Mechanism
window_id_return	identifier	uns longword	write	value
display	identifier	uns longword	read	reference
parent_id	identifier	uns longword	read	reference
x_coord	longword	longword	read	reference
y_coord	longword	longword	read	reference
width	uns longword	uns longword	read	reference
height	uns longword	uns longword	read	reference
border_width	uns longword	uns longword	read	reference
border_id	identifier	uns longword	read	reference
background_id	identifier	uns longword	read	reference

MIT C FORMAT window_id_return = **XCreateSimpleWindow** (display, parent_id, x_coord, y_coord, width, height, border_width, border_id, background_id)

argument information

RETURNS

window_id_return The identifier of the new subwindow.

ARGUMENTS display

The display information originally returned by OPEN DISPLAY.

parent_id

The identifier of the parent window.

x_coord

The x-coordinate of the new subwindow. This coordinate is relative to the inside of the parent window. The x- and y-coordinates define the upper left corner of the new subwindow.

y_coord

The y-coordinate of the new subwindow. This coordinate is relative to the inside of the parent window. The x- and y-coordinates define the upper left corner of the new subwindow.

width

The width of the new subwindow. The width and height represent the outline of the new subwindow.

Width and height represent the new subwindow's inside dimensions; they do not include the new subwindow's borders, which are outside the window.

height

The height of the new subwindow. The height and width represent the outline of the new subwindow.

Height and width represent the new subwindow's inside dimensions; they do not include the new subwindow's borders, which are outside the window.

border_width

The width, in pixels, of the new subwindow's border.

border_id

The identifier of the pixmap used to specify the border pattern.

background_id

The identifier of the pixmap that specifies the background.

DESCRIPTION CREATE SIMPLE WINDOW creates a subwindow of a specified parent window from an application. The identifiers of the pixmaps were originally returned by CREATE PIXMAP.

CREATE SIMPLE WINDOW returns the window identifier of the new subwindow. All subsequent operations that are performed on the new subwindow use this window identifier as the identifier of that window. The window identifier remains associated with the subwindow until you destroy it.

Window Routines CREATE SIMPLE WINDOW

The outline of the new subwindow is defined by the arguments x_coord , y_coord , width, and height. The x- and y-coordinates are relative to the inside of the parent window and define the upper left corner of the new subwindow. The width and height determine the area inside the window of the border. The width and height must be nonzero; otherwise a Bad Value error is returned.

If the border width is specified, the x- and y-coordinates specify the origin at the border, and the origin of the window is offset by the border width.

When you create a window with the CREATE SIMPLE WINDOW routine, the new window inherits the depth, class, and visual identifier of the parent window. You cannot change these attributes. Upon creation, the new subwindow does not have an associated icon window in the property list. The name of the new subwindow is the null string.

Once you create a window with the CREATE SIMPLE WINDOW routine, you must then call the MAP WINDOW routine to display the window on the screen. In order for the window to appear on the screen, all of the window's ancestors must also be mapped, and the window cannot be obscured by any of its ancestors. The new subwindow does not have its own cursor at creation time; its uses the parent window's cursor until its own cursor is registered.

The CREATE SIMPLE WINDOW routine generates a Create Notify event.

To create a subwindow and specify its attributes, use the CREATE WINDOW routine.

Х	ER	R	0	R	S

VAX	С	Description		
X\$C_BAD_ALLOC	BadAlloc	The server did not allocate the requested resource for any cause.		
X\$C_BAD_MATCH	BadMatch	Possible causes are as follows:		
		 In a graphics request, the root and depth of the graphics context do not match those of the drawable. An input-only window is used as a drawable. One argument or pair of arguments has the correct type and range but fails to match in some other way required by the request. An input-only window lacks this 		

Window Routines CREATE SIMPLE WINDOW

VAX	С	Description
X\$C_BAD_VALUE	BadValue	Some numeric values fall outside the range of values accepted by the request. Unless a specific range is specified for an argument, the full range defined by the argument's type is accepted. Any argument defined as a set of alternatives can generate this error.
X\$C_BAD_WINDOW	BadWindow	A value that you specified for a window argument does not name a defined window.

CREATE WINDOW

Creates a subwindow of a parent window and defines the attributes of the subwindow.

VAX FORMAT window_id_return = X\$CREATE_WINDOW (display, parent_id, x_coord, y_coord, width, height, border_width, depth, class, visual_struc, attributes mask, attributes)

argument information

Argument	Usage	Data Type	Access	Mechanism
window_id_ return	identifier	uns longword	write	reference
display	identifier	uns longword	read	reference
parent_id	identifier	uns longword	read	reference
x_coord	longword	longword	read	reference
y_coord	longword	longword	read	reference
width	uns longword	uns longword	read	reference
height	uns longword	uns longword	read	reference
border_width	uns longword	uns longword	read	reference
depth	longword	longword	read	reference
class	longword	longword	read	reference
visual_struc	record	x\$visual	read	reference
attributes_mask	uns longword	uns longword	read	reference
attributes	record	x\$set_win_ attributes	read	reference

MIT C FORMAT window_id_return = **XCreateWindow**

(display, parent_id, x_coord, y_coord, width, height, border_width, depth, class, visual_struc, attributes_mask, attributes)

Window Routines **CREATE WINDOW**

argument	
information Window XCreateWindow (display, parent_id, x_ height, border width,	
visual_struc, attribut	
Display *display;	
Window parent_id;	
int x coord, y coord;	
unsigned int width, height;	
unsigned int border width;	
int depth;	
unsigned int class;	
Visual *visual struc;	
unsigned long attributes mask;	
XSetWindowAttributes *attributes;	

RETURNS

window id return

The identifier of the new subwindow that is created.

ARGUMENTS display

The display information originally returned by OPEN DISPLAY.

parent id

The identifier of the window that is the parent of the new subwindow.

x coord

The x-coordinate of the new subwindow. This coordinate is relative to the inside of the parent window. The x- and y-coordinates define the upper left corner of the new subwindow.

y_coord The y-coordinate of the new subwindow. This coordinate is relative to the inside of the parent window. The x- and y-coordinates define the upper left corner of the new subwindow.

width

The width, in pixels, of the new subwindow. The width and height determine the area of the new subwindow.

The width and the height arguments represent the new subwindow's inside dimensions; they do not include the new subwindow's borders, which are outside the window.

height

The height, in pixels, of the new subwindow. The height and width determine the area of the new subwindow.

The **height** and the **width** arguments represent the new subwindow's inside dimensions; they do not include the new subwindow's borders, which are outside the window.

border width

The width, in pixels, of the new subwindow's border. For input-only windows, border_width must be zero, otherwise a Bad Match error is generated.

Window Routines CREATE WINDOW

depth

The depth, in bits per pixel, of the new subwindow. If the value of **depth** equals zero and the **class** argument is either input output or Copy From Parent, the depth of the new subwindow is the same as the depth of the parent window. For input only windows, **depth** must be zero.

class

The class of the new subwindow.

If the parent window is input only, the class of the subwindow cannot be input output.

A window with a class of input only cannot be used as output.

For Copy From Parent windows, the class of the new subwindow is the same as the parent window.

visual_struc

A pointer to a visual structure associated with the window.

attributes_mask

The window attributes to be specified in the **attributes** argument. For any attributes not specified, default values are used. If the value of **attributes_mask** is zero, the attributes argument is ignored and is not referenced.

attributes

A pointer to the set window attributes data structure for the window.

DESCRIPTION CREATE WINDOW creates a subwindow of a specified parent window and sets the attributes of the new subwindow. CREATE WINDOW returns the window identifier of the new subwindow. All subsequent operations that are performed on the new subwindow use this window identifier as the identifier of that window. The window identifier remains associated with the new subwindow until you destroy the new subwindow.

The outline of the new subwindow is defined by the arguments \mathbf{x}_coord , \mathbf{y}_coord , width, and height. The x- and y-coordinates are relative to the inside of the parent window and define the upper left corner of the new subwindow. The width and height determine the area inside the border. The width and height must be nonzero, otherwise a Bad Value error is returned.

If the border width is specified, the x- and y-coordinates specify the origin at the border, and the origin of the window is offset by the border width.

An input-only window cannot process graphics requests, exposure events, or visibly notify events. In addition, an input-only window cannot be used as a drawable (a source or destination for graphics requests). Input-only and input-output windows act identically in all other respects. Only the following window attributes are defined for input-only windows:

- Window gravity
- Event mask
- Do not propagate mask

Window Routines CREATE WINDOW

- Override redirect
- Cursor

If you specify any other attribute for an input only window, a Bad Match error is generated.

The CREATE WINDOW routine generates a Create Notify event.

CREATE WINDOW differs from CREATE SIMPLE WINDOW because it lets you specify the new subwindow's attributes, such as class, visual type, and attributes contained in the set window attributes data structure. With CREATE SIMPLE WINDOW, these attributes are automatically inherited from the parent window. You specify the attributes of the new subwindow by setting the appropriate bits in **attributes_mask** to indicate the attributes that are set in **attributes**. For more information about the set window attributes data structure, see Section 3.1.

VAX	С	Description	
X\$C_BAD_ALLOC	BadAlloc	The server did not allocate the requested resource for any cause.	
X\$C_BAD_COLOR	BadColor	A value that you specified for a color map argument does not name a defined color map.	
X\$C_BAD_ CURSOR	BadCursor	A value that you specified for a cursor argument does not name a defined cursor.	
X\$C_BAD_MATCH	BadMatch	Possible causes are as follows:	
		 In a graphics request, the root and depth of the graphics context do not match those of the drawable. An input-only window is used as a drawable. One argument or pair of arguments has the correct type and range but fails to match in some other way required by the request. An input-only window lacks this attribute. 	
X\$C_BAD_PIXMAP	BadPixmap	A value that you specified for a pixmap argument does not name a defined pixmap.	
X\$C_BAD_VALUE	BadValue	Some numeric values fall outside the range of values accepted by the request. Unless a specific range is specified for an argument, the full range defined by the argument's type is accepted. Any argument defined as a set of alternatives can generate this error.	
X\$C_BAD_ WINDOW	BadWindow	A value that you specified for a window argument does not name a defined window.	

DESTROY SUBWINDOWS

Destroys all subwindows of a window.

VAX FORMAT	X\$DESTROY_SUBWINDOWS (display, window_id)					
argument information						
	Argument	Usage	Data Type	Access	Mechanism	
	display	identifier	uns longword	read	reference	
	window_id	identifier	uns longword	read	reference	
MIT C FORMAT		/Subwindo /, window_id				
argument information	Displ	windows(displ ay *display; w window_id;	ay, window_id)			
ARGUMENTS	display The display information originally returned by OPEN DISPLAY.					
		r of the window r of the window	v for which all sub v was originally re			
DESCRIPTION			destroys all subw to-top stacking or		dren) of a	
	again. If an	y mapped subv WS generates	dow, you cannot re vindows are destr exposure events or	oyed, DEST	ROY	
			not only the subwith DESTROY WINDO		iven window, bu	

Window Routines DESTROY SUBWINDOWS

VAX	С	Description
X\$C_BAD_WINDOW	BadWindow	A value that you specified for a window argument does not name a defined window.

DESTROY WINDOW

Destroys a window and all of its subwindows.

VAX FORMAT X\$DESTROY_WINDOW (display, window_id)

argument information

Argument	Usage	Data Type	Access	Mechanism
display	identifier	uns longword	read	reference
window_id	identifier	uns longword	read	reference

MIT C FORMAT XDestroyWindow (display, window_id)

argument information

XDestroyWindow(display, window_id)
 Display *display;
 Window window id;

ARGUMENTS display

The display information originally returned by OPEN DISPLAY.

window_id

The identifier of the window to be destroyed. The identifier of the window was originally returned by any CREATE WINDOW request.

DESCRIPTION DESTROY WINDOW unmaps and destroys the specified window and all of its subwindows.

If the specified window was mapped before calling DESTROY WINDOW, the window is unmapped automatically. The window and all subwindows are then destroyed, and a destroy notify event is generated for each window. Destroy notify events are first generated for the inferiors or ancestors of the window before being generated on the window itself.

If you specify a root window, no windows are destroyed.

Once you destroy a window, you cannot reference that window again. Destroying a mapped window generates exposure events on other windows that the destroyed window had obscured.

When you want to destroy only the subwindows of a given window, use DESTROY SUBWINDOWS.

VAX	С	Description
X\$C_BAD_WINDOW	BadWindow	A value that you specified for a window argument does not name a defined window.

GET GEOMETRY

Obtains the current geometry of the specified drawable.

VAX FORMAT

status_return = X\$GET_GEOMETRY

(display, drawable_id [,window_id_return] [,x_coord_return] [,y_coord_return] [,width_return] [,height_return] [,border_width_return] [,depth_return])

argument information

Argument	Usage	Data Type	Access	Mechanism
status_return	longword	longword	write	value
display	identifier	uns longword	read	reference
drawable_id	identifier	uns longword	read	reference
window_id_return	identifier	uns longword	write	reference
x_coord_return	longword	longword	write	reference
y_coord_return	longword	longword	write	reference
width_return	uns longword	uns longword	write	reference
height_return	uns longword	uns longword	write	reference
border_width_ return	uns longword	uns longword	write	reference
depth_return	longword	longword	write	reference

MIT C FORMAT status_return = **XGetGeometry**

(display, drawable_id, window_id_return, x_coord_return, y_coord_return, width_return, height_return, border_width_return, depth_return)

argument information

RETURNS	status_return Specifies whether or not the routine completed successfully.
ARGUMENTS	display The display information originally returned by OPEN DISPLAY.
	drawable_id The identifier of the drawable for which the current geometry is to be obtained. This can be either a window or a pixmap.
	window_id_return The identifier of the root window of the specified drawable.
	VAX only
	This argument is optional.
	x_coord_return If the drawable is a window, x_coord_return specifies the x-coordinate of the window. The x- and y-coordinates define the upper left corner of the window, relative to the origin of the parent window. If the drawable is a pixmap, x_coord_return and y_coord_return equal zero.
	VAX only
	This argument is optional.
	y_coord_return If the drawable is a window, y_coord_return specifies the y-coordinate of the window. The x- and y-coordinates define the upper left corner of the window, relative to the origin of the parent window. If the drawable is a pixmap, x_coord_return and y_coord_return equal zero.
	VAX only
	This argument is optional.
	width_return The width, in pixels, of the drawable. GET GEOMETRY returns the width of the drawable to this argument. The width and height represent the inside area of the drawable, not including the border of the drawable.
	VAX only
	This argument is optional.

Window Routines GET GEOMETRY

height_return

The height, in pixels, of the drawable. GET GEOMETRY returns the height of the drawable to this argument. The width and height represent the inside area of the drawable, not including the border of the drawable.

VAX only

This argument is optional.

border_width_return

The width, in pixels, of the new subwindow's border. If the drawable is a window, GET GEOMETRY returns the width of the window's border to this argument. If the drawable is a pixmap, GET GEOMETRY returns zero to this argument.

VAX only

This argument is optional.

depth_return

The depth of the pixmap. The depth must be supported by the root window of the specified drawable. GET GEOMETRY returns the depth, in bits per pixel, to this argument.

VAX only

This argument is optional.

DESCRIPTION GET GEOMETRY obtains the current geometry of the specified drawable.

If the specified drawable is a pixmap, GET GEOMETRY returns the width, height, and depth of the pixmap. GET GEOMETRY returns zero for the **x_coord_return**, **y_coord_return**, and **border_width_return** arguments when the specified drawable is a pixmap.

If the specified drawable is a window, GET GEOMETRY returns the x- and y-coordinates of the upper left corner of the window (relative to its parent's origin), along with the width and height of the window and the width of the window's border. GET GEOMETRY returns zero for the **depth_return** argument when the drawable is a window.

VAX	С	Description
X\$C_BAD_DRAWABLE	BadDrawable	A value that you specified for a drawable argument does not name a defined window or pixmap.

GET WINDOW ATTRIBUTES

Obtains the attributes of a specified window.

VAX FORMAT

status_return = X\$GET_WINDOW_ATTRIBUTES (display, window_id, window_attributes_return)

argument information

Argument	Usage	Data Type	Access	Mechanism
status_return	longword	longword	write	value
display	identifier	uns longword	read	reference
window_id	identifier	uns longword	read	reference
window_attributes_ return	array	x\$window_ attributes	write	reference

MIT C FORMAT status_return = **XGetWindowAttributes** (display, window_id, window_attributes_return)

argument	
information	<pre>Status XGetWindowAttributes(display, window_id,</pre>
	window_attributes_return)
	Display *display;
	Window window id;
	XWindowAttributes *window attributes return:

RETURNS status return

Return value that specifies whether the routine completed successfully.

C only

This argument returns 1 if the routine completes successfully, and zero if it does not complete successfully.

VAX only

This argument returns one of the following values:

Window Routines GET WINDOW ATTRIBUTES

Value	Description
X\$_ERRORREPLY	Error received from the server-window no longer exists.
SS\$_NORMAL	Success.
Otherwise	Failure for reason given.

ARGUMENTS display

The display information originally returned by OPEN DISPLAY.

window id

The identifier of the window whose attributes are to be obtained. The identifier of the window was originally returned by any CREATE WINDOW request.

window_attributes_return

A pointer to an array of attribute data structures, in which each element defines a window attribute. For more information about the window attributes data structure, see Section 3.3.

DESCRIPTION GET WINDOW ATTRIBUTES obtains the current attributes for a window.

GET WINDOW ATTRIBUTES returns a status value that specifies whether or not the routine completed successfully. This value is zero if the routine fails and nonzero if the routine succeeds.

VAX	C	Description
X\$C_BAD_WINDOW	BadWindow	A value that you specified for a window argument does not name a defined window.

LOWER WINDOW

Lowers a window so that it does not obscure any sibling windows.

VAX FORMAT X\$LOWER_WINDOW (display, window_id)

argument information					
mormation	Argument	Usage	Data Type	Access	Mechanism
	display	identifier	uns longword	read	reference
	window_id	identifier	uns longword	read	reference

MIT C FORMAT XLowerWindow (display, window_id)

argument information

XLowerWindow(display, window_id) Display *display; Window window_id;

ARGUMENTS *display*

The display information originally returned by OPEN DISPLAY.

window_id

The identifier of the window that you want to lower. The identifier of the window was originally returned by any CREATE WINDOW request.

DESCRIPTION LOWER WINDOW lowers a window so that it does not obscure any sibling windows.

Lowering a window does not change the x- and y-coordinates of the window. Lowering a mapped window generates exposure events for any windows that had been obscured.

If the override attribute of the window is false and another client has selected the Substructure Redirect event on the parent window, LOWER WINDOW generates a configure request event and performs no further processing.

Window Routines LOWER WINDOW

VAX	С	Description
X\$C_BAD_WINDOW	BadWindow	A value that you specified for a window argument does not name a defined window.

MAP RAISED

Maps the specified window and raises it to the top of the stack.

VAX FORMAT X\$MAP_RAISED (display, window_id)

argument information

Argument	Usage	Data Type	Access	Mechanism
display	identifier	uns longword	read	reference
window_id	identifier	uns longword	read	reference

MIT C FORMAT XMapRaised (display, window_id)

argument information

XMapRaised(display, window_id)
 Display *display;
 Window window id;

ARGUMENTS display

The display information originally returned by OPEN DISPLAY.

window_id

The identifier of the window to be mapped and raised. The identifier of the window was originally returned by any CREATE WINDOW request.

DESCRIPTION MAP RAISED maps and raises a specified window.

MAP RAISED is basically the same routine as MAP WINDOW, except that it also raises the specified window to the top of the stack.

VAX	С	Description		
X\$C_BAD_WINDOW BadWindow		A value that you specified for a window argument does not name a defined window		

reference

MAP SUBWINDOWS

Maps all subwindows of a specified window.

VAX FORMAT X\$MAP_SUBWINDOWS (display, window_id)

identifier

argument information display identifier uns longword read reference

MIT C FORMAT XMapSubwindows (display, window_id)

argument

information XMapSubwindows(display, window_id) Display *display; Window window id;

ARGUMENTS display

The display information originally returned by OPEN DISPLAY.

window id

window_id

The identifier of the window for which all subwindows are to be mapped. The identifier of the window was originally returned by any CREATE WINDOW request.

uns longword

read

DESCRIPTION MAP SUBWINDOWS maps all subwindows for a specified window in top-to-bottom stacking order.

MAP SUBWINDOWS generates an exposure event on each newly displayed window.

When you want to map not only the subwindows of a window, but also the window itself, use MAP WINDOW.

VAX	С	Description
X\$C_BAD_WINDOW	BadWindow	A value that you specified for a window argument does not name a defined window.

MAP WINDOW

Maps a window and all of its subwindows that have had mapping requests.

VAX FORMAT X\$MAP_WINDOW (display, window_id) ______argument

information

Argument	Usage	Data Type	Access	Mechanism
display	identifier	uns longword	read	reference
window_id	identifier	uns longword	read	reference

MIT C FORMAT XMapWindow (display, window_id)

argument information

XMapWindow(display, window_id)
 Display *display;
 Window window id;

ARGUMENTS display

The display information originally returned by OPEN DISPLAY.

window id

The identifier of the window to be mapped. The identifier of the window was originally returned by any CREATE WINDOW request.

If the window specified in **window_id** has an unmapped ancestor, it is not displayed on the screen until the ancestor is also mapped.

If the window specified in **window_id** is opaque, MAP WINDOW generates expose events on each opaque window that becomes displayed.

DESCRIPTION MAP WINDOW maps a window and all of its subwindows that have had mapping requests.

If you first map a window, then paint it, and then process input events, the window will be painted twice. To avoid painting a window twice, call SELECT INPUT for exposure events, then map the window, and then process input events.

To map all subwindows of a given window, use MAP SUBWINDOWS. Using MAP WINDOW repeatedly is less efficient than using MAP SUBWINDOWS. To map a window and raise it to the top of a stack, use MAP RAISED.

Window Routines MAP WINDOW

VAX	С	Description
X\$C_BAD_WINDOW	BadWindow	A value that you specified for a window argument does not name a defined window.

MOVE RESIZE WINDOW

Changes the location and the size of a specified window.

VAX FORMAT X\$MOVE_RESIZE_WINDOW

(display, window_id, x_coord, y_coord, width, height)

argument
information

Argument	Usage	Data Type	Access	Mechanism
display	identifier	uns longword	read	reference
window_id	identifier	uns longword	read	reference
x_coord	longword	longword	read	reference
y_coord	longword	longword	read	reference
width	uns longword	uns longword	read	reference
height	uns longword	uns longword	read	reference

MIT C FORMAT XMoveResizeWindow

(display, window, id. y, opend y)

(display, window_id, x_coord, y_coord, width, height)

argument	<pre>XMoveResizeWindow(display, window_id, x_coord, y_coord, width,</pre>
information	
	<pre>int x_coord, y_coord; unsigned int width, height;</pre>

ARGUMENTS

display

The display information originally returned by OPEN DISPLAY.

window_id

The identifier of the window that will be changed in size and location. The identifier of the window was originally returned by any CREATE WINDOW request.

x_coord

The x-coordinate of the window's new location. This coordinate is relative to the parent window. The x- and y-coordinates define the new location of the window's upper left corner.

Window Routines MOVE RESIZE WINDOW

y_coord

The y-coordinate of the window's new location. This coordinate is relative to the parent window. The x- and y-coordinates define the new location of the window's upper left corner.

width

The new width, in pixels, of the window. The width and height define the interior area of the window.

height

The new height, in pixels, of the window. The width and height define the interior area of the window.

DESCRIPTION MOVE RESIZE WINDOW changes the size and the location of a specified window.

Configuring a mapped window causes the window to lose its contents and generates an exposure event. Configuring a window also generates exposure events on any other windows that the window had formerly obscured.

If the override attribute of the window is false and another client has selected substructure redirect on the parent window, MOVE RESIZE WINDOW generates a configure request event and performs no further processing.

When you want to change only the size of a window, use RESIZE WINDOW. When you want to change only the location of a window, use MOVE WINDOW.

VAX	С	Description
X\$C_BAD_MATCH	BadMatch	Possible causes are as follows:
		 In a graphics request, the root and depth of the graphics context do not match those of the drawable. An input-only window is used as a drawable. One argument or pair of arguments has the correct type and range but fails to match in some other way required by the request. An input-only window lacks this attribute.

Window Routines MOVE RESIZE WINDOW

VAX	С	Description
X\$C_BAD_VALUE	BadValue	Some numeric values fall outside the range of values accepted by the request. Unless a specific range is specified for an argument, the full range defined by the argument's type is accepted. Any argument defined as a set of alternatives can generate this error.
X\$C_BAD_WINDOW	BadWindow	A value that you specified for a window argument does not name a defined window

MOVE WINDOW

Moves and raises a window without changing its size.

VAX FORMAT	X\$MOVE_WINDOW (display, window_id, x_coord, y_coord)					
argument information	Argument	Usage	Data Type	Access	Mechanism	
	display	identifier	uns longword	read	reference	
	window_id	identifier	uns longword	read	reference	
	x_coord	longword	longword	read	reference	
	y_coord	longword	longword	read	reference	

MIT C FORMAT XMoveWindow (display, window id, x_coord, y_coord)

argument information	XMoveWindow(display, window_id, x_coord, y_coord) Display *display; Window window_id;	
	int x_coord, y_coord;	

ARGUMENTS *display*

The display information originally returned by OPEN DISPLAY.

window_id

The identifier of the window to be moved. The identifier of the window was originally returned by any CREATE WINDOW request.

x_coord

The x-coordinate of the window's new location. The x- and y-coordinates define the new location of the upper left corner of the window's border (or the window itself if it has no border).

y_coord

The y-coordinate of the window's new location. The x- and y-coordinates define the new location of the upper left corner of the window's border (or the window itself if it has no border).

DESCRIPTION MOVE WINDOW moves and raises a window without changing its size.

MOVE WINDOW does not change the mapping state of the window. Moving a mapped window generates exposure events on any windows that were obscured. However, if you move a mapped window, it may lose its contents if no backing store exists for the window and the window is obscured by windows other than its subwindows. If the window loses its contents, exposure events are generated for the window and any of its mapped subwindows.

If the override attribute of the window is false and another client has selected substructure redirect on the parent window, MOVE WINDOW generates a configure request event and performs no further processing. The stacking order does not change.

If you want to move a window and change its size, use CONFIGURE WINDOW or MOVE RESIZE WINDOW.

VAX	С	Description
X\$C_BAD_WINDOW	BadWindow	A value that you specified for a window argument does not name a defined window.

Window Routines QUERY POINTER

QUERY POINTER

Obtains the root window where the pointer is currently located and the pointer coordinates relative to the root window's origin.

VAX FORMAT

result_return = X\$QUERY_POINTER

(display, window_id, root_id_return [,child_id_return] [,root_x_coord_return] [,root_y_coord_return] [,win_x_coord_return] [,win_y_coord_return] [,state_mask_return])

argument information

Argument	Usage	Data Type	Access	Mechanism
result_return	longword	longword	write	value
display	identifier	uns longword	read	reference
window_id	identifier	uns longword	read	reference
root_id_return	identifier	uns longword	write	reference
child_id_return	identifier	uns longword	write	reference
root_x_coord_return	longword	longword	write	reference
root_y_coord_return	longword	longword	write	reference
win_x_coord_return	longword	longword	write	reference
win_y_coord_return	longword	longword	write	reference
state_mask_return	uns longword	uns longword	write	reference

MIT C FORMAT result_return = **XQueryPointer**

(display, window_id, root_id_return, child_id_return, root_x_coord_return, root_y_coord_return, win_x_coord_return, win_y_coord_return, state_mask_return)

argument information

RETURNS result return

This argument specifies whether or not the pointer is on the same screen as the window specified in **window_id**. When true, this argument is a nonzero value. When false, this argument is zero.

ARGUMENTS display

The display information originally returned by OPEN DISPLAY.

window id

The identifier of the window; this window is relative to the pointer to be queried. The identifier of the window was originally returned by any CREATE WINDOW request.

root id return

The identifier of the root window of the window specified in **window_id**. QUERY POINTER returns the root window where the pointer is currently located to this argument.

child_id_return

The identifier of the child window that contains the pointer coordinates. QUERY POINTER returns the child window where the pointer is located (if any) to this argument.

VAX only

This argument is optional.

root x coord return

The x-coordinate of the pointer. This coordinate is relative to the root window's origin. The x- and y-coordinates define the location of the pointer. QUERY POINTER returns the pointer coordinates (relative to the root window's origin) to this argument.

VAX only

This argument is optional.

root_y_coord_return

The y-coordinate of the pointer. This coordinate is relative to the root window's origin. The x- and y-coordinates define the location of the pointer. QUERY POINTER returns the pointer coordinates (relative to the root window's origin) to this argument.

VAX only

This argument is optional.

Window Routines QUERY POINTER

win_x_coord_return

The x-coordinate of the window. This coordinate is relative to the root window's origin. The x- and y-coordinates define the location of the pointer. QUERY POINTER returns the pointer coordinates (relative to the root window's origin) to this argument.

VAX only

This argument is optional.

win_y_coord_return

The y-coordinate of the pointer. This coordinate is relative to the root window's origin. The x- and y-coordinates define the location of the pointer. QUERY POINTER returns the pointer coordinates (relative to the root window's origin) to this argument.

VAX only

This argument is optional.

state_mask_return

The current state of the modifier keys and the buttons. QUERY POINTER returns the current state to this argument.

VAX only

This argument is optional.

DESCRIPTION QUERY POINTER obtains the root window where the pointer is currently located and the pointer coordinates relative to the root window's origin.

If QUERY POINTER returns zero, then **win_x_coord_return** and **win_y_coord_return** are equal to zero, because the pointer is not on the same screen as the root window and the child window. If QUERY POINTER returns a nonzero value, then **win_x_coord_return** and **win_y_coord_return** are the pointer coordinates relative to the origin of the **window_id**.

VAX	VAX C Description	
X\$C_BAD_WINDOW	BadWindow	A value that you specified for a window argument does not name a defined window.

QUERY TREE

Lists the parent, the children, and the number of children for a window.

VAX FORMAT

status_return = X\$QUERY_TREE

(display, window_id [,root_id_return] [,parent_id_return] [,children_return] [,num_children_return] [,children_size_return] [,children_buff_return])

argument information

Argument	Usage	Data Type	Access	Mechanism
status_return	longword	longword	write	value
display	identifier	uns longword	read	reference
window_id	identifier	uns longword	read	reference
root_id_return	identifier	uns longword	write	reference
parent_id_return	identifier	uns longword	write	reference
children_return	address	uns longword	write	reference
num_children_return	longword	longword	write	reference
children_size_return	longword	longword	write	reference
children_buff_return	identifier	uns longword	write	reference

MIT C FORMAT

status_return = XQueryTree
 (display, window_id, root_id_return, parent_id_return,
 children return, num children return])

argument information

Window Routines QUERY TREE

RETURNS

status_return

Specifies whether the routine completed successfully.

C only

This argument returns 1 if the routine completes successfully, and zero if it does not complete successfully.

VAX only

This argument returns one of the following values:

Value	Description		
X\$_ERRORREPLY	Error received from the server—window no longer exists.		
SS\$_NORMAL	Success.		
Otherwise	Failure for reason given.		

ARGUMENTS display

The display information originally returned by OPEN DISPLAY.

window_id

The identifier of the window for which the window tree information is to be obtained. The identifier of the window was originally returned by any CREATE WINDOW request.

root_id_return

The identifier of the root window of the specified window.

VAX only

This argument is optional.

parent_id_return

The identifier of the parent window of the specified window.

VAX only

This argument is optional.

children_return

The virtual address of a pointer to an array of child windows, returned by the routine and residing in space reserved by Xlib. Each element in the array is a child window of the specified window. The number of elements in the array is specified by **num_children_return**.

VAX only

This argument is optional.

Window Routines QUERY TREE

num_children_return

The number of children associated with the specified window.

VAX only

This argument is optional.

children size return (VAX only)

The size of the buffer containing the child windows, specified in **children_buff_return**.

children_buff_return (VAX only)

A pointer to a data buffer, residing in space you have reserved, where each entry is one child window identifier. The size of the buffer is specified by **children_size_return**. This data is returned by the routine.

DESCRIPTION QUERY TREE lists the parent, the children, and the number of children for a specified window.

QUERY TREE lists the children in bottom-to-top stacking order. QUERY TREE returns a nonzero value if it completes successfully, and zero if it does not.

To specify arguments that describe the child window identifiers returned by the routine, use **children_return** and **num_children_return** to access data owned by Xlib, or use **children_size_return** and **children_buff_return** to obtain a private copy of the data. To free the storage returned by this routine, use the display routine FREE.

VAX	С	Description
X\$C_BAD_WINDOW	BadWindow	A value that you specified for a window argument does not name a defined window.

RAISE WINDOW

Raises a window so that no sibling window obscures it.

VAX FORMAT	X\$RAISE_WINDOW (display, window_id)				
argument information					
	Argument	Usage	Data Type	Access	Mechanism
	display	identifier	uns longword	read	reference
	window_id	identifier	uns longword	read	reference
MIT C FORMAT	XRaiseW	indow (d	isplay, window	′_id)	
argument information	Displ	w(display, wi ay *display; w window_id;	ndow_id)	<u></u>	
ARGUMENTS	display The display	information ori	ginally returned b	y OPEN DIS	SPLAY.
		r of the window	v to be raised. Th rned by any CREA		
DESCRIPTION	RAISE WIN	DOW raises a v	vindow so that no	sibling wind	low obscures it.
	Raising a wi	ndow does not	change the x- and	y-coordinate	es of the window.
	•	**	generates exposure s that were obscur		that window and
	selected subs	structure redire	the window is fals ect on the parent v st event and perfo	vindow, RAI	SE WINDOW
X ERRORS					

VAA	<u> </u>	Description
X\$C_BAD_WINDOW	BadWindow	A value that you specified for a window argument does not name a defined window.

RESIZE WINDOW

Changes the size of a window.

VAX FORMAT X\$RESIZE_WINDOW (display, window_id, width, height)

argument information

Argument	Usage	Data Type	Access	Mechanism
display	identifier	uns longword	read	reference
window_id	identifier	uns longword	read	reference
width	uns longword	uns longword	read	reference
height	uns longword	uns longword	read	reference

MIT C FORMAT XResizeWindow (display, window_id, width, height)

argument	
information	<pre>XResizeWindow(display, window_id, width, height) Display *display; Window window_id; unsigned int width, height;</pre>

ARGUMENTS display

The display information originally returned by OPEN DISPLAY.

window_id

The identifier of the window. The identifier of the window was originally returned by any CREATE WINDOW request.

width

The new width, in pixels, for the window.

height

The new height, in pixels, for the window.

DESCRIPTION RESIZE WINDOW changes the size of a specified window.

The width and height define the inside area of the window, not including the window's border.

Window Routines RESIZE WINDOW

Changing the size of a mapped window can cause the window to lose its contents. If you decrease the size of a mapped window, exposure events are generated on any windows that were obscured.

If the override attribute of the window is false and another client has selected Substructure Redirect on the parent window, RESIZE WINDOW generates a configure request event and performs no further processing.

If you want to change the size of a window and move the window, use MOVE RESIZE WINDOW.

VAX	С	Description
X\$C_BAD_VALUE	BadValue	Some numeric values fall outside the range of values accepted by the request. Unless a specific range is specified for an argument, the full range defined by the argument's type is accepted. Any argument defined as a set of alternatives can generate this error.
X\$C_BAD_WINDOW	BadWindow	A value that you specified for a window argument does not name a defined window.

RESTACK WINDOWS

Restacks an array of windows from top to bottom.

VAX FORMAT X\$RESTACK_WINDOWS

(display, window_ids, num_windows)

argument information

Argument	Usage	Data Type	Access	Mechanism
display	identifier	uns longword	read	reference
window_ids	record	uns longword	read	reference
num_windows	longword	longword	read	reference

MIT C FORMAT XRestackWindows

(display, window_ids, num_windows)

argument	
information	<pre>XRestackWindows(display, window_ids, num_windows); Display *display; Window window_ids[]; int num windows;</pre>
	Inc num_windows,

ARGUMENTS display

The display information originally returned by OPEN DISPLAY.

window ids

A pointer to an array of windows. Each element is the identifier of a window that will be restacked. The length of the array is specified by **num_windows**.

num windows

The total number of window entries. This value specifies the number of elements in **window_ids**.

DESCRIPTION RESTACK WINDOWS restacks an array of windows from top to bottom. The stacking order of the first window in the array is unaffected, but all other windows in the array are stacked underneath it in the order of the

array.

All windows in the specified array must have a common parent.

Window Routines RESTACK WINDOWS

If the override attribute of a window in the array is false and another client has selected substructure redirect on the parent window, RESTACK WINDOWS generates a Configure Request event for each array window that has an override attribute of false and performs no further processing.

VAX	С	Description	
X\$C_BAD_MATCH	BadMatch	Possible causes are as follows:	
		 In a graphics request, the root and depth of the graphics context do not match those of the drawable. An input-only window is used as a drawable. One argument or pair of arguments has the correct type and range but fails to match in some other way required by the request. 	
		 An input-only window lacks this attribute. 	
X\$C_BAD_WINDOW	BadWindow	A value that you specified for a window argument does not name a defined window	

SET WINDOW BACKGROUND

Sets the background of a specified window to the specified pixel.

VAX FORMAT X\$SET WINDOW BACKGROUND

(display, window_id, pixel)

argument information

Argument	Usage	Data Type	Access	Mechanism
display	identifier	uns longword	read	reference
window_id	identifier	uns longword	read	reference
pixel	uns longword	uns longword	read	reference

XSetWindowBackground MIT C FORMAT

(display, window_id, pixel)

argument information	XSetWindowBackground(display, window_id, pixel) Display *display; Window window_id; unsigned long pixel;
ARGUMENTS	display The display information originally returned by OPEN DISPLAY.
	window_id The identifier of the window. The identifier of the window was originally returned by any CREATE WINDOW request.
	pixel The entry in the color map to be used for the window's background.
DESCRIPTION	SET WINDOW BACKGROUND sets the background of a specified window to a specified pixel. SET WINDOW BACKGROUND uses the color map entry specified in pixel for the window's background.
	SET WINDOW BACKGROUND PIXMAP can be performed only on an opaque window. An attempt to perform SET WINDOW BACKGROUND PIXMAP on an input-only window generates an error.

Window Routines SET WINDOW BACKGROUND

VAX	С	Description
X\$C_BAD_MATCH	BadMatch	Possible causes are as follows:
		 In a graphics request, the root and depth of the graphics context do not match those of the drawable. An input-only window is used as a
		 drawable. One argument or pair of arguments has the correct type and range but fails to match in some other way required by the request. An input-only window lacks this attribute.
X\$C_BAD_WINDOW	BadWindow	A value that you specified for a window argument does not name a defined window

SET WINDOW BACKGROUND PIXMAP

Changes the background tile of a specified window.

VAX FORMAT X\$SET_WINDOW_BACKGROUND_PIXMAP (display, window_id, background_pixmap_id)

argument information

Argument Usage Data Type Access Mechanism display identifier uns longword reference read window_id identifier uns longword read reference background_pixmap_id identifier uns longword read reference

MIT C FORMAT XSetWindowBackgroundPixmap

(display, window_id, background_pixmap_id)

argument information	XSetWindowBackgroundPixmap(display, window_id, background_pixmap_id) Display *display; Window window_id; Pixmap background_pixmap_id;
ARGUMENTS	display The display information originally returned by OPEN DISPLAY.
	window_id The identifier of the window that will have its background tile changed. The identifier of the window was originally returned by any CREATE WINDOW request.
	background_pixmap_id The identifier of the pixmap to be used as the background tile.
DESCRIPTION	SET WINDOW BACKGROUND PIXMAP changes the background tile of a specified window.
	SET WINDOW BACKGROUND PIXMAP uses the pixmap specified in background_pixmap_id as a background. If you do not specify a background pixmap, SET WINDOW BACKGROUND PIXMAP uses the background pixmap of the parent window. If you do not specify a background pixmap for the root window, SET WINDOW BACKGROUND PIXMAP restores the default background.
0.00	

Window Routines SET WINDOW BACKGROUND PIXMAP

SET WINDOW BACKGROUND PIXMAP does not repaint the background and does not change the current contents of the window. After you use SET WINDOW BACKGROUND PIXMAP, you can then clear and repaint the screen; this will not repaint the background you just set.

The background pixmap can be freed immediately if no further explicit references to it are made.

SET WINDOW BACKGROUND PIXMAP can be performed only on an opaque window. An attempt to perform SET WINDOW BACKGROUND PIXMAP on an input-only window generates a Bad Match error.

VAX С Description X\$C BAD MATCH BadMatch Possible causes are as follows: In a graphics request, the root and depth of the graphics context do not match those of the drawable. An input-only window is used as a drawable. One argument or pair of arguments has the correct type and range but fails to match in some other way required by the request. An input-only window lacks this attribute. X\$C_BAD_PIXMAP BadPixmap A value that you specified for a pixmap argument does not name a defined pixmap. X\$C_BAD_WINDOW BadWindow A value that you specified for a window argument does not name a defined window.

SET WINDOW BORDER

Sets a window's border to a specified pixel.

VAX FORMAT X\$SET_WINDOW_BORDER

(display, window_id, pixel)

argument information

Argument	Usage	Data Type	Access	Mechanism
display	identifier	uns longword	read	reference
window_id	identifier	uns longword	read	reference
pixel	uns longword	uns longword	read	reference

MIT C FORMAT	XSetWindowBorder (display, window_id, pixel)				
argument information	XSetWindowBorder(display, window_id, pixel) Display *display; Window window_id; unsigned long pixel;				
ARGUMENTS	display The display information originally returned by OPEN DISPLAY.				
	window_id The identifier of the window for which the border is to be changed and repainted. The identifier of the window was originally specified by any CREATE WINDOW request.				
	pixel The entry in the color map to be used for painting the border.				
DESCRIPTION	SET WINDOW BORDER sets the border of a window to a specified pixel. SET WINDOW BORDER uses the color map entry specified in pixel for the window's border.				
	SET WINDOW BORDER cannot be performed on an input-only window; this generates a Bad Match error.				
	To set the border tile of a window to a specified pixel, use SET WINDOW BORDER TILE.				

Window Routines SET WINDOW BORDER

VAX	С	Description
X\$C_BAD_MATCH	BadMatch	Possible causes are as follows:
		 In a graphics request, the root and depth of the graphics context do not match those of the drawable. An input-only window is used as a
		drawable.
		 One argument or pair of arguments has the correct type and range but fails to match in some other way required by the request.
		 An input-only window lacks this attribute.
X\$C_BAD_WINDOW	BadWindow	A value that you specified for a window argument does not name a defined window

SET WINDOW BORDER PIXMAP

Sets the border tile of a specified window.

VAX FORMAT X\$SET_WINDOW_BORDER_PIXMAP

(display, window_id, border_pixmap_id)

argument information

Argument	Usage	Data Type	Access	Mechanism
display	identifier	uns longword	read	reference
window_id	identifier	uns longword	read	reference
border_pixmap_id	identifier	uns longword	read	reference

MIT C FORMAT XSetWindowBorderPixmap

(display, window_id, border_pixmap_id)

argument			
information	XSetWindowBorderPixmap(display, Display *display; Window window_id; Pixmap border_pixmap_id;	window_id,	border_pixmap_id)

ARGUMENTS display

The display information originally returned by OPEN DISPLAY.

window_id

The identifier of the window that will have its border tile changed and repainted. The identifier of the window was originally returned by any CREATE WINDOW request.

border pixmap id

The identifier of the pixmap to be used as a background.

DESCRIPTION SET WINDOW BORDER PIXMAP sets the border tile of a specified window.

SET WINDOW BORDER PIXMAP uses the pixmap specified in **border_pixmap_id** for the border. SET WINDOW BORDER PIXMAP does not repaint the background; CLEAR can be used to repaint the background.

The border pixmap can be freed immediately if no further explicit references to it are made.

Window Routines SET WINDOW BORDER PIXMAP

SET WINDOW BORDER PIXMAP can be performed only on an input output window that has a border. An attempt to perform SET WINDOW BORDER PIXMAP on an input-only window generates a Bad Match error.

To set the border of a window to a specified pixel, use SET WINDOW BORDER.

VAX	С	Description
X\$C_BAD_MATCH	BadMatch	Possible causes are as follows:
		 In a graphics request, the root and depth of the graphics context do not match those of the drawable. An input-only window is used as a drawable. One argument or pair of arguments has the correct type and range but fails to match in some other way required by the request. An input-only window lacks this attribute.
X\$C_BAD_PIXMAP	BadPixmap	A value that you specified for a pixmap argument does not name a defined pixmap.
X\$C_BAD_VALUE	BadValue	Some numeric values fall outside the range of values accepted by the request. Unless a specific range is specified for an argument, the full range defined by the argument's type is accepted. Any argument defined as a set of alternatives can generate this error.
X\$C_BAD_WINDOW	BadWindow	A value that you specified for a window argument does not name a defined window

SET WINDOW BORDER WIDTH

Changes the border width of a window.

VAX FORMAT X\$SET_WINDOW_BORDER_WIDTH (display, window_id, width)

argument information

Argument	Usage	Data Type	Access	Mechanism
display	identifier	uns longword	read	reference
window_id	identifier	uns longword	read	reference
width	uns longword	uns longword	read	reference

(display, window_id, width)

argument	XSetWindowBorderWidth(display,	window id width)	
information	Display *display; Window window_id; unsigned int width;	window_id, widdi)	

ARGUMENTS display

The display information originally returned by OPEN DISPLAY.

window id

The identifier of the window to be raised. The identifier of the window was originally returned by any CREATE WINDOW request.

width

The new width, in pixels, of the window border.

DESCRIPTION SET WINDOW BORDER WIDTH changes the border of a window.

VAX	С	Description
X\$C_BAD_WINDOW	BadWindow	A value that you specified for a window argument does not name a defined window.

Window Routines TRANSLATE COORDINATES

TRANSLATE COORDINATES

Transfers coordinates from the coordinate space of one window to another window.

VAX FORMAT *bool* = X\$TRANSLATE_COORDINATES

(display, src_window_id, dst_window_id, src_x_coord, src_y_coord [,dst_x_coord_return] [,dst_y_coord_return] [,child_id_return])

argument information

Argument	Usage	Data Type	Access	Mechanism
bool	longword	longword	write	value
display	identifier	uns longword	read	reference
src_window_id	identifier	uns longword	read	reference
dst_window_id	identifier	uns longword	read	reference
src_x_coord	longword	longword	read	reference
src_y_coord	longword	longword	read	reference
dst_x_coord_return	longword	longword	write	reference
dst_y_coord_return	longword	longword	write	reference
child_id_return	identifier	uns longword	write	reference

MIT C FORMAT *bool* = **XTranslateCoordinates**

(display, src_window_id, dst_window_id, src_x_coord, src_y_coord, dst_x_coord_return, dst_y_coord_return, child_id_return)

argument information

RETURNS

bool

If TRANSLATE COORDINATES returns zero, this means that the source window and the destination window are on different screens, and that dst_x_coord and dst_y_coord are zero. If the destination coordinates are in a mapped child of the destination window, the identifier of that child window is returned in child_id_return. Otherwise, this argument is set to none.

ARGUMENTS display

The display information originally returned by OPEN DISPLAY.

src_window_id

The identifier of the source window, which was originally returned by any CREATE WINDOW request.

dst_window_id

The identifier of the destination window.

src_x_coord

The x-coordinate of the source window. This coordinate is relative to the origin of the source window. The x- and y-coordinates define the upper left corner of the source window.

src_y_coord

The y-coordinate of the source window. This coordinate is relative to the origin of the source window. The x- and y-coordinates define the upper left corner of the source window.

dst_x_coord_return

The x-coordinate of the destination window. TRANSLATE COORDINATES returns the source coordinates relative to the origin of the source window to the **dst_x_coord_return** and **dst_y_coord_return** arguments, which are relative to the destination window's origin.

VAX only

This argument is optional.

dst_y_coord_return

The y-coordinate of the destination window. TRANSLATE COORDINATES returns the source coordinates relative to the origin of the source window to the **dst_x_coord_return** and **dst_y_coord_return** arguments, which are relative to the destination window's origin.

VAX only

This argument is optional.

Window Routines TRANSLATE COORDINATES

child_id_return

If the destination coordinates are contained in a mapped child of the destination window, the identifier of that child window is returned in **child_id_return**.

VAX only

This argument is optional.

DESCRIPTION TRANSLATE COORDINATES transfers coordinates from the coordinate space of one window to another window. Using TRANSLATE COORDINATES for this purpose frees the server from the need to perform this task.

VAX	С	Description
X\$C_BAD_WINDOW	BadWindow	A value that you specified for a window argument does not name a defined window.

UNMAP SUBWINDOWS

Unmaps all subwindows of a specified window.

VAX FORMAT X\$UNMAP_SUBWINDOWS (display, window_id)

argument information

Argument	Usage	Data Type	Access	Mechanism
display	identifier	uns longword	read	reference
window_id	identifier	uns longword	read	reference

MIT C FORMAT XUnmapSubwindows (display, window_id)

argument information

XUnmapSubwindows(display, window_id) Display *display; Window window id;

ARGUMENTS *display*

The display information originally returned by OPEN DISPLAY.

window_id

The identifier of the window for which all subwindows are to be unmapped. The identifier of the window was originally returned by any CREATE WINDOW request.

DESCRIPTION UNMAP SUBWINDOWS unmaps all subwindows of a specified window, in bottom-to-top stacking order.

UNMAP SUBWINDOWS generates an Unmap Window event on each subwindow and generates exposure events on windows that were obscured.

When you want to unmap a single window, use UNMAP WINDOW.

VAX	С	Description
X\$C_BAD_WINDOW	BadWindow	A value that you specified for a window argument does not name a defined window.

UNMAP WINDOW

Unmaps a window.

VAX FORMAT X\$UNMAP_WINDOW (display, window_id)

argument information

Argument	Usage	Data Type	Access	Mechanism
display	identifier	uns longword	read	reference
window_id	identifier	uns longword	read	reference

MIT C FORMAT XUnmapWindow (display, window_id)

argument information

XUnmapWindow(display, window_id) Display *display; Window window id;

ARGUMENTS display

The display information originally returned by OPEN DISPLAY.

window_id

The identifier of the window to be unmapped. The identifier of the window was originally returned by any CREATE WINDOW request.

DESCRIPTION UNMAP WINDOW unmaps a window.

When you unmap a window using UNMAP WINDOW, any subwindows of the specified window remain mapped, but they will not be visible until the parent window is mapped again.

Unmapping a window generates exposure events on any windows that were obscured by the window and its children. UNMAP WINDOW also generates an Unmap Window event for the window specified in **window_id**, unless the server implements backing stores.

If the specified window is already unmapped, UNMAP WINDOW has no effect.

When you want to unmap all subwindows of a specified window, use UNMAP SUBWINDOWS. Using UNMAP SUBWINDOWS is much more efficient than using UNMAP WINDOW repeatedly.

X ERRORS

VAX	С	Description
X\$C_BAD_WINDOW	BadWindow	A value that you specified for a window argument does not name a defined window.

4 Event Routines

An event is a report of either a change in the state of a device or the execution of a routine called by a client.

The server reports events related to changes in the state of devices such as keyboards and pointers, changes in windows, graphics operations, client communications, and errors. Xlib maintains an event queue for each connection. The transport buffers events on a per-connection basis and delivers them to the Xlib event queues. An event may wait in a transport buffer until it is added to the appropriate Xlib event queues. It is therefore possible for an event to be available to a connection even though it has not yet been queued in the Xlib event queue.

The event routines allow client programs to select the types of events that they want to be informed about and to manage event processing.

The routines described in this chapter allow you to perform the following operations:

- Select the event types to send to a window
- Send an event to a window
- Manipulate the event queue
- Enable or disable synchronization
- Handle I/O errors
- Handle server errors
- Return error messages

For information on how to use the event routines, see the VMS DECwindows Xlib Programming Volume.

The routines described in this chapter are listed in Table 4-1.

Table 4–1 Event Routines

Routine Name	Description	
CHECK IF EVENT	Checks the event queue for the event that you specify and flushes the output buffer if the event is not found.	
CHECK MASK EVENT	Removes the next matching event from the queue.	
CHECK TYPED EVENT	Returns the next event in the Xlib event queue that matches the event type.	

(continued on next page)

Event Routines

Routine Name	Description
CHECK TYPED WINDOW EVENT	Returns the next matched event in the queue for the specified window.
CHECK WINDOW EVENT	Removes the next matching event from the queue and returns immediately to indicate the status.
EVENTS QUEUED	Checks the number of events in the event queue.
FLUSH	Flushes the Xlib output buffer for a client connection.
GET ERROR DATABASE TEXT	Returns error messages from the error database.
GET ERROR TEXT	Returns a text string that describes the error code that you specify.
GET MOTION EVENTS	Returns pointer motion events for a window based on the time coordinates that you supply
IF EVENT	Checks the event queue for the event that you specify in the predicate procedure and removes the event if the events match.
MASK EVENT	Removes the next matching event from the queue or blocks until a matching event is received.
NEXT EVENT	Gets the next event from the event queue, then removes the event.
PEEK EVENT	Peeks at and copies an event from the event queue.
PEEK IF EVENT	Checks the event queue for the event that you specify, but does not remove the event from the event queue.
PENDING	Returns the number of pending events.
PUT BACK EVENT	Copies an event back onto the head of the client's Xlib event queue.
SELECT ASYNC EVENT	Specifies an action routine and argument to be called when an event occurs.
SELECT ASYNC INPUT	Specifies an action routine and arguments to be called when some subset of events occurs
SELECT INPUT	Selects the event types to send to a window.
SEND EVENT	Sends an event to a window without the window requesting the event.
SET AFTER FUNCTION	The synchronization handler to call before returning from an Xlib routine.

Table 4–1 (Cont.) Event Routines

(continued on next page)

Routine Name	Description
SET ERROR HANDLER	A user-written nonfatal error handler to be called when an XError event is received.
SET IO ERROR HANDLER	A user-written routine to handle fatal I/O errors.
SYNC	Flushes the client's Xlib output buffer and waits for all requests to be received and processed by the server.
SYNCHRONIZE	Enables or disables synchronization for a display and returns the status of the previous state.
WINDOW EVENT	Removes the next matching event from the queue for the specifed window.

4.1 Event Data Structure

The event data structure is a union of structures that stores values for input event attributes. Client programs can use the event mask to select the input event attributes for which they receive notification.

Note: See the VMS DECwindows Xlib Programming Volume for a complete description of the structures that form the event data structure. The VMS DECwindows Xlib Programming Volume includes descriptions of the structure members for both the VAX binding and the MIT C binding.

The VAX binding event structure is shown in Figure 4-1.

Figure 4–1 Event Data Structure (VAX Binding)

	x\$l_evnt_type	0
*	variable event data, depending upon x\$l_evnt_type (124 bytes)	~~~~~~~~~~~~~~~~~~~~~~~~~~~~~~~~~~~~~~
		128

The members of the structures that comprise the VAX binding event data structure are described in the VMS DECwindows Guide to Xlib Programming: VAX Binding.

The MIT C binding event structure is shown in Figure 4–2.

Event Routines 4.1 Event Data Structure

Figure 4–2 Event Data Structure (MIT	С	C Binding	i)
--------------------------------------	---	-----------	----

```
typedef union _XEvent {
        int type;
        XAnyEvent xany;
        XKeyEvent xkey;
        XButtonEvent xbutton;
        XMotionEvent xmotion;
        XCrossingEvent xcrossing;
        XFocusChangeEvent xfocus;
        XExposeEvent xexpose;
        XGraphicsExposeEvent xgraphicsexpose;
        XNoExposeEvent xnoexpose;
        XVisibilityEvent xvisibility;
        XCreateWindowEvent xcreatewindow;
        XDestroyWindowEvent xdestroywindow;
        XUnmapEvent xunmap;
        XMapEvent xmap;
        XMapRequestEvent xmaprequest;
        XReparentEvent xreparent;
        XConfigureEvent xconfigure;
        XGravityEvent xgravity;
        XResizeRequestEvent xresizerequest;
        XConfigureRequestEvent xconfigurerequest;
        XCirculateEvent xcirculate;
        XCirculateRequestEvent xcirculaterequest;
        XPropertyEvent xproperty;
        XSelectionClearEvent xselectionclear;
        XSelectionRequestEvent xselectionrequest;
        XSelectionEvent xselection;
        XColormapEvent xcolormap;
        XClientMessageEvent xclient;
        XMappingEvent xmapping;
        XErrorEvent xerror;
        XKeymapEvent xkeymap;
        long pad[24];
} XEvent;
```

The members of the structures that comprise the MIT C binding event data structure are described in the VMS DECwindows Guide to Xlib Programming: MIT C Binding.

4.2 The Event Mask

The event routines require that you use the **event_mask** argument to define the events for which a client receives notice. To do this, you pass an event mask to an Xlib event-handling function that takes an event_mask argument. The event mask name describes the events that you want the server to return to the client.

Table 4-2 lists the elements of the event mask and their descriptions.

Event Routines 4.2 The Event Mask

Bit	VAX Value	MIT C Value	Description
1	X\$M_KEY_PRESS	KeyPressMask	Keyboard down events wanted
2	X\$M_KEY_RELEASE	KeyReleaseMask	Keyboard up events wanted
3	X\$M_BUTTON_PRESS	ButtonPressMask	Pointer button down events wanted
4	X\$M_BUTTON_RELEASE	ButtonReleaseMask	Pointer button up events wanted
5	X\$M_ENTER_WINDOW	EnterWindowMask	Pointerwindow entry events wanted
6	X\$M_LEAVE_WINDOW	LeaveWindowMask	Pointerwindow leave events wanted
7	X\$M_POINTER_MOTION	PointerMotionMask	Pointer motion events wanted
8	X\$M_POINTER_MOTION_HINT	PointerMotionHintMask	Pointer motion hints wanted
9	X\$M_BUTTON1_MOTION	Button1MotionMask	Pointer motion while button 1 down
10	X\$M_BUTTON2_MOTION	Button2MotionMask	Pointer motion while button 2 down
11	X\$M_BUTTON3_MOTION	Button3MotionMask	Pointer motion while button 3 down
12	X\$M_BUTTON4_MOTION	Button4MotionMask	Pointer motion while button 4 down
13	X\$M_BUTTON5_MOTION	Button5MotionMask	Pointer motion while button 5 down
14	X\$M_BUTTON_MOTION	ButtonMotionMask	Pointer motion while any button down
15	X\$M_KEYMAP_STATE	KeymapStateMask	Keyboard state wanted at window entry and focus in
16	X\$M_EXPOSURE	ExposureMask	Any exposure wanted
17	X\$M_VISIBILITY_CHANGE	VisibilityChangeMask	Any change in visibility wanted
18	X\$M_STRUCTURE_NOTIFY	StructureNotifyMask	Any change in window structure wanted
19	X\$M_RESIZE_REDIRECT	ResizeRedirectMask	Redirect resize of this window
20	X\$M_SUBSTRUCTURE_NOTIFY	SubstructureNotifyMask	Substructure notification wanted
21	X\$M_SUBSTRUCTURE_ REDIRECT	SubstructureRedirectMask	Redirect substructure of window
22	X\$M_FOCUS_CHANGE	FocusChangeMask	Any change in input focus wanted
23	X\$M_PROPERTY_CHANGE	PropertyChangeMask	Any change in property wanted
24	X\$M_COLORMAP_CHANGE	ColormapChangeMask	Any change in color map wanted
25	X\$M_OWNER_GRAB_BUTTON	OwnerGrabButtonMask	Automatic grabs should activate with owner_events set to true

Table 4–2 Event Mask Elements

You can also specify X\$M_NO_EVENT or NoEventMask in **event_mask** to indicate that no events are wanted.

Event Routines 4.3 The Predicate Procedure

4.3 The Predicate Procedure

Xlib provides routines that allow you to see if the next event on the Xlib event queue is the one that your client program wants. These routines require you to provide a predicate procedure, which determines if the next event in the queue matches the one your client program wants.

Your predicate procedure must decide only if the event is useful (for example, by checking the *type* member of the event data structure) and must not call Xlib routines. Xlib routines lock the event queue when they access it; the predicate procedure is called from within an Xlib routine and must not attempt to lock the queue itself.

The format of the predicate procedure in the MIT C binding is as follows:

```
Bool (*predicate) (display, event, args)
Display *display;
XEvent *event;
char *args;
```

The arguments of the predicate procedure are defined as follows:

display	A pointer to the display data structure for which you want to check the input event queue. OPEN DISPLAY returned a pointer to the display structure when it opened the display.
event	A pointer to the event data structure. The event data structure is a union of the individual structures declared for each event type.
args	A pointer to the arguments passed in from IF EVENT, CHECK IF EVENT, or PEEK IF EVENT.

The predicate procedure should return a nonzero (true) or zero (false) value to indicate if the event is the one that should be returned. Xlib calls the predicate procedure once for each event in the queue until it finds a match between the event in the queue and the event specified by the corresponding routine.

4.4 Time Coordinate Data Structure

The time coordinate data structure defines the data structure that is returned by the GET MOTION EVENTS routine.

The VAX binding time coordinate data structure is shown in Figure 4-3.

Figure 4–3 Time Coordinate Data Structure (VAX Binding)

x\$I_tir	mc_time	0
x\$w_timc_y	x\$w_timc_x	4

The members of the VAX binding time coordinate structure are described in Table 4–3.

Event Routines 4.4 Time Coordinate Data Structure

Binding)	
Member Name	Contents
X\$C_TIMC_TIME	Set to the time, in milliseconds
X\$C_TIMC_X	Set to the x-coordinate of the pointer cursor and is reported relative to the origin of the specified window
X\$C_TIMC_Y	Set to the y-coordinate of the pointer cursor and is reported relative to the origin of the specified window

Table 4–3 Members of the Time Coordinate Data Structure (VAX Binding)

The MIT C binding time coordinate data structure is shown in Figure 4-4.

Figure 4–4 Time Coordinate Data Structure (MIT C Binding)

```
typedef struct _XTimeCoord {
   Time time;
   short x, y;
   } XTimeCoord;
```

The members of the MIT C binding time coordinate structure are described in Table 4–4.

Table 4–4 Members of the Time Coordinate Data Structure (MIT C Binding)

Member Name	Contents
time	Set to the time, in milliseconds
x	Set to the x-coordinate of the pointer cursor and are reported relative to the origin of the specified window
у	Set to the y-coordinate of the pointer cursor and are reported relative to the origin of the specified window

4.5 Error Handling

There are two default Xlib error handlers: one to handle typically fatal conditions, such as losing the connection to a display, and one to handle error events from the server. The default error handlers print an explanatory message and exit. You can substitute your own user-written error handling routines for the default error handlers at any time. If either of the error handling routines (SET ERROR HANDLER or SET IO ERROR HANDLER) is passed a null pointer, Xlib reinvokes the default error handler. Xlib calls the default or user-written error handler whenever an error event is received. The error event is assumed to be nonfatal, and it is acceptable for the error handler to generate a return. The error handler should not perform any operations, either directly or indirectly, on the display.

The Xlib routines can return the error codes described in Table 4–5.

VAX	MIT C	Description	
X\$C_BAD_ACCESS	BadAccess	Possible causes are as follows:	
		 An attempt to grab a key/button combination that has already been grabbed by another client An attempt to free a color map entry that was not allocated by the client An attempt to store in a read-only or unallocated color map entry An attempt to modify the access control list from other than the local host An attempt to select an event type that at most one client can select at a time, when another client has already selected it 	
X\$C_BAD_ALLOC	BadAlloc	The server did not allocate the requested resource for any cause.	
X\$C_BAD_ATOM	BadAtom	The value that you specified in an atom argument does not name a defined atom.	
X\$C_BAD_COLOR	BadColor	A value that you specified for a color map argument does not name a defined color map.	
X\$C_BAD_CURSOR	BadCursor	A value that you specified for a cursor argument does not nam a defined cursor.	
X\$C_BAD_ DRAWABLE	BadDrawable	A value that you specified for a drawable argument does not name a defined window or pixmap.	
X\$C_BAD_FONT	BadFont	A value that you specified for a font argument does not name a defined font (or, in some cases, graphics context).	
X\$C_BAD_GC	BadGC	A value that you specified for a graphics context argument doe not name a defined graphics context.	
X\$C_BAD_ID_ CHOICE	BadIDChoice	The value that you chose for a resource identifier is either not included in the range assigned to the client, or it is already in use. Under normal circumstances this cannot occur and should be considered a server or Xlib error.	
X\$C_BAD_ IMPLEMENTATION	BadImplementation	The server does not implement some aspect of the request. This error is most likely caused by a server extension; a server that generates this error for a core protocol request is deficient. As such, this error is not listed for any particular request. Client programs should be prepared to receive this type of error and either handle or discard it.	

 Table 4–5
 Xlib Error Codes

(continued on next page)

Event Routines 4.5 Error Handling

VAX	MIT C	Description	
X\$C_BAD_LENGTH	BadLength	The length of a request is shorter or longer than required to minimally contain the arguments. This error usually indicates a internal Xlib or server error. The length of a request exceeds t maximum length accepted by the server.	
X\$C_BAD_MATCH	BadMatch	Possible causes are as follows:	
		 In a graphics request, the root and depth of the graphics context do not match those of the drawable. An input-only window is used as a drawable. One argument or pair of arguments has the correct type and range but fails to match in some other way required by the request. An input-only window lacks this attribute. 	
X\$C_BAD_NAME	BadName	The font or color that you specified does not exist.	
X\$C_BAD_PIXMAP	BadPixmap	A value that you specified for a pixmap argument does not nam a defined pixmap.	
X\$C_BAD_REQUEST	BadRequest	The major or minor opcode that you specified does not indicate a valid request. This is usually an Xlib or server error.	
X\$C_BAD_VALUE	BadValue	Some numeric values fall outside the range of values accepted by the request. Unless a specific range is specified for an argument, the full range defined by the argument's type is accepted. Any argument defined as a set of alternatives can generate this error.	
X\$C_BAD_WINDOW	BadWindow	A value that you specified for a Window argument does not name a defined window.	

Table 4–5 (Cont.) Xlib Error Codes

Note: The Bad Atom, Bad Color, Bad Cursor, Bad Drawable, Bad Font, Bad Pixmap, and Bad Window errors are also used when the argument type is extended by a set of fixed alternatives.

4.6 Error Event Data Structure

The error event data structure defines the format of errors reported to the default or user-supplied error handlers.

The VAX binding error event data structure is shown in Figure 4-5.

Event Routines

4.6 Error Event Data Structure

Figure 4–5 Error Event Data Structure (VAX Binding)

x\$I_erev_type			
x\$a_erev_display			
x\$I_erev_resource_id			
x\$l_erev_serial			
x\$b_erev_minor_code	x\$b_erev_request_code	x\$b_erev_error_code	

The members of the VAX binding error event data structure are described in Table 4–6.

Member Name	Contents
X\$L_EREV_TYPE	The type of event.
X\$A_EREV_DISPLAY	The display information originally returned by OPEN DISPLAY.
X\$L_EREV_RESOURCE_ID	The resource identifier associated with the error.
X\$L_EREV_SERIAL	The serial number of the request processed by the server immediately before the failing call was made. Xlib and the server use the serial number to identify the protocol request that caused the error.
X\$B_EREV_ERROR_CODE	The error code of the failed request. The error codes are described in Table 4-5.
X\$B_EREV_REQUEST_CODE	The major operation code of the failed request.
X\$B_EREV_MINOR_CODE	The minor operation code of the failed request.

Table 4–6 Members of the Error Event Data Structure (VAX Binding)

The MIT C binding error event data structure is shown in Figure 4-6.

Figure 4–6 Error Event Data Structure (MIT C Binding)

```
typedef struct _XErrorEvent {
    int type;
    Display *display;
    XID resourceid;
    unsigned long serial;
    unsigned char error_code;
    unsigned char request_code;
    unsigned char minor_code;
}XErrorEvent;
```

Event Routines 4.6 Error Event Data Structure

The members of the MIT C binding error event data structure are described in Table 4–7.

Member Name Contents type The type of event. display The display information originally returned by OPEN DISPLAY. The resource identifier associated with the resourceid error. serial The serial number of the request processed by the server immediately before the failing call was made. Xlib and the server use the serial number to identify the protocol request that caused the error. error_code The error code of the failed request. The error codes are described in Table 4-5. request code The major operation code of the failed request. minor_code The minor operation code of the failed request.

Table 4–7 Members of the Error Event Data Structure (MIT C Binding)

4.7 Event Routines

The following pages describe the Xlib event routines.

CHECK IF EVENT

Checks the event queue for the event that you specify in the predicate procedure and flushes the output buffer if the event is not found.

VAX FORMAT ρ

present_return = X\$CHECK_IF_EVENT
 (display, event_return, predicate, arg)

argument information

Argument	Usage	Data Type	Access	Mechanism
present_return	Boolean	longword	write	value
display	identifier	uns longword	read	reference
event_return	record	x\$event	write	reference
predicate	procedure	proc entry mask	read	reference
arg	longword	uns longword	read	value

MIT C FORMAT present_return = XCheckIfEvent (display, event_return, predicate, arg)

argument		•
information	<pre>Bool XCheckIfEvent(display, Display *display; XEvent *event_return; Bool (*predicate)(); char *arg;</pre>	event_return, predicate, arg)

RETURNS

present return

A Boolean value that specifies whether the routine completed successfully. When the value of **present_return** is zero, no matching events were found. When the value of **present_return** is one (1), a matching event was found.

ARGUMENTS display

The display information originally returned by OPEN DISPLAY.

event_return

A pointer to the event structure to which the matching event is returned. CHECK IF EVENT copies the matched event's associated structure into this client-supplied structure. The event data structure is shown in Section 4.1.

Event Routines CHECK IF EVENT

predicate

A pointer to a user-supplied procedure that determines if the next event in the event queue matches the event you specify in the **args** argument. When true, **predicate** returns a nonzero value. When false, **predicate** returns zero. Xlib calls the predicate procedure once for each event in the queue until it returns true.

For more information about the predicate procedure see Section 4.3.

arg

The user-specified arguments that are passed to the predicate procedure.

DESCRIPTION CHECK IF EVENT returns true when the specified predicate procedure returns true for the next event in the queue that matches the specified event. If the predicate procedure finds a match, CHECK IF EVENT copies the matched event into the client-supplied event structure and returns true. The event is removed from the queue. All earlier events in the queue are not discarded.

If the predicate procedure finds no match, CHECK IF EVENT returns false and flushes the output buffer. CHECK IF EVENT does not block.

The event data structure is shown in Section 4.1.

CHECK MASK EVENT

Removes the next matching event from the queue and immediately returns a value to indicate the status.

VAX FORMAT present_return = **X\$CHECK_MASK_EVENT** (display, event_mask, event_return)

argument information

Argument	Usage	Data Type	Access	Mechanism
present_return	Boolean	longword	write	value
display	identifier	uns longword	read	reference
event_mask	mask_longword	longword	read	reference
event_return	record	x\$event	write	reference

MIT C FORMAT	present_return = XCheckMaskEvent		
	(display, event_mask, event_return)		

argument		
information	Bool XCheckMaskEvent(display, event_mask, event_return) Display *display; long event_mask; XEvent *event return;	

RETURNS *present_return*

A Boolean value that specifies whether the routine completed successfully. When **present_return** is false, no matching events were found. When **present_return** is true, a matching event was found.

ARGUMENTS display

The display information originally returned by OPEN DISPLAY.

event_mask

A bitmask that specifies the event types for which you want to remove an event. The mask is an inclusive OR of one or more of the event mask elements described in Table 4–2.

event_return

A pointer to an event structure to which the matching event is returned. CHECK MASK EVENT copies the matched event's associated data structure into this client-supplied data structure. The event data structure is shown in Section 4.1.

Event Routines CHECK MASK EVENT

DESCRIPTION CHECK MASK EVENT searches the event queue, and the server connection, for the event that matches the specified mask. If it finds a match, CHECK MASK EVENT removes the event, copies it into an event structure supplied by the caller and returns true. Earlier events in the queue are not discarded.

If no matching event has been queued, CHECK MASK EVENT flushes the client's output buffer and returns false.

Note that CHECK MASK EVENT differs from MASK EVENT in that CHECK MASK EVENT returns immediately while MASK EVENT blocks until a match is found. CHECK MASK EVENT also returns a Boolean value indicating if the event was returned.

The event data structure is shown in Section 4.1.

.

CHECK TYPED EVENT

Returns and removes the next event in the event queue that matches the event type.

VAX FORMAT present_return = **X\$CHECK_TYPED_EVENT** (display, event_type, event_return)

argument information

Argument	Usage	Data Type	Access	Mechanism
present_return	Boolean	longword	write	value
display	identifier	uns longword	read	reference
event_type	longword	longword	read	reference
event_return	record	x\$event	write	reference

MIT C FORMAT	<pre>present_return = XCheckTypedEvent</pre>
	(display, event_type, event_return)

argument	
information	Bool XCheckTypedEvent(display, event_type, event_return) Display *display; int event_type; XEvent *event return;

RETURNS *present_return* A Boolean value that specifies whether

A Boolean value that specifies whether the routine completed successfully. When the value of **present_return** is false, no matching events were found. When the value of **present_return** is true, a matching event was found.

ARGUMENTS display

The display information originally returned by OPEN DISPLAY.

event_type

The event type to be compared.

event_return

A pointer to an event structure to which the matching event is returned. CHECK TYPED EVENT copies the matched event's associated structure into this client-supplied structure.

Event Routines CHECK TYPED EVENT

DESCRIPTION CHECK TYPED EVENT searches the event queue for the first event that matches the specified event type. If CHECK TYPED EVENT does not find a match, Xlib searches the available events for the connection that have yet to be queued. If CHECK TYPED EVENT finds a match, it removes the event, copies the associated event structure to the event structure specified by **event_return**, and returns true. Earlier events in the queue are not discarded.

If no match is found, CHECK TYPED EVENT flushes the output buffer and returns false.

-

CHECK TYPED WINDOW EVENT

Returns the next matching event in the queue for the specified window.

present_return = X\$CHECK_TYPED_WINDOW_EVENT (display, window_id, event_type, event_return) **VAX FORMAT**

argument						
information	Argument	Usage	Data Type	Access	Mechanism	
	present_return	Boolean	longword	write	value	
	display	identifier	uns longword	read	reference	
	window_id	identifier	uns longword	read	reference	
	event_type	longword	longword	read	reference	
	event_return	record	x\$event	write	reference	
MIT C FORMAT			neckTypedWi			
	(display,	window_ic	l, event_type,	event_re	turn)	
argument information	Bool XCheckT	ypedWindowEve	ent(display, wir		ent_type,	
	Display	y *display;	event_returr	1)		
	int eve	window_id; ent_type; *event_retu:	rn;			
RETURNS	When the valu	ue that specifi 1e of present	es whether the ro _ return is false, : resent_return is	no matching	events were	
ARGUMENTS	display					
	The display information originally returned by OPEN DISPLAY.					
	<i>window_id</i> The window identifier for which you want to check the typed event.					
	avant tun	۵				
	event_typ The event type		red.			

Event Routines CHECK TYPED WINDOW EVENT

event_return

A pointer to an event structure to which the matching event is returned. CHECK TYPED WINDOW EVENT returns the matched event's associated structure into this client-supplied structure.

DESCRIPTION CHECK TYPED WINDOW EVENT searches the event queue for the events associated with the specified type and window. If CHECK TYPED WINDOW EVENT does not find a match, Xlib searches the available events for the connection that have yet to be queued. If it finds a match, CHECK TYPED WINDOW EVENT removes the event from the queue, copies it into the event data structure specified by **event_return**, and returns true. Earlier events in the queue are not discarded. If no match is found, CHECK TYPED WINDOW EVENT flushes the output buffer and returns false.

CHECK WINDOW EVENT

Removes the next matching event from the queue and indicates status.

VAX FORMAT	present_return = X\$CHECK_WINDOW_EVENT
	. (display, window_id, event_mask, event_return)

argument	·····				
information	Argument	Usage	Data Type	Access	Mechanism
	present_return	Boolean	longword	write	value
	display	identifier	uns longword	read	reference
	window_id	identifier	uns longword	read	reference
	event_mask	mask_longword	uns longword	read	reference
	event_return	record	x\$event	write	reference
MIT C FORMAT		turn = XChecl window_id, ev			urn)
argument information	Display Window long ev	<pre>indowEvent(displa event_ v *display; window_id; vent_mask; *event_return;</pre>	ay, window_id, _return)	event_mas}	ς,
RETURNS	When the valu	eturn ne that specifies where of present_return the value of prese	ırn is false, no n	natching ev	ents were
ARGUMENTS	display The display in	formation original	ly returned by O	PEN DISPI	LAY.
	window_ic The identifier the event queu	of the window for	which you want t	to remove t	he event from

Event Routines CHECK WINDOW EVENT

event_mask

A bitmask that specifies the events types for which you want to remove an event. This mask is an inclusive OR of one or more of the event mask elements described in Table 4–2.

event_return

A pointer to an event structure to which the matching event is returned. CHECK WINDOW EVENT copies the matched event's associated structure to this client-supplied structure. The event data structure is shown in Section 4.1.

DESCRIPTION CHECK WINDOW EVENT searches the event queue for the next event that matches both **window_id** and **event_mask**. If CHECK WINDOW EVENT does not find a match, Xlib searches the available events for the connections that have yet to be queued.

If it finds a match, CHECK WINDOW EVENT removes the event, copies it into the event structure specified in **event_return**, and returns true. Earlier events on the queue are not discarded. If no matching event is found, CHECK WINDOW EVENT flushes the output buffer and returns false.

Note that CHECK WINDOW EVENT differs from WINDOW EVENT in that CHECK WINDOW EVENT returns immediately while WINDOW EVENT blocks until a match is found.

The event data structure is shown in Section 4.1.

EVENTS QUEUED

Checks the number of events in the event queue.

VAX FORMAT	count = X	\$EVENTS_	QUEUED (a	display, mode)		
argument information	Argument	Usage	Data Type	Access	Mechanism	
	count display mode	longword identifier longword	longword uns longword longword	write read read	value reference reference	

MIT C FORMAT	count = XEventsQueued (display, mode)
argument information	<pre>int XEventQueued(display, mode) Display *display; int mode;</pre>
RETURNS	<i>count</i> The number of events in the event queue.
ARGUMENTS	display The display information originally returned by OPEN DISPLAY.

The mode by which you want to return the number of queued events. The predefined values for **mode** are as follows:

Event Routines EVENTS QUEUED

VAX		Description
X\$C_QUEUED_ALREADY	QueuedAlready	Returns the number of events already in the queue
X\$C_QUEUED_AFTER_ FLUSH	QueuedAfterFlush	Returns the number of events already in the queue, if it is nonzero. If there are no events in the queue, it flushes the output buffer, attempts to read more events for the applications's connection, and returns the number read.
X\$C_QUEUED_AFTER_ READING	QueuedAfterReading	Returns the number of events already in the queue, if it is nonzero. If there are no events in the queue, it attempts to read more events for the applications's connection, without flushing the output buffer, and returns the number read.

DESCRIPTION EVENTS QUEUED checks the number of events in the event queue, including those that have yet to be queued. Xlib maintains an event queue for each connection. The transport buffers events on a per-connection basis and delivers them to the Xlib event queues. An event may wait in a transport buffer until it is added to the appropriate Xlib event queues. It is therefore possible for an event to be available to a connection even though it has not yet been queued in the Xlib event queue.

EVENTS QUEUED always returns immediately without I/O if there are events in the queue. EVENTS QUEUED with a mode of Queued After Flush is identical to PENDING. EVENTS QUEUED with a mode of Queued Already is identical to the Q LENGTH display routine. _____

FLUSH					
	Flushes the Xlil	o output buffe	r for a client conne	ction.	
VAX FORMAT	X\$FLUSH	(display))		
argument information					
	Argument	Usage	Data Type	Access	Mechanism
	display	identifier	uns longword	read	reference
MIT C FORMAT argument information	XFlush(displa	display) 			
ARGUMENT	display The display int	formation ori	ginally returned b	y OPEN DIS	SPLAY.
DESCRIPTION	output buffer b done as needed	out have not I, the next ti	requests that have yet been sent to th me the client calls client programs d	ne server. Be PENDING,	ecause flushing i NEXT EVENT,

Event Routines GET ERROR DATABASE TEXT

GET ERROR DATABASE TEXT

Returns error messages from the error database.

VAX FORMAT

X\$GET_ERROR_DATABASE_TEXT

(display, appl_name, message_name, default_message_name, buff_return [,length])

argument

information

Argument	Usage	Data Type	Access	Mechanism
display	identifier	uns longword	read	reference
appl_name	char string	character string	read	descriptor
message_name	char string	character string	read	descriptor
default_message_ name	char string	character string	read	descriptor
buff_return	char string	character string	write	descriptor
length	word	uns word	write	reference

MIT C FORMAT XGetErrorDatabaseText

(display, appl_name, message_name, default_message_name, buff_return, length)

char *buff_return; int length;

ARGUMENTS display

The display information originally returned by OPEN DISPLAY.

appl_name

The name of the application for which you want to obtain error messages.

Event Routines GET ERROR DATABASE TEXT

message name

The type of the error message that you want. Xlib uses the following message types to report errors:

VAX Binding	MIT C Binding	Description
X\$C_PROTO_ERROR	XProtoError	The protocol error number is used as a string for message_name .
X\$C_XLIB_MESSAGE	XlibMessage	These are the message strings that are used internally by Xlib.
X\$C_REQUEST	XRequest	The major protocol request number is used for the message argument. If no string is found in the error database, the default string is returned to buff_return .

VAX only

The **message_name** argument is the address of a character string descriptor that points to the string.

MIT C only

The **message_name** argument is a pointer to the null-terminated character string.

default_message_name

The default error message if no message is found in the database.

buff_return

The error message.

length

The size of the buffer that is passed in **buff_return**.

VAX only

This argument is optional.

DESCRIPTION GET ERROR DATABASE TEXT returns a message (or the default message) from the error message database. Xlib uses this function internally to look up error messages.

GET ERROR TEXT

Returns a text string that describes the error code that you specify.

VAX FORMAT X\$GET_ERROR_TEXT (display, code, buff_return [,len_return])

argument information

Argument	Usage	Data Type	Access	Mechanism
display	identifier	uns longword	read	reference
code	longword	longword	read	reference
buff_return	char string	character string	write	descriptor
len_return	longword	uns longword	write	reference

MIT C FORMAT XGetErrorText

(display, code, buff_return, length)

argument information

XGetErrorText(display, code, buff_return, length)
 Display *display;
 int code;
 char *buff_return;
 int length;

ARGUMENTS *display*

The display information originally returned by OPEN DISPLAY.

code

The error code for which you want to obtain a textual description.

Event Routines GET ERROR TEXT

buff_return

A pointer to the buffer to which GET ERROR TEXT returns the description.

VAX only

The **buff_return** argument is the address of a character string descriptor that points to the string.

MIT C only

The **buff_return** argument is a pointer to a client-allocated buffer.

len_return (VAX only)

The size of the text string that GET ERROR TEXT returns. This argument is optional in the VAX binding.

length (MIT C only)

The size of the **buff_return** buffer.

DESCRIPTION GET ERROR TEXT returns a textual description of the error code that you specify. You should use this routine to obtain an error description because extensions to Xlib can define their own error codes and strings.

Event Routines GET MOTION EVENTS

GET MOTION EVENTS

Returns pointing device motion events for a window based on the time coordinates that you supply.

VAX FORMAT

status_return = X\$GET_MOTION_EVENTS

(display, window_id, start, stop, num_events_return [,time_return] [,time_size] [,time_buff_return])

argument information

Argument	Usage	Data Type	Access	Mechanism
status_return	cond_value	uns longword	write	value
display	identifier	uns longword	read	reference
window_id	identifier	uns longword	read	reference
start	longword	uns longword	read	reference
stop	longword	uns longword	read	reference
num_events_return	longword	longword	write	reference
time_return	address	uns longword	write	reference
time_size	longword	longword	read	reference
time_buff_return	array	uns longword	write	reference

MIT C FORMAT timecoord_return = **XGetMotionEvents** (display, window_id, start, stop, num_events_return)

Value	Description	
X\$_ERRORREPLY	An error was received from the server.	

Event Routines GET MOTION EVENTS

Value	Description		
X\$_TRUNCATED	The user buffer specified in time_buff_return was not large enough.		
SS\$_NORMAL	The routine completed successfully.		

timecoord_return (MIT C only)

All the events in the motion history buffer that fall within the specified starting and stopping times (inclusive), and that have coordinates that lie within the specified window (including borders) at its current placement, are returned.

If the starting time is later than the stopping time, or if the starting time is in the future, no events are returned.

The time coordinate data structure is shown in Section 4.4.

ARGUMENTS display

The display information originally returned by OPEN DISPLAY.

window_id

The identifier of the window for which you want to receive motion events.

start

The beginning of the time interval, in milliseconds, for which the events are returned from the motion history buffer. You can pass a time-stamping, expressed in milliseconds, or the predefined values $X\C_CURRENT_TIME$ or CurrentTime. If the stopping time is in the future, it is equivalent to specifying Current Time.

stop

The end of the time interval, in milliseconds, for which the events are returned from the motion history buffer. You can pass a time-stamping, expressed in milliseconds, or the predefined values X\$C_CURRENT_TIME or CurrentTime. If the stopping time is in the future, it is equivalent to specifying Current Time.

num_events_return

A pointer to the number of events returned from the motion history buffer.

time_return (VAX only)

The address of the time coordinate data structure. This argument is optional. You can specify either **time_return** to receive the address of the time coordinate data structure, or the **time_size** and **time_buff_return** arguments to receive an array of time coordinates in a buffer.

time_size (VAX only)

The length of the time coordinate buffer. This argument is optional.

time_buff_return (VAX only)

A pointer to an array of time coordinates. The length of the array is specified by **time_size**. This argument is optional.

Event Routines GET MOTION EVENTS

DESCRIPTION	GET MOTION EVENTS returns a pointer to all of the events in the pointing device motion history queue that fall between the starting and stopping times (inclusive) that you specify and that have coordinates that lie within (including borders) the specified window at its present placement.
	If the starting time is later that the stopping time, or if the starting time is in the future, no events are returned. If the stopping time is in the future, it is equivalent to specifying the predefined value Current Time, which is reserved for use in requests to represent the current server time.
	GET MOTION EVENTS does not request notification of pointing device motion history events from the Xlib input event queue; it receives this information in the form of a reply directly from the server.
	The time coordinate data structure is shown in Section 4.4.
	The <i>time</i> member of the time coordinate data structure is set to the time in milliseconds. The x and y members are set to the coordinates of the pointer and are reported relative to the origin of the specified window.
	Clients should use FREE to free the data that is returned from this call.
Note:	Some X11 server implementations maintain a history of pointer motion by storing the pointer position at each pointer hardware interrupt in a motion history buffer. GET MOTION EVENTS returns a pointer to the events in the motion history buffer. The

X ERRORS

VAX	МІТ С	Description
X\$C_BAD_WINDOW	BadWindow	A value that you specified for a window argument does not name a defined window.

VMS DECwindows server does not support the motion history buffer.

IF EVENT

Checks the input event queue for the event that you specify in the predicate procedure, and removes the event from the queue if the events match.

VAX FORMAT

X\$IF_EVENT (display, event return, predicate, arg)

argument

information

Argument	Usage	Data Type	Access	Mechanism
display	identifier	uns longword	read	reference
event_return	record	x\$event	write	reference
predicate	procedure	proc entry mask	read	reference
arg	longword	uns longword	read	value

MIT C FORMAT XIfEvent

(display, event_return, predicate, arg)

argument		
information	<pre>XIfEvent(display, event_return, predicate, arg)</pre>	
	Display *display;	
	XEvent *event_return;	
	Bool (*predicate)();	

char *arg;

ARGUMENTS display

The display information originally returned by OPEN DISPLAY.

event_return

A pointer to the event structure to which the matching event is returned. IF EVENT copies the matched event's associated structure into this clientsupplied structure. The event data structure is shown in Section 4.1.

predicate

A pointer to a user-supplied procedure that determines if the next event in the event queue matches the event you specify in the **arg** argument. When true, **predicate** returns a nonzero value. When false, **predicate** returns zero. You call the predicate procedure once for each event in the queue until it returns a nonzero value.

For more information about the predicate procedure see Section 4.3.

arg

The user-specified arguments that are passed to the predicate procedure.

DESCRIPTION IF EVENT checks the input event queue for the event that you specify in the predicate procedure, and removes the event from the queue if the events match. IF EVENT completes only when the predicate procedure returns true for an event. You supply a predicate procedure that determines if the next event in the event queue matches the event you specify in **arg**. The predicate procedure is called each time an event is added to the queue.

> If the predicate procedure returns true, IF EVENT removes the event from the queue and, when it returns, copies the event data structure into the data structure specified in **event_return**.

> If IF EVENT does not find a match, it flushes the output buffer and waits for an event. The CHECK IF EVENT routine differs in that it returns false and does not block if it does not find a match.

The event data structure is shown in Section 4.1.

MASK EVENT

Removes and copies the next matching event from the queue or blocks until a matching event is received.

VAX FORMAT X\$MASK_EVENT

(display, event_mask, event_return)

argument

information

Argument	Usage	Data Type	Access	Mechanism
display	identifier	uns longword	read	reference
event_mask	mask_longword	longword	read	reference
event_return	record	x\$event	write	reference

MIT C FORMAT XMaskEvent (display, event mask, event return)

argument	
information	XMaskEvent(display, event_mask, event_return) Display *display; long event mask;
	XEvent *event_return;

ARGUMENTS display

The display information originally returned by OPEN DISPLAY.

event_mask

A bitmask that specifies the events types for which you want to remove an event. The event mask is described in Table 4–2.

event_return

A pointer to the event data structure to which the matching event is returned. MASK EVENT copies the matched event's associated structure to this client-supplied structure. The event data structure is shown in Section 4.1.

DESCRIPTION

MASK EVENT removes the next event in the queue that matches the mask that you specified in **event_mask**. MASK EVENT copies the event into the event structure specified in **event_return**. Earlier events in the queue are not discarded.

If no matching event is found, MASK EVENT flushes the client's output buffer and then blocks until one is received.

The event data structure is shown in Section 4.1.

Note that MASK EVENT differs from CHECK MASK EVENT in that CHECK MASK EVENT returns immediately while MASK EVENT blocks until a match is found. CHECK MASK EVENT also returns a Boolean value indicating if the event was returned.

NEXT EVENT

Gets the next event and removes it from the queue. NEXT EVENT can flush the client's Xlib output buffer.

VAX FORMAT X\$NEXT_EVENT (display, event_return)

argument information

Argument	Usage	Data Type	Access	Mechanism
display	identifier	uns longword	read	reference
event_return	record	x\$event	write	reference

MIT C FORMAT XNextEvent (*display, event_return*)

argument	
information	XNextEvent(display, event_return)
	Display *display;
	XEvent *event return;

ARGUMENTS display

The display information originally returned by OPEN DISPLAY.

event_return

A pointer to the event structure to which the next event is returned. NEXT EVENT copies the next event's associated structure to this clientsupplied storage. The event data structure is shown in Section 4.1.

DESCRIPTION NEXT EVENT copies the next event's associated structure to the event structure specified in **event_return** and removes the event from the top of the event queue. For example, if a Create Notify event is at the top of the queue, NEXT EVENT removes it and then copies the create window event structure into the event structure specified in **event_return**.

If the event queue is empty, NEXT EVENT flushes the client's output buffer and blocks until an event is received.

NEXT EVENT is similar to PEEK EVENT, except that NEXT EVENT removes the event from the queue and PEEK EVENT does not.

For more information about the event data structure, see Section 4.1.

PEEK EVENT

Looks at and copies an event from the event queue.

VAX FORMAT X\$PEEK_EVENT (display, event_return)

argument information					
mormation	Argument	Usage	Data Type	Access	Mechanism
	display	identifier	uns longword	read	reference
	event_return	record	x\$event	write	reference

MIT C FORMAT	XPeekEvent	(display, event_return)
---------------------	------------	-------------------------

argument information

XPeekEvent(display, event_return)
 Display *display;
 XEvent *event return;

ARGUMENTS display

The display information originally returned by OPEN DISPLAY.

event return

A pointer to the event structure to which the next event is returned. PEEK EVENT copies the event's associated structure to this structure. The event data structure is shown in Section 4.1.

DESCRIPTION PEEK EVENT looks at the event at the top of the event queue and copies the associated structure to the event structure specified in **event_return**. PEEK EVENT does not remove the event from the event queue. For example, if a Create Notify event is at the top of the queue, PEEK EVENT copies the create window event structure into **event_return**.

If the event queue is empty, PEEK EVENT flushes the client's output buffer then blocks until an event is received.

PEEK EVENT is similar to NEXT EVENT, except that NEXT EVENT removes the event from the queue and PEEK EVENT does not.

The event data structure is shown in Section 4.1.

PEEK IF EVENT

Checks the event queue for the event that you specify in the predicate procedure; does not remove the event from the event queue.

VAX FORMAT X\$PEEK_IF_EVENT

(display, event_return, predicate, arg)

argument information

Argument	Usage	Data Type	Access	Mechanism
display	identifier	uns longword	read	reference
event_return	record	x\$event	write	reference
predicate	procedure	proc entry mask	read	reference
arg	longword	uns longword	read	value

MIT C FORMAT XPeekIfEvent

(display, event_return, predicate, arg)

argument	
information	<pre>XPeekIfEvent(display, event_return, predicate, arg)</pre>
	Display *display;
	XEvent *event_return;
	Bool (*predicate)();

ARGUMENTS d

display

The display information originally returned by OPEN DISPLAY.

event_return

char *arg;

A pointer to an event structure to which the matched event is returned. PEEK IF EVENT copies the matched event's associated structure into this client-supplied structure. The event data structure is shown in Section 4.1.

predicate

A pointer to the user-supplied procedure that determines if the next event in the event queue matches the event you specify in the **arg** argument. When true, **predicate** returns a nonzero value. When false, **predicate** returns zero. Xlib calls the predicate procedure once for each event in the queue until it returns a nonzero value.

For more information on the predicate procedure, see Section 4.3.

arg

The user-specified arguments that are passed to the predicate procedure.

Event Routines PEEK IF EVENT

DESCRIPTION PEEK IF EVENT checks the event queue for the event that you specify in the **arg** argument. You supply a predicate procedure that determines if the next event in the event queue matches the event you specify in the **arg** argument. This predicate procedure is called each time that an event is added to the queue. PEEK IF EVENT returns the event in the event argument only when the specified predicate procedure returns true.

When it returns, PEEK IF EVENT does not remove the event from the event queue, but instead copies it to the event structure specified in **event_return**.

If there is no match, PEEK IF EVENT flushes the Xlib output buffer and blocks until a matching event is received.

The event data structure is shown in Section 4.1.

PENDING					
	Returns the n	umber of pendi	ng input events.		
VAX FORMAT	count_retu	urn = X\$PE	NDING (disp	olay)	
argument information	Argument	Usage	Data Type	Access	Mechanism
	count_return display	longword identifier	longword uns longword	write read	value reference
MIT C FORMAT	count_return = XPending (display)				
argument information	int XPending Displa	(display) y *display;			
RETURNS	COUNT_return The number of events that have been received by Xlib but are not yet removed from the event queue.				
ARGUMENTS	display The display in	nformation orig	ginally returned b	y OPEN DIS	PLAY.
DESCRIPTION	PENDING returns the number of events that have been received by Xlib but are not yet removed from the event queue.				
	PENDING is Flush.	identical to EV	/ENTS QUEUED	with the mo	de Queued Aft

PUT BACK EVENT

Pushes an event back to the top of the client's event queue.

VAX FORMAT X\$PUT_BACK_EVENT (display, event)

argument information

Argument	Usage	Data Type	Access	Mechanism
display	identifier	uns longword	read	reference
event	record	x\$event	read	reference

MIT C FORMAT XPutBackEvent (display, event)

argument information

XPutBackEvent(display, event)
 Display *display;
 XEvent *event;

ARGUMENTS

display The display information originally returned by OPEN DISPLAY.

event

A pointer to the event structure from which you want to return the event to the event queue. The event data structure is shown in Section 4.1.

DESCRIPTION PUT BACK EVENT copies an event to the top of the event queue. If you use a routine such as IF EVENT to remove an event from the event queue, you can use PUT BACK EVENT to return the event to the queue.

There is no limit to the number of times that a client can successively call PUT BACK EVENT.

The event data structure is shown in Section 4.1.

SELECT ASYNC EVENT

Specifies an action routine and argument to be called when an event occurs.

VAX FORMAT X\$SELECT_ASYNC_EVENT

. (display, window_id, event_type, ast_routine, ast_userarg)

argument information

Argument	Usage	Data Type	Access	Mechanism
display	identifier	uns longword	read	reference
window_id	identifier	uns longword	read	reference
event_type	longword	uns longword	read	reference
ast_routine	procedure	proc entry mask	read	reference
ast_userarg	longword	uns longword	read	reference

MIT C FORMAT XSelectAsyncEvent

(display, window_id, event_type, ast_routine, ast_userarg)

argument	
information	XSelectAsyncEvent(display, window_id, event_type,
	<pre>ast_routine, ast_userarg)</pre>
	Display *display;
	Window window id;
	unsigned long event type;
	int (*ast routine)();
	unsigned long ast_userarg;

ARGUMENTS

display The display information originally returned by OPEN DISPLAY.

window id

The identifier of the window for which you want to select asynchronous events.

event_type

The type of event for which you want to select asynchronous events.

ast_routine

The particular Asynchronous System Trap (AST) action routine to use when notifying the client that the specified event has occurred.

Event Routines SELECT ASYNC EVENT

ast_userarg

The user-specified argument to use when notifying the client that the specified event has occurred.

DESCRIPTION Before calling SELECT INPUT to specify interest in a particular set of events for a window, clients can call SELECT ASYNC EVENT to specify an action routine and argument to be called when the specified event occurs.

Xlib uses the client's **ast_routine** and **ast_userarg** information to deliver an AST whenever it places the specified event on the event queue. The AST acts only as an event notification mechanism; the application uses the standard Xlib event routines to actually retrieve and process the event from the event queue.

Clients can call SELECT ASYNC EVENT multiple times to specify different routine and argument pairs for different events for a window. The last call always takes precedence. If called with **ast_routine** equal to zero, asynchronous notification is disabled, but the current selection for the specified event is unaffected.

Notification ASTs are queued in the same order as events are placed in the event queue by Xlib. Therefore, clients can assume that they receive notification ASTs in the same order that they find events in the queue.

SELECT ASYNC EVENT is similar to SELECT ASYNC INPUT except that SELECT ASYNC EVENT specifies one event type and SELECT ASYNC INPUT specifies an event mask.

SELECT ASYNC INPUT

Specifies an action routine and arguments to be called when some subset of events occurs.

VAX FORMAT

X\$SELECT_ASYNC_INPUT

(display, window_id, event_mask, ast_routine, ast_userarg)

argument information

Argument	Usage	Data Type	Access	Mechanism
display	identifier	uns longword	read	reference
window_id	identifier	uns longword	read	reference
event_mask	longword	uns longword	read	reference
ast_routine	procedure	proc entry mask	read	reference
ast_userarg	longword	uns longword	read	reference

MIT C FORMAT XSelectAsynclnput

(display, window_id, event_mask, ast_routine, ast_userarg)

argument information

ARGUMENTS display

The display information originally returned by OPEN DISPLAY.

window_id

The identifier of the window for which you want to select asynchronous input.

event_mask

A bitmask that specifies the event types for which you want to remove an event. The mask is an inclusive OR of one or more of the event mask elements described in Table 4-2.

Event Routines SELECT ASYNC INPUT

ast_routine

The particular Asynchronous System Trap (AST) action routine to use when notifying the client that one of the specified events has occurred.

ast_userarg

The user-specified parameter to use when notifying the client that one of the specified events has occurred.

DESCRIPTION Before calling SELECT INPUT to specify interest in a particular set of events for a window, clients can call SELECT ASYNC INPUT to specify action routines and arguments to be called when some subset of those events occurs.

Xlib uses the client's **ast_routine** and **ast_userarg** information to deliver an AST whenever it places one of the specified events on its event queue. The **ast_routine** and **ast_userarg** arguments allow the client to specify the particular action routine and parameter pair to use when notifying the client that one of the specified events has occurred. The AST acts only as an event notification mechanism; the application uses the standard Xlib event routines to actually retrieve and process the event from the event queue.

Clients can call SELECT ASYNC INPUT multiple times to specify different routine and parameter pairs for different sets of events for a window. The last call always takes precedence. If called with **ast_routine** equal to zero, asynchronous notification is disabled, but the current selection for the specified events is unaffected.

Notification ASTs are queued in the same order as events are placed in the event queue by Xlib. Therefore, clients can assume that they receive notification ASTs in the same order that they find events in the queue.

SELECT ASYNC INPUT is similar to SELECT ASYNC EVENT except that SELECT ASYNC EVENT specifies one event type and SELECT ASYNC INPUT specifies an event mask.

SELECT INPUT

Selects the events types to send to a window.

VAX FORMAT X\$SELECT_INPUT (display, window_id, event_mask)

argument information

Argument	Usage	Data Type	Access	Mechanism
display	identifier	uns longword	read	reference
window_id	identifier	uns longword	read	reference
event_mask	mask_longword	longword	read	reference

MIT C FORMAT XSelectInput

(display, window_id, event_mask)

argument information XSelectInput(display, window_id, event_mask) Display *display; Window window_id; long event mask;

ARGUMENTS display

The display information originally returned by OPEN DISPLAY.

window_id

The identifier of the window for which you want to select input events. Client applications that are interested in an event for a particular window pass that window identifier.

event_mask

A bitmask that specifies the event types for which you want the window to receive notification. This mask is the inclusive OR of one or more event mask elements described in Table 4–2.

DESCRIPTION

SELECT INPUT allows you to specify the input events for which a window receives notification. If a window is not interested in an event, the event propagates until an ancestor of the window expresses interest, or until the event is explicitly discarded. Initially, the server does not report any of these events. There are two ways to select the events that you want to report to your client application. The first way is to set the event mask members of the select window attributes data structure when you call CREATE WINDOW and CHANGE WINDOW ATTRIBUTES. The second way is to use SELECT INPUT.

Setting the *event_mask* attribute of a window overrides any previous call for the same window, but not for other clients. Multiple clients can select events on the same window because their event masks are disjoint. When the server generates an event, it reports the event to all interested clients. Multiple clients can select the same events on the same window with the following restrictions:

- Only one client at a time can select Circulate Request, Configure Request, or Map Request events, which are associated with the Substructure Redirect mask.
- Only one client at a time can select a Resize Request event, which is associated with the Resize Redirect mask.
- Only one client at a time can select a Button Press event, which is associated with the Button Press mask.

The server reports the events to all interested clients.

X ERRORS

VAX	MIT C	Description
X\$C_BAD_WINDOW	BadWindow	A value that you specified for a window argument does not name a defined window.

SEND EVENT

Sends an event to a window without the window requesting the event.

VAX FORMAT

status_return = X\$SEND_EVENT (display, window_id, propagate, event_mask, event)

argument information

Argument	Usage	Data Type	Access	Mechanism
status_return	cond_value	uns longword	write	value
display	identifier	uns longword	read	reference
window_id	identifier	uns longword	read	reference
propagate	longword	longword	read	reference
event_mask	mask_longword	longword	read	reference
event	record	x\$event	read	reference

MIT C FORMAT status_return = **XSendEvent** (display, window_id, propagate, event_mask, event)

argument	<pre>Status XSendEvent(display, window_id, propagate, event_mask,</pre>
information	
RETURNS	status_return Returns false if the conversion to the wire protocol failed. Returns true if the conversion to the wire protocol was successful.

ARGUMENTS display

The display information originally returned by OPEN DISPLAY.

window_id

The identifier of the window to which you want to send the event. This window is called the destination window. You can pass the window identifier or the constants Pointer Window or Input Focus, which are defined as follows:

VAX Binding	MIT C Binding	Description
XSC_POINTER_ WINDOW	PointerWindow	The destination window is the window that contains the pointer.
X\$C_INPUT_FOCUS	InputFocus	The destination window is the window that has the input focus, regardless of whether the window contains the pointer.

propagate

A Boolean value that determines whether or not to propagate the event.

If **event_mask** does not specify any event types, the event is sent to the client that created the destination window. If that client no longer exists, no event is sent.

When true, and no client has selected the destination window for any of the event types specified in the event mask, the destination is replaced with its closest ancestors for which some client has selected a matching event type. This condition is true only when intervening windows propagate that event type.

If no such window exists, or if the window is an ancestor of the focus window and input focus was originally specified as the destination, then the event is not sent to any clients. Otherwise, the event is reported to every client that selects any of the types specified in the event mask on the final destination.

When false, the event is sent to every client selecting on destination any of the event types specified in **event_mask**.

event_mask

A bitmask that specifies the events types for which you want the window to receive notification. This mask is the inclusive OR of one or more of the valid event mask elements described in Table 4–2.

event

A pointer to the event that is to be sent.

DESCRIPTION SEND EVENT identifies the destination window, determines which clients should receive the specified events, and ignores any active grabs.

The event codes defined by the **event_mask** argument must be one of the core events described in the event structure, or one of the events defined by a loaded extension, so that the server can byte swap the contents as necessary. The contents of the events are otherwise unaltered and unchecked by the server except to force the *send event* member of the forwarded event structure to true and to set the serial number in the event. Active grabs are ignored for this request.

The event data structure is shown in Section 4.1.

X ERRORS

VAX	MIT C	Description
X\$C_BAD_VALUE	BadValue	Some numeric values fall outside the range of values accepted by the request. Unless you specify a specific range for an argument, the full range defined by the argument's type is accepted. Any argument defined as a set of alternatives can generate this error.
X\$C_BAD_WINDOW	BadWindow	A value that you specified for a window argument does not name a defined window

Event Routines SET AFTER FUNCTION

SET AFTER FUNCTION

Specifies the synchronization handler to call before returning from an Xlib protocol routine.

VAX FORMAT X\$SET_AFTER_FUNCTION (display, func_addr, prev_func_addr_return)

argument

information

argumont

Argument	Usage	Data Type	Access	Mechanism
display	identifier	uns longword	read	reference
func_addr	procedure	proc entry mask	read	reference
prev_func_addr_return	procedure	proc entry mask	write	reference

MIT C FORMAT prev_func_return = **XSetAfterFunction** (display, func_addr)

argument			
information	int	<pre>(*XSetAfterFunction(display, Display *display; int (*func_addr)();</pre>	func_addr))()

RETURNS	<pre>prev_func_return (MIT C only)</pre>
	The previous after function is returned.

ARGUMENTS display

The display information originally returned by OPEN DISPLAY.

func_addr

The function to be called after an Xlib function that generates a protocol request completes its work. Only a display pointer is passed to the function.

prev_func_addr_return (VAX only)

The previous synchronization routine is returned.

DESCRIPTION	SET AFTER FUNCTION specifies a synchronization routine to call before returning from an Xlib routine that generates a protocol request. All Xlib routines that generate protocol requests will then call this "after function" synchronization routine before returning. You use SET AFTER FUNCTION before a call to SYNCHRONIZE to specify a synchronization routine.
	The X server does not automatically notify Xlib when the server has received and processed an output request. However, when debugging your client program, it is sometimes helpful to know that a routine has completed successfully, or generated an error, before the next output request is sent to the server. To do this, you can use SET AFTER FUNCTION to follow each Xlib output request with a call to a synchronization routine that generates a return. When your client program receives the return, you know that the previous routine completed successfully.
	The synchronization routine can be any Xlib or user-written routine that generates a return. For example, you can specify a routine that generates program statistics. When your client program receives the values returned by the statistics routine, you can be sure that the previous routine completed successfully or caused an error.
	The synchronization routine is called with one argument, a pointer to the display.

SET ERROR HANDLER

Specifies a user-written routine to handle nonfatal errors.

VAX FORMAT X\$SET_ERROR_HANDLER (handler)

argument
information

Argument	Usage	Data Type	Access	Mechanism
handler	procedure	proc entry mask	read	reference

MIT C FORMAT XSetErrorHandler (handler)

argument	
information	XSetErrorHandler(handler)
	<pre>int (*handler)(Display*, XErrorEvent*);</pre>

ARGUMENTS handler

A user-written routine that handles nonfatal errors. The **handler** argument is the address of the entry mask for the routine. The routine returns an integer value. SET ERROR HANDLER passes the following arguments to the routine:

- display—Pointer to the display structure associated with the display.
- **error_event**—Pointer to the error event. The error must be of type **X\$ERROR_EVENT** for the VAX binding and **XErrorEvent** for the MIT C binding.

DESCRIPTION SET ERROR HANDLER specifies the user-written error handler to be called whenever an error event is received. These errors are assumed to be nonfatal, and it is acceptable for the error handler to return control to the client program. However, the error handler should not call any routines (directly or indirectly) that generate protocol requests or look for input events.

Event Routines SET ERROR HANDLER

The error handler is not called for the following conditions:

- On Bad Name errors from OPEN FONT, LOOKUP COLOR, and ALLOC NAMED COLOR protocol requests
- On Bad Font errors from a QUERY FONT protocol request
- On Bad Alloc or Bad Access errors from syncronous protocol requests

These errors are reflected back to the program through the routine's return value. Errors are listed for a routine only if the error results in a call to the error handler.

The error event structure defines the format of errors reported to the default or user-supplied error handlers.

Member	Description
display	The display from which the event was read.
serial	The total number of protocol requests, starting from one, sent across the transport since the connection was opened. This member reflects the number of the request immediately before the failing call was made.
error_code	The identifying error code of the failing call.
request_code	The operation code for the protocol request that failed.
minor_code	The minor operation code for the protocol request that failed.
resource_id	The resource identifier for which the error occured.

The attributes of the error event structure are as follows:

The error event data structure is shown in Section 4.6.

See also the SET IO ERROR HANDLER routine.

SET IO ERROR HANDLER

Specifies a user-written routine to handle fatal I/O errors.

VAX FORMAT	X\$SET_IO_ERROR_HANDLER (handler)					
argument information						
Information	Argument	Usage	Data Type	Access	Mechanism	
	handler	procedure	proc entry mask	read	reference	
MIT C FORMAT	XSetIOE	rrorHandler	(handler)			
argument information		rHandler(handle handler)(Displ	•			
ARGUMENTS	the address	of the entry mas	nandles fatal error k for the routine. ay structure to the	SET IO ER		
DESCRIPTION	called by Xli to the server handler show process exits	b if any type of s r, occurs. This is ıld not return. I	specifies a user-waystem-call error, s assumed to be a f f the IO error hand	uch as losii fatal condit	ng the connection ion; the error	

SYNC

Flushes the client's Xlib output buffer and waits for all requests to be received and processed by the server.

VAX FORMAT	X\$SYNC (display, discard)				
argument information					
mormation	Argument	Usage	Data Type	Access	Mechanism
	display	identifier	uns longword	read	reference
	discard	longword	longword	read	reference
MIT C FORMAT	XSync	(display, dis	card)		
argument information	XSync(display, discard) Display *display; Bool discard;				
ARGUMENTS	display The display	information orig	ginally returned by	y OPEN DIS	SPLAY.
	<i>discard</i> If true, SYN	C discards all e	vents on the clier	t event que YNC was cal	ue, including led. If discard is
			d the events on th		
DESCRIPTION	false, SYNC SYNC flushe requests hav are placed or generated m	does not discard es the client's X re been received n the Xlib event ust be handled		e queue. and then wa the server. ver. Any er	New events rors that are
DESCRIPTION	false, SYNC SYNC flushe requests hav are placed or generated m routine is ca	does not discard es the client's X re been received n the Xlib event ust be handled lled once for eac	d the events on th lib output buffer a and processed by t queue by the ser by the error handl	e queue. and then wa 7 the server. rver. Any er er; the clien	New events rors that are

SYNCHRONIZE

Enables or disables synchronization for a display.

VAX FORMAT	state_return = X\$SYNCHRONIZE (display, onoff, after_function_return)					
argument information						
	Argument	Usage	Data Type	Access	Mechanism	
	state_return	longword	longword	write	value	
	display	identifier	uns longword	read	reference	
	onoff	longword	longword	read	reference	
	after_function_return	procedure	proc entry mask	write	reference	
MIT C FORMAT	after_return = X (display, ono		nize			
argument information	<pre>int (*XSynchronize(display, onoff))() Display *display; Bool onoff;</pre>					
RETURNS	state_return (VAX only) Specifies whether the routine completed successfully. The argument returns true if an after function was present and returns false if no after function was present.					
	after_return (M The address of the synchronization roug generates a protocol more information.	after function tine to call be	. The after funct fore returning fro	om an Xlik	o routine that	
ARGUMENTS	display The display informa	tion originall	v returned by OP	EN DISPI	LAY.	
	onoff A Boolean value tha are zero (disable) or	t enables or o	lisables synchron			

after_function_return (VAX only) The previous after function is returned.

DESCRIPTION

SYNCHRONIZE enables or disables synchronization and returns the after function. The X server does not automatically notify Xlib when the server has received and processed an output request. However, when debugging your client program, it is sometimes helpful to know that a routine has completed successfully, or generated an error, before the next output request is sent to the server.

SYNCHRONIZE flushes the client's Xlib output buffer after each Xlib routine then calls a synchronization routine that generates a return. When your client program receives the return, you know that the previous routine completed. If an output request generates an error, the server reports the error back to the client at the time it occurs.

SYNCHRONIZE uses the window and session manager routine GET INPUT FOCUS as the default synchronization routine. You can use SET AFTER FUNCTION to specify another synchronization routine.

Note that when you enable synchronization, all output for the display is synchronized. Graphics output may occur dramatically (30 or more times) slower when synchronization is enabled because of the increased overhead incurred by sending each output request individually and waiting for a return or error condition.

SYNCHRONIZE is similar to SYNC, except that SYNCHRONIZE flushes the output buffer after each Xlib routine and waits for the after function return value to be returned; SYNC flushes the output buffer only once and may also clear the event queue.

WINDOW EVENT

Removes the next matching event from the queue for the specifed window.

VAX FORMAT	X\$WINDOW_EVENT (display, window_id, event_mask, event_return)				
argument information	A	llages	Dete True		Machaniam

Argument	Usage	Data Type	Access	Mechanism
display	identifier	uns longword	read	reference
window_id	identifier	uns longword	read	reference
event_mask	mask_longword	uns longword	read	reference
event_return	record	x\$event	write	reference

MIT C FORMAT XWindowEvent (display, window id, event mask, event return)

argument information	XWindowEvent(display, window_id, event_mask, event_return) Display *display; Window window_id; long event_mask;
	XEvent *event_return;

ARGUMENTS

display

The display information originally returned by OPEN DISPLAY.

window_id

The identifier of the window for which you want to remove the next matching event.

event_mask

A bitmask that specifies the event types for which you want to remove an event. This mask is the inclusive OR of one or more of the valid event mask elements described in Table 4–2.

event_return

A pointer to the event structure to which the matching event is returned. WINDOW EVENT copies the matched event's associated structure into this client-supplied structure. The event data structure is shown in Section 4.1.

DESCRIPTION

WINDOW EVENT searches the event queue for an event that matches both the specified window and event mask. If it finds a match, WINDOW EVENT removes the event from the queue and copies it into an event structure supplied in the **event_return** argument. Other events in the queue are not discarded. If no such event has been queued, WINDOW EVENT flushes the output buffer and blocks until one is received.

Note that WINDOW EVENT differs from CHECK WINDOW EVENT in that CHECK WINDOW EVENT returns immediately while WINDOW EVENT blocks until a match is found.

The event data structure is shown in Section 4.1.

5 Graphics Context Routines

Graphics contexts are data structures that specify several graphics attributes. For example, the graphics routines use the graphics context attributes to define how various operations are performed. For example, when a line is drawn, the graphics routine DRAW LINE uses a GC values data structure to define how wide the line is, how to draw the end points of the line, and which pattern to use to fill the line. For more information about graphics routines, see Chapter 6.

The graphics context routines enable you to perform the following operations:

- Create GC values data structures
- Manipulate the data structures
- Change members within the data structure

For concepts related to graphics context routines and information on how to use graphics context routines, see the VMS DECwindows Xlib Programming Volume.

The routines described in this chapter are listed in Table 5–1.

Description		
Change any attribute by changing the values in the graphics context data structure.		
Copies the graphics context values from one graphics context data structure to another graphics context data structure.		
Creates a new graphics context for a specific window. Unless specified, the members of the graphics context are the default values.		
Frees the storage associated with the graphics context and its identifier.		
Obtains the graphics context resource identifier for a specified graphics context.		
Obtains the optimal size for improved server performance for the cursor, the tile pattern, or the stipple pattern.		
Obtains the optimal size for improved server performance for a stipple pattern.		

Table 5–1 Graphics Context Routines

Graphics Context Routines

Routine Name	Description
QUERY BEST TILE	Obtains the optimal size for improved server performance for a tile pattern.
SET ARC MODE	Sets the arc mode to the value specified.
SET BACKGROUND	Sets the background color index to the value specified.
SET CLIP MASK	Changes the pixmap identifier of the clip mask for the specified graphics context.
SET CLIP ORIGIN	Changes the clip origin members in the specified graphics context.
SET CLIP RECTANGLES	Changes the clip origin members in the specified graphics context and specifies rectangular clip areas.
SET DASHES	Changes the values for the dash offset and the dash list.
SET FILL RULE	Sets the fill rule member in the graphics context to the value specified.
SET FILL STYLE	Sets the fill style member in the graphics context to the value specified.
SET FONT	Changes the identifier of the font in the specified graphics context.
SET FOREGROUND	Sets the foreground color index to the value specified.
SET FUNCTION	Sets the function value to the value specified.
SET GRAPHICS EXPOSURES	Changes the graphics exposure.
SET LINE ATTRIBUTES	Changes the line drawing members in the graphics context.
SET PLANE MASK	Sets the plane mask to the value specified.
SET STATE	Changes values for the foreground, background, plane mask, and function members of the graphics context.
SET STIPPLE	Changes the pixmap identifier of the stipple pattern in the specified graphics context.
SET SUBWINDOW MODE	Changes the value for the subwindow mode member in the graphics context.
SET TILE	Changes the pixmap identifier of the tile pattern in the specified graphics context.
SET TS ORIGIN	Changes the x- and y-coordinates of the tile or stipple origin in the graphics context.

 Table 5–1 (Cont.)
 Graphics Context Routines

5.1 The GC Values Data Structure

The GC values data structure stores all the values for each of 23 graphics context members.

The data structure for the VAX binding is shown in Figure 5–1, and information about members in the data structure is described in Table 5–2.

Figure 5–1 GC Values Data Structure (VAX Binding)

	······································	
x\$I_gcvl_function		c
x\$l_gcvl_plane_mask		4
x\$l_gcvl_foreground		ε
x\$l_gcvl_background		12
x\$l_gcvl_line_width		16
x\$l_gcvl_line_style		20
x\$l_gcvl_cap_style		24
x\$l_gcvl_join_style		28
x\$l_gcvl_fill_style		32
x\$l_gcvl_fill_rule		36
x\$l_gcvl_arc_mode		40
x\$l_gcvl_tile		44
x\$l_gcvl_stipple		48
x\$l_gcvl_ts_x_origin		52
x\$l_gcvl_ts_y_origin		56
x\$I_gcvl_font	946 - 17 - 19 - 19 - 19 - 19 - 19 - 19 - 19	60
x\$l_gcvl_subwindow_mode		64
x\$I_gcvl_graphics_exposures		68
x\$I_gcvI_clip_x_origin		72
x\$l_gcvl_clip_y_origin		7
x\$l_gcvl_clip_mask		8
x\$l_gcvl_dash_offset		84
	x\$b_gcvl_dashes	

Member Name	Contents		
X\$L_GCVL_FUNCTION	Defines how the server computes pixel values when the client updates a section of the screen. The following lists available functions:		
	Constant Name	Description	
	 X\$C_GX_CLEAR	0	
	x\$C_GX_AND	src AND dst	
	X\$C_GX_AND_REVERSE	src AND NOT dst	
	X\$C_GX_COPY	src	
	X\$C_GX_AND_INVERTED	(NOT src) AND dst	
	X\$C_GX_NOOP	dst	
	X\$C_GX_XOR	src XOR dst	
	X\$C_GX_OR	src OR dst	
	X\$C_GX_NOR	(NOT src) AND NOT dst	
	X\$C_GX_EQUIV	(NOT src) XOR dst	
	X\$C_GX_INVERT	NOT dst	
	X\$C_GX_OR_REVERSE	src OR NOT dst	
	X\$C_GX_COPY_INVERTED	NOT src	
	X\$C_GX_OR_INVERTED	(NOT src) OR dst	
	X\$C_GX_NAND	(NOT src) OR NOT dst	
	X\$C_GX_SET	1	
	context the client uses to update th X\$L_GCVL_FUNCTION specifies		
	The most common logical function constant x\$c_gx_copy, which uses GC values structure to update the	only relevant values in the specified	
X\$L_GCVL_PLANE_MASK	Specifies the planes on which the server performs the bitwise computation of pixels, defined by X\$L_GCVL_FUNCTION.		
	value is given in the least signficar		
	The server does not perform range truncates values to the appropriate		
X\$L_GCVL_FOREGROUND	Specifies an index to a color map	for foreground color.	
X\$L_GCVL_BACKGROUND	Specifies an index to a color map	for background color.	

Table 5–2 Members of the GC Values Data Structure (VAX Binding)

Member Name	Contents
X\$L_GCVL_LINE_WIDTH	Defines the width of a line in pixels.
	The server draws a line with a width of two or more pixels centered on the path described in the graphics request and contained within a bounding box. Unless otherwise specified by the join or cap style, the bounding box of a line with endpoints [x_1 , y_1], [x_2 , y_2] and width w is a rectangle with vertices at the following real coordinates:
	[x1-w*sn/2, y1+w*cs/2], [x1+w*sn/2, y1-w*cs/2] [x2-w*sn/2, y2+w*cs/2], [x2+w*sn/2, y2-w*cs/2]
	In this example, <i>sn</i> is the sine of the angle of the line. The symbol <i>cs</i> is the cosine of the angle of the line. A pixel is part of the line and is drawn if the center of the pixel is fully inside the bounding box. If the center of the pixel is exactly on the bounding box, the pixel is part of the line if and only if the interior is immediately to its right (x increasin direction). Pixels with centers on a horizontal edge are a special case and are part of the line if and only if the interior).
	Lines with zero line width are one pixel wide. The server draws them using an unspecified, device-dependent algorithm that imposes the following two constraints:
	• If the server draws the line unclipped from $[x1, y1]$ to $[x2, y2]$, and if the server draws a second line from $[x1 + dx, y1 + dy]$ to x2 + dx, y2 + dy], then point $[x, y]$ is touched by drawing the first line if and only if the point $[x + dx, y + dy]$ is touched by drawin the second line.
	 The effective set of points that compose a line cannot be affecte by clipping. That is, a point is touched in a clipped line if and on if the point lies inside the clipping region and if the point would b touched by the line when drawn unclipped.
	A line more than one pixel wide drawn from $[x1, y1]$ to $[x2, y2]$ always draws the same pixels as a line of the same width drawn fror $[x2, y2]$ to $[x1, y1]$, excluding cap and join styles.
	In general, drawing a line whose line width is zero is faster than drawing a line whose line width is one or more. However, because the drawing algorithms for thin lines is different than those for wide lines, thin lines may not look as good when mixed with wide lines. If clients want precise and uniform results across all displays, they should always use a line width of one or more. Note, however, that specifying a line width of greater than zero decreases performance substantially.

Table 5–2 (Cont.) Members of the GC Values Data Structure (VAX Binding)

Member Name	Contents		
X\$L_GCVL_LINE_STYLE	Defines which sections of the line the server draws. The following lists available line styles and the constants that specify them. Figure 5-2 illustrates the styles.		
	Constant Name	Description	
	x\$c_line_solid	The full path of the line is drawn.	
	x\$c_line_double_dash	The full path of the line is drawn, but the even dashes are filled differently from the odd dashes, with cap butt style used where even and odd dashes meet.	
	x\$c_line_off_on_dash	Only the even dashes are drawn. The X\$L_CAP_STYLE member applies to all internal ends of dashes. Specifying the constant, x\$c_cap_not_last, is equivalent to specifying x\$c_cap_butt.	
X\$L_GCVL_CAP_STYLE		raws the endpoints of a path. The following and the constants that specify them. available cap styles.	
	Constant Name	Description	
		2000p	
	 x\$c_cap_not_last	Equivalent to specifying x\$c_cap_butt, except that the final endpoint is not drawn if the line width is zero or one	
	x\$c_cap_not_last x\$c_cap_butt	Equivalent to specifying x\$c_cap_butt, except that the final endpoint is not	
		Equivalent to specifying x\$c_cap_butt, except that the final endpoint is not drawn if the line width is zero or one Square at the endpoint (perpendicular to the slope of the line) with no projection	

Table 5–2 (Cont.) Members of the GC Values Data Structure (VAX Binding)

Member Name	Contents If a line has coincident endpoints ($x1 = x2$, $y1 = y2$), the cap style is applied to both endpoints with the following results:		
	Constant Name	Line Width	Description
	x\$c_cap_not_last	Thin	Device dependent, but the desired effect is that nothing is drawn
	x\$c_cap_butt	Thin	Device dependent, but the desired effect is that a single pixel is drawn
	x\$c_cap_butt	Wide	Nothing is drawn
	x\$c_cap_round	Thin	Device dependent, but the desired effect is that a single pixel is drawn
	x\$c_cap_round	Wide	The closed path is a circle, centered at the endpoint, with the diameter equal to the line width
	x\$c_cap_projecting	Thin	Device dependent, but the desired effect is that a single pixel is drawn
	x\$c_cap_projecting	Wide	The closed path is a square, aligned with the coordinate axes, centered at the endpoint with sides equal to the line width

Table 5–2 (Cont.) Members of the GC Values Data Structure (VAX Binding)

X\$L_GCVL_JOIN_STYLE

Defines how the server draws corners for wide lines. Available join styles and the constants that specify them are as follows:

Constant Name	Description
x\$c_join_mitre	The outer edges of the two lines extend to meet at an angle.
x\$c_join_round	A circular arc with diameter equal to the line width, centered at the join point.
x\$c_join_bevel	Cap butt endpoint style, with the triangular "notch" filled.

For a line with coincident endpoints (x1 = x2, y1 = y2), when the join style is applied at one or both endpoints, the effect is as if the line were removed from the overall path. However, if the total path consists of (or is reduced to) a single point joined with itself, the effect is the same as if the X\$L_GCVL_CAP_STYLE were applied to both endpoints. Figure 5-4 illustrates the styles.

Member Name	Contents		
X\$L_GCVL_FILL_STYLE	Specifies the contents of the source for line, text, and fill operations. The following lists available fill styles for text and fill requests (DRAW TEXT, DRAW TEXT 16, FILL RECTANGLE, FILL POLYGON, FILL ARC). It also lists available styles applicable to solid lines and even dashes resulting from line requests (LINE, SEGMENTS, RECTANGLE, ARC):		
	Constant Name	Description	
	x\$c_fill_solid	Foreground	
	x\$c_fill_tiled	Tile	
	x\$c_fill_opaque_stippled	A tile with the same width and height as stipple, but with background everywhere stipple has a zero and with foreground everywhere stipple has a one	
	x\$c_fill_stippled	Foreground masked by stipple	
	from line requests:	styles applicable to odd dashes resulting Description	
	x\$c_fill_solid	Background	
	x\$c_fill_tiled	Tile	
	x\$c_fill_opaque_stippled	A tile with the same width and height as stipple, but with background everywhere stipple has a zero and with foreground everywhere stipple has a one	
	x\$c_fill_stippled	Background masked by stipple	
X\$L_GCVL_FILL_RULE	filled. The two available cho x\$c_winding_rule. The x\$c_ be inside a polygon if an inf	ver draws along a path when a polygon is nices are x\$c_even_odd_rule and even_odd_rule constant defines a point to inite ray with the point as origin crosses times. If the point meets these conditions, anding pixel.	

Table 5–2 (Cont.) Members of the GC Values Data Structure (VAX Binding)

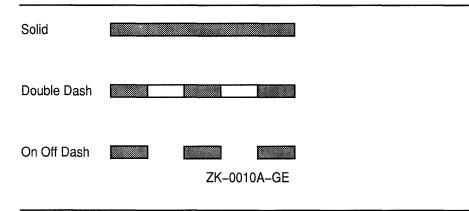
Member Name	Contents
	The x\$c_winding_rule constant defines a point to be inside the polygon if an infinite ray with the pixel as origin crosses an unequal number of clockwise and counterclockwise directed path segments. A clockwise directed path segment is one that crosses the ray from left to right as observed from the pixel. A counterclockwise segment is one that crosses the ray from right to left as observed from that point. When a directed line segment coincides with a ray, choose a different ray that is not coincident with a segment. If the point meets these conditions, the server draws a corresponding pixel.
	For both even odd rule and winding rule, a point is infinitely small, and the path is an infinitely thin line. A pixel is inside the polygon if the center point of the pixel is inside, and the center point is not on the boundary. If the center point is on the boundary, the pixel is inside if and only if the polygon interior is immediately to its right (x increasing direction). Pixels with centers along a horizontal edge are a special case and are inside if and only if the polygon interior is immediately below (y increasing direction). Figure 5–5 illustrates fill rules.
X\$L_GCVL_ARC_MODE	Controls how the server fills an arc. The available choices are specified by the constants x\$c_arc_pie_slice and x\$c_arc_chord. Figure 5-6 illustrates the two modes.
X\$L_GCVL_TILE	Specifies the pixmap the server uses for tiling operations. The pixmap must have the same root and depth as the graphics context or an error occurs. Clients can use any size pixmap for tiling, although some sizes are faster than others.
	Storing a pixmap in a graphics context might or might not result in a copy being made. If the pixmap is later used as the destination for a graphics request, the change might or might not be reflected in the graphics context. If the pixmap is used simultaneously in a graphics request both as a destination and as a tile, the results are not defined.
X\$L_GCVL_STIPPLE	Specifies the pixmap the server uses for stipple operations. The pixmap must have the same root as the graphics context and a depth of one, or an error occurs. For stipple operations where the fill style is specified as x\$c_fill_stippled but not x\$c_fill_opaque_stipple, the stipple pattern is tiled in a single plane and acts as an additional clip mask. Perform a bitwise AND operation with the clip mask. Clients can use any size pixmap for stipple operations, although some sizes are faster than others.
X\$L_GCVL_TS_X_ORIGIN	Defines the origin for tiling and stipple operations. Origins are relative to the origin of whatever window or pixmap is specified in the graphics request.
X\$L_GCVL_TS_Y_ORIGIN	Defines the origin for tiling and stipple operations. Origins are relative to the origin of whatever window or pixmap is specified in the graphics request.
X\$L_GCVL_FONT	Specifies the font that the server uses for text operations.

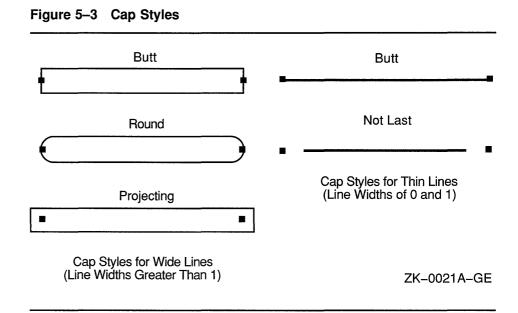
Table 5–2 (Cont.) Members of the GC Values Data Structure (VAX Binding)

Table 5-2 (Cont.)	Members of the	GC Values Data	Structure (VAX Binding)
-------------------	----------------	----------------	-------------------------

Member Name	Contents
X\$L_GCVL_SUBWINDOW_MODE	Specifies whether inferior windows clip superior windows. The constant x\$c_clip_by_children specifies that all viewable input-output children clip both source and destination windows. The constant x\$c_include_inferiors specifies that inferiors clip neither source nor destination windows. This results in drawing through subwindow boundaries. The semantics of using the constant on a window with a depth of one and with mapped inferiors of differing depth is undefined by the core protocol.
X\$L_GCVL_GRAPHIC_EXPOSURES	Specifies whether the server informs the client when the contents of a window region are lost.
X\$L_GCVL_CLIP_X_ORIGIN	Defines the x-coordinate of the clip origin. The clip origin specifies the point within the clip region that is aligned with the drawable origin.
X\$L_GCVL_CLIP_Y_ORIGIN	Defines the y-coordinate of the clip origin. The clip origin specifies the point within the clip region that is aligned with the drawable origin.
X\$L_GCVL_CLIP_MASK	Identifies the pixmap the server uses to restrict write operations to the destination that is drawable. The pixmap must have a depth of one and have the same root as the graphics context. The clip mask clips only the destination that is drawable, not the source drawable. Where a value of one appears in the mask, the corresponding pixel in the destination drawable is drawn; where a value of zero occurs, no pixel is drawn. Any pixel within the destination drawable that is not represented within the clip mask pixmap is not drawn. When a client specifies the value of clip mask as x\$c_none, the server draws all pixels.
X\$L_GCVL_DASH_OFFSET	Specifies the pixel within the dash length sequence, defined by X\$T_GCVL_DASHES, to start drawing a dashed line. For example, a dash offset of zero starts a dashed line as the beginning of the dash line sequence. A dash offset of five starts the line at the fifth pixel of the line sequence.
X\$T_GCVL_DASHES	Specifies the length, in number of pixels, of each dash. The value of this member must be nonzero or an error occurs.

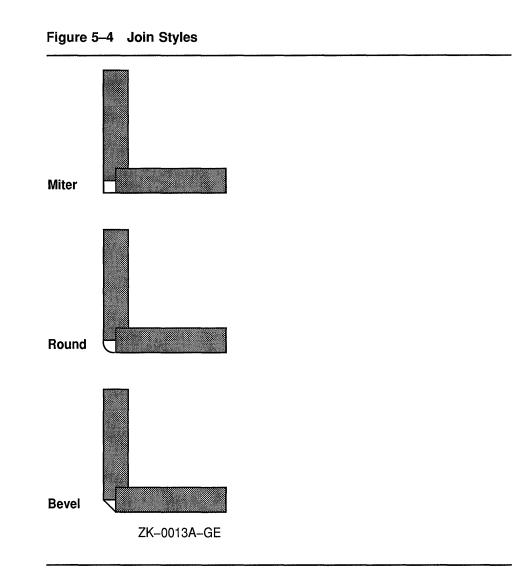


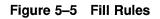


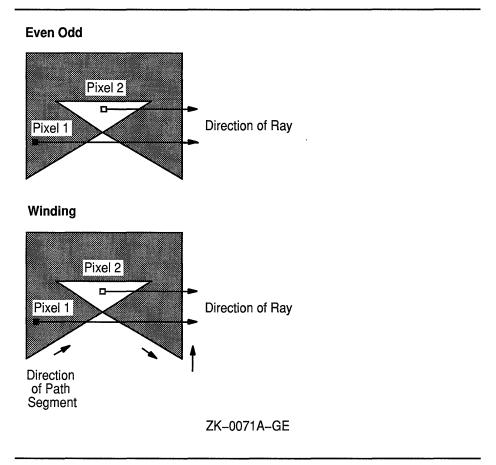


The default values for the GC values data structure are listed in Table 5–3. These values are used in the default graphics context.

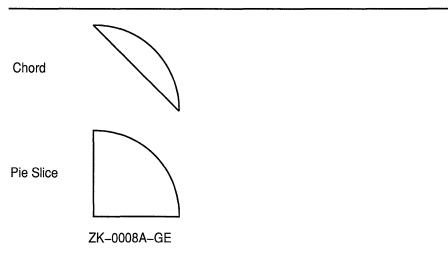
5–11











Member	Default Value
X\$L_GCVL_FUNCTION	X\$CGX_COPY
X\$L_GCVL_PLANE_MASK	All ones
X\$L_GCVL_FOREGROUND	0
X\$L_GCVL_BACKGROUND	1
X\$L_GCVL_LINE_WIDTH	0
X\$L_GCVL_LINE_STYLE	x\$c_line_solid
X\$L_GCVL_CAP_STYLE	x\$c_cap_butt
X\$L_GCVL_JOIN_STYLE	x\$c_join_mitre
X\$L_GCVL_FILL_STYLE	x\$c_fill_solid
X\$L_GCVL_FILL_RULE	x\$c_even_odd
X\$L_GCVL_ARC_MODE	x\$c_arc_pie_slice
X\$L_GCVL_TILE	Pixmap of unspecified size filled with foreground pixel
X\$L_GCVL_STIPPLE	Pixmap of unspecified size filled with ones
X\$L_GCVL_TS_X_ORIGIN	0
X\$L_GCVL_TS_Y_ORIGIN	0
X\$L_GCVL_FONT	Can vary
X\$L_GCVL_SUBWINDOW_MODE	x\$C_clip_by_children
X\$L_GCVL_GRAPHICS_ EXPOSURES	True
X\$L_GCVL_CLIP_X_ORIGIN	0
X\$L_GCVL_CLIP_Y_ORIGIN	0
X\$L_GCVL_CLIP_MASK	None
X\$L_GCVL_DASH_OFFSET	0
X\$L_GCVL_DASH_LIST	4 (the list [4,4])

Table 5–3 Default Values for the GC Values Data Structure

The data structure for the MIT C binding is shown in Figure 5–7, and information about members in the data structure is described in Table 5-4.

Figure 5–7 GC Values Data Structure (MIT C Binding)

```
typedef struct {
       int function;
       unsigned long plane_mask;
       unsigned long foreground;
       unsigned long background;
       int line width;
       int line_style;
       int cap_style;
       int join style;
       int fill style;
       int fill_rule;
       int arc_mode;
      Pixmap tile;
      Pixmap stipple;
       int ts_x_origin;
       int ts_y_origin;
      Font font;
       int subwindow mode;
       Bool graphics_exposures;
       int clip_x_origin;
       int clip_y_origin;
       Pixmap clip mask;
       int dash_offset;
       char dashes;
} XGCValues;
```

Table 5-4 Members of the GC Values Data Structure (MIT C Binding)

Member Name	Contents		
function	Defines how the server computes pixel values when the client updates a section of the screen. The following lists available functions:		
	Constant Name	Description	
	GXclear	0	
	GXand	src AND dst	
	GXandReverse	src AND NOT dst	
	GXcopy	SrC	
	GXandInverted	(NOT src) AND dst	
	GXnoop	dst	
	GXxor	src XOR dst	
	GXor	src OR dst	
	GXnor	(NOT src) AND NOT dst	
	GXequiv	(NOT src) XOR dst	
	GXinvert	NOT dst	

Member Name	Contents		
	Constant Name	Description	
	GXorReverse	src OR NOT dst	
	GXcopyInverted	NOT src	
	GXorInverted	(NOT src) OR dst	
	GXnand	(NOT src) OR NOT dst	
	GXset	1	
	client uses to update	t is updating is the destination (dst). The graphics context the the screen is the source (src). The function member specifies utes new destination bits from the source (src) and the old bits t).	
		gical function is the default specified by the constant GXcopy, vant values in the specified GC VALUES structure to update the	
plane_mask	Specifies the planes on which the server performs the bitwise computation of pixels, defined by function .		
	Because a monochrome display has only one plane, the plane mask value is given in the least significant bit of the longword. As planes are added to the display hardware, they are defined in the more significant bits of the mask. The display routine ALL PLANES specifies that all planes of the display are referred to simultaneously.		
	The server does not to the appropriate nu	perform range checking on the plane mask. It truncates values mber of bits.	
foreground	Specifies an index to	a color map for foreground color.	
background	Specifies an index to	a color map for background color.	
line_width	Defines the width of a line in pixels.		
	described in the grap otherwise specified b	ine with a width of two or more pixels centered on the path ohics request and contained within a bounding box. Unless y the join or cap style, the bounding box of a line with endpoints and width w is a rectangle with vertices at the following real	
	_	√*cs/2], [x1+w*sn/2, y1-w*cs/2] √*cs/2], [x2+w*sn/2, y2-w*cs/2]	
	the angle of the line. is fully inside the bou box, the pixel is part (x increasing directio	is the sine of the angle of the line. The symbol cs is the cosine of A pixel is part of the line and is drawn if the center of the pixel unding box. If the center of the pixel is exactly on the bounding of the line if and only if the interior is immediately to its right n). Pixels with centers on a horizontal edge are a special case ne if and only if the interior is immediately below the bounding section).	

Table 5–4 (Cont.) Members of the GC Values Data Structure (MIT C Binding)

Member Name	 Contents Lines with zero line width are one pixel wide. The server draws them using an unspecified, device-dependent algorithm that imposes the following two constraints: If the server draws the line unclipped from [x1, y1] to [x2, y2], and if the server draws a second line from [x1 + dx, y1 + dy] to [x2 + dx, y2 + dy], then point [x, y] is touched by drawing the first line if and only if the point [x + dx, y + dy] is touched by drawing the second line. 			
	That is, a poi	That is, a point is touched in a clipped line if and only if the point lies inside the clipping region and if the point would be touched by the line when drawn		
		one pixel wide drawn from $[x1, y1]$ to $[x2, y2]$ always draws the line of the same width drawn from $[x2, y2]$ to $[x1, y1]$, excluding s.		
	line width is one of different than thos wide lines. If clier always use a line	In a line whose line width is zero is faster than drawing a line whose or more. However, because the drawing algorithms for thin lines is se for wide lines, thin lines may not look as good when mixed with this want precise and uniform results across all displays, they should width of one or more. Note, however, that specifying a line width of decreases performance substantially.		
line_style		ctions of the line the server draws. The following lists available line instants that specify them:		
	Constant Name	Description		
	LineSolid	The full path of the line is drawn		
	LineDoubleDash	The full path of the line is drawn, but the even dashes are filled differently than the odd dashes, with cap butt style used where even and odd dashes meet		
	LineOffOnDash	Only the even dashes are drawn. The cap_style member applies to all internal ends of dashes. Specifying the constant CapNotLas is equivalent to specifying CapButt.		

Table 5-4 (Cont.) Members of the GC Values Data Structure (MIT C Binding)

Figure 5-2 illustrates the styles.

Member Name	Contents	Contents		
cap_style		Defines how the server draws the endpoints of a path. The following lists available cap styles and the constants that specify them:		
	Constant Name	Description		
	CapNotLast	Equivalent to CapButt, except that the final endpoint is not drawn if the line width is zero or one		
	CapButt	Square at the endpoint (perpendicular to the slope of the line) with no projection beyond the endpoint		
	CapRound	A circular arc with the diameter equal to the line width, centered on the endpoint (equivalent to the value specified by CapButt for a line width of zero or one)		
	CapProjecting	Square at the end, but the path continues beyond the endpoint for a distance equal to half the width of the line (equivalent to the value specified by the constant CapButt for a line width of zero or one)		

Table 5–4 (Cont.) Members of the GC Values Data Structure (MIT C Binding)

Figure 5-3 illustrates the butt, round, and projecting cap styles.

If a line has coincident endpoints (x1 = x2, y1 = y2), the cap style is applied to both endpoints with the following results:

Constant Name	Line Width	Description
CapNotLast	Thin	Device dependent, but the desired effect is that nothing is drawn
CapButt	Thin	Device dependent, but the desired effect is that a single pixel is drawn
CapButt	Wide	Nothing is drawn
CapRound	Thin	Device dependent, but the desired effect is that a single pixel is drawn
CapRound	Wide	The closed path is a circle, centered at the endpoint, with the diameter equal to the line width
CapProjecting	Thin	Device dependent, but the desired effect is that a single pixel is drawn
CapProjecting	Wide	The closed path is a square, aligned with the coordinate axes, centered at the endpoint with sides equal to the line width

Member Name	Contents			
join_style	Defines how the server draws corners for wide lines. Available join styles and the constants that specify them are as follows:			
	Constant Name Description			
	JoinMitre	The outer edges of the two lines extend to meet at an angle.		
		A circular arc with diameter equal to the line width, centered at the join point.		
	JoinBevel	Cap butt endpoint style, with the triangular "notch" filled.		
	Figure 5–4 illustra	tes the styles.		
	at one or both en path. However, if	ncident endpoints ($x1 = x2$, $y1 = y2$), when the join style is applied dpoints, the effect is as if the line were removed from the overall the total path consists of (or is reduced to) a single point joined act is the same as if the cap style were applied to both endpoints.		
fill_style	lists available fill s RECTANGLE, FIL	ents of the source for line, text, and fill operations. The following tyles for text and fill requests (DRAW TEXT, DRAW TEXT 16, FILL L POLYGON, FILL ARC). It also lists available styles applicable even dashes resulting from line requests (LINE, SEGMENTS, C):		
	Constant Name	Description		
	FillSolid	Foreground		
	FillTiled	Tile		
	FillOpaqueStipple	A tile with the same width and height as stipple, but with background everywhere stipple has a zero and with foreground everywhere stipple has a one		
	FillStippled	Foreground masked by stipple		
		Foreground masked by stipple		
	The following lists			
	The following lists requests:	available styles applicable to odd dashes resulting from line		
	The following lists requests: Constant Name	available styles applicable to odd dashes resulting from line Description		
	The following lists requests: Constant Name FillSolid	available styles applicable to odd dashes resulting from line Description Background Tile		

Table 5-4 (Cont.) Members of the GC Values Data Structure (MIT C Binding)

Member Name	Contents		
fill_rule	Defines what pixels the server draws along a path when a polygon is filled. The two available choices are EvenOddRule and WindingRule. The EvenOddRule constant defines a point to be inside a polygon if an infinite ray with the point as origin crosses the path an odd number of times. If the point meets these conditions, the server draws a corresponding pixel.		
	The WindingRule constant defines a point to be inside the polygon if an infinite ray with the pixel as origin crosses an unequal number of clockwise and counterclockwise directed path segments. A clockwise directed path segment is one that crosses the ray from left to right as observed from the pixel. A counterclockwise segment is one that crosses the ray from right to left as observed from that point. When a directed line segment coincides with a ray, choose a different ray that is not coincident with a segment. If the point meets these conditions, the server draws a corresponding pixel.		
	For both even odd rule and winding rule, a point is infinitely small, and the path is an infinitely thin line. A pixel is inside the polygon if the center point of the pixel is inside, and the center point is not on the boundary. If the center point is on the boundary, the pixel is inside if and only if the polygon interior is immediately to its right (x increasing direction). Pixels with centers along a horizontal edge are a special case and are inside if and only if the polygon interior is immediately below (y increasing direction).		
	Figure 5–5 illustrates fill rules.		
arc_mode	Controls how the server fills an arc. The available choices are the values specified by the ArcPieSlice and ArcChord constants. Figure 5–6 illustrates the two modes.		
tile	Specifies the pixmap the server uses for tiling operations. The pixmap must have the same root and depth as the graphics context or an error occurs. Clients can use any size pixmap for tiling, although some sizes are faster than others.		
	Storing a pixmap in a graphics context might or might not result in a copy being made. If the pixmap is used later as the destination for a graphics request, the change might or might not be reflected in the graphics context. If the pixmap is used simultaneously in a graphics request both as a destination and as a tile, the results are not defined.		
stipple	Specifies the pixmap the server uses for stipple operations. The pixmap must have the same root as the graphics context and a depth of one, or an error occurs. For stipple operations where the fill style is specified as the FillStippled constant but not the FillOpaqueStipple constant, the stipple pattern is tiled in a single plane and acts as an additional clip mask. Perform a bitwise AND operation with the clip mask. Clients can use any size pixmap for stipple operations, although some sizes are faster than others.		
	Storing a pixmap in a graphics context might or might not result in a copy being made. If the pixmap is used later as the destination for a graphics request, the change might or might not be reflected in the graphics context. If the pixmap is used simultaneously in a graphics request both as a destination and as a stipple, the results are not defined.		
ts_x_origin	Defines the origin for tiling and stipple operations. Origins are relative to the origin of whatever window or pixmap is specified in the graphics request.		

Table 5-4 (Cont.) Members of the GC Values Data Structure (MIT C Binding)

Member Name	Contents
ts_y_origin	Defines the origin for tiling and stipple operations. Origins are relative to the origin of whatever window or pixmap is specified in the graphics request.
font	Specifies the font that the server uses for text operations.
subwindow_mode	Specifies whether inferior windows clip superior windows. The constant ClipByChildren specifies that all viewable input-output children clip both source and destination windows. The constant IncludeInferiors specifies that inferiors clip neither source nor destination windows. This results in drawing through subwindow boundaries. The semantics of using the constant on a window with a depth of one and with mapped inferiors of differing depth is undefined by the core protocol.
graphic_exposures	Specifies whether the server informs the client when the contents of a window region are lost.
clip_x_origin	Defines the x-coordinate of the clip origin. The clip origin specifies the point within the clip region that is aligned with the drawable origin.
clip_y_origin	Defines the y-coordinate of the clip origin. The clip origin specifies the point within the clip region that is aligned with the drawable origin.
clip_mask	Identifies the pixmap the server uses to restrict write operations to the destination that is drawable. The pixmap must have a depth of one and have the same root as the graphics context. The clip mask clips only the destination that is drawable, not the source drawable. Where a value of one appears in the mask, the corresponding pixel in the destination drawable is drawn; where a value of zero occurs, no pixel is drawn. Any pixel within the destination drawable that is not represented within the clip mask pixmap is not drawn. When a client specifies the value of clip mask as None , the server draws all pixels.
dash_offset	Specifies the pixel within the dash length sequence, defined by the dashes member, to start drawing a dashed line. For example, a dash offset of zero starts a dashed line as the beginning of the dash line sequence. A dash offset of five starts the line at the fifth pixel of the line sequence. Figure 5–9 illustrated dashed offsets.
dashes	Specifies the length, in number of pixels, of each dash. The value of this member must be nonzero or an error occurs.

Table 5–4 (Cont.) Members of the GC Values Data Structure (MIT C Binding)

The default values for the GC values data structure are listed in Table 5–5. These values are used in the default graphics context.

Member	Default Value	
function	GXcopy	
plane_mask	All ones	
foreground	0	
background	1	
line_width	0	
line_style	Solid	

 Table 5--5
 Default Values for the GC Values Data Structure

	Delault values for the GO values Data Structure		
Member	Default Value		
cap_style	Butt		
join_style	Miter		
fill_style	Solid		
fill_rule	EvenOdd		
arc_mode	PieSlice		
tile	Pixmap of unspecified size filled with foreground pixel		
stipple	Pixmap of unspecified size filled with ones		
ts_x_origin	0		
ts_y_origin	0		
font	Can vary		
subwindow_mode	ClipByChildren		
graphics_exposures	True		
clip_x_origin	0		
clip_y_origin	0		
clip_mask	None		
dash_offset	0		
dash_list	4 (the list [4,4])		

Table 5–5 (Cont.) Default Values for the GC Values Data Structure

5.2 GC Mask

Table 5–6 lists the predefined values for the graphics context bit mask and their meaning.

Table	5-6	GC	Mask	Bits
IUNIO		uu	magic	0110

C Predefined Bit Value	Meaning when Set
GCFunction	Change the function member (default is GXCopy)
GCPlaneMask	Change the plane mask member (default is all ones)
GCForeground	Change the foreground member (default is 0)
GCBackground	Change the background member (default is 1)
GCLineWidth	Change the line width member (default is 0)
	Value GCFunction GCPlaneMask GCForeground GCBackground

Graphics Context Routines 5.2 GC Mask

VAX Predefined Bit Value	C Predefined Bit Value	Meaning when Set
X\$M_GC_LINE_STYLE	GCLineStyle	Change the line style member (default is LineSolid)
X\$M_GC_CAP_STYLE	GCCapStyle	Change the cap, endpoint, style member (default is CapButt)
X\$M_GC_JOIN_STYLE	GCJoinStyle	Change the join style member (default is JoinMiter)
X\$M_GC_FILL_STYLE	GCFillStyle	Change the fill style member (default is FillSolid)
X\$M_GC_FILL_RULE	GCFillRule	Change the fill rule member (default is EvenOddRule)
X\$M_GC <u>·</u> ARC_MODE	GCArcMode	Change the arc fill mode (default is ArcPieSlice)
X\$M_GC_TILE	GCTile	Change the tile pixmap identifier (default is a pixmap of unspecified size filled with foreground pixel)
X\$M_GC_STIPPLE	GCStipple	Change the stipple pixmap identifier (default is a pixmap of unspecified size filled with ones)
X\$M_GC_TILE_STIP_X_ ORIGIN	GCTileStipXOrigin	Change the x-coordinate for a tile/stipple origin (default is 0)
X\$M_TILE_STIP_Y_ ORGIGN	GCTileStipYOrigin	Change the y-coordinate for a tile/stipple origin (default is 0)
X\$M_GC_FONT	GCFont	Change the font identifier
X\$M_GC_SUBWINDOW_ MODE	GCSubwindowMode	Change the subwindow mode member (default is ClipByChildren)
X\$M_GC_GRAPHICS_ EXPOSURE	GCGraphicsExposures	Change the graphics exposures flag (default is True)
X\$M_GC_CLIP_X_ORIGIN	GCClipXOrigin	Change the x-coordinate for a clip origin (default is 0)

Table 5-6 (Cont.) GC Mask Bits

Graphics Context Routines 5.2 GC Mask

Table 5-6 (Cont.) GC Mask Bits

VAX Predefined Bit Value	C Predefined Bit Value	Meaning when Set
X\$M_GC_CLIP_Y_ORIGIN	GCClipYOrigin	Change the y-coordinate for a clip origin (default is 0)
X\$M_GC_CLIP_MASK	GCClipMask	Change clip mask pixmap identifier (default is none)
X\$M_GC_DASH_OFFSET	GCDashOffset	Change the dash offset member (default is 0)
X\$M_GC_DASH_LIST	GCDashList	Change the dash list member (default is 4)

5.3 Graphics Context Routines

The following pages describe the Xlib graphics context routines.

CHANGE GC

Changes any attribute by changing the values in the GC values data structure.

	(display, gc_id, gc_mask, values_struc)					
argument information	Argument	Usage	Data Type	Access read read read read	Mechanism reference reference reference reference	
	display gc_id gc_mask values_struc	identifier identifier mask_longword record	uns longword uns longword uns longword x\$gc_values			
MIT C FORMAT	XChangeGC (display, gc_id, gc_mask, values_struc)					
argument information	Displa	.splay, gc_id, gc ay *display; id;	_mask, values_	struc)		

ARGUMENIS

The display information originally returned by OPEN DISPLAY.

gc_id The identifier of the graphics context to be changed. The graphics context identifier was originally returned by DEFAULT GC or CREATE GC.

gc_mask

A bit mask that specifies the members in the graphics context to be changed. A bitwise logical OR operation of the members sets the mask.

Table 5-6 lists the predefined values and the description for the gc_mask argument.

values struc

The GC values data structure that contains the new values. The new values specified in gc_mask will be copied into the GC values data structure specified by gc_id.

DESCRIPTION CHANGE GC uses the mask to identify the values in the graphics context to be changed. You identify each member you want to change in that mask, then provide the new values for those members in the GC values data structure passed in **values_struc**.

If the clip mask member is changed by this routine, any previous SET CLIP RECTANGLES routine request for the same graphics context is overridden by the new clip mask. If the dash offset or dash list members are changed by this routine, any previous SET DASHES request for the same graphics context is overridden.

For more information on using the GC values data structure and an illustration of this structure, refer to Section 5.1.

X ERRORS

VAX	С	Description
X\$C_BAD_ALLOC	BadAlloc	The server did not allocate the requested resource for any cause.
X\$C_BAD_FONT	BadFont	A value that you specified for a font argument does not name a defined font (or, in some cases, graphics context).
X\$C_BAD_GC	BadGC	A value that you specified for a graphics context argument does not name a defined graphics context.
X\$C_BAD_MATCH	BadMatch	Possible causes are as follows:
		 In a graphics request, the root and depth of the graphics context do not match those of the drawable. An input-only window is used as a drawable. One argument or pair of arguments has the correct type and range but fails to match in some other way required by the request. An input-only window lacks this attribute.
X\$C_BAD_PIXMAP	BadPixmap	A value that you specified for a pixmap argument does not name a defined pixmap.
X\$C_BAD_VALUE	BadValue	Some numeric values fall outside the range of values accepted by the request. Unless a specific range is specified for an argument, the full range defined by the argument's type is accepted. Any argument defined as a set of alternatives can generate this error.

COPY GC

Copies the graphics context values from one graphics context data structure to another GC values data structure.

VAX FORMAT X\$COPY_GC

(display, src_gc_id, gc_mask, dst_gc_id)

argument

information

Argument	Usage	Data Type	Access	Mechanism
display	identifier	uns longword	read	reference
src_gc_id	identifier	uns longword	read	reference
gc_mask	mask_longword	uns longword	read	reference
dst_gc_id	identifier	uns longword	read	reference

MIT C FORMAT XCopyGC

(display, src_gc_id, gc_mask, dst_gc_id)

argument	
information	

XCopyGC(display, src_gc_id, gc_mask, dst_gc_id)
Display *display;
GC src_gc_id, dst_gc_id;
unsigned long gc_mask;

ARGUMENTS display

The display information originally returned by OPEN DISPLAY.

src_gc_id

The identifier of the source graphics context to be copied. The source GC values data structure contains the values that will be copied. This identifier was originally returned by DEFAULT GC or CREATE GC.

gc_mask

The bit mask that specifies the members that will be copied from the source graphics context to the destination graphics context. Use a bitwise OR operation of the predefined values to set the bit mask, or use the mask structure.

Table 5–6 lists the predefined values and descriptions for the gc_mask.

Graphics Context Routines COPY GC

dst_gc_id

The identifier of the destination graphics context that the values from the source graphics context are copied to. Only those values specified in the **gc_mask** are changed. This identifier was originally returned by DEFAULT GC or CREATE GC.

DESCRIPTION

COPY GC copies specific values from one graphics context to another. The only values copied are those specified in the **gc_mask**. The source graphics context and the destination graphics context must be of the same root and depth.

The graphics context is an identifier for an internal structure/representation and this routine must be used to copy it from one variable into others.

VAX	C	Description	
X\$C_BAD_ALLOC	BadAlloc	The server did not allocate the requested resource for any cause.	
X\$C_BAD_GC	BadGC	A value that you specified for a graphics context argument does not name a defined graphics context.	
X\$C_BAD_MATCH	BadMatch	Possible causes are as follows:	
		 In a graphics request, the root and depth of the graphics context do not match those of the drawable. 	
		 An input-only window is used as a drawable. 	
		 One argument or pair of arguments has the correct type and range but fails to match in some other way required by the request. 	
		An input-only window lacks this attribute.	

CREATE GC

Creates a new graphics context for a specific window. Unless specified, the members of the graphics context are the default values.

VAX FORMAT gc_id_return = X\$CREATE_GC (display, drawable_id, gc_mask, values_struc)

argument

information

Argument	Usage	Data Type	Access	Mechanism
gc_id_return	identifier	uns longword	write	value
display	identifier	uns longword	read	reference
drawable_id	identifier	uns longword	read	reference
gc_mask	mask_longword	uns longword	read	reference
values_struc	record	x\$gc_values	read	reference

MIT C FORMAT gc_id_return = **XCreateGC** (display, drawable_id, gc_mask, values_struc)

argument information	GC XCreateGC(display, drawable_id, gc_mask, values_struc) Display *display; Drawable drawable_id; unsigned long gc_mask; XGCValues *values_struc;
RETURNS	gc_id_return The identifier of the new graphics context is returned.
ARGUMENTS	display The display information originally returned by OPEN DISPLAY.
	drawable_id The identifier of the window or pixmap (drawable) to create the new graphics context for.

Graphics Context Routines CREATE GC

gc_mask

The bit mask that specifies the values within the GC values data structure that are different from the default values. The values that are different from the default values are specified in **values_struc**. Do a bitwise OR operation with the predefined values to set the mask.

Table 5–6 lists the predefined values and descriptions for the gc_mask.

values_struc

The GC values data structure that specifies nondefault values for the new graphics context.

For more information about this data structure, see the Section 5.1.

DESCRIPTION CREATE GC creates a new graphic context for use with a specified pixmap or window (drawable). It returns an identifier for the new graphics context. Use the identifier to reference the graphics context in any subsequent routines.

If you need to use nondefault values, use this routine. To specify a nondefault value, set the appropriate bit in **gc_mask**. Then, specify the value you want in the appropriate member in **values_struc**. If you do not set the bit, the value is not changed.

Once created, you can change graphic context values with the CHANGE GC or individual SET routines. You can also copy the values from one graphics context to another one using the COPY GC routine.

You can use a default graphics context if the default values are valid for your program. Use the DEFAULT GC to return the identifier of the default graphics context. The default values are listed in Section 5.1.

When you are done with the graphics context, be sure to call FREE GC to free the storage associated with the graphics context.

VAX	С	Description
X\$C_BAD_ALLOC	BadAlloc	The server did not allocate the requested resource for any cause.
X\$C_BAD_DRAWABLE	BadDrawable	A value that you specified for a drawable argument does not name a defined window or pixmap.
X\$C_BAD_FONT	BadFont	A value that you specified for a font argument does not name a defined font (or, in some cases, graphics context).

Graphics Context Routines CREATE GC

VAX	C	Description
X\$C_BAD_MATCH	BadMatch	Possible causes are as follows:
		 In a graphics request, the root and depth of the graphics context do not match those of the drawable.
		 An input-only window is used as a drawable.
		 One argument or pair of arguments has the correct type and range but fails to match in some other way required by the request.
		 An input-only window lacks this attribute.
X\$C_BAD_PIXMAP	BadPixmap	A value that you specified for a pixmap argument does not name a defined pixmap.

FREE GC			ahan an inn ion ini an ini dha an ini dha an		
	Frees a specifi	ed graphics co	ontext.		
VAX FORMAT	X\$FREE_C	GC (displ	lay, gc_id)		
argument information	Argumont		Data Type	Access	Mechanism
	Argument display gc_id	Usage identifier identifier	uns longword uns longword	read	reference reference
MIT C FORMAT	XFreeGC	(display,	gc_id)		
argument information	XFreeGC(disp) Display GC gc_io	*display;			
ARGUMENTS	display The display in	formation ori	ginally returned b	y OPEN DIS	SPLAY.
	identifier that	was originall	cs context to be fr y returned by CRI ics context identif	EATE GC or	
DESCRIPTION			ied graphics conte s context as well.	xt, and free	s the storage
	those created	with CREATI	GC values data se E GC or COPY GC default graphics c	C. Therefore	, you cannot
X ERRORS					
	VAX X\$C_BAD_GC	C BadGC	Description	n It you specifie	d for a susphise

Graphics Context Routines GCONTEXT FROM GC

GCONTEXT FROM GC

Obtains the graphics context resource identifier for a specified graphics context.

VAX FORMAT	gc_resource_id_return = X\$CREATE_GC (gc_id)				
argument information	Argument	Usage	Data Type	Access	Mechanism
	gc_resource_id_return gc_id_return	identifier identifier	uns longword uns longword	write read	value reference
MIT C FORMAT	gc_resource_id_	return = X	CreateGC	(gc_id,)
argument information	GContext XGContextF: GC gc_id;	comGC(gc_id)		
RETURNS	gc_resource_id The graphics context r		tifier for the sp	ecified graj	phics context.
ARGUMENTS	gc_id The graphics context for	or which you	ı want to obtain	the resou	rce identifier.
DESCRIPTION	GCONTEXT FROM G a specified graphics co		e graphics conte	ext resourc	e identifier fo

QUERY BEST SIZE

Obtains the optimal size for improved server performance for the cursor, the tile pattern, or the stipple pattern.

VAX FORMAT

status_return = X\$QUERY_BEST_SIZE
 (display, class, drawable_id, width, height,
 width_return, height_return)

argument information

Argument	Usage	Data Type	Access	Mechanism
status_return	longword	longword	write	value
display	identifier	uns longword	read	reference
class	longword	longword	read	reference
drawable_id	identifier	uns longword	read	reference
width	uns longword	uns longword	read	reference
height	uns longword	uns longword	read	reference
width_return	uns longword	uns longword	write	reference
height_return	uns longword	uns longword	write	reference

MIT C FORMAT status_return = **XQueryBestSize** (display, class, drawable_id, width, height, width_return, height_return)

argument information	Status XQueryBestSize(display, class, drawable_id, width, height, width return, height return)
	Display *display;
	int class;
	Drawable drawable_id;
	unsigned int width, height; unsigned int *width_return, *height_return;

RETURNS *status_return*

Specifies whether the routine completed successfully.

C only

This argument returns 1 if the routine completes successfully, and zero if it does not complete successfully.

Graphics Context Routines QUERY BEST SIZE

VAX only

This argument returns one of the following values.

Value	Description		
X\$_ERRORREPLY	Error received from the server.		
SS\$_NORMAL	Success.		

ARGUMENTS

display

The display information originally returned by OPEN DISPLAY.

class

The item to determine the best size for. The predefined values for **class** are as follows:

VAX	С	Description
X\$C_TILE_SHAPE	TileShape	Determine the best size for the tile pattern.
X\$C_STIPPLE_ SHAPE	StippleShape	Determine the best size for the stipple pattern.
X\$C_CURSOR_ SHAPE	CursorShape	Determine the best size for the cursor.

Other values specified in this argument are not valid.

drawable id

The identifier of the drawable (window or pixmap) associated with the item to determine the best size for. The **drawable_id** argument cannot refer to an input-only window for a tile or a stipple, otherwise the routine cannot complete successfully.

width

The width, in pixels, of the item to determine the best size for. The width and height determine the desired area of the tile, stipple, or cursor.

height

The height, in pixels, of the item to determine the best size for. The height and width determine the desired area of the tile, stipple, or cursor.

width_return

A pointer to the optimal width, in pixels, of the item returned by the server. The width and height determine the best size closest to the area specified for the tile, stipple, or cursor that maximizes server performance.

height_return

A pointer to the optimal height, in pixels, of the item returned by the server. The width and height determine the best size that is closest to the area specified for the tile, stipple, or cursor that maximizes server performance.

DESCRIPTION QUERY BEST SIZE obtains the optimal size for a tile, stipple, or cursor pattern that maximizes server performance. For a tile and stipple, the best size is the size that can be tiled or stippled in the least amount of time. For a cursor, the best size is the largest cursor that can be fully displayed.

You specify the desired size of the tile, stipple, or cursor in the **width** and **height** arguments. The server returns the best size that is closest to the size you specified for the item in the **width_return** and **height_return** arguments.

You can also use the QUERY BEST TILE, QUERY BEST STIPPLE and QUERY BEST CURSOR routines to determine the best sizes for these items.

VAX	С	Description
X\$C_BAD_DRAWABLE	BadDrawable	A value that you specified for a drawable argument does not name a defined window or pixmap.
X\$C_BAD_MATCH	BadMatch	Possible causes are as follows:
		 In a graphics request, the root and depth of the graphics context do not match those of the drawable. An input-only window is used as a drawable. One argument or pair of arguments has the correct type and range but fails to match in some other way required by the request. An input-only window lacks this attribute.
X\$C_BAD_VALUE	BadValue	Some numeric values fall outside the range of values accepted by the request. Unless a specific range is specified for an argument, the full range defined by the argument's type is accepted. Any argument defined as a set of alternatives can generate this error.

Graphics Context Routines QUERY BEST STIPPLE

QUERY BEST STIPPLE

Obtains the optimal size for improved server performance for a stipple pattern.

	height_return)				
argument information	Argument	Usage	Data Type	Access	Mechanism
	status_return	longword	longword	write	value
	display	identifier	uns longword	read	reference
	drawable_id	identifier	uns longword	read	reference
	width	uns longword	uns longword	read	reference
	height	uns longword	uns longword	read	reference
	width_return	uns longword	uns longword	write	reference
	height_return	uns longword	uns longword	write	reference

height_return)

argument	
information	Status XQueryBestStipple(display, drawable_id, width, height, width return, height return)
	Display *display; Drawable drawable_id; unsigned int width, height; unsigned int *width_return, *height_return;

RETURNS status return

Specifies whether the routine completed successfully.

C only

This argument returns 1 if the routine completes successfully, and zero if it does not complete successfully.

Graphics Context Routines QUERY BEST STIPPLE

VAX only

This argument returns one of the following values.

Value	Description		
X\$_ERRORREPLY	Error received from the server.		
SS\$_NORMAL	Success.		

ARGUMENTS

display The display information originally returned by OPEN DISPLAY.

drawable_id

The identifier of the drawable (window or pixmap) associated with the stipple pattern. The drawable refers to the screen and possibly the window class and depth that the stipple pattern will be used on. The **drawable_id** argument cannot refer to an input-only window, otherwise the routine cannot complete successfully.

width

The width, in pixels, of the stipple pattern to determine the best size for. The width and height determine the desired area of the stipple.

height

The height, in pixels, of the stipple pattern to determine the best size for. The height and width determine the desired area of the stipple.

width_return

A pointer to the optimal width, in pixels, of the stipple returned by the server. The width and height determine the best size that is closest to the size specified for the stipple that maximizes server performance.

height_return

A pointer to the optimal height, in pixels, of the stipple returned by the server. The width and height determine the best size that is closest to the size specified for the stipple that maximizes server performance.

DESCRIPTION

QUERY BEST STIPPLE obtains the optimal size for a stipple pattern that maximizes server performance. The best size is the size that can be stippled in the least amount of time.

You specify the desired size of the stipple in the **width** and **height** arguments. The server returns the best size that is closest to the size specified in the **width_return** and **height_return** arguments.

You can also use the QUERY BEST SIZE routine to determine the best size for a stipple pattern.

Graphics Context Routines QUERY BEST STIPPLE

VAX	С	Description
X\$C_BAD_DRAWABLE	BadDrawable	A value that you specified for a drawable argument does not name a defined window or pixmap.
X\$C_BAD_MATCH	BadMatch	Possible causes are as follows:
		 In a graphics request, the root and depth of the graphics context do not match those of the drawable. An input-only window is used as a drawable. One argument or pair of arguments has the correct type and range but fails to match in some other way required by the request. An input-only window lacks this attribute.

QUERY BEST TILE

Obtains the optimal size for improved server performance for a tile pattern.

VAX FORMAT

status_return = X\$QUERY_BEST_TILE (display, drawable_id, width, height, width_return, height_return)

argument information

Argument	Usage	Data Type	Access	Mechanism
status_return	longword	longword	write	value
display	identifier	uns longword	read	reference
drawable_id	identifier	uns longword	read	reference
width	uns longword	uns longword	read	reference
height	uns longword	uns longword	read	reference
width_return	uns longword	uns longword	write	reference
height_return	uns longword	uns longword	read	reference

MIT C FORMAT

status_return = XQueryBestTile

(display, drawable_id, width, height, width_return, height_return)

argument	
information	<pre>Status XQueryBestTile(display, drawable_id, width, height,</pre>
	width_return, height_return)
	Display *display;
	Drawable drawable id;
	unsigned int width, height;
	unsigned int *width return, *height return;

RETURNS

status return

Specifies whether the routine completed successfully.

VAX only

This argument returns one of the following values:

Graphics Context Routines QUERY BEST TILE

Value	Description		
X\$_ERRORREPLY	Error received from the server.		
SS\$_NORMAL	Success.		

C only

This argument returns 1 if the routine completes successfully, and zero if it does not complete successfully.

ARGUMENTS display

The display information originally returned by OPEN DISPLAY.

drawable_id

The identifier of the drawable (window or pixmap) associated with the tile pattern. The drawable refers to the screen and possibly the window class and depth that the tile pattern will be used on. The **drawable_id** cannot refer to an input-only window, otherwise the routine cannot complete successfully.

width

The width, in pixels, of the tile pattern to determine the best size for. The width and height determine the desired area of the tile.

height

The height, in pixels, of the tile pattern to determine the best size for. The height and width determine the desired area of the tile.

width_return

A pointer to the optimal width, in pixels, of the tile returned by the server. The width and height determine the best size that is closest to the size specified for the tile that maximizes server performance.

height_return

A pointer to the optimal height, in pixels, of the tile returned by the server. The width and height determine the best size that is closest to the size specified for the tile that maximizes server performance.

DESCRIPTION QUERY BEST TILE obtains the optimal size for a tile pattern that maximizes server performance. The best size is the size that can be tiled in the least amount of time.

You specify the desired size of the tile in the **width** and **height** arguments. The server returns the best size, which is closest to the size specified, in the **width_return** and **height_return** arguments.

You can also use the QUERY BEST SIZE routine to determine the best size for a tile pattern.

VAX	С	Description
X\$C_BAD_DRAWABLE	BadDrawable	A value that you specified for a drawable argument does not name a defined window or pixmap.
X\$C_BAD_MATCH	BadMatch	Possible causes are as follows:
		 In a graphics request, the root and depth of the graphics context do not match those of the drawable. An input-only window is used as a drawable. One argument or pair of arguments has the correct type and range but fails to match in some other way required by the request. An input-only window lacks this attribute.

SET ARC MODE

Sets the arc mode to the value specified.

VAX FORMAT	X\$SET_ARC_MODE (display, gc_id, arc_mode)				
argument information	Argument	Usage	Data Type	Access	Mechanism
	display	identifier	uns longword	read	reference
	gc_id	identifier	uns longword	read	reference
	arc mode	longword	longword	read	reference

MIT C FORMAT	XSetArcMode (display, gc_id, arc_mode)
argument information	XSetArcMode(display, gc_id, arc_mode) Display *display; GC gc_id; int arc_mode;

ARGUMENTS display

display The display information originally returned by OPEN DISPLAY.

gc_id

The identifier of the graphics context where the arc mode member will be changed. The graphics context identifier was originally returned by DEFAULT GC or CREATE GC.

arc_mode

Specifies how an arc will be filled in a subsequent graphics request. The predefined values for **arc_mode** are as follows:

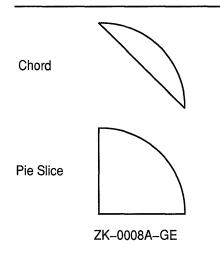
VAX	С	Description
X\$C_ARC_CHORD	ArcChord	Only the chord area of the arc is filled.
X\$C_ARC_PIE_SLICE	ArcPieSlice	The triangular area defined by the arc center and the arc endpoints is filled.

Other values specified in this argument are not valid.

DESCRIPTION SET ARC MODE changes the value for the arc mode member in the graphics context data structure. The graphics context identifier was originally returned by DEFAULT GC or CREATE GC.

The arc mode specifies which portion of an arc to draw: either a pie slice or a chord. Refer to Figure 5–8 for an illustration of the arc fill options.





You can also use CHANGE GC to change the arc mode.

VAX	С	Description
X\$C_BAD_GC	BadGC	A value that you specified for a graphics context argument does not name a defined graphics context.
X\$C_BAD_VALUE	BadValue	Some numeric values fall outside the range of values accepted by the request. Unless a specific range is specified for an argument, the full range defined by the argument's type is accepted. Any argument defined as a set of alternatives can generate this error.

Graphics Context Routines SET BACKGROUND

SET BACKGROUND

Sets the background color index to the value specified.

VAX FORMAT	X\$SET_BACKGROUND (display, gc_id, background)					
argument information						
mormation	Argument	Usage	Data Type	Access	Mechanism	
	display	identifier	uns longword	read	reference	
	gc_id	identifier	uns longword	read	reference	
	background	uns longword	uns longword	read	reference	
MIT C FORMAT	XSetBack (display	(ground , gc_id, back	ground)			
argument information	XSetBackground(display, gc_id, background) Display *display; GC gc_id; unsigned long background;					
ARGUMENTS	display The display i	nformation origi	nally returned b	y OPEN DIS	SPLAY.	
	gc_id The identifier of the graphics context where the background member will be changed. The graphics context identifier was originally returned by DEFAULT GC or CREATE GC.					
					d value is a colo background.	
DESCRIPTION	SET BACKGROUND changes the value for the background member in the GC values data structure. The graphics context identifier was originally returned by DEFAULT GC or CREATE GC.					
	The background member value is the color index to a color map containing the color definition for the background. The color index you specify in background must have been returned by one of the color routines (ALLOC COLOR CELLS, ALLOC COLOR PLANES, ALLOC COLOR, or ALLOC NAMED COLOR) or by one of the display information routines					

Graphics Context Routines SET BACKGROUND

(BLACK PIXEL or WHITE PIXEL). For more information on working with colors, see Chapter 12.

You can also use SET STATE or CHANGE GC to change the background. When you use SET STATE, you must also change the foreground, function, and plane mask members.

VAX	С	Description	
X\$C_BAD_GC BadGC		A value that you specified for a graphics context argument does not name a define graphics context.	

SET CLIP MASK

Sets the clip mask of a graphics context to the specified pixmap.

VAX FORMAT	X\$SET_CLIP_MASK (display, gc_id, pixmap_id)						
argument information							
	Argument	Usage	Data Type	Access	Mechanism		
	display	identifier	uns longword	read	reference		
	gc_id	identifier	uns longword	read	reference		
	pixmap_id	identifier	uns longword	read	reference		
MIT C FORMAT	XSetClipMask (display, gc_id, pixmap_id)						
argument information	Displ GC gc	ay *display;	_id, pixmap_id)				
ARGUMENTS	display The display	information ori	ginally returned by	y OPEN DIS	SPLAY.		
	gc_id The identifier of the graphics context where the clip mask will be changed. This identifier was originally returned by CREATE PIXMAP.						
	<i>pixmap_id</i> The identifier of the pixmap containing the new clip mask.						
DESCRIPTION	SET CLIP MASK sets the clip mask of a graphics context to the specified pixmap. Use a clip mask when you want to clip a nonrectangular area. The area clipped out is represented by zeros; the area maintained is represented by ones. If you specify None, all pixels are drawn.						
	After you ide	entify a pixmap	as a clip mask, yo	ou should no	t write into that		

pixmap. Otherwise, the results are undefined.

Graphics Context Routines SET CLIP MASK

When you want to clip a rectangular area, use SET CLIP RECTANGLES. You can also change the clip mask with CHANGE GC.

VAX	С	Description
X\$C_BAD_GC	BadGC	A value that you specified for a graphics context argument does not name a defined graphics context.
X\$C_BAD_MATCH	BadMatch	Possible causes are as follows:
		 In a graphics request, the root and depth of the graphics context do not match those of the drawable.
		 An input-only window is used as a drawable.
		 One argument or pair of arguments has the correct type and range but fails to match in some other way required by the request.
		An input-only window lacks this attribute.
X\$C_BAD_VALUE	BadValue	Some numeric values fall outside the range of values accepted by the request. Unless a specific range is specified for an argument, the full range defined by the argument's type is accepted. Any argument defined as a set of alternatives can generate this error.

SET CLIP ORIGIN

Changes the clip origin members in the specified graphics context.

VAX FORMAT argument information	X\$SET_CLIP_ORIGIN (display, gc_id, clip_x_coord, clip_y_coord)					
	Argument	Usage	Data Type uns longword uns longword longword longword	Access	Mechanism reference reference reference reference	
	display gc_id clip_x_coord clip_y_coord	identifier identifier longword longword		read read read read		
						MIT C FORMAT
argument information	Displa GC gc_	y *display;	gc_id, clip_x_cc clip_y_coord;	oord, clip_	y_coord)	
ARGUMENTS	display	nformation orig	vinally returned h	V OPEN DIS	SPI.AV	

The display information originally returned by OPEN DISPLAY.

gc_id The identifier of the graphics context where clip origin coordinates will be changed. The graphics context identifier was originally returned by DEFAULT GC or CREATE GC.

clip_x_coord

The new x-coordinate of the clip origin. The default value is 0.

clip_y_coord

The new y-coordinate of the clip origin. The default value is 0.

DESCRIPTION SET CLIP ORIGIN changes the x- and y-coordinate values for the clip origin. The clip origin is aligned with the origin of the window or pixmap (drawable) involved in the clip operation. The graphics context identifier was originally returned by DEFAULT GC or CREATE GC.

You can also change the clip origin members with CHANGE GC.

VAX	С	Description
X\$C_BAD_GC	BadGC	A value that you specified for a graphics context argument does not name a defined graphics context.

Graphics Context Routines SET CLIP RECTANGLES

SET CLIP RECTANGLES

Changes the clip origin members in the specified graphics context and specifies rectangular clip areas.

VAX FORMAT X\$SET_CLIP_RECTANGLES

(display, gc_id, clip_x_coord, clip_y_coord, rectangles, num_rectangles, ordering)

argument information

Argument	Usage	Data Type	Access	Mechanism
display	identifier	uns longword	read	reference
gc_id	identifier	uns longword	read	reference
clip_x_coord	longword	longword	read	reference
clip_y_coord	longword	longword	read	reference
rectangles	record	x\$rectangle	read	reference
num_rectangles	longword	longword	read	reference
ordering	longword	longword	read	reference

MIT C FORMAT XSetClipRectangles

(display, gc_id, clip_x_coord, clip_y_coord, rectangles, num_rectangles, ordering)

argument information

ARGUMENTS

display

The display information originally returned by OPEN DISPLAY.

gc_id

The identifier of the graphics context where the clip origin will be changed. The graphics context identifier was originally returned by DEFAULT GC or CREATE GC.

Graphics Context Routines SET CLIP RECTANGLES

clip_x_coord

The new x-coordinate of the clip origin. The default value is 0. The x- and y-coordinates define the clip origin.

clip_y_coord

The new y-coordinate of the clip origin. The default value is 0. The x- and y-coordinates define the clip origin.

rectangles

A pointer to an array of rectangle data structures where each element defines a clip area. Within each rectangle data structure, you specify the rectangle size (width and height) and position of the upper left corner (x- and y-coordinates). The x- and y-coordinates are interpreted relative to the clip origin. The array length is specified by **num_rectangles**.

num_rectangles

The number of rectangles to be specified in the graphics context. This value defines the length of the array in **rectangles**.

ordering

Specifies the ordering relationship of the clip rectangles.

The predefined values for **ordering** are as follows:

VAX	С	Description
X\$C_UN_SORTED	UnSorted	Rectangles are in arbitrary order.
X\$C_Y_SORTED	YSorted	Rectangles are nondecreasing in the y-coordinate of their origin.
X\$C_Y_X_SORTED	YXSorted	Rectangles are nondecreasing in the y-coordinate of their origin. For rectangles with an equal y-coordinate, they are nondecreasing in the x- coordinate of their origin.
X\$C_Y_X_BANDED	YXBanded	Rectangles are nondecreasing in the y-coordinate of their origin for every possible y scan line, all rectangles that include that scan line have an identical y-coordinate.

Other values specified in this argument are not valid.

Server performance improves if the rectangles are ordered (UnSorted would result in the lowest performance, then YSorted, then YXSorted, with YXBanded having the best performance). However, if the rectangles are not in the same order as specified in this argument, the graphics results will be undefined.

Graphics Context Routines SET CLIP RECTANGLES

DESCRIPTION SET CLIP RECTANGLES changes the clip origin in the specified graphics context. It also specifies the size and position of rectangular clip areas.

The output is clipped to remain contained within the rectangles. The clip origin is aligned with the origin of the destination drawable that is specified in a graphics request. The coordinates are interpreted relative to the clip origin. The rectangles should not intersect, or graphics results will be undefined.

If you know the correct order of the rectangles, you can specify the order in **ordering** to improve server performance. If you specify an incorrect order, the graphics results are undefined.

If you want to effectively disallow any output, the list of rectangles in **rectangles** can be empty.

If you want to clip a nonrectangular area, use a clip mask. Use the SET CLIP MASK routine to specify the pixmap in the graphics context containing the clip mask.

You cannot use CHANGE GC to specify clip rectangles, although you can use CHANGE GC to specify the clip origin.

VAX	С	Description
X\$C_BAD_ALLOC	BadAlloc	The server did not allocate the requested resource for any cause.
X\$C_BAD_GC	BadGC	A value that you specified for a graphics context argument does not name a defined graphics context.
X\$C_BAD_VALUE	BadValue	Some numeric values fall outside the range of values accepted by the request. Unless a specific range is specified for an argument, the full range defined by the argument's type is accepted. Any argument defined as a set of alternatives can generate this error.

SET DASHES

Changes the values for the dash offset and the dash list.

VAX FORMAT X\$SET_DASHES

(display, gc_id, dash_offset, dash_list, dash_list_len)

argument information

Argument	Usage	Data Type	Access	Mechanism
display	identifier	uns longword	read	reference
gc_id	identifier	uns longword	read	reference
dash_offset	longword	longword	read	reference
dash_list	byte	byte	read	reference
dash_list_len	longword	longword	read	reference

MIT C FORMAT XSetDashes

(display, gc_id, dash_offset, dash_list, dash_list_len)

argument information XSetDashes(display, gc_id, dash_offset, dash_list, dash_list_len) Display *display; GC gc_id; int dash_offset;

int dash_offset; char dash_list[]; int dash list len;

ARGUMENTS *display*

The display information originally returned by OPEN DISPLAY.

gc_id

The identifier of the graphics context where the dash members will be changed. The graphics context identifier was originally returned by DEFAULT GC or CREATE GC.

dash_offset

The pixel within the dash length sequence, defined in **dash_list**, to start drawing a dashed line. A **dash_offset** of zero would start at the beginning of the dash length sequence. A **dash_offset** of 5 would start at the fifth pixel. Refer to Figure 5–9.

Graphics Context Routines SET DASHES

dash_list

A pointer to an array that lists the length, in number of pixels, for each dash. The initial and alternating elements in the array (elements 0, 2, 4, and so forth) are the even dashes. The other elements in the array (in other words, elements 3, 5, and so forth) reference the odd dashes.

The values of all elements must be nonzero. The number of elements (in other words, the length of the array) is defined by \mathbf{n} . The default value is 4.

This argument cannot be empty, otherwise the routine will not complete successfully.

dash_list_len

The number of dash lengths specified. This value defines the length of the array in **dash_list**.

DESCRIPTION SET DASHES changes the dash members in the specified graphics context.

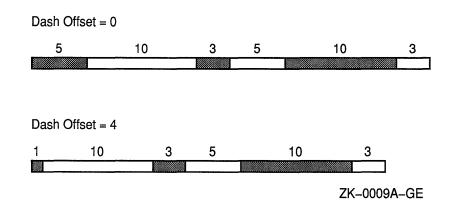
The dash list specifies the length, in pixels, of each element in the dash line. For example, the dash list array might have the following values:

Array	Element	Value
	0	5
	1	10
	2	3
	3	5
	4	10
	5	3

The first dash in the line (even dash 0) is 5 pixels long, the second dash in the line is 10 pixels long (odd dash 1), and so forth. Refer to Figure 5-9.



Dash List: 5,10,3,5,10,3



The actual dash line is likely to have more dashes than are represented in the dash list. In this case, the list is simply reread so that the next dash

Graphics Context Routines SET DASHES

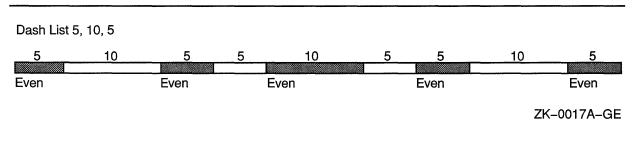
has the length specified in array element 0, and so forth. The dash list array will continue to be read until the dash line is complete.

You can specify an odd number of dash lengths in the dash list. For example, the dash list array might have the following values:

Array Element Value 0 5 1 10 2 5

If this dash line has nine dashes, the lengths are as shown in Figure 5-10.

Figure 5–10 Odd Dash List



The dash offset specifies where to start reading, within the dash list, the lengths of the dashes. For example, if the dash offset is 3, the first length in the dash list is the third from the start. In the preceding dash list example, a dash offset of 3 means that the length of the first dash is 2.

A dashed line is continuous through a specified path. When dashed lines are joined, they are joined according to the join style specified in the graphics context. When a dashed line is ended (in other words, a cap_style from the graphics context is applied to an endpoint), the dash line is reset to the dash offset.

VAX	С	Description
X\$C_BAD_ALLOC	BadAlloc	The server did not allocate the requested resource for any cause.
X\$C_BAD_GC	BadGC	A value that you specified for a graphics context argument does not name a defined graphics context.
X\$C_BAD_VALUE	BadValue	Some numeric values fall outside the range of values accepted by the request. Unless a specific range is specified for an argument, the full range defined by the argument's type is accepted. Any argument defined as a set of alternatives can generate this error.

SET FILL RULE

Sets the fill rule in the graphics context to the value specified.

VAX FORMAT	X\$SET_FILL_RULE (display, gc_id, fill_rule)				
argument information	Argument	Usage	Data Type	Access	Mechanism
	display	identifier	uns longword	read	reference
	gc_id	identifier	uns longword	read	reference
			longword	read	reference

MIT	С	FORMAT	XSetFillRule	

(display, gc_id, fill_rule)

argument information

XSetFillRule(display, gc_id, fill_rule)
 Display *display;
 GC gc_id;
 int fill_rule;

ARGUMENTS display

The display information originally returned by OPEN DISPLAY.

gc_id

The identifier of the graphics context where the fill rule member will be changed. The graphics context identifier was originally returned by DEFAULT GC or CREATE GC.

fill_rule

The fill rule that you want to set for the specified graphics context. The fill rule specifies which pixels are considered to be inside of a polygon for a FILL POLYGON routine. Those inside the polygon are then displayed creating the fill. There are two predefined values:

Graphics Context Routines SET FILL RULE

VAX	С	Description	
X\$C_EVEN_ODD_RULE	EvenOddRule	A pixel is considered to be inside the polygon when a ray drawn from the pixel intersects the polygon lines an odd number of times. If the ray drawn from the pixel intersects an even number of times, the pixel is not drawn.	
X\$C_WINDING_RULE	WindingRule	A pixel is considered to be inside when a ray with the point as origin crosses an unequal number of clockwise and counterclockwise directed path segments. A clockwise line is one that crosses the ray from left to right as observed from the origin. A counterclockwise line is one which crosses the ray from right to left as observed from the origin.	

Refer to Figure 5–11 for an illustration of the Even Odd and Winding options.

Graphics Context Routines SET FILL RULE

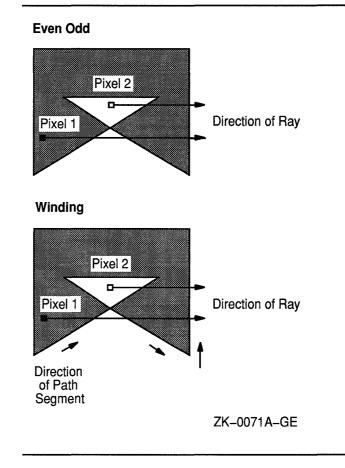


Figure 5–11 Fill Rules

DESCRIPTION SET FILL RULE changes the value for the fill rule in the graphics context data structure.

You can also use CHANGE GC to change the fill rule.

VAX	С	Description
X\$C_BAD_GC	BadGC	A value that you specified for a graphics context argument does not name a defined graphics context.
X\$C_BAD_VALUE	BadValue	Some numeric values fall outside the range of values accepted by the request. Unless a specific range is specified for an argument, the full range defined by the argument's type is accepted. Any argument defined as a set of alternatives can generate this error.

SET FILL STYLE

Sets the fill style in the graphics context to the value specified.

VAX FORMAT

X\$SET_FILL_STYLE (display, gc_id, fill_style)

argument information

Argument	Usage	Data Type	Access	Mechanism
display	identifier	uns longword	read	reference
gc_id	identifier	uns longword	read	reference
fill_style	longword	longword	read	reference

MIT C FORMAT XSetFillStyle

(display, gc_id, fill_style)

argument	
information	XSetFillS
mormation	Dis

XSetFillStyle(display, gc_id, fill_style)
 Display *display;
 GC gc_id;
 int fill_style;

ARGUMENTS display

The display information originally returned by OPEN DISPLAY.

gc_id

The identifier of the graphics context where the fill style member will be changed. The graphics context identifier was originally returned by DEFAULT GC or CREATE GC.

fill_style

The fill style for the space within the bounding box of a line, the even dash of an On Off Dash or Double Dash line, for an odd dash of a Double Dash line, for text lines, and for all fill requests. The predefined values for **fill_style** are as follows:

Graphics Context Routines SET FILL STYLE

VAX	С	Description
X\$C_FILL_SOLID	FillSolid	Use the color index specified by the graphics context foreground member for each pixel in the fill area. For the odd dash, use the color index specified by the graphic context background member for each pixel in the odd dash fill area.
X\$C_FILL_TILED	FillTiled	Use the tile pattern as specified by the graphics context tile member.
X\$C_FILL_OPAQUE_ STIPPLED	FillOpaqueStippled	Use the stipple pattern as specified by the graphics context stipple member. Where the value of 1 appears in the stipple pattern, use the foreground color index for the corresponding pixel; where the value of zero appears, use the background color index for the corresponding pixel.
X\$C_FILL_STIPPLED	FillStippled	Use the stipple pattern as specified by the graphics context. Where the value of 1 appears in the stipple pattern, you can write to the corresponding pixel; where the value of zero appears, you cannot write to the corresponding pixel. Use the background color index for the corresponding pixel.

Other values specified in this argument are not valid.

DESCRIPTION SET FILL STYLE changes the fill style in the graphics context data structure.

The fill style specifies how to fill in bounding boxes in lines or figures. You can also use CHANGE GC to change the fill style.

VAX	C	Description
X\$C_BAD_GC	BadGC	A value that you specified for a graphics context argument does not name a defined graphics context.
X\$C_BAD_VALUE	BadValue	Some numeric values fall outside the range of values accepted by the request. Unless a specific range is specified for an argument, the full range defined by the argument's type is accepted. Any argument defined as a set of alternatives can generate this error.

SET FONT						
	Changes the	identifier of the	font in the specifie	d graphics co	ontext.	
VAX FORMAT	X\$SET_FONT (display, gc_id, font_id)					
argument					<u>,</u>	
information	Argument	Usage	Data Type	Access	Mechanism	
	display	identifier	uns longword	read	reference	
	gc_id	identifier	uns longword	read	reference	
	font_id	identifier	uns longword	read	reference	
argument information	XSetFont(di Displ GC gc	/, gc_id, fon splay, gc_id, ay *display; _id; font_id;				
ARGUMENTS	display The display	information ori	ginally returned by	y OPEN DIS	SPLAY.	
	gc_id The identifier of the graphics context where the font identifier will be changed. The graphics context identifier was originally returned by DEFAULT GC or CREATE GC.					
			at will be set in th urned by GET FO		ontext. The font	
DESCRIPTION	SET FONT changes the font identifier in the graphics context. Before you change the font identifier, you must have already loaded the font and generated a font identifier using GET FONT and LOAD FONT.					
	You can also	use CHANGE	GC to change the	font identifie	er.	

Graphics Context Routines SET FONT

VAX	С	Description
X\$C_BAD_ALLOC	BadAlloc	The server did not allocate the requested resource for any cause.
X\$C_BAD_FONT	BadFont	A value that you specified for a font argument does not name a defined font (or, in some cases, graphics context).
X\$C_BAD_GC	BadGC	A value that you specified for a graphics context argument does not name a defined graphics context.

SET FOREGROUND

Sets the foreground color index to the value specified.

VAX FORMAT

X\$SET_FOREGROUND

(display, gc_id, foreground)

argument information

Argument	Usage	Data Type	Access	Mechanism
display	identifier	uns longword	read	reference
gc_id	identifier	uns longword	read	reference
foreground	uns longword	uns longword	read	reference

MIT C FORMAT XSetForeground (display, gc_id, foreground)

argument information	XSetForeground(display, gc_id, foreground) Display *display; GC gc_id; unsigned long foreground;
ARGUMENTS	display The display information originally returned by OPEN DISPLAY.
	gc_id The identifier of the graphics context where the foreground member will be changed. The graphics context identifier was originally returned by DEFAULT GC or CREATE GC.
	foreground The new value of the foreground member. The foreground value is a color index to a color map containing the color definition for the foreground color. The default value is zero.
DESCRIPTION	SET FOREGROUND changes the value for the foreground in the GC values data structure.
	The foreground member value is the color index to a color map containing the color definition for the foreground. The color index you specify in foreground must have been returned by one of the color routines (ALLOC COLOR CELLS, ALLOC COLOR PLANES, ALLOC COLOR, or ALLOC NAMED COLOR) or by one of the display information routines (BLACK

Graphics Context Routines SET FOREGROUND

PIXEL or WHITE PIXEL). For more information about working with colors, see Chapter 12.

You can also use SET STATE or CHANGE GC to change the foreground member. When you use SET STATE, you must also change the background, function, and plane mask members.

VAX	С	Description
X\$C_BAD_GC	BadGC	A value that you specified for a graphics context argument does not name a defined graphics context.

SET FUNCTION

Sets the function value to the value specified.

VAX FORMAT X\$SET_FUNCTION

(display, gc_id, function)

argument information

Argument	Usage	Data Type	Access	Mechanism
display	identifier	uns longword	read	reference
gc_id	identifier	uns longword	read	reference
function	longword	longword	read	reference

MIT C FORMAT XSetFunction

(display, gc_id, function)

argument information	XSetFunction(display, gc_id, function) Display *display; GC gc_id; int function;	
	int function;	

ARGUMENTS display

The display information originally returned by OPEN DISPLAY.

gc_id

The identifier of the graphics context where the function member will be changed. The graphics context identifier was originally returned by DEFAULT GC or CREATE GC.

function

The new value for the function member of the graphics context. The function member describes how the new destination bits are to be computed from the source bits and the old destination bits. Table 5-7 lists the valid values for function. The default value is 3 for GX Copy.

Graphics Context Routines SET FUNCTION

Hex Value	VAX Function Name	C Function Name	Operation
0	X\$C_GX_CLEAR	GXclear	0
1	X\$C_GX_AND	GXand	src AND dst
2	X\$C_GX_AND_REVERSE	GXandReverse	src AND NOT dst
3	X\$C_GX_COPY	GXcopy	src
4	X\$C_GX_AND_INVERTED	GXandInverted	(NOT src) AND dst
5	X\$C_GX_NOOP	GXnoop	dst
6	X\$C_GX_XOR	GXxor	src XOR dst
7	X\$C_GX_OR	GXor	src OR dst
8	X\$C_GX_NOR	GXnor	(NOT src) AND NOT dst
9	X\$C_GX_EQUIV	GXequiv	(NOT src) XOR dst
Α	X\$C_GX_INVERT	GXinvert	NOT dst
В	X\$C_GX_OR_REVERSE	GXorReverse	src OR NOT dst
С	X\$C_GX_COPY_INVERTED	GXcopyInverted	NOT src
D	X\$C_GX_OR_INVERTED	GXorInverted	(NOT src) OR dst
Е	X\$C_GX_NAND	GXnand	(NOT src) OR NOT dst
F	X\$C_GX_SET	GXset	1

Table 5–7 Graphics Context Codes for Function Member

DESCRIPTION SET FUNCTION changes the value for the function member in the GC values data structure. The function describes how the new destination bits are computed from the source bits and the old destination bits.

You can also change the function using SET STATE or CHANGE GC. When you use SET STATE, you also change the foreground, background, and plane mask.

VAX	С	Description
X\$C_BAD_GC	BadGC	A value that you specified for a graphics context argument does not name a defined graphics context.
X\$C_BAD_VALUE	BadValue	Some numeric values fall outside the range of values accepted by the request. Unless a specific range is specified for an argument, the full range defined by the argument's type is accepted. Any argument defined as a set of alternatives can generate this error.

SET GRAPHICS EXPOSURES

Changes the graphics exposures.

VAX FORMAT X\$SET_GRAPHICS_EXPOSURES (display, gc_id, graphics_exposures)

argument information

Argument	Usage	Data Type	Access	Mechanism
display	identifier	uns longword	read	reference
gc_id	identifier	uns longword	read	reference
graphics_exposures	boolean	uns longword	read	reference

MIT C FORMAT XSetGraphicsExpose	ures
---------------------------------	------

(display, gc_id, graphics_exposures)

argument information	XSetGraphicsExposures(display, gc_id, graphics_exposures) Display *display; GC gc_id; Boolean graphics_exposures;
ARGUMENTS	display The display information originally returned by OPEN DISPLAY.
	gc_id The identifier of the graphics context where the graphics exposures member will be changed. The graphics context identifier was originally returned by DEFAULT GC or CREATE GC.
	graphics_exposures A graphics exposures member that specifies whether to generate graphics exposures events when using the COPY AREA or COPY PLANE routines. When true, the events are generated. When false, the events are not generated.
DESCRIPTION	SET GRAPHICS EXPOSURES changes the value for the graphics exposures member in the graphics context.
	You can also use CHANGE GC to change graphics exposures.

Graphics Context Routines SET GRAPHICS EXPOSURES

VAX	С	Description
X\$C_BAD_GC	BadGC	A value that you specified for a graphics context argument does not name a defined graphics context.
X\$C_BAD_VALUE	BadValue	Some numeric values fall outside the range of values accepted by the request. Unless a specific range is specified for an argument, the full range defined by the argument's type is accepted. Any argument defined as a set of alternatives can generate this error.

SET LINE ATTRIBUTES

Changes the line drawing members in the graphics context.

VAX FORMAT

X\$SET_LINE_ATTRIBUTES

(display, gc_id, line_width, line_style, cap_style, join_style)

argument information

Argument	Usage	Data Type	Access	Mechanism
display	identifier	uns longword	read	reference
gc_id	identifier	uns longword	read	reference
line_width	longword	longword	read	reference
line_style	longword	longword	read	reference
cap_style	longword	longword	read	reference
join_style	longword	longword	read	reference

MIT C FORMAT XSetLineAttributes

(display, gc_id, line_width, line_style, cap_style, join_style)

argument information

unsigned int line_width; int line_style; int cap_style; int join_style;

ARGUMENTS display

The display information originally returned by OPEN DISPLAY.

gc_id

The identifier of the graphics context where the line attributes will be changed. The graphics context identifier was originally returned by DEFAULT GC or CREATE GC.

line_width

Specifies the line width member. The line width defines how wide lines are drawn, in terms of number of pixels. The default value is zero, specifying the special case of a line one pixel wide. The maximum value for this member is limited by the size of the window you are working in. Refer to the VMS DECwindows Xlib Programming Volume for more information on line widths.

line_style

Specifies the line style member. Line style defines the pattern of a line. The predefined values for **line_style** are as follows:

VAX	С	Description
X\$C_LINE_SOLID	LineSolid	A solid line
X\$C_LINE_ DOUBLE_DASH	LineDoubleDash	A dashed line where the even dashes are different from the odd dashes
X\$C_LINE_OFF_ DASH	LineOnOffDash	A dashed line where the even dashes are drawn, but the odd dashes are empty

Other values specified in this argument are not valid.

The default value specifies the Solid pattern. Refer to Figure 5–12 for an illustration of these styles.

Figure 5–12 Line Styles

Solid			
Double Dash			
On Off Dash	ZK-00	10A–GE	

cap_style

Specifies the cap style member, which defines how the endpoints of a path are drawn. The predefined values for **cap_style** are as follows:

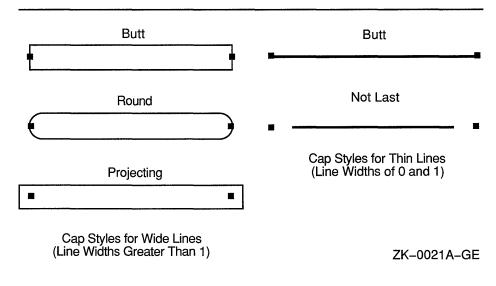
VAX	С	Description
X\$C_CAP_NOT_ LAST	CapNotLast	A square endpoint with no projection. This style is used for line widths of zero or 1 only.
X\$C_CAP_BUTT	CapButt	A square endpoint, where the square is perpendicular to the slope of the line, with no projection beyond the endpoint.

VAX	С	Description
X\$C_CAP_ ROUND	CapRound	A circular arc endpoint. The diameter of the arc is equal to the line width. The arc is centered on the endpoint. This style is not used for line widths of zero or 1.
X\$C_CAP_ PROJECTING	CapProjecting	A square endpoint with the path extended beyond the endpoint. The distance extended is equal to one-half the line width. This style is not used for line widths of zero or 1.

Other values specified in this argument are not valid.

The default value is the Butt pattern. Refer to Figure 5-13 for an illustration of these styles.





join_style

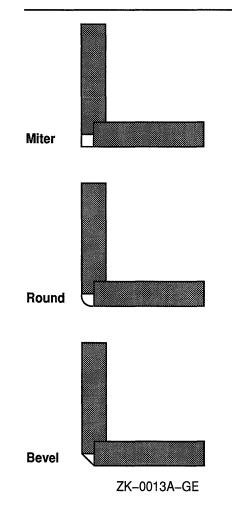
The join style. The join style specifies how corners are drawn for wide lines. The predefined values for **join_style** are as follows:

VAX	С	Description
X\$C_JOIN_MITER	JoinMiter	The outer edges of the lines are extended to meet at an angle.
X\$C_JOIN_ROUND	JoinRound	A circular arc corner. The diameter of the arc is equal to the line width. The arc is centered on the point where the two lines join.
X\$C_JOIN_BEVEL	JoinBevel	A square corner with the triangular notch of the corner filled in.

Other values specified in this argument are not valid.

The default value is the Miter pattern. Refer to Figure 5–14 for an illustration of these styles.

Figure 5–14 Join Styles



DESCRIPTION SET LINE ATTRIBUTES changes the values for the following line drawing members in the specified graphics context:

- Line width
- Line style
- Cap style (how endpoints are drawn)
- Join Style (how corners are drawn)

The patterns for the line style, cap style, and join style are illustrated in the argument descriptions. The join style is used only when lines are joined within a single graphics request.

You can also change the line attributes with CHANGE GC.

VAX	С	Description
X\$C_BAD_GC	BadGC	A value that you specified for a graphics context argument does not name a defined graphics context.
X\$C_BAD_VALUE	BadValue	Some numeric values fall outside the range of values accepted by the request. Unless a specific range is specified for an argument, the full range defined by the argument's type is accepted. Any argument defined as a set of alternatives can generate this error.

Graphics Context Routines SET PLANE MASK

SET PLANE MASK

Sets the plane mask to the value specified.

VAX FORMAT	X\$SET_PLANE_MASK (display, gc_id, plane_mask)				
argument information	Argument	Usage	Data Type	Access	Mechanism
	display	identifier	uns longword	read	reference
	gc_id	identifier	uns longword	read	reference
	plane_mask	mask_longword	uns longword	read	reference

MIT C FORMAT	XSetPlaneMask (display, gc_id, plane_mask)
argument information	XSetPlaneMask(display, gc_id, plane_mask) Display *display; GC gc_id; unsigned long plane_mask;
ARGUMENTS	display The display information originally returned by OPEN DISPLAY.

gc_id

The identifier of the graphics context where the plane mask member will be changed. The graphics context identifier was originally returned by DEFAULT GC or CREATE GC.

plane_mask

A bit mask that specifies which planes will be modified.

The plane mask specifies which planes of the display will be modified. For monochrome displays, there is only one plane. Within the plane mask, the least significant bit represents this plane. For displays with additional planes, the bits that represent those planes occupy more significant bits.

When a plane is to be modified, its corresponding bit in **plane_mask** is set. The default value is all ones, specifying that all planes can be modified.

DESCRIPTION SET PLANE MASK changes the value for the plane mask member in the GC values data structure. The graphics context identifier was originally returned by DEFAULT GC or CREATE GC.

The plane mask member identifies which planes of a display can be modified. There is one bit in the plane mask per plane. The least significant bit represents the first plane. As planes are added, they are represented by more significant bits.

You can also change the plane mask with CHANGE GC or SET STATE. When you use SET STATE, you must also change the foreground, background, and function members.

VAX	С	Description
X\$C_BAD_GC	BadGC	A value that you specified for a graphics context argument does not name a defined graphics context.

SET STATE

Changes values for the foreground, background, plane mask, and function members of a graphics context.

VAX FORMAT X\$SET_STATE

(display, gc_id, foreground, background, func, plane_mask)

argument information

Argument	Usage	Data Type	Access	Mechanism
display	identifier	uns longword	read	reference
gc_id	identifier	uns longword	read	reference
foreground	longword	longword	read	reference
background	longword	longword	read	reference
func	longword	longword	read	reference
plane_mask	mask_longword	uns longword	read	reference

MIT C FORMAT XSetState

(display, gc_id, foreground, background, func, plane_mask)

argument	
information	XSetState(display, gc_id, foreground, background, func, plane mask)
	Display *display;
	GC gc id;
	unsigned long foreground, background;
	int func;
	unsigned long plane_mask;

ARGUMENTS *display*

The display information originally returned by OPEN DISPLAY.

gc_id

The identifier of the graphics context where the new values will be set. The graphics context identifier was originally returned by DEFAULT GC or CREATE GC.

Graphics Context Routines SET STATE

foreground

The new value for the foreground member of the graphics context. The foreground value is a color index to a color map containing the color definition for the foreground. If the value specified is out of range, it is truncated to the appropriate number of bits.

background

The new value for the background member of the graphics context. The background value is a color index to a color map containing the color definition for the background. If the value specified is out of range, it is truncated to the appropriate number of bits.

func

The new value for the function member of the graphics context.

The function member describes how the new destination bits are computed from the source bits and the old destination bits. Table 5–8 lists the valid values for **func**. The default value is 3 for GX Copy.

Hex Value	VAX Function Name	C Function Name	Operation
0	X\$C_GX_CLEAR	GXclear	0
1	X\$C_GX_AND	GXand	src AND dst
2	X\$C_GX_AND_REVERSE	GXandReverse	src AND NOT dst
3	X\$C_GX_COPY	GXcopy	src
4	X\$C_GX_AND_INVERTED	GXandInverted	(NOT src) AND dst
5	X\$C_GX_NOOP	GXnoop	dst
6	X\$C_GX_XOR	GXxor	src XOR dst
7	X\$C_GX_OR	GXor	src OR dst
8	X\$C_GX_NOR	GXnor	(NOT src) AND NOT dst
9	X\$C_GX_EQUIV	GXequiv	(NOT src) XOR dst
Α	X\$C_GX_INVERT	GXinvert	NOT dst
В	X\$C_GX_OR_REVERSE	GXorReverse	src OR NOT dst
С	X\$C_GX_COPY_INVERTED	GXcopyInverted	NOT src
D	X\$C_GX_OR_INVERTED	GXorInverted	(NOT src) OR dst
Е	X\$C_GX_NAND	GXnand	(NOT src) OR NOT dst
F	X\$C_GX_SET	GXset	1

Table 5–8 Graphics Context Codes for Function Member

plane_mask

A bit mask that specifies which planes will be modified.

The plane mask specifies which planes of the display will be modified. For monochrome displays, there is only one plane. Within the plane mask, the least significant bit represents this plane. For displays with additional planes, the bits that represent those planes occupy more significant bits.

Graphics Context Routines SET STATE

When a plane is to be modified, its corresponding bit in **plane_mask** is set. The default value is all ones, specifying that all planes can be modified.

DESCRIPTION SET STATE changes values in the GC values data structure for four members:

- Foreground
- Background
- Function
- Planes

Use the graphics context identifier to refer to the specific graphics context that you want to change.

Use this routine when you want to change all these values in the same graphics context. If you want to change individual values, use the routines SET FOREGROUND to change the foreground; SET BACKGROUND to change the background; SET FUNCTION to change the function value; or SET PLANE MASK to change planes.

VAX	С	Description
X\$C_BAD_GC	BadGC	A value that you specified for a graphics context argument does not name a defined graphics context.
X\$C_BAD_VALUE	BadValue	Some numeric values fall outside the range of values accepted by the request. Unless a specific range is specified for an argument, the full range defined by the argument's type is accepted. Any argument defined as a set of alternatives can generate this error.

SET STIPPL	E					
	Changes the context.	pixmap identifie	er of the stipple pat	tern in the sp	becified graphic	
VAX FORMAT	X\$SET_S (display	STIPPLE y, gc_id, stip	pple_id)			
argument information	Argument	Usage	Data Type	Access	Mechanism	
	display gc_id stipple_id	identifier identifier identifier	uns longword uns longword longword	read read read	reference reference reference	
MIT C FORMAT	XSetStip (display	ple y, gc_id, stip	ople_id)			
argument information	Displ GC go	ay *display;	id, stipple_id)	<u></u>	40	
ARGUMENTS	display The display	information ori	ginally returned b	y OPEN DIS	SPLAY.	
	gc_id The identifier of the graphics context where the pixmap identifier of the stipple pattern will be changed. The graphics context identifier was originally returned by DEFAULT GC or CREATE GC.					
		er of the pixma	p containing the s urned by CREATH		n. The pixma	
DESCRIPTION	context to th	ne identifier of a	pixmap identifier a pixmap containin ap of unspecified a	ng the desire	d stipple patte	

Graphics Context Routines SET STIPPLE

The stipple pixmap can be any size, although some sizes might be faster to use than others. Use the QUERY BEST STIPPLE routine to determine the best size. The stipple pixmap must have the same depth as the graphics context.

You can also use CHANGE GC to specify the pixmap identifier for a stipple pattern.

VAX	С	Description		
X\$C_BAD_ALLOC	BadAlloc	The server did not allocate the requested resource for any cause.		
X\$C_BAD_GC	BadGC	A value that you specified for a graphics context argument does not name a defined graphics context.		
X\$C_BAD_MATCH	BadMatch	Possible causes are as follows:		
		 In a graphics request, the root and depth of the graphics context do not match those of the drawable. 		
		 An input-only window is used as a drawable. 		
		 One argument or pair of arguments has the correct type and range but fails to match in some other way required by the request. 		
		An input-only window lacks this attribute.		
X\$C_BAD_PIXMAP	BadPixmap	A value that you specified for a pixmap argument does not name a defined pixmap.		

SET SUBWINDOW MODE

Changes the value for the subwindow mode in the graphics context.

VAX FORMAT X\$SET_SUBWINDOW_MODE

(display, gc_id, subwindow_mode)

argument information

Argument	Usage	Data Type	Access	Mechanism
display	identifier	uns longword	read	reference
gc_id	identifier	uns longword	read	reference
subwindow_mode	longword	longword	read	reference

MIT C FORMAT XSetSubwindowMode

(display, gc_id, subwindow_mode)

Display *display; GC gc_id;	gc_id,	subwindow_mode)
	Display *display;	GC gc_id;

ARGUMENTS display

The display information originally returned by OPEN DISPLAY.

gc_id

The identifier of the graphics context where the subwindow mode member will be changed. The graphics context identifier was originally returned by DEFAULT GC or CREATE GC.

subwindow_mode

Specifies whether the source and destination windows are clipped by subwindows. The predefined values are as follows:

Graphics Context Routines SET SUBWINDOW MODE

VAX	С	Description
X\$C_CLIP_BY_CHILDREN	ClipByChildren	The source and destination windows are clipped.
X\$C_INCLUDE_INFERIORS	IncludeInferiors	Inferiors clip neither source nor destination windows. This results in drawing through subwindows boundaries.

Other values specified in this argument are not valid.

DESCRIPTION SET SUBWINDOW MODE changes the value for the subwindow mode in the graphics context.

You can also use CHANGE GC to change the subwindow mode.

VAX	С	Description
X\$C_BAD_GC	BadGC	A value that you specified for a graphics context argument does not name a defined graphics context.
X\$C_BAD_VALUE	BadValue	Some numeric values fall outside the range of values accepted by the request. Unless a specific range is specified for an argument, the full range defined by the argument's type is accepted. Any argument defined as a set of alternatives can generate this error.

SET TILE

Changes the pixmap identifier of the tile pattern in the specified graphics context.

VAX FORMAT

X\$SET_TILE (display, gc_id, tile_id)

argument

			a			

Argument	Usage	Data Type	Access	Mechanism
display	identifier	uns longword	read	reference
gc_id	identifier	uns longword	read	reference
tile_id	identifier	uns longword	read	reference

	-			
MIT C	FO	RMAT	XSet	Tile

(display, gc_id, tile_id)

argument		
information	XSetTile(display, gc_id,	tile id)
	Display *display;	
	GC gc id;	
	Pixmap tile id;	

ARGUMENTS *display*

The display information originally returned by OPEN DISPLAY.

gc_id

The identifier of the graphics context where the tile pixmap identifier will be changed. The graphics context identifier was originally returned by DEFAULT GC or CREATE GC.

tile_id

The identifier of the pixmap containing the tile pattern. The pixmap identifier was originally returned by CREATE PIXMAP.

DESCRIPTION

SET TILE changes the pixmap identifier in the specified graphics context to the identifier of a pixmap containing the desired tile pattern. The default value is a pixmap of unspecified size filled with the foreground pixel.

Graphics Context Routines SET TILE

The tile pixmap can be any size, although some sizes might be faster to use than others. Use the QUERY BEST TILE to determine the best size. The tile pixmap must have the same root and depth as the graphics context.

The graphics context identifier was originally returned by DEFAULT GC or CREATE GC.

You can also use CHANGE GC to specify a tile pixmap identifier.

X	E	R	R	O	R	S
	Reas			-		9

VAX	С	Description
X\$C_BAD_ALLOC	BadAlloc	The server did not allocate the requested resource for any cause.
X\$C_BAD_GC	BadGC	A value that you specified for a graphics context argument does not name a defined graphics context.
X\$C_BAD_MATCH	BadMatch	Possible causes are as follows:
		 In a graphics request, the root and depth of the graphics context do not match those of the drawable. An input-only window is used as a
		drawable.
		 One argument or pair of arguments has the correct type and range but fails to match in some other way required by the request.
		An input-only window lacks this attribute
X\$C_BAD_PIXMAP	BadPixmap	A value that you specified for a pixmap argument does not name a defined pixmap.

SET TS ORIGIN

Changes the x- and y-coordinates of the tile or stipple origin in the graphics context.

VAX FORMAT X\$SET_TS_ORIGIN (display, gc_id, ts_x_coord, ts_y_coord)

argument information

Argument	Usage	Data Type	Access	Mechanism
display	identifier	uns longword	read	reference
gc_id	identifier	uns longword	read	reference
ts_x_coord	longword	longword	read	reference
ts_y_coord	longword	longword	read	reference

MIT C FORMAT XSetTSOrigin

(display, gc_id, ts_x_coord, ts_y_coord)

argument information XSetTSOrigin(display, gc_id, ts_x_coord, ts_y_coord) Display *display; GC gc id;

int ts_x_coord, ts_y_coord;

ARGUMENTS *display*

The display information originally returned by OPEN DISPLAY.

gc_id

The identifier of the graphics context where the tile or stipple origin is located. The graphics context identifier was originally returned by DEFAULT GC or CREATE GC.

ts_x_coord

The x-coordinate of the tile or stipple origin to be changed. The x- and y-coordinates define where the tile or stipple pattern is aligned with the origin of the drawable.

ts_y_coord

The y-coordinate of the tile or stipple origin to be changed. The x- and y-coordinates define where the tile or stipple pattern is aligned with the origin of the drawable.

Graphics Context Routines SET TS ORIGIN

DESCRIPTION SET TS ORIGIN changes the coordinates of the tile or stipple origin in the graphics context. The identifier of the graphics context was originally returned by DEFAULT GC or CREATE GC.

The tile or stipple origin defines the point within the tile or stipple pixmap that is aligned with the drawable that will be tiled or stippled.

When graphics requests call for tiling or stippling, the parent's origin is interpreted to whatever destination drawable is specified in the graphcis context.

You can also change the coordinate values with CHANGE GC.

VAX	С	Description
X\$C_BAD_ALLOC	BadAlloc	The server did not allocate the requested resource for any cause.
X\$C_BAD_GC	BadGC	A value that you specified for a graphics context argument does not name a defined graphics context.

6 Graphics Routines

Use the graphics routines to complete the following graphics operations:

- Clearing areas
- Copying areas
- Drawing points
- Drawing lines
- Drawing rectangles
- Drawing arcs
- Filling rectangles, polygons, and arcs
- Creating and manipulating images

For concepts related to graphics routines and information on how to use graphics routines, see the VMS DECwindows Xlib Programming Volume.

The routines described in this chapter are listed in Table 6-1.

Table 6	i–1 Gra	phics F	Routines
---------	---------	---------	----------

Routine Name	Description
ADD PIXEL	Increments each pixel in a pixmap by a constant value.
CLEAR AREA	Clears a rectangular area in a window.
CLEAR WINDOW	Clears an entire window.
COPY AREA	Copies a specified rectangular area from one window or pixmap (drawable) to another drawable.
COPY PLANE	Copies a rectangular area from one plane of a window or pixmap (drawable) to another drawable.
CREATE IMAGE	Specifies the size of the image and allocates sufficient memory for the image data structure.
DRAW ARC	Draws one arc in the specified window or pixmap.
DRAW ARCS	Draws more than one arc in the specified window or pixmap.
DRAW LINE	Draws one line between two points in the specified window or pixmap.
DRAW LINES	Draws more than one connected line in the specified drawable.
DRAW POINT	Draws a point in the specified window or pixmap.
DRAW POINTS	Draws more than one point in the specified drawable.

(continued on next page)

Graphics Routines

Routine Name	Description
DRAW RECTANGLE	Draws the outline of one rectangle in the specified drawable
DRAW RECTANGLES	Draws the outline of more than one rectangle in the specified drawable.
DRAW SEGMENTS	Draws more than one line in the specified drawable. The lines are not connected.
FILL ARC	Fills in either a pie slice or chord area of an arc in the specified drawable.
FILL ARCS	Fills in either a pie slice or a chord area of more than one arc in the specified window or pixmap.
FILL POLYGON	Fills a polygon area in a specified drawable.
FILL RECTANGLE	Fills the area defined by a rectangular outline in the specified drawable.
FILL RECTANGLES	Fills the areas defined by rectangular outlines in the specified drawable.
GET IMAGE	Returns the contents of a rectangle to the specified drawable.
GET PIXEL	Obtains the value of one pixel stored in an image.
PUT IMAGE	Combines the image in memory with the image in a specified rectangle on the specified drawable.
PUT PIXEL	Changes one pixel value within the pixmap containing an image.
SUBIMAGE	Creates a new image from an existing image.

 Table 6–1 (Cont.)
 Graphics Routines

The graphics routines use several predefined data structures for points, unconnected line segments, rectangles, and arcs.

6.1 Point Data Structure

The point data structure defines a list of coordinates for use with the DRAW POINTS and DRAW LINES routines. In the case of DRAW POINTS, it affects those pixels of the specified coordinates, while in the case of DRAW LINES, it uses the specified coordinates as endpoints of consecutive, adjoining lines. The data structure for the VAX binding is shown in Figure 6–1, and information about members in the data structure is described in Table 6–2.

Figure 6–1 Point Data Structure (VAX Binding)

x\$w_gpnt_y	x\$w_gpnt_x	0

Graphics Routines 6.1 Point Data Structure

 Table 6–2
 Members of the Point Data Structure (VAX Binding)

Member Name	Contents
X\$W_GPNT_X	Defines the x value of the coordinate of a point
X\$W_GPNT_Y	Defines the y value of the coordinate of a point

The data structure for the MIT C binding is shown in Figure 6–2, and information about members in the data structure is described in Table 6–3.

Figure 6–2 Point Data Structure (MIT C Binding)

```
typedef struct {
    short x,y;
}XPoint;
```

Table 6–3 Members of the Point Data Structure (MIT C Binding)

Member Name	Contents
x	Defines the x value of the coordinate of a point
у	Defines the y value of the coordinate of a point

6.2 Segment Data Structure

The segment data structure defines the x- and y-coordinates for two points. A line segment is drawn between one pair of points. The data structure for the VAX binding is shown in Figure 6–3.

Figure 6–3 Segment Data Structure (VAX Binding)

x\$w_gseg_y1	x\$w_gseg_x1	0
x\$w_gseg_y2	x\$w_gseg_x2	4

Graphics Routines 6.2 Segment Data Structure

The MIT C binding segment data structure is shown in Figure 6-4.

Figure 6–4 Segment Data Structure (MIT C Binding)

typedef struct {
 short x1,y1,x2,y2;
} XSegment;

6.3 Rectangle Data Structure

The rectangle data structure defines the upper left corner and the width and height of a rectangle. The data structure for the VAX binding is shown in Figure 6–5, and information about members in the data structure is described in Table 6-4.

Figure 6–5 Rectangle Data Structure (VAX Binding)

x\$w_grec_y	x\$w_grec_x	0
x\$w_grec_height	x\$w_grec_width	4

Table 6–4 Members of the Rectangle Data Structure (VAX Binding)

Member Name	Contents
X\$W_GREC_X	Defines the x value of the rectangle origin
X\$W_GREC_Y	Defines the y value of the rectangle origin
X\$W_GREC_WIDTH	Defines the width of the rectangle
X\$W_GREC_HEIGHT	Defines the height of the rectangle

The data structure for the MIT C binding is shown in Figure 6-6, and information about members in the data structure is described in Table 6-5.

Graphics Routines 6.3 Rectangle Data Structure

Figure 6-6 Rectangle Data Structure (MIT C Binding)

```
typedef struct {
    short x,y;
    unsigned short width, height;
} XRectangle;
```

Table 6–5 Members of the Rectangle Data Structure (MIT C Binding)

Member Name	Contents		
x	Defines the x value of the rectangle origin		
у	Defines the y value of the rectangle origin		
width	Defines the width of the rectangle		
height	Defines the height of the rectangle		

6.4 Arc Data Structure

The arc data structure defines the starting point and size of an arc. The data structure for the VAX binding is shown in Figure 6–7, and information about members in the data structure is described in Table 6-6.

Figure 6–7 Arc Data Structure (VAX Binding)

x\$w_garc_y	x\$w_garc_x	0
x\$w_garc_height	x\$w_garc_width	4
x\$w_garc_angle2	x\$w_garc_angle1	8

Table 6–6	Members	of the	Arc Data	Structure	(VAX Binding)
-----------	---------	--------	----------	-----------	---------------

Member Name	Contents
X\$W_GARC_X	Defines the x-coordinate value of the rectangle in which the server draws the arc
X\$W_GARC_Y	Defines the y-coordinate value of the rectangle in which the server draws the arc
X\$W_GARC_WIDTH	Defines the x axis diameter of the arc

(continued on next page)

Table 6-6 (Cont.) Members of the Arc Data Structure (VAX binding)				
Member Name	Contents			
X\$W_GARC_HEIGHT	Defines the y axis diameter of the arc			
X\$W_GARC_ANGLE1	Defines the starting point of the arc relative to the three o'clock position from the center of the rectangle			
X\$W_GARC_ANGLE2	Defines the extent of the arc relative to the starting point			

Members of the Arc Data Structure (VAX Rinding) Table 6 6 (Cant)

The data structure for the MIT C binding is shown in Figure 6-8, and information about members in the data structure is described in Table 6-7.

```
typedef struct {
    short x,y;
    unsigned short width, height;
    short angle1, angle2;
} XArc;
```

Table 6–7 Members of the Arc Data Structure (MIT C Bindin	able 6–7	Members of th	ne Arc Data	Structure (MIT	C Binding
---	----------	---------------	-------------	----------------	------------------

Member Name	Contents
x	Defines the x-coordinate of the rectangle in which the server draws the arc
у	Defines the y-coordinate of the rectangle in which the server draws the arc
width	Defines the x axis diameter of the arc
height	Defines the y axis diameter of the arc
angle1	Defines the starting point of the arc relative to the three o'clock position from the center of the rectangle
angle2	Defines the extent of the arc relative to the starting point

6.5 **Image Data Structure**

Each image is defined and referenced using the image data structure. The data structure for the VAX binding is shown in Figure 6-9, and information about members in the data structure is described in Table 6-8.

Figure 6–9	Image [Data	Structure	(VAX	Binding)
------------	---------	------	-----------	------	----------

	-
x\$I_imag_width	0
x\$I_imag_height	4
x\$l_imag_xoffset	8
x\$I_imag_format	12
x\$a_imag_data	16
x\$l_imag_byte_order	20
x\$I_imag_bitmap_unit	24
x\$l_imag_bitmap_bit_order	28
x\$l_imag_bitmap_pad	32
x\$l_imag_depth	36
x\$l_imag_bytes_per_line	40
x\$l_imag_bits_per_pixel	44
x\$l_imag_red_mask	48
x\$I_imag_green_mask	52
x\$l_imag_blue_mask	56
x\$a_imag_obdata	60
x\$a_imag_create_image	64
x\$a_imag_destroy_image	68
x\$a_imag_get_pixel	72
x\$a_imag_put_pixel	76
x\$a_imag_sub_image	80
x\$a_imag_add_pixel	84
	1

Member Name	Contents				
X\$L_IMAG_WIDTH	Specifies the width of the image				
X\$L_IMAG_HEIGHT	Specifies the height of the image				
X\$L_IMAG_OFFSET	Specifies the number of pixels offset in the x direction. Specifying an off permits the server to ignore the beginning of scan lines and rapidly disp images when ZPixmap format is used.				
X\$L_IMAG_FORMAT	•	he data is stored in XYPixmap or ZPixmap format. The tate specifying data format:			
	Flag Name	Description			
	x\$c_xy_bitmap	A single bitmap representing one plane			
	x\$c_xy_pixmap	A set of bitmaps representing individual planes			
	x\$c_z_pixmap	Data organized as a list of pixel values viewed as a horizontal row			
X\$A_IMAG_DATA	The address of the	image data			
X\$L_IMAG_BYTE_ORDER	Indicates whether the least significant or the most significant byte is first				
X\$L_IMAG_BITMAP_UNIT	Specifies whether the bitmap is organized in units of 8, 16, or 32 bits				
X\$L_IMAG_BITMAP_BIT_ORDER	Specifies whether the	he bitmap order is least or most signficant			
X\$L_IMAG_BITMAP_PAD	Specifies whether padding in XY format or Z format should be done in units of 8, 16, or 32 bits				
X\$L_IMAG_DEPTH	The depth of the image				
X\$L_IMAG_BYTES_PER_LINE	The bytes per line to be used as an accelerator				
X\$L_IMAG_BITS_PER_PIXEL	Indicates for Z format the number of bits per pixel				
X\$L_IMAG_RED_MASK	Specifies the red va	alues for ZFormat			
X\$L_IMAG_GREEN_MASK	Specifies the green	values for ZFormat			
X\$L_IMAG_BLUE_MASK	Specifies the blue v	values for ZFormat			
X\$A_IMAG_OBDATA	A structure that con	tains object routines			
X\$A_IMAG_CREATE_IMAGE	A CREATE IMAGE	routine			
X\$A_IMAG_DESTROY_IMAGE	A DESTROY IMAG	E routine			
X\$A_IMAG_GET_PIXEL	A GET PIXEL routir	ne			
X\$A_IMAG_PUT_PIXEL	A PUT IMAGE rout	ine			
X\$A_IMAG_SUB_IMAGE	A SUB IMAGE rout	ine			
X\$A_IMAG_ADD_PIXEL	An ADD PIXEL rout	tine			

Table 6–8 Members of the Image Data Structure (VAX Binding)

The data structure for the MIT C binding is shown in Figure 6–10, and information about members in the data structure is described in Table 6-9.

Figure 6–10 Image Data Structure (MIT C BInding)

```
typedef struct_XImage{
    int width,height;
        int xoffset;
        int format;
        char *data;
        int byte_order;
        int bitmap_unit;
        int bitmap_bit_order;
        int bitmap_pad;
        int depth;
        int bytes_per_line;
        int bits_per_pixel;
        unsigned long red_mask;
        unsigned long green mask;
        unsigned long blue mask;
        char *obdata;
        struct funcs {
           struct_XImage *(*create_image)();
           int(*destroy_image)();
           unsigned long(*get_pixel)();
           int(*put_pixel)();
           struct_Ximage*(*sub_image)();
           int(*add_pixel)();
        }f;
}XImage;
```

Table 6–9 Me	embers of the	Image Data	Structure	(MIT C	Binding)
--------------	---------------	-------------------	-----------	--------	----------

Member Name	Contents				
width	Specifies the width of the image in pixels.				
height	Specifies the height of the image in pixels.				
offset	Specifies the number of bits offset in the x direction. Specifying an offset permits the server to ignore the beginning of scan lines and rapidly display images when ZPixmap format is used.				
format	Specifies whether the data is stored in XYPixmap or ZPixmap format. The following flags facilitate specifying data format:				
	Constant Name	Description			
	XYBitmap	A single bitmap representing one plane			
	XYPixmap	A set of bitmaps representing individual planes			
	ZPixmap	Data organized as a list of pixel values viewed as a horizontal row			
data	The address of the image data.				

(continued on next page)

Member Name	Contents				
byte_order	Indicates whether the least significant or the most significant byte is first. The following flags facilitate specifying byte order:				
	Constant Name	Description			
	LSBFirst	Least significant byte first			
	MSBFirst	Most significant byte first			
bitmap_unit	Specifies whether the bitmap is organized in units of 8, 16, or 32 bits (not used with ZPixmap).				
bitmap_bit_order	Specifies whether the least significant or most significant bit is first. The following flags facilitate specifying bitmap order:				
	Constant Name Description				
	LSBFirst	Least significant byte first			
	MSBFirst	Most significant byte first			
bitmap_pad	Specifies whether scan line padding in XY format or Z format should be done in units of 8, 16, or 32 bits.				
depth	Specifies the depth of the image.				
bytes_per_line	Specifies the bytes per line to be used as an accelerator.				
bits_per_pixel	Indicates for ZFormat the number of bits per pixel.				
red_mask	Specifies red values for ZFormat.				
green_mask	Specifies green values for ZFormat.				
blue_mask	Specifies blue values for ZFormat.				
obdata	The address of a structure that contains object routines.				
create_image	The address of a CREATE IMAGE routine.				
destroy_image	The address of a DESTROY IMAGE routine.				
get_pixel	The address of a GET PIXEL routine.				
put_pixel	The address of a PUT PIXEL routine.				
sub_image	The address of a SUB IMAGE routine.				
add_pixel	The address of an ADD PIXEL routine.				

Table 6–9 (Cont.) Members of the Image Data Structure (MIT C Binding)

6.6 Graphics Routines

The following pages describe the Xlib graphics routines.

ADD PIXEL

Increments each pixel in an image by a constant value.

VAX FORMAT	X\$ADD_PIXEL (ximage, value)											
argument information	A	lleese	Data Type x\$image longword	Access read read	Mechanism reference reference							
	Argument ximage value	Usage record longword										
						MIT C FORMAT	<pre>XAddPixel (ximage, value) int XAddPixel(ximage, value) XImage *ximage; int value;</pre>					
						argument information						
ARGUMENTS	ximage The image data structure which contains the image to be changed. For more information on the image data structure, see Section 6.5.											
	value The constant value to add to each pixel.											
DESCRIPTION	ADD PIXEL adds a constant value to each pixel in an image.											

CLEAR AREA

Clears a rectangular area in a window.

VAX FORMAT

X\$CLEAR_AREA

(display, window_id, x_coord, y_coord, width, height, exposures)

argument information

Argument	Usage	Data Type	Access	Mechanism
display	identifier	uns longword	read	reference
window_id	identifier	uns longword	read	reference
x_coord	longword	longword	read	reference
y_coord	longword	longword	read	reference
width	longword	uns longword	read	reference
height	longword	uns longword	read	reference
exposures	Boolean	uns longword	read	reference

MIT C FORMAT XClearArea

(display, window_id, x_coord, y_coord, width, height, exposures)

argument information

ARGUMENTS *display*

The display information originally returned by OPEN DISPLAY.

window_id

The identifier of the window where an area will be cleared. If the window specified is an input-only window, an error will occur.

x_coord

The x-coordinate of the rectangle to be cleared. This coordinate is relative to the origin of the window. The x- and y-coordinates define the upper left corner of the rectangle.

Graphics Routines CLEAR AREA

y_coord

The y-coordinate of the rectangle to be cleared. This coordinate is relative to the origin of the window. The x- and y-coordinates define the upper left corner of the rectangle.

width

The width, in pixels, of the rectangle to be cleared. The width and height determine the area of the rectangle to be cleared.

If the value of **width** is zero, it is assigned a default value equivalent to the current width of the window minus the value of the x-coordinate.

height

The height, in pixels, of the rectangle to be cleared. The width and height determine the area of the rectangle to be cleared.

If the value of **height** is zero, it is assigned a default value equivalent to the current height of the window minus the value of the y-coordinate.

exposures

The flag that specifies whether or not one or more exposure events are generated. When true, one or more exposure events are generated for regions of the rectangle that are either visible or are being retained in a backing store. When false, no exposure events are generated.

DESCRIPTION CLEAR AREA clears a rectangular area in a specified window.

The rectangle is defined by the arguments **x_coord**, **y_coord**, **width**, and **height** and by the window origin coordinates. The x- and y-coordinates are relative to the window origin coordinates and define the upper left corner of the rectangle. The width and height specify the area. For example, if you specify the width and height to be 10 and 10, the rectangle to be cleared would be as shown in Figure 6–11.

Graphics Routines CLEAR AREA

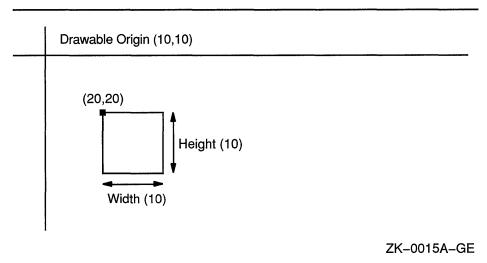


Figure 6–11 Rectangular Area Cleared

The area cleared is replaced by a background. If the background has a specific tile pattern, the rectangular area is tiled with a plane mask of all ones and a function of GXcopy. If the background is none, the contents of the cleared rectangular area do not change.

To clear the entire window, use CLEAR WINDOW.

VAX	С	Description		
X\$C_BAD_MATCH	BadMatch	Possible causes are as follows:		
		 In a graphics request, the root and depth of the graphics context do not match those of the drawable. 		
		 An input-only window is used as a drawable. 		
		 One argument or pair of arguments has the correct type and range but fails to match in some other way required by the request. 		
		An input-only window lacks this attribute		
X\$C_BAD_VALUE	BadValue	Some numeric values fall outside the range of values accepted by the request. Unless a specific range is specified for an argument, the full range defined by the argument's type is accepted. Any argument defined as a set of alternatives can generate this error.		
X\$C_BAD_ WINDOW	BadWindow	A value that you specified for a window argument does not name a defined window.		

CLEAR WINDOW

Clears an entire window.

X\$CLEAR_WINDOW (display, window_id) VAX FORMAT

argument information

Argument	Usage	Data Type	Access	Mechanism
display	identifier	uns longword	read	reference
window_id	identifier	uns longword	read	reference

MIT C FORMAT	XClearWindow (display, window_id)			
argument information	XClearWindow(display, window_id) Display *display; Window window_id;			
ARGUMENTS	display The display information originally returned by OPEN DISPLAY.			
	window_id The identifier of the window to be cleared.			
DESCRIPTION	CLEAR WINDOW clears the entire window area. The identifier of the window was originally returned by CREATE SIMPLE WINDOW or CREATE WINDOW.			
	The area cleared is replaced by the window's background. If the background has a defined tile, the window is tiled with a plane mask of all ones and a function of GXcopy. If the background is none, the contents of the cleared window does not change.			
	To clear an area within a window, use CLEAR AREA.			

VAX C		Description		
X\$C_BAD_MATCH	BadMatch	Possible causes are as follows:		
		 In a graphics request, the root and depth of the graphics context do not match those of the drawable. 		
		 An input-only window is used as a drawable. 		
		 One argument or pair of arguments has the correct type and range but fails to match in some other way required by the request. 		
		 An input-only window lacks this attribute. 		
X\$C_BAD_VALUE	BadValue	Some numeric values fall outside the range of values accepted by the request. Unless a specific range is specified for an argument, the full range defined by the argument's type is accepted. Any argument defined as a set of alternatives can generate this error.		
X\$C_BAD_ WINDOW	BadWindow	A value that you specified for a window argument does not name a defined window.		

COPY AREA

Copies a specified rectangular area from one window or pixmap (drawable) to another drawable.

VAX FORMAT

X\$COPY_AREA

(display, src_drawable_id, dst_drawable_id, gc_id, src_x_coord, src_y_coord, width, height, dst_x_coord, dst_y_coord)

argument information

Argument	Usage	Data Type	Access	Mechanism
display	identifier	uns longword	read	reference
src_drawable_id	identifier	uns longword	read	reference
dst_drawable_id	identifier	uns longword	read	reference
gc_id	identifier	uns longword	read	reference
src_x_coord	longword	longword	read	reference
src_y_coord	longword	longword	read	reference
width	longword	uns longword	read	reference
height	longword	uns longword	read	reference
dst_x_coord	longword	longword	read	reference
dst_y_coord	longword	longword	read	reference

MIT C FORMAT XCopyArea

(display, src_drawable_id, dst_drawable_id, gc_id, src_x_coord, src_y_coord, width, height, dst_x_coord, dst_y_coord)

argument information

ARGUMENTS

display The display information originally returned by OPEN DISPLAY.

src drawable id

The identifier of the source window or pixmap (drawable) containing the rectangular area to be copied. The drawable identifier can be either a window or pixmap identifier. The source drawable must be of the same root and depth as the destination drawable.

dst drawable id

The identifier of the destination window or pixmap (drawable) where the rectangular area will be copied to. The drawable identifier can be either a window or pixmap identifier. The destination drawable must be of the same root and depth as the source drawable.

gc_id The identifier of the graphics context associated with the drawables.

src x coord

The x-coordinate of the rectangle to be copied from the source drawable. The x-coordinate is relative to the origin of the drawable. The x- and y-coordinates define the upper left corner of the rectangle.

src y coord

The y-coordinate of the rectangle to be copied from the source drawable. The y-coordinate is relative to the origin of the drawable. The x- and y-coordinates define the upper left corner of the rectangle.

width

The width, in pixels, of the rectangle. The width and height define the area of the rectangle to be copied. The rectangle copied to the destination drawable also has the same dimensions.

height

The height, in pixels, of the rectangle. The width and height define the area of the rectangle to be copied. The rectangle copied to the destination drawable also has the same dimensions.

dst x coord

The x-coordinate of the destination drawable where the rectangle will be copied to. The x-coordinate is relative to the origin of the drawable. The x- and y-coordinates define the upper left corner of the rectangle.

dst_y_coord

The y-coordinate of the destination drawable where the rectangle will be copied to. The y-coordinate is relative to the origin of the drawable. The x- and y-coordinates define the upper left corner of the rectangle.

DESCRIPTION

COPY AREA copies a rectangular area from one window or pixmap (drawable) to another drawable. The drawables are specified by their identifiers. If the drawables are pixmaps, the identifiers were originally returned by CREATE PIXMAP. If the drawables are windows, the identifiers were originally returned by any CREATE WINDOW request.

The rectangular area to be copied is specified as follows:

- The starting point is specified by x- and y-coordinates in **src_x_coord** and **src_y_coord**. These coordinates define the upper left corner of the rectangle, in relation to the origin of the drawable.
- The size of the rectangle is specified by **width** and **height**.

The rectangular area copied is specified as follows:

- The place where the copying starts is specified by x- and y-coordinates in dst_x_coord and dst_y_coord. These coordinates define the upper left corner of the rectangle, in relation to the origin of the drawable.
- The size of the rectangle is defined by width and height.

COPY AREA uses the graphics context to define how copying is done. The following members are used:

- Function
- Plane Mask
- Subwindow Mode
- Graphics Exposures
- Clip X Origin
- Clip Y Origin
- Clip Mask

COPY AREA combines the specified rectangle from the source with the specified rectangle of the destination. If the regions of the source rectangle are obscured and have not been retained by the server, or if regions outside the boundaries of the source drawable are specified, the corresponding regions of the destination are tiled with the plane mask member of all ones and function GXcopy with that background, unless the destination drawable is a window with a background of none.

When the graphics exposure member in the graphics context is true, graphics exposure events for the corresponding destination regions are generated. If the graphics exposure member is true, but no regions are exposed, then a no expose event is generated.

VAX	C	Description
X\$C_BAD_DRAWABLE	BadDrawable	A value that you specified for a drawable argument does not name a defined window or pixmap.
X\$C_BAD_GC	BadGC	A value that you specified for a graphics context argument does not name a defined graphics context.

Graphics Routines COPY AREA

VAX	С	Description
X\$C_BAD_MATCH	BadMatch	Possible causes are as follows:
		 In a graphics request, the root and depth of the graphics context do not match those of the drawable.
		 An input-only window is used as a drawable.
		 One argument or pair of arguments has the correct type and range but fails to match in some other way required by the request.
		 An input-only window lacks this attribute.

`

COPY PLANE

Copies a rectangular area from one plane of a window or pixmap (drawable) to another drawable.

VAX FORMAT

X\$COPY_PLANE

(display, src_drawable_id, dst_drawable_id, gc_id, src_x_coord, src_y_coord, width, height, dst_x_coord, dst_y_coord, plane)

argument information

Argument	Usage	Data Type	Access	Mechanism
display	identifier	uns longword	read	reference
src_drawable_id	identifier	uns longword	read	reference
dst_drawable_id	identifier	uns longword	read	reference
gc_id	identifier	uns longword	read	reference
src_x_coord	longword	longword	read	reference
src_y_coord	longword	longword	read	reference
width	longword	uns longword	read	reference
height	longword	uns longword	read	reference
dst_x_coord	longword	longword	read	reference
dst_y_coord	longword	longword	read	reference
plane	mask_longword	uns longword	read	reference

MIT C FORMAT XCopyPlane

(display, src_drawable_id, dst_drawable_id, gc_id, src_x_coord, src_y_coord, width, height, dst_x_coord, dst_y_coord, plane)

argument information

ARGUMENTS

display The display information originally returned by OPEN DISPLAY.

src_drawable_id

The identifier of the window or pixmap (drawable) containing the bit plane to be copied. The drawable identifier can be either a window or pixmap identifier. The source drawable must be of the same root, but not necessarily of the same depth, as the destination drawable.

dst_drawable_id

The identifier of the window or pixmap (drawable) where the bit plane will be copied to. The drawable identifier can be either a window or pixmap identifier. The destination drawable must be of the same root, but not necessarily of the same depth, as the source drawable.

gc_id

The identifier of the graphics context associated with the drawables.

src_x_coord

The x-coordinate of the rectangle to be copied from the plane of the source drawable. The x-coordinate is relative to the origin of the drawable. The x- and y-coordinates define the upper left corner of the rectangle.

src_y_coord

The y-coordinate of the rectangle to be copied from the plane of the source drawable. The y-coordinate is relative to the origin of the drawable. The x- and y-coordinates define the upper left corner of the rectangle.

width

The width, in pixels, of the rectangle. The width and height define the area of the rectangle to be copied. The rectangle copied to the destination drawable also has the same dimensions.

height

The height, in pixels, of the rectangle. The width and height define the area of the rectangle to be copied. The rectangle copied to the destination drawable also has the same dimensions.

dst_x_coord

The x-coordinate within a plane of the destination drawable where the rectangle will be copied to. The x-coordinate is relative to the origin of the drawable. The x- and y-coordinates define the upper left corner of the rectangle.

dst_y_coord

The y-coordinate within a plane of the destination drawable where the rectangle will be copied to. The y-coordinate is relative to the origin of the drawable. The x- and y-coordinates define the upper left corner of the rectangle.

plane

A bit mask that specifies which plane to copy from. Exactly one bit is set to 1. The least significant bit represents the first plane; increasingly significant bits represent subsequent planes (in order).

Graphics Routines COPY PLANE

DESCRIPTION COPY PLANE copies a rectangular area from a plane of a window or pixmap (drawable) to another drawable. The drawables are specified by their identifiers. If the drawables are pixmaps, the identifiers were originally returned by CREATE PIXMAP. If the drawables are windows, the identifiers were originally returned by CREATE SIMPLE WINDOW or CREATE WINDOW.

The rectangular area to be copied is specified as follows:

- The starting point is specified by x- and y-coordinates in **src_x_coord** and **src_y_coord**. These coordinates define the upper left corner of the rectangle, in relation to the origin of the drawable.
- The size of the rectangle is defined by width and height.

The rectangular area copied is specified as follows:

- The place where the copying starts is specified by x- and y-coordinates in dst_x_coord and dst_y_coord. These coordinates define the upper left corner of the rectangle, in relation to the origin of the drawable.
- The size of the rectangle is defined by width and height.

COPY PLANE uses the graphics context to define how copying is done. The following members are used:

- Function
- Plane Mask
- Foreground
- Background
- Subwindow Mode
- Graphics Exposures
- Clip X Origin
- Clip Y Origin
- Clip Mask

For more information about the graphics context data structure and each of its members, see Section 5.1.

COPY PLANE combines the rectangular area of the plane from the source drawable with the foreground/background pixels in the graphics context to form a pixmap of the same depth as the destination drawable. The rectangular area of the plane is treated similarly to an opaque stippled fill. All ones are replaced by the foreground color, and all zeros are replaced by the background color. The equivalent of a call to COPY AREA is performed with all the same exposure semantics.

VAX	С	Description
X\$C_BAD_DRAWABLE	BadDrawable	A value that you specified for a drawable argument does not name a defined window or pixmap.
X\$C_BAD_GC	BadGC	A value that you specified for a graphics context argument does not name a defined graphics context.
X\$C_BAD_MATCH	BadMatch	Possible causes are as follows:
		 In a graphics request, the root and depth of the graphics context do not match those of the drawable. An input-only window is used as a drawable. One argument or pair of arguments has the correct type and range but fails to match in some other way required by the request. An input-only window lacks this attribute.
X\$C_BAD_VALUE	BadValue	Some numeric values fall outside the range of values accepted by the request. Unless a specific range is specified for an argument, the full range defined by the argument's type is accepted. Any argument defined as a set of alternatives can generate this error.

Graphics Routines CREATE IMAGE

CREATE IMAGE

Specifies the size of the image and allocates sufficient memory for the image data structure.

VAX FORMAT

status_return = X\$CREATE_IMAGE

(display, visual_id, depth, image_format, offset, data, width, height, bitmap_pad, bytes_per_line, ximage_return)

argument information

Argument	Usage	Data Type	Access	Mechanism
status_return	longword	longword	write	value
display	identifier	uns longword	read	reference
visual_id	identifier	uns longword	read	reference
depth	longword	longword	read	reference
image_format	longword	longword	read	reference
offset	longword	longword	read	reference
data	char string	char string	read	descriptor
width	longword	uns longword	read	reference
height	longword	uns longword	read	reference
bitmap_pad	longword	longword	read	reference
bytes_per_line	longword	longword	read	reference
ximage_return	record	x\$image	write	reference

MIT C FORMAT xima

ximage_return = XCreateImage

(display, visual_id, depth, image_format, offset, data, width, height, bitmap_pad, bytes_per_line)

Graphics Routines CREATE IMAGE

argument	
information	XImage *XCreateImage(display, visual_id, depth, image_format,
	offset, data, width, height, bitmap_pad,
	bytes_per_line)
	Display *display;
	Visual *visual id;
	unsigned int depth;
	int image format;
	int offset;
	char *data;
	unsigned int width;
	unsigned int height;
	int bitmap pad;
	int bytes per line;

RETURNS

status_return (VAX only)

Specifies whether or not the return completed successfully.

ximage_return (MIT C only)

A pointer to the newly created image.

ARGUMENTS display

The display information originally returned by OPEN DISPLAY.

visual_id

A pointer to a visual structure. For information about this visual structure, see the description of the DEFAULT VISUAL routine in Chapter 2.

depth

The depth of the image that will be created and referenced by the image data structure.

image_format

The format of the image that will be created and referenced by the image data structure. The predefined values for **format** are as follows:

VAX	С	
X\$C_BITMAP	Bitmap	Bitmap image
X\$C_XY_PIXMAP	XYPixmap	XY pixmap format image
X\$C_Z_PIXMAP	ZPixmap	Z pixmap format image

Other values specified in this argument are not valid.

offset

The number of pixels beyond the first address of a scan line where an image actually begins. The **offset** argument is useful when the image is not on an addressable boundary.

data

A pointer to the data that defines the image.

width

The width, in pixels, of the image. The width and height determine the area of the image.

height

The height, in pixels, of the image. The width and height determine the area of the image.

bitmap_pad

The space allocated in memory for each scan line. This value specifies the number of bits to multiply by **bytes_per_line**. The value of the **bitmap_pad** argument must be 8, 16, or 32.

bytes_per_line

The number of bytes in a scan line. When zero, it is assumed that the scan lines are contiguous in memory and the number of bytes per line will then be calculated for you.

ximage_return

A pointer to the newly created image.

DESCRIPTION CREATE IMAGE allocates memory for the image data structure. It initializes the image data structure with the values you specify in the arguments. A pointer to the image data structure is returned. Use this pointer in subsequent routines to reference the image data structure.

CREATE IMAGE does not allocate space for the image itself.

The red, green, and blue mask values stored in the image data structure are relevant only for z pixmap format images. If you are working with the z pixmap format, these values are derived from the visual type specified in **visual_id**.

VAX	С	Description
X\$C_BAD_ALLOC	BadAlloc	The server did not allocate the requested resource for any cause.
X\$C_BAD_COLOR	BadColor	A value that you specified for a color map argument does not name a defined color map.
X\$C_BAD_ CURSOR	BadCursor	A value that you specified for a cursor argument does not name a defined cursor.

Graphics Routines CREATE IMAGE

VAX	C	Description
X\$C_BAD_MATCH	BadMatch	Possible causes are as follows:
		 In a graphics request, the root and depth of the graphics context do not match those of the drawable.
		 An input-only window is used as a drawable.
		 One argument or pair of arguments has the correct type and range but fails to match in some other way required by the request.
		An input-only window lacks this attribute.
X\$C_BAD_PIXMAP	BadPixmap	A value that you specified for a pixmap argument does not name a defined pixmap.
X\$C_BAD_VALUE	BadValue	Some numeric values fall outside the range of values accepted by the request. Unless a specific range is specified for an argument, the full range defined by the argument's type is accepted. Any argument defined as a set of alternatives can generate this error.
X\$C_BAD_ WINDOW	BadWindow	A value that you specified for a window argument does not name a defined window.

.

DESTROY IMAGE

Deallocates the memory associated with an image structure.

VAX FORMAT	status_ret	<pre>status_return = X\$DESTROY_IMAGE (ximage)</pre>				
argument information			·····			
	Argument	Usage	Data Type	Access	Mechanism	
	status_return	longword	longword	write	value	
	ximage	record	x\$image	read	reference	
MIT C FORMAT	status ret	urn = XDes	troyImage	(ximage)		
				(************************		
argument information		oyImage(ximage *ximage;	e)			
RETURNS	status_re A return valu successfully.		s whether or not	t the routine	completed	
ARGUMENTS	ximage A pointer to t	he image data	structure that y	ou want to de	stroy.	
DESCRIPTION	DESTROY IN structure.	IAGE dealloca	tes the memory a	associated wit	h an image data	
	GET IMAGE,	or SUB IMAC frees both the	y ximage was cr GE, the destroy p image structure	procedure that	t DESTROY	

DRAW ARC

Draws one arc in the specified window or pixmap.

VAX FORMAT

X\$DRAW_ARC

(display, drawable_id, gc_id, x_coord, y_coord, width, height, angle1, angle2)

argument information

Argument	Usage	Data Type	Access	Mechanism
display	identifier	uns longword	read	reference
drawable_id	identifier	uns longword	read	reference
gc_id	identifier	uns longword	read	reference
x_coord	longword	longword	read	reference
y_coord	longword	longword	read	reference
width	longword	uns longword	read	reference
height	longword	uns longword	read	reference
angle1	longword	longword	read	reference
angle2	longword	longword	read	reference

MIT C FORMAT XDrawArc

(display, drawable_id, gc_id, x_coord, y_coord, width, height, angle1, angle2)

argument information	XDrawArc(display, drawable_id, gc_id, x_coord, y_coord, width, height, angle1, angle2)
	Display *display;
	Drawable drawable_id; GC gc id;
	int x_coord, y_coord;
	unsigned int width, height; int angle1, angle2;

ARGUMENTS *display*

The display information originally returned by OPEN DISPLAY.

drawable_id

The identifier of the window or pixmap (drawable) to draw the arc in. The drawable identifier can be either a window or pixmap identifier. If the drawable is a window, the identifier was originally returned by CREATE

SIMPLE WINDOW or CREATE WINDOW. If the drawable is a pixmap, the identifier was originally returned by CREATE PIXMAP.

gc_id

The identifier of the graphics context associated with the drawable. This identifier was originally returned by DEFAULT GC or CREATE GC.

x_coord

The x-coordinate of the rectangle used to define the arc. This coordinate is relative to the origin of the drawable. The x- and y-coordinates define the upper left corner of the rectangle.

y_coord

The y-coordinate of the rectangle used to define the arc. This coordinate is relative to the origin of the drawable. The x- and y-coordinates define the upper left corner of the rectangle.

width

The width, in pixels, of the rectangle used to define the arc. The width and height are the major and minor axes of the arc. If one of the axes is specified as zero, a horizontal or vertical line is drawn.

height

The height, in pixels, of the rectangle used to define the arc. The width and height are the major and minor axes of the arc. If one of the axes is specified as zero, a horizontal or vertical line is drawn.

angle1

The angle to specify the beginning of the arc relative to the three o'clock position from the center. This value is in degrees, scaled by 64 with positive indicating counterclockwise motion and negative indicating clockwise motion.

angle2

The angle to specify the path and extent of the arc relative to the start of the arc. This value is in degrees, scaled by 64 with positive indicating counterclockwise motion and negative indicating clockwise motion.

DESCRIPTION DRAW ARC draws one arc in the specified drawable. To specify the dimensions of an arc, follow this procedure:

- Specify a rectangle that represents the size of the ideal center path of an ellipse from which the arc will be cut. The **x_coord** and **y_coord** arguments specify the upper left corner of the rectangle. The **width** and **height** arguments specify the size of the rectangle.
- Specify where the arc should start in relation to the three o'clock position within the ellipse (in **angle1**).
- Specify the extent or angular length of the arc, relative to the start of the arc (in **angle2**).

Graphics Routines DRAW ARC

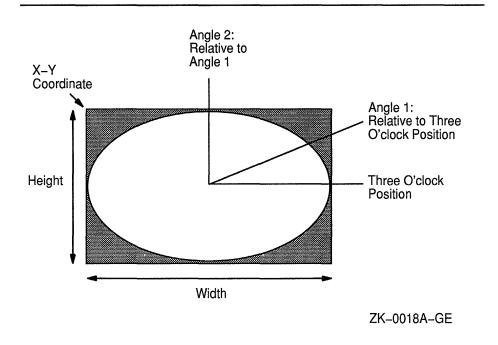


Figure 6–12 illustrates the angles that specify an ellipse.

Figure 6–12 Specifying an Arc

DRAW ARC uses the following graphics context members:

- Function
- Plane Mask
- Subwindow Mode
- Graphics Exposures
- Clip X Origin
- Clip Y Origin
- Clip Mask

DRAW ARC also uses the following mode-dependent members:

- Foreground
- Background
- Tile
- Stipple
- Ts x origin
- Ts y origin
- Dash offset
- Dash list

Graphics Routines DRAW ARC

For more information about the graphics context data structure and each of its members, see Section 5.1.

When you want to draw more than one arc, use DRAW ARCS. Using DRAW ARC repeatedly is less efficient than using DRAW ARCS.

For information about filling an arc, see the descriptions of the FILL ARC and FILL ARCS routines.

VAX	С	Description
X\$C_BAD_DRAWABLE	BadDrawable	A value that you specified for a drawable argument does not name a defined window or pixmap.
X\$C_BAD_GC	BadGC	A value that you specified for a graphics context argument does not name a defined graphics context.
X\$C_BAD_MATCH	BadMatch	Possible causes are as follows:
		 In a graphics request, the root and depth of the graphics context do not match those of the drawable. An input-only window is used as a drawable.
		 One argument or pair of arguments has the correct type and range but fails to match in some other way required by the request.
		An input-only window lacks this attribute.

DRAW ARCS

Draws more than one arc in the specified window or pixmap.

VAX FORMAT X\$DRAW_ARCS

(display, drawable_id, gc_id, arcs, num_arcs)

argument information

Argument	Usage	Data Type	Access	Mechanism
display	identifier	uns longword	read	reference
drawable_id	identifier	uns longword	read	reference
gc_id	identifier	uns longword	read	reference
arcs	array	x\$arc	read	reference
num_arcs	longword	longword	read	reference

MIT C FORMAT XDrawArcs

(display, drawable_id, gc_id, arcs, num_arcs)

argument		
information	XDrawArcs(display, drawable_id, gc_id, arcs, num_arcs)	
	Display *display;	
	Drawable drawable_id;	
	GC gc id;	
	XArc *arcs;	
	<pre>int num_arcs;</pre>	

ARGUMENTS display

The display information originally returned by OPEN DISPLAY.

drawable_id

The identifier of the window or pixmap (drawable) to draw the arcs in. The drawable identifier can be either a window or pixmap identifier.

gc_id

The identifier of the graphics context associated with the drawable. This identifier was originally returned by DEFAULT GC or CREATE GC.

arcs

A pointer to an array of arc data structures, where each element defines one arc to be drawn. The length of the array is specified by **num_arcs**.

Graphics Routines DRAW ARCS

num arcs

The number of arcs to be drawn. This value specifies the length of the array **arcs**.

DESCRIPTION DRAW ARCS draws more than one arc in the specified drawable. If the drawable is a window, the identifier was originally returned by CREATE SIMPLE WINDOW or CREATE WINDOW. If the drawable is a pixmap, the identifier was originally returned by CREATE PIXMAP.

The arcs are drawn in the order they are listed in the array **arcs**. For any given arc drawn with nonzero line widths, no pixel is drawn more than once. If arcs intersect, pixels are drawn multiple times. If the last point in one arc coincides with the first point in the following arc, the two arcs will join according to the join style. Angles are computed based on a coordinate system (before skewing either axis to form an ellipse).

Specify the position and size of one arc in one arc data structure.

For information about the arc data structure, see Section 6.4.

DRAW ARCS uses the following members of the graphics context:

- Function
- Plane Mask
- Join Style
- Subwindow Mode
- Cap Style
- Graphics Exposures
- Clip X Origin
- Clip Y Origin
- Clip Mask

DRAW ARCS also uses the following mode-dependent members:

- Foreground
- Background
- Tile
- Stipple
- Ts x origin
- Ts y origin
- Dash offset
- Dash list

For more information about the graphics context data structure and its members, see Section 5.1.

Graphics Routines DRAW ARCS

For more information about specifying the dimensions of an arc, or for information on drawing just one arc, refer to the DRAW ARC routine.

For information about filling an arc, see the descriptions of the FILL ARC and FILL ARCS routines.

VAX	С	Description
X\$C_BAD_DRAWABLE	BadDrawable	A value that you specified for a drawable argument does not name a defined window or pixmap.
X\$C_BAD_GC	BadGC	A value that you specified for a graphics context argument does not name a defined graphics context.
X\$C_BAD_MATCH	BadMatch	Possible causes are as follows:
		 In a graphics request, the root and depth of the graphics context do not match those of the drawable. An input-only window is used as a drawable. One argument or pair of arguments has the correct type and range but fails to match in some other way required by the request. An input-only window lacks this attribute.

DRAW LINE

Draws one line between two points in the specified window or pixmap.

VAX FORMAT

X\$DRAW LINE

(display, drawable_id, gc_id, x1_coord, y1_coord, x2_coord, y2_coord)

argument

information

Argument	Usage	Data Type	Access	Mechanism
display	identifier	uns longword	read	reference
drawable_id	identifier	uns longword	read	reference
gc_id	identifier	uns longword	read	reference
x1_coord	longword	longword	read	reference
y1_coord	longword	longword	read	reference
x2_coord	longword	longword	read	reference
y2_coord	longword	longword	read	reference

MIT C FORMAT XDrawLine

(display, drawable_id, gc_id, x1_coord, y1_coord, x2 coord, y2 coord)

argument		
information	<pre>XDrawLine(display, drawable_id, gc_id, x1_coord, y1_coord, x2 coord, y2 coord)</pre>	
	Display *display;	
	Drawable drawable id;	
	GC gc id:	

int x1_coord, y1_coord, x2_coord, y2_coord;

ARGUMENTS display

The display information originally returned by OPEN DISPLAY.

drawable id

The identifier of the window or pixmap (drawable) to draw the line in. The drawable identifier can be either a window or pixmap identifier.

gc_id

The identifier of the graphics context associated with the drawable. The identifier of the graphics context was originally returned by DEFAULT GC or CREATE GC.

Graphics Routines DRAW LINE

x1_coord

The x-coordinate of the first point. This coordinate is relative to the origin of the drawable. The x1- and y1-coordinates define the first point of the line.

y1_coord

The y-coordinate of the first point. This coordinate is relative to the origin of the drawable. The x1- and y1-coordinates define the first point of the line.

x2_coord

The x-coordinate of the second point. This coordinate is relative to the origin of the drawable. The x2- and y2-coordinates define the second point of the line.

y2_coord

The y-coordinate of the second point. This coordinate is relative to the origin of the drawable. The x2- and y2-coordinates define the second point of the line.

DESCRIPTION DRAW LINE draws one line between the two specified points on a drawable. If the drawable is a window, the identifier was originally returned by CREATE WINDOW or CREATE SIMPLE WINDOW. If the drawable is a pixmap, the identifier was originally returned by CREATE PIXMAP.

DRAW LINE uses the following graphics context members to draw the line in the drawable:

- Function
- Plane Mask
- Subwindow Mode
- Graphics Exposures
- Clip X Origin
- Clip Y Origin
- Clip Mask

DRAW LINE also uses the following mode-dependent members:

- Foreground
- Background
- Tile
- Stipple
- Ts x origin
- Ts y origin
- Dash offset
- Dash list

Graphics Routines DRAW LINE

For more information about the graphics context data structure and its members, see Section 5.1.

When you want to draw more than one line, use DRAW LINES to draw connected lines or DRAW SEGMENTS to draw unconnected lines. Using DRAW LINE repeatedly is less efficient than using DRAW LINES or DRAW SEGMENTS.

VAX	С	Description	
X\$C_BAD_DRAWABLE	BadDrawable	A value that you specified for a drawab argument does not name a defined window or pixmap.	
X\$C_BAD_GC	BadGC	A value that you specified for a graphics context argument does not name a defined graphics context.	
X\$C_BAD_MATCH	BadMatch	Possible causes are as follows:	
		 In a graphics request, the root and depth of the graphics context do not match those of the drawable. An input-only window is used as a drawable. One argument or pair of arguments has the correct type and range but fails to match in some other way required by the request. An input-only window lacks this attribute. 	

DRAW LINES

Draws more than one connected line in the specified drawable.

VAX FORMAT

X\$DRAW_LINES

(display, drawable_id, gc_id, points, num_points, line_mode)

argument information

Argument	Usage	Data Type	Access	Mechanism
display	identifier	uns longword	read	reference
drawable_id	identifier	uns longword	read	reference
gc_id	identifier	uns longword	read	reference
points	array	x\$point	read	reference
num_points	longword	longword	read	reference
line_mode	longword	longword	read	reference

MIT C FORMAT XDrawLines

(display, drawable_id, gc_id, points, num_points, line_mode)

argument information

ARGUMENTS dis

display

The display information originally returned by OPEN DISPLAY.

drawable_id

The identifier of the window or pixmap (drawable) to draw the lines in. The drawable identifier can be either a window or pixmap identifier.

gc_id

The identifier of the graphics context associated with the drawable. This identifier was originally returned by DEFAULT GC or CREATE GC.

Graphics Routines DRAW LINES

points

A pointer to an array of point data structures where each element defines a single point. The length of the array is specified by **num_points**.

num_points

The number of points to be drawn. This value defines the length of the array **points**.

line mode

The coordinate mode of the points. The coordinates of the points can be relative to the drawable origin or to the previous point. The predefined values for **mode** are as follows:

VAX	C	Description	
X\$C_COORD_MODE	CoordModeOrigin	The point coordinates are relative to the drawable origin.	
X\$C_COORD_ MODE_PREVIOUS	CoordModePrevious	The first point is relative to the drawable origin and each subsequent point is relative to the point preceding it.	

Other values specified in this argument are not valid.

DESCRIPTION DRAW LINES draws more than one line in the specified drawable. If the drawable is a window, the identifier was originally returned by CREATE SIMPLE WINDOW or CREATE WINDOW. If the drawable is a pixmap, the identifier was originally returned by CREATE PIXMAP.

DRAW LINES draws lines from one point in the array **points** to the next point in the array. The lines are drawn in the same order as the points are listed in the array. For any given line with a nonzero width, no pixel is drawn more than once. If zero width (this) lines intersect, pixels are drawn multiple times. If wide lines intersect, the intersecting pixels are drawn only once. If the first and last points coincide, the first and last lines will join according to the join style specified in the graphics context.

DRAW LINES uses the following members of the graphics context:

- Function
- Plane Mask
- Subwindow Mode
- Graphics Exposures
- Clip X Origin
- Clip Y Origin
- Clip Mask

DRAW LINES also uses the following mode-dependent members:

- Foreground
- Background

Graphics Routines DRAW LINES

- Tile
- Stipple
- Ts x origin
- Ts y origin
- Dash offset
- Dash list

For more information about the graphics context data structure and its members, see Section 5.1.

The points can be drawn relative to the origin or relative to the previous point. Refer to Figure 6–13 for an illustration of how the mode changes the position of the points.

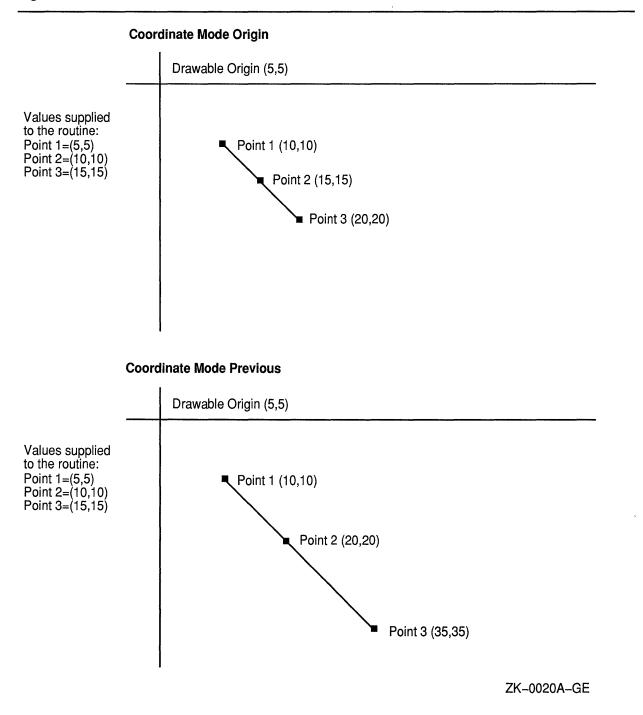


Figure 6–13 Lines Drawn in Different Line Modes

When you want to draw a series of unconnected lines, use DRAW SEGMENTS. When you want to draw just one line, use DRAW LINE.

VAX	С	Description
X\$C_BAD_DRAWABLE	BadDrawable	A value that you specified for a drawable argument does not name a defined window or pixmap.
X\$C_BAD_GC	BadGC	A value that you specified for a graphics context argument does not name a defined graphics context.
X\$C_BAD_MATCH	BadMatch	Possible causes are as follows:
		 In a graphics request, the root and depth of the graphics context do not match those of the drawable. An input-only window is used as a drawable. One argument or pair of arguments has the correct type and range but fails to match in some other way required by the request. An input-only window lacks this attribute.
X\$C_BAD_VALUE	BadValue	Some numeric values fall outside the range of values accepted by the request. Unless a specific range is specified for an argument, the full range defined by the argument's type is accepted. Any argument defined as a set of alternatives can generate this error.

DRAW POINT

Draws a point in the specified window or pixmap.

VAX FORMAT

X\$DRAW_POINT

(display, drawable_id, gc_id, x_coord, y_coord)

argument

information

Argument	Usage	Data Type	Access	Mechanism
display	identifier	uns longword	read	reference
drawable_id	identifier	uns longword	read	reference
gc_id	identifier	uns longword	read	reference
x_coord	longword	longword	read	reference
y_coord	longword	longword	read	reference

MIT C FORMAT XDrawPoint

(display, drawable_id, gc_id, x_coord, y_coord)

argument	
information	XDrawPoint(display, drawable_id, gc_id, x_coord, y_coord) Display *display; Drawable drawable_id; GC gc_id; int x_coord, y_coord;

ARGUMENTS

display The display information originally returned by OPEN DISPLAY.

drawable_id

The identifier of the window or pixmap (drawable) where the point will be drawn. The drawable identifier can be either a window or pixmap identifier.

gc_id

The identifier of the graphics context associated with the drawable. This identifier was originally returned by CREATE GC.

x_coord

The x-coordinate of the drawable where the point will be drawn.

y_coord

The y-coordinate of the drawable where the point will be drawn.

DESCRIPTION

DRAW POINT draws one point in the specified drawable. If the drawable is a window, the identifier was originally returned by CREATE SIMPLE WINDOW or CREATE WINDOW. If the drawable is a pixmap, the identifier was originally returned by CREATE PIXMAP. The identifier of the graphics context was originally returned by CREATE GC.

DRAW POINT uses the following graphics context members to draw the point in the drawable:

- Function
- Plane Mask
- Foreground
- Subwindow Mode
- Clip X Origin
- Clip Y Origin
- Clip Mask

For more information about the graphics context data structure and its members, see Section 5.1.

DRAW POINT is not affected by the tile or stipple pattern in the graphics context.

When you want to draw more than one point, use DRAW POINTS. Using DRAW POINT repeatedly is less efficient than using DRAW POINTS.

VAX	С	Description
X\$C_BAD_DRAWABLE	BadDrawable	A value that you specified for a drawable argument does not name a defined window or pixmap.
X\$C_BAD_GC	BadGC	A value that you specified for a graphics context argument does not name a defined graphics context.
X\$C_BAD_MATCH	BadMatch	Possible causes are as follows:
		 In a graphics request, the root and depth of the graphics context do not match those of the drawable. An input-only window is used as a drawable. One argument or pair of arguments has the correct type and range but fails to match in some other way required by the request. An input-only window lacks this attribute.

DRAW POINTS

Draws more than one point in the specified drawable.

VAX FORMAT X\$DRAW_POINTS

(display, drawable_id, gc_id, points, num_points, point_mode)

argument information

Argument	Usage	Data Type	Access	Mechanism
display	identifier	uns longword	read	reference
drawable_id	identifier	uns longword	read	reference
gc_id	identifier	uns longword	read	reference
points	array	x\$point	read	reference
num_points	longword	longword	read	reference
point_mode	longword	longword	read	reference

MIT C FORMAT XDrawPoints (display, drawable_id, gc_id, points, num_points, point_mode)

argument	
information	<pre>XDrawPoints(display, drawable_id, gc_id, points, num_points,</pre>
	<pre>int point_mode;</pre>

ARGUMENTS

display The display information originally returned by OPEN DISPLAY.

drawable_id

The identifier of the window or pixmap (drawable) where the points will be drawn. The drawable identifier can be either a window or pixmap identifier. If the drawable is a window, the identifier was originally returned by any CREATE WINDOW request. If the drawable is a pixmap, the identifier was originally returned by CREATE PIXMAP.

Graphics Routines DRAW POINTS

gc_id

The identifier of the graphics context associated with the drawable. This identifier was originally returned by DEFAULT GC or CREATE GC.

points

A pointer to an array of point data structures where each element defines a single point. The length of the array is specified by **num_points**.

num_points

The number of points to be drawn. This value defines the length of the array **points**.

point_mode

The coordinate mode of the points. The coordinates of the points can be relative to the drawable origin or relative to the previous point. The predefined values for **point_mode** are as follows:

VAX	C	Description
X\$C_COORD_ MODE_ORIGIN	CoordModeOrigin	The point coordinates are relative to the drawable origin.
X\$C_COORD_ MODE_PREVIOUS	CoordModePrevious	The first point is relative to the drawable origin and each subsequent point is relative to the point preceding it.

Other values specified in this argument are not valid.

DESCRIPTION DRAW POINTS draws more than one point on the specified drawable.

You specify the x- and y-coordinates in a point data structure for each point you want to draw. The point data structures are stored in the array **points**.

For more information about the point data structure, see Section 6.1.

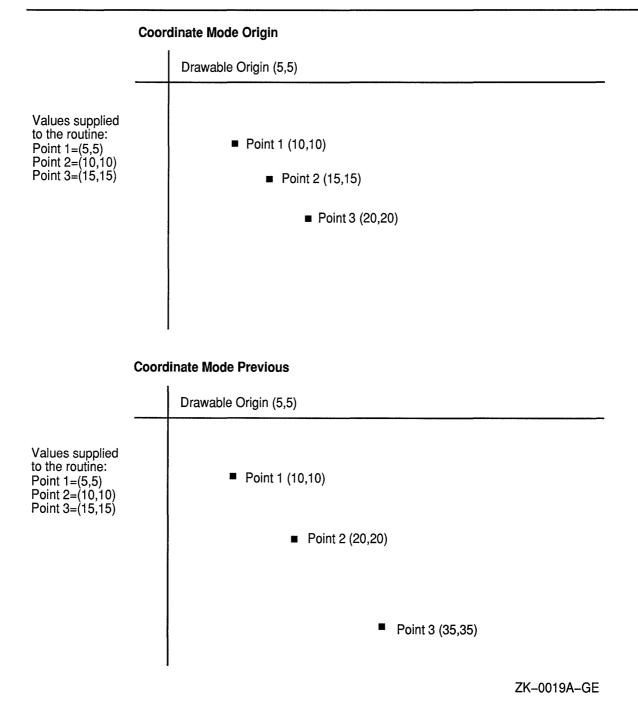
DRAW POINTS uses the following members of the graphics context:

- Function
- Plane Mask
- Foreground
- Subwindow Mode
- Clip X Origin
- Clip Y Origin
- Clip Mask

For more information about the graphics context data structure and its members, see Section 5.1.

The points can be drawn relative to the origin or relative to the previous point. Refer to Figure 6-14 for an illustration of how the mode changes the position of the points.





When you want to draw just one point, use DRAW POINT.

VAX	С	Description
X\$C_BAD_DRAWABLE	BadDrawable	A value that you specified for a drawable argument does not name a defined window or pixmap.
X\$C_BAD_GC	BadGC	A value that you specified for a graphics context argument does not name a defined graphics context.
X\$C_BAD_MATCH	BadMatch	Possible causes are as follows:
		 In a graphics request, the root and depth of the graphics context do not match those of the drawable. An input-only window is used as a drawable. One argument or pair of arguments has the correct type and range but fails to match in some other way required by the request. An input-only window lacks this attribute.
X\$C_BAD_VALUE	BadValue	Some numeric values fall outside the range of values accepted by the request. Unless a specific range is specified for an argument, the full range defined by the argument's type is accepted. Any argument defined as a set of alternatives can generate this error.

DRAW RECTANGLE

Draws the outline of one rectangle in the specified drawable.

VAX FORMAT	X\$DRAW_RECTANGLE (display, drawable_id, gc_id, x_coord, y_coord, width height)				
argument information		lleene	Data Tura		Mechanism
	Argument	Usage	Data Type	Access	wechanism
	display	identifier	uns longword	read	reference
	drawable_id	identifier	uns longword	read	reference
	gc_id	identifier	uns longword	read	reference
	x_coord	longword	longword	read	reference
	y_coord	longword	longword	read	reference
	width	longword	uns longword	read	reference
	height	longword	uns longword	read	reference

MIT C FORMAT XDrawRectangle

(display, drawable_id, gc_id, x_coord, y_coord, width, height)

argument	
information	XDrawRectangle(display, drawable_id, gc_id, x_coord, y_coord, width, height)
	Display *display;
	Drawable drawable id;
	GC gc_id;
	int x_coord, y_coord;
	unsigned int width, height;

ARGUMENTS display

The display information originally returned by OPEN DISPLAY.

drawable_id

The identifier of the window or pixmap (drawable) to draw the rectangle in. The drawable identifier can be either a window or a pixmap identifier. If the drawable is a window, the identifier was originally returned by any CREATE WINDOW request. If the drawable is a pixmap, the identifier was originally returned by CREATE PIXMAP.

Graphics Routines DRAW RECTANGLE

gc_id

The identifier of the graphics context associated with the drawable. This identifier was originally returned by DEFAULT GC or CREATE GC.

x_coord

The x-coordinate of the rectangle. This coordinate is relative to the origin of the drawable. The x- and y-coordinates define the upper left corner of the rectangle.

y_coord

The y-coordinate of the rectangle. This coordinate is relative to the origin of the drawable. The x- and y-coordinates define the upper left corner of the rectangle.

width

The width, in pixels, of the rectangle to be drawn. The width and height define the outline of the rectangle.

height

The height, in pixels, of the rectangle to be drawn. The width and height define the outline of the rectangle.

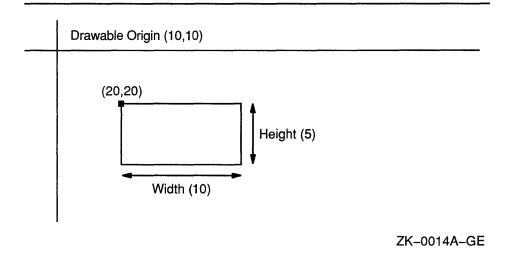
DESCRIPTION DRAW RECTANGLE draws a single rectangular outline in the specified drawable.

The x- and y-coordinates (x_coord and y_coord) specify the position. The values you specify are relative to the origin of the drawable. The point defined by the coordinates is the upper left corner of the rectangle. The width and height specify the size.

For example, the drawable has an origin at position (10,10). You specify the x-coordinate of the drawable origin as 10 and the y-coordinate of the drawable origin as 10. The upper left corner of the rectangle is at position (20,20). You specify the width and height of the rectangle as 10 and 5, respectively. The resulting rectangular outline is shown in Figure 6–15.

Graphics Routines DRAW RECTANGLE





DRAW RECTANGLE uses the following members of the graphics context:

- Function
- Plane Mask
- Line Width
- Line Style
- Join Style
- Subwindow Mode
- Clip X Origin
- Clip Y Origin
- Clip Mask

DRAW RECTANGLE also uses the following mode-dependent members:

- Foreground
- Background
- Tile
- Stipple
- Ts x origin
- Ts y origin
- Dash offset
- Dash list

For more information about the graphics context data structure and its members, see Section 5.1.

When you want to draw several rectangles, use DRAW RECTANGLES.

Graphics Routines DRAW RECTANGLE

For information about filling a rectangular outline, see the descriptions of the FILL RECTANGLE and FILL RECTANGLES routines.

VAX	С	Description
X\$C_BAD_DRAWABLE	BadDrawable	A value that you specified for a drawable argument does not name a defined window or pixmap.
X\$C_BAD_GC	BadGC	A value that you specified for a graphics context argument does not name a defined graphics context.
X\$C_BAD_MATCH	BadMatch	Possible causes are as follows:
		 In a graphics request, the root and depth of the graphics context do not match those of the drawable. An input-only window is used as a drawable. One argument or pair of arguments has the correct type and range but fails to match in some other way required by the request. An input-only window lacks this attribute.

DRAW RECTANGLES

Draws the outline of more than one rectangle in the specified drawable.

VAX FORMAT	X\$DRAW_RECTANGLES (display, drawable_id, gc_id, rectangles, num_rectangles)				
argument information			Data Tura		Mechanism
	Argument	Usage	Data Type	Access	
	display	identifier	uns longword	read	reference
	drawable_id	identifier	uns longword	read	reference
	gc_id	identifier	uns longword	read	reference
	rectangles	array	x\$rectangle	read	reference
	num rectangles	longword	longword	read	reference

XDrawRectangles MIT C FORMAT

(display, drawable_id, gc_id, rectangles, num rectangles)

argument	
information	<pre>XDrawRectangles(display, drawable_id, gc_id, rectangles,</pre>

ARGUMENTS

display

The display information originally returned by OPEN DISPLAY.

drawable id

The identifier of the window or pixmap (drawable) to draw the rectangles in. The drawable identifier can be either a window or pixmap identifier. If the drawable is a window, the identifier was originally returned by CREATE SIMPLE WINDOW or CREATE WINDOW. If the drawable is a pixmap, the identifier was originally returned by CREATE PIXMAP.

gc_id The identifier of the graphics context associated with the drawable. This identifier was originally returned by DEFAULT GC or CREATE GC.

Graphics Routines DRAW RECTANGLES

rectangles

A pointer to an array of rectangle data structures where each element defines one rectangular outline. The rectangle data structure has members to specify the position and size of the rectangular outline. The length of the array is specified in **num_rectangles**.

num_rectangles

The number of rectangles to be drawn. This value specifies the length of the array in **rectangles**.

DESCRIPTION DRAW RECTANGLES draws more than one rectangular outline in the specified drawable. The rectangles are drawn in the order they are listed in the array **rectangles**. For any given rectangle with a nonzero line width, no pixel is drawn more than once. If rectangles intersect, pixels are drawn multiple times.

Specify the position and size of one rectangle in one rectangle data structure. The x- and y-coordinates (in the x_coord and y_coord members) specify the position. The values you specify are relative to the origin of the drawable. The point defined by the coordinates is the upper left corner of the rectangle. The width and height (in the *width* and *height* members) specify the size.

For information about the rectangle data structure, see Section 6.3.

DRAW RECTANGLES uses the following members of the graphics context:

- Function
- Plane Mask
- Line Width
- Line Style
- Join Style
- Subwindow Mode
- Clip X Origin
- Clip Y Origin
- Clip Mask

DRAW RECTANGLES also uses the following mode-dependent members:

- Foreground
- Background
- Tile
- Stipple

Graphics Routines DRAW RECTANGLES

- Ts x origin
- Ts y origin
- Dash offset
- Dash list

For more information about the graphics context data structure and its members, see Section 5.1.

When you want to draw just one rectangle, use DRAW RECTANGLE.

For information about filling a rectangular outline, see the descriptions of the FILL RECTANGLE and FILL RECTANGLES routines.

VAX	С	Description
X\$C_BAD_DRAWABLE	BadDrawable	A value that you specified for a drawable argument does not name a defined window or pixmap.
X\$C_BAD_GC	BadGC	A value that you specified for a graphics context argument does not name a defined graphics context.
X\$C_BAD_MATCH	BadMatch	Possible causes are as follows:
		 In a graphics request, the root and depth of the graphics context do not match those of the drawable. An input-only window is used as a drawable. One argument or pair of arguments has the correct type and range but fails to match in some other way required by the request. An input-only window lacks this attribute.

DRAW SEGMENTS

Draws more than one line in the specified drawable. The lines are not connected unless specified.

VAX FORMAT

X\$DRAW_SEGMENTS

(display, drawable_id, gc_id, segments, num_segments)

argument information

Argument	Usage	Data Type	Access	Mechanism
display	identifier	uns longword	read	reference
drawable_id	identifier	uns longword	read	reference
gc_id	identifier	uns longword	read	reference
segments	array	x\$segment	read	reference
num_segments	longword	longword	read	reference

MIT C FORMAT XDrawSegments

(display, drawable_id, gc_id, segments, num_segments)

argument information

ARGUMENTS display

The display information originally returned by OPEN DISPLAY.

drawable_id

The identifier of the window or pixmap (drawable) to draw the lines in. The drawable identifier can be either a window or a pixmap identifier. If the drawable is a window, the identifier was originally returned by CREATE SIMPLE WINDOW or CREATE WINDOW. If the drawable is a pixmap, the identifier was originally returned by CREATE PIXMAP.

gc_id

The identifier of the graphics context associated with the drawable. This identifier was originally returned by DEFAULT GC or CREATE GC.

Graphics Routines DRAW SEGMENTS

segments

A pointer to an array of segment data structures where each entry defines two points. The line is drawn between the two points. The coordinates defining the points are relative to the origin of the drawable. The length of the array is specified by **num_segments**.

num_segments

The number of lines to be drawn. This value defines the length of the array **segments**.

DESCRIPTION DRAW SEGMENTS draws more than one line in the specified drawable.

DRAW SEGMENTS uses the points defined in the segment data structures to draw each line. The lines are drawn in the order they are stored in the array. The lines are not connected by a join when you specify a common point. Segments sharing common endpoints will not be joined with the graphics context's join style. You specify the two points for each line within the segment data structure. Refer to Section 6.2 for an illustration of this data structure. Use the X1 and Y1 members to define one point; use the X2 and Y2 members to define the second point.

For information about the segment data structure, see Section 6.2.

For any given line, no pixel is drawn more than once. If lines intersect, pixels are drawn multiple times. The lines are drawn separately, without regard to the join style member specified by the graphics context.

DRAW SEGMENTS uses the following members of the graphics context:

- Function
- Plane Mask
- Line Width
- Line Style
- Cap Style
- Subwindow Mode
- Clip X Origin
- Clip Y Origin
- Clip Mask

DRAW SEGMENTS also uses the following mode-dependent members:

- Foreground
- Background
- Tile
- Stipple

Graphics Routines DRAW SEGMENTS

- Ts x origin
- Ts y origin
- Dash offset
- Dash list

For more information about the graphics context data structure and its members, see Section 5.1.

When you want to draw a series of connected lines, use DRAW LINES. When you want to draw just one line, use DRAW LINE.

VAX	С	Description
X\$C_BAD_DRAWABLE	BadDrawable	A value that you specified for a drawable argument does not name a defined window or pixmap.
X\$C_BAD_GC	BadGC	A value that you specified for a graphics context argument does not name a defined graphics context.
X\$C_BAD_MATCH	BadMatch	Possible causes are as follows:
		 In a graphics request, the root and depth of the graphics context do not match those of the drawable. An input-only window is used as a drawable. One argument or pair of arguments has the correct type and range but fails to match in some other way required by the request. An input-only window lacks this attribute.

FILL ARC

Fills in either a pie slice or chord area of an arc in the specified drawable.

VAX FORMAT

X\$FILL_ARC (display, drawable_id, gc_id, x_coord, y_coord, width, height, angle1, angle2)

argument information

Argument	Usage	Data Type	Access	Mechanism
display	identifier	uns longword	read	reference
drawable_id	identifier	uns longword	read	reference
gc_id	identifier	uns longword	read	reference
x_coord	longword	longword	read	reference
y_coord	longword	longword	read	reference
width	longword	uns longword	read	reference
height	longword	uns longword	read	reference
angle1	longword	longword	read	reference
angle2	longword	longword	read	reference

MIT C FORMAT XFillArc

(display, drawable_id, gc_id, x_coord, y_coord, width, height, angle1, angle2)

argument information

ARGUMENTS

display The display information originally returned by OPEN DISPLAY.

drawable_id

The identifier of the window or pixmap (drawable) where the arc is. The drawable identifier can be either a window or pixmap identifier. If the drawable is a window, the identifier was originally returned by CREATE

Graphics Routines FILL ARC

WINDOW or CREATE SIMPLE WINDOW. If the drawable is a pixmap, the identifier was originally returned by CREATE PIXMAP.

gc_id

The identifier of the graphics context associated with the drawable. This identifier was originally returned by DEFAULT GC or CREATE GC.

x_coord

The x-coordinate of the rectangle used to define the arc. This coordinate is relative to the origin of the drawable. The x- and y-coordinates define the upper left corner of the rectangle.

y_coord

The y-coordinate of the rectangle used to define the arc. This coordinate is relative to the origin of the drawable. The x- and y-coordinates define the upper left corner of the rectangle.

width

The width, in pixels, of the rectangle used to define the arc. The width and height are the major and minor axes of the arc.

height

The height, in pixels, of the rectangle used to define the arc. The width and height are the major and minor axes of the arc.

angle1

The angle to specify the start of the arc relative to the three o'clock position from the center. This value is in degrees, scaled by 64 with positive indicating counterclockwise motion and negative indicating clockwise motion.

angle2

The angle to specify the path and extent of the arc relative to the start of the arc. This value is in degrees, scaled by 64 with positive indicating counterclockwise motion and negative indicating clockwise motion.

DESCRIPTION FILL ARC fills the area defined by one arc in the specified drawable.

The pattern used and the area filled in the arc is specified by the fill style and arc mode members of the associated graphics context. The arc mode specifies whether the pie slice or chord area is filled.

For more information about the graphics context data structure and its members, see Section 5.1.

FILL ARC uses the following graphics context members:

- Function
- Plane Mask
- Fill Style
- Arc Mode
- Subwindow Mode
- Clip X Origin

- Clip Y Origin
- Clip Mask

FILL ARC also uses the following mode-dependent members:

- Foreground
- Background
- Tile
- Stipple
- Ts x origin
- Ts y origin

When you want to fill in more than one arc, use FILL ARCS. Using FILL ARCS is more efficient than using FILL ARC repeatedly.

For information about drawing and specifying the dimensions of an arc, see the description of the DRAW ARC routine.

attribute.

X ERRORS			
	VAX	С	Description
	X\$C_BAD_DRAWABLE	BadDrawable	A value that you specified for a drawable argument does not name a defined window or pixmap.
	X\$C_BAD_GC	BadGC	A value that you specified for a graphics context argument does not name a defined graphics context.
	X\$C_BAD_MATCH	BadMatch	Possible causes are as follows:
			 In a graphics request, the root and depth of the graphics context do not match those of the drawable.
			 An input-only window is used as a drawable.
			 One argument or pair of arguments has the correct type and range but fails to match in some other way required by the request.
			An input-only window lacks this

FILL ARCS

Fills in either a pie slice or a chord area of more than one arc in the specified window or pixmap.

VAX FORMAT

X\$FILL_ARCS

(display, drawable_id, gc_id, arcs, num_arcs)

argument information

Argument	Usage	Data Type	Access	Mechanism
display	identifier	uns longword	read	reference
drawable_id	identifier	uns longword	read	reference
gc_id	identifier	uns longword	read	reference
arcs	array	x\$arc	read	reference
num_arcs	longword	longword	read	reference

MIT C FORMAT XFIIIArcs

(display, drawable_id, gc_id, arcs, num_arcs)

argument	
information	XFillArcs(display, drawable_id, gc_id, arcs, num_arcs) Display *display;
	Drawable drawable_id; GC gc id;
	XArc *arcs;
	int num_arcs;

ARGUMENTS display

The display information originally returned by OPEN DISPLAY.

drawable_id

The identifier of the window or pixmap (drawable) where the arcs are. The drawable identifier can be either a window or pixmap identifier. If the drawable is a window, the identifier was originally returned by CREATE WINDOW or CREATE SIMPLE WINDOW. If the drawable is a pixmap, the identifier was originally returned by CREATE PIXMAP.

gc_id

The identifier of the graphics context associated with the drawable. This identifier was originally returned by DEFAULT GC or CREATE GC.

Graphics Routines FILL ARCS

arcs

A pointer to an array of arc data structures, where each element defines one arc to be filled in. The length of the array is specified by **num_arcs**.

num_arcs

The number of arcs to be filled in. This value specifies the length of the array **arcs**.

DESCRIPTION FILL ARCS fills areas defined by arcs in the specified drawable.

The identifier of the graphics context associated with the drawable was originally returned by DEFAULT GC or CREATE GC.

The arcs are filled in according to their order in the array. For any one arc, no pixel is drawn more than once. If filled areas intersect, pixels are drawn multiple times.

The pattern used and the area filled in the arc is specified by the fill style and arc mode members of the associated graphics context. The arc mode specifies whether the pie slice or chord area is filled.

For more information about the graphics context data structure and its members, see Section 5.1.

FILL ARCS uses the following graphics context members:

- Function
- Plane Mask
- Fill Style
- Arc Mode
- Subwindow Mode
- Clip X Origin
- Clip Y Origin
- Clip Mask

FILL ARCS also uses the following mode-dependent members:

- Foreground
- Background
- Tile
- Stipple
- Ts x origin
- Ts y origin

For information about drawing and specifying the dimensions of an arc, see the description of the DRAW ARC routine.

When you want to fill one arc, use FILL ARC.

VAX	С	Description
X\$C_BAD_DRAWABLE	BadDrawable	A value that you specified for a drawable argument does not name a defined window or pixmap.
X\$C_BAD_GC	BadGC	A value that you specified for a graphics context argument does not name a defined graphics context.
X\$C_BAD_MATCH	BadMatch	Possible causes are as follows:
		 In a graphics request, the root and depth of the graphics context do not match those of the drawable. An input-only window is used as a drawable. One argument or pair of arguments has the correct type and range but
		 has the correct type and range but fails to match in some other way required by the request. An input-only window lacks this attribute.

FILL POLYGON

Fills a polygon within a specified drawable.

VAX FORMAT

X\$FILL_POLYGON

(display, drawable_id, gc_id, points, num_points, shape, mode)

argument

information

Argument	Usage	Data Type	Access	Mechanism
display	identifier	uns longword	read	reference
drawable_id	identifier	uns longword	read	reference
gc_id	identifier	uns longword	read	reference
points	array	x\$point	read	reference
num_points	longword	longword	read	reference
shape	longword	longword	read	reference
mode	longword	longword	read	reference

MIT C FORMAT XFillPolygon

(display, drawable_id, gc_id, points, num_points, shape, mode)

argument	<pre>XFillPolygon(display, drawable_id, gc_id, points, num_points,</pre>
information	
	<pre>int hum_points; int shape; int mode;</pre>

ARGUMENTS

display

The display information originally returned by OPEN DISPLAY.

drawable_id

The identifier of the window or pixmap (drawable) where the rectangle will be filled. The drawable identifier can be either a window or pixmap identifier. If the drawable is a window, the identifier was originally returned by CREATE WINDOW or CREATE SIMPLE WINDOW. If the

drawable is a pixmap, the identifier was originally returned by CREATE PIXMAP.

gc_id

The identifier of the graphics context associated with the drawable. This identifier was originally returned by DEFAULT GC or CREATE GC.

points

A pointer to an array of points that define the polygon shape. Each element in the array is a point data structure. Within the point data structure, the x- and y-coordinates of a point are specified. A path is drawn from one point in the array to the next. This path defines the polygon. The length of the array is specified in **num_points**.

num_points

The number of points in the polygon. This defines the length of the array in **points**.

shape

The shape of the polygon. The predefined values for **shape** are as follows:

VAX	С	Description
X\$C_POLYCOMPLEX	Complex	The polygon outline can intersect itself
X\$C_CONVEX	Convex	The polygon is wholly convex
X\$C_NONCONVEX	Nonconvex	The polygon outline does not intersect itself

Other values specified in this argument are not valid.

If the shape of the polygon is known and correctly specified with this argument, server performance can be improved. If the shape is specified incorrectly, the result of the operation will be undefined.

mode

The coordinate mode of the points. The coordinates of the points can be relative to the drawable origin or relative to the previous point. The predefined values for **mode** are as follows:

VAX	C	Description
X\$C_COORD_ MODE_ORIGIN	CoordModeOrigin	The point coordinates of each point are relative to the drawable origin.
X\$C_COORD_ MODE_PREVIOUS	CoordModePrevious	The first point is relative to the drawable origin and each subsequent point is relative to the point preceding it.

Other values specified in this argument are not valid.

DESCRIPTION FILL POLYGON fills in the area of a multi-sided shape in the specified window or pixmap (drawable). The fill pattern is specified by the fill style member in the associated graphics context.

Specify the polygon outline by defining point coordinates in the **points** array. Lines are drawn between the points. If the last point in the list does not coincide with the first point to close the polygon, it is closed by the routine. No pixel is drawn more than once.

The first point in the array is always relative to the origin of the drawable. Subsequent points can be drawn relative to the origin or relative to the previous point. Refer to Figure 6–16 for an illustration of how the mode changes the position of the points.

The polygon is filled according to the fill pattern and fill rule specified in the graphics context.

The **points** array uses a predefined point data structure. This data structure has members for the x- and y-coordinates that define one point.

For information about the point data structure, see Section 6.1.

FILL POLYGON uses these graphics context members:

- Function
- Plane Mask
- Fill Style
- Fill Rule
- Subwindow Mode
- Clip X Origin
- Clip Y Origin
- Clip Mask

FILL POLYGON also uses the following mode-dependent members:

- Foreground
- Background
- Tile
- Stipple
- Ts x origin
- Ts y origin

For more information about the graphics context data structure and its members, see Section 5.1.

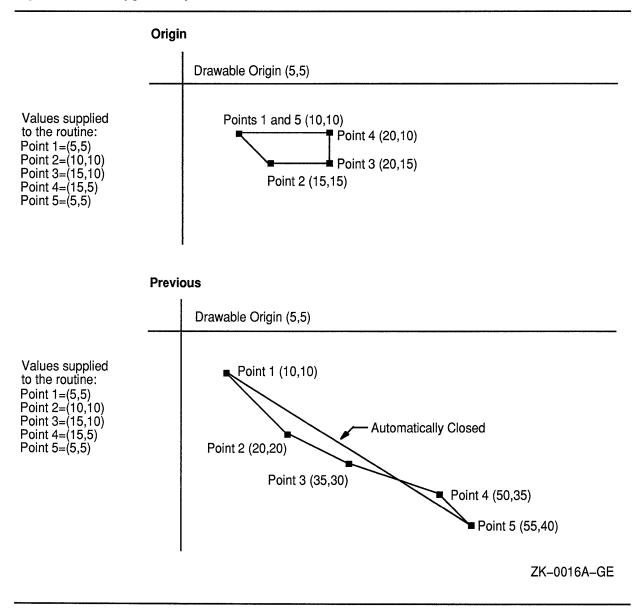


Figure 6–16 Polygon Shapes Drawn in Different Coordinate Modes

VAX	С	Description
X\$C_BAD_DRAWABLE	BadDrawable	A value that you specified for a drawable argument does not name a defined window or pixmap.
X\$C_BAD_GC	BadGC	A value that you specified for a graphics context argument does not name a defined graphics context.
X\$C_BAD_MATCH	BadMatch	Possible causes are as follows:
		 In a graphics request, the root and depth of the graphics context do normatch those of the drawable. An input-only window is used as a drawable. One argument or pair of arguments has the correct type and range but fails to match in some other way required by the request. An input-only window lacks this attribute.
X\$C_BAD_VALUE	BadValue	Some numeric values fall outside the range of values accepted by the request Unless a specific range is specified for an argument, the full range defined by the argument's type is accepted. Any argument defined as a set of alternatives can generate this error.

FILL RECTANGLE

Fills the area defined by a rectangular outline in the specified drawable.

VAX FORMAT

X\$FILL_RECTANGLE

(display, drawable_id, gc_id, x_coord, y_coord, width, height)

argument information

Argument	Usage	Data Type	Access	Mechanism
display	identifier	uns longword	read	reference
drawable_id	identifier	uns longword	read	reference
gc_id	identifier	uns longword	read	reference
x_coord	longword	longword	read	reference
y_coord	longword	longword	read	reference
width	longword	uns longword	read	reference
height	longword	uns longword	read	reference

MIT C FORMAT

XFillRectangle

(display, drawable_id, gc_id, x_coord, y_coord, width, height)

argument information

ARGUMENTS dis

display

The display information originally returned by OPEN DISPLAY.

drawable_id

The identifier of the window or pixmap (drawable) where the rectangle will be filled. The drawable identifier can be either a window or pixmap identifier.

gc_id

The identifier of the graphics context associated with the drawable. This identifier was originally returned by DEFAULT GC or CREATE GC.

Graphics Routines FILL RECTANGLE

x_coord

The x-coordinate of the rectangle. This coordinate is relative to the origin of the drawable. The x- and y-coordinates define the upper left corner of the rectangle.

y_coord

The y-coordinate of the rectangle. This coordinate is relative to the origin of the drawable. The x- and y-coordinates define the upper left corner of the rectangle.

width

The width, in pixels, of the rectangle. The width and height define the size of the rectangular area to be filled.

height

The height, in pixels, of the rectangle. The width and height define the size of the rectangular area to be filled.

DESCRIPTION FILL RECTANGLE fills in a rectangular area in the specified window. The fill pattern used is specified in the fill style graphics context member.

FILL RECTANGLE uses the following members of the graphics context:

- Function
- Plane Mask
- Fill Style
- Subwindow Mode
- Clip X Origin
- Clip Y Origin
- Clip Mask

FILL RECTANGLE also uses the following mode-dependent members:

- Foreground
- Background
- Tile

.

- Stipple
- Ts x origin
- Ts y origin

For more information about the graphics context data structure and its members, see Section 5.1.

When you want to fill more than one rectangular area, use FILL RECTANGLES. Using FILL RECTANGLE repeatedly is less efficient than using FILL RECTANGLES.

For information on drawing a rectangular outline, see the descriptions of the DRAW RECTANGLE and DRAW RECTANGLES routines.

Graphics Routines FILL RECTANGLE

VAX	С	Description
X\$C_BAD_DRAWABLE	BadDrawable	A value that you specified for a drawable argument does not name a defined window or pixmap.
X\$C_BAD_GC	BadGC	A value that you specified for a graphics context argument does not name a defined graphics context.
X\$C_BAD_MATCH	BadMatch	Possible causes are as follows:
		 In a graphics request, the root and depth of the graphics context do not match those of the drawable. An input-only window is used as a drawable. One argument or pair of arguments has the correct type and range but fails to match in some other way required by the request. An input-only window lacks this attribute.

FILL RECTANGLES

Fills the areas defined by rectangular outlines in the specified drawable.

VAX FORMAT X\$FILL_RECTANGLES (display, drawable_id, gc_id, rectangles, num rectangles)

argument

information

Argument	Usage	Data Type	Access	Mechanism
display	identifier	uns longword	read	reference
drawable_id	identifier	uns longword	read	reference
gc_id	identifier	uns longword	read	reference
rectangles	array	x\$rectangle	read	reference
num_rectangles	longword	longword	read	reference

MIT C FORMAT XFillRectangles (display, drawable_id, gc_id, rectangles, num_rectangles)

argument	
information	XFillRectangles(display, drawable_id, gc_id, rectangles,
	num_rectangles)
	Display *display;
	Drawable drawable id;
	GC gc id;
	XRectangle *rectangles;
	int num_rectangles;

ARGUMENTS

display

The display information originally returned by OPEN DISPLAY.

drawable_id

The identifier of the window or pixmap (drawable) where the rectangle will be filled. The drawable identifier can be either a window or pixmap identifier.

gc_id

The identifier of the graphics context associated with the drawable. This identifier was originally returned by DEFAULT GC or CREATE GC.

Graphics Routines FILL RECTANGLES

rectangles

A pointer to an array of rectangles, where each element defines a rectangular area to be filled. Each element is a rectangle data structure. The x- and y-coordinates define the upper left corner of the rectangle and are relative to the origin of the drawable. The rectangular area within each data structure is defined by the width and height. The length of the array is defined by **num_rectangles**.

For information about the rectangle data structure, see Section 6.3.

num rectangles

The number of rectangular areas to be filled. This value specifies the length of the array in **rectangles**.

DESCRIPTION FILL RECTANGLES fills in rectangular areas in the specified window or pixmap (drawable). The area filled is within the outline defined by the rectangle. The fill pattern is specified by the fill style member in the associated graphics context.

The rectangles are filled in the order listed in the array **rectangles**. For any given rectangle, no pixel is drawn more than once. If rectangles intersect, the pixel is drawn multiple times.

For information about the rectangle data structure, see Section 6.3.

The x- and y-coordinates (in the x_coord and y_coord members) specify the position. The values you specify are relative to the origin of the drawable. The point defined by the coordinates is the upper left corner of the rectangle. The width and height (in the **width** and **height** members) specify the size.

FILL RECTANGLES uses the following members of the graphics context:

- Function
- Plane Mask
- Fill Style
- Subwindow Mode
- Clip X Origin
- Clip Y Origin
- Clip Mask

FILL RECTANGLES also uses the following mode-dependent members:

- Foreground
- Background
- Tile
- Stipple
- Ts x origin
- Ts y origin

Graphics Routines FILL RECTANGLES

For information about the graphics context data structure and its members, see the Section 5.1.

When you want to fill one rectangular area, use FILL RECTANGLE.

For information on drawing a rectangular outline, see the descriptions of the DRAW RECTANGLE and DRAW RECTANGLES routines.

value that you specified for a drawable gument does not name a defined indow or pixmap. value that you specified for a graphics ontext argument does not name a efined graphics context. ossible causes are as follows: In a graphics request, the root and
ontext argument does not name a efined graphics context. ossible causes are as follows: In a graphics request, the root and
In a graphics request, the root and
• • • •
depth of the graphics context do not match those of the drawable.
An input-only window is used as a drawable.
One argument or pair of arguments has the correct type and range but fails to match in some other way required by the request. An input-only window lacks this

GET IMAGE

Returns the contents of a rectangle to the specified image structure.

VAX FORMAT

status_return = X\$GET_IMAGE (display, drawable_id, x_coord, y_coord, width, height, plane_mask, image_format, ximage_return)

argument information

Argument	Usage	Data Type	Access	Mechanism
status_return	longword	longword	write	value
display	identifier	uns longword	read	reference
drawable_id	identifier	uns longword	read	reference
x_coord	longword	longword	read	reference
y_coord	longword	longword	read	reference
width	longword	uns longword	read	reference
height	longword	uns longword	read	reference
plane_mask	mask_longword	uns longword	read	reference
image_format	longword	longword	read	reference
ximage_return	record	x\$image	write	reference

MIT C FORMAT

ximage_return=XGetImage

(display, drawable_id, x_coord, y_coord, width, height, plane_mask, image_format)

argument	
information	XImage *XGetImage(display, drawable_id, x_coord, y_coord, width,
	height, plane_mask, image_format)
	Display *display;
	Drawable drawable_id;
	<pre>int x_coord, y_coord;</pre>
	unsigned int width, height;
	long plane_mask;
	<pre>int image_format;</pre>

RETURNS

status_return (VAX only)

Specifies whether or not the routine completed successfully.

ximage_return (MIT C only)

A pointer to an image data structure containing the data requested.

ARGUMENTS

display

The display information originally returned by OPEN DISPLAY.

drawable id

The identifier of the window or pixmap (drawable) where the image data will be returned.

x coord

The x-coordinate of the rectangle to retrieve image data from. This coordinate is relative to the origin of the drawable. The x- and y-coordinates define the upper left corner of the rectangle.

y_coord The y-coordinate of the rectangle to retrieve image data from. This coordinate is relative to the origin of the drawable. The x- and y-coordinates define the upper left corner of the rectangle.

width

The width, in pixels, of the rectangle.

height

The height, in pixels, of the rectangle.

plane mask

A bit mask specifying the planes to be retrieved.

image format

The format of the image. The predefined values for **format** are as follows:

VAX	С	Descriptiopn	
X\$C_XY_BITMAP	XYBitmap	XY bitmap format	
X\$C_XY_PIXMAP	XYPixmap	XY pixmap format	
X\$C_Z_PIXMAP	ZPixmap	Z pixmap format	

Other values specified in this argument are not valid.

ximage_return (VAX only)

The returned image data structure containing the requested data.

DESCRIPTION GET IMAGE returns an image data structure that contains the data for the rectangular image requested. If the drawable is a window, the identifier was originally returned by CREATE SIMPLE WINDOW or CREATE WINDOW. If the drawable is a pixmap, the identifier was originally returned by CREATE PIXMAP.

> If the value of **format** is XY bitmap or XY pixmap, only the bit planes specified in **plane_mask** are returned. If the value of **format** is Z pixmap, all bits in all planes not specified in **plane_mask** are set to zero.

Graphics Routines GET IMAGE

GET IMAGE returns the depth of the image to the depth member of the image data structure. The depth is defined by the depth of the drawable when the drawable was created, except when getting a subset of the planes in XY Pixmap format, where the depth is given by the number of bits set to 1 in **plane_mask**.

If the drawable is a window, the window must be mapped. The rectangular area would be contained within the window, including its borders, if the window were fully visible. In addition, the rectangular area must be fully contained within pixmaps. The returned image will include any visible portions of subwindows or overlapping windows contained in the rectangle.

VAX	С	Description	
X\$C_BAD_DRAWABLE	BadDrawable	A value that you specified for a drawable argument does not name a defined window or pixmap.	
X\$C_BAD_MATCH	BadMatch	Possible causes are as follows:	
		 In a graphics request, the root and depth of the graphics context do not match those of the drawable. An input-only window is used as a drawable. One argument or pair of arguments has the correct type and range but fails to match in some other way required by the request. An input-only window lacks this attribute. 	
X\$C_BAD_VALUE	BadValue	Some numeric values fall outside the range of values accepted by the request. Unless a specific range is specified for an argument, the full range defined by the argument's type is accepted. Any argument defined as a set of alternatives can generate this error.	

GET PIXEL

Obtains the value of one pixel stored in an image.

VAX FORMAT	<pre>pixel_value_return=X\$GET_PIXEL (ximage, x_coord, y_coord)</pre>				
argument information	Argumont	lloogo	Doto Turo		Mechanism
	Argument	Usage	Data Type	write	reference
	pixel_value_return ximage	longword record	uns longword x\$image	read	reference
	x coord	longword	longword	read	reference
	y_coord	longword	longword	read	reference
MIT C FORMAT	pixel_value_re (ximage, x_d				
argument information	unsigned long XGe XImage *xin int x_coorc int y_coorc	nage; 1;	ge, x_coord, y_	coord)	

RETURNS *pixel_value_return* The value of the pixel, as stored in the image. The pixel value is returned in normalized format (in other words, the least significant byte of the longword is the least significant byte of the pixel).

ARGUMENTS xin

ximage

The image data structure containing the pixel.

For information about the image data structure, see Section 6.5.

x_coord

The x-coordinate of the pixel within the pixmap of the image. This coordinate is relative to the origin of the image. The x- and y-coordinates define the location of the pixel to obtain the value for.

y_coord

The y-coordinate of the pixel within the pixmap of the image. This coordinate is relative to the origin of the image. The x- and y-coordinates define the location of the pixel to obtain the value for.

DESCRIPTION	GET PIXEL returns a pixel value (index in a pixmap) for the specified pixel. The specified pixel is contained with the pixmap that stores the
	image. The image data structure specified in ximage specifies the exact pixmap.

GET SUBIMAGE

Returns the contents of a rectangle to a location within a specified preexisting image structure.

VAX FORMAT status_return = X\$GET_SUB_IMAGE

(display, drawable_id, x_coord, y_coord, width, height, plane_mask, image_format, dst_ximage_return, dst_x_coord, dst_y_coord)

argument information

Argument	Usage	Data Type	Access	Mechanism
status_return	longword	longword	write	value
display	identifier	uns longword	read	reference
drawable_id	identifier	uns longword	read	reference
x_coord	longword	longword	read	reference
y_coord	longword	longword	read	reference
width	longword	uns longword	read	reference
height	longword	uns longword	read	reference
plane_mask	mask_longword	uns longword	read	reference
image_format	longword	longword	read	reference
dst_ximage_ return	record	x\$image	write	reference
dst_x_coord	longword	longword	read	reference
dst_y_coord	longword	longword	read	reference

MIT C FORMAT *ximage_return=***XGetSubImage**

(display, drawable_id, x_coord, y_coord, width, height, plane_mask, image_format, dst_ximage_return, dst_x_coord, dst_y_coord)

Graphics Routines GET SUBIMAGE

argument information XImage *XGetSubImage(display, drawable_id, x_coord, y_coord, width, height, plane_mask, image_format, dst_ximage_return, dst_x_coord, dst_y_coord) Display *display; Drawable drawable_id; int x_coord, y_coord; unsigned int width, height; long plane_mask; int image_format; XImage dst_ximage_return; int dst_x_coord, dst_y_coord;

RETURNS *status_return (VAX only)*

Return value that specifies whether the routine completed successfully.

ximage_return (MIT C only)

A pointer to a preexisting source image data structure containing the data requested.

ARGUMENTS display

The display information originally returned by OPEN DISPLAY.

drawable_id

The identifier of the window or pixmap (drawable) where the image data will be returned.

x_coord

The x-coordinate of the rectangle to retrieve image data from. This coordinate is relative to the origin of the drawable. The x- and y-coordinates define the upper left corner of the rectangle.

y_coord

The y-coordinate of the rectangle to retrieve image data from. This coordinate is relative to the origin of the drawable. The x- and y-coordinates define the upper left corner of the rectangle.

width

The width, in pixels, of the rectangle.

height

The height, in pixels, of the rectangle.

plane_mask

A bit mask specifying the planes to be retrieved.

image_format

The format of the image. The predefined values for format are as follows:

VAX	С	Descriptiopn	
X\$C_XY_BITMAP	XYBitmap	XY bitmap format	
X\$C_XY_PIXMAP	XYPixmap	XY pixmap format	
X\$C_Z_PIXMAP	ZPixmap	Z pixmap format	

Other values specified in this argument are not valid.

dst_ximage_return

The returned destination image data structure.

dst_x_coord

The x-coordinate of the destination rectangle. This coordinate is relative to the origin of the drawable. The destination x- and y-coordinates define the upper left corner of the destination rectangle and determine where the subimage will be placed within the destination image.

dst_y_coord

The y-coordinate of the destination rectangle. This coordinate is relative to the origin of the drawable. The destination x- and y-coordinates define the upper left corner of the destination rectangle and determine where the subimage will be placed within the destination image.

DESCRIPTION GET SUBIMAGE returns the contents of a rectangle to a location within a specified preexisting image structure. If the drawable is a window, the identifier was originally returned by CREATE SIMPLE WINDOW or CREATE WINDOW. If the drawable is a pixmap, the identifier was originally returned by CREATE PIXMAP.

If the value of **image_format** is XY bitmap or XY pixmap, only the bit planes specified in **plane_mask** are returned. If the value of **image_format** is Z pixmap, all bits in all planes not specified in **plane_mask** are set to zero.

GET SUB IMAGE does not update any fields in the destination image data structure. The depth of the destination image structure must be the same as the depth of the drawable. If the specified subimage does not fit at the specified location on the destination image, the right and bottom edges are clipped.

If the drawable is a window, the window must be mapped. The rectangular area would be contained within the window, including its borders, if the window were fully visible. In addition, the rectangular area must be fully contained within pixmaps. The returned image includes any visible portions of subwindows or overlapping windows contained in the rectangle.

VAX	С	Description
X\$C_BAD_DRAWABLE	BadDrawable	A value that you specified for a drawable argument does not name a defined window or pixmap.
X\$C_BAD_GC	BadGC	A value that you specified for a graphics context argument does not name a defined graphics context.
X\$C_BAD_MATCH	BadMatch	Possible causes are:
		 In a graphics request, the root and depth of the graphics context does not match that of the drawable. An input-only window is used as a drawable. One argument or pair of arguments has the correct type and range but fails to match in some other way required by the request. An input-only window lacks this attribute.
X\$C_BAD_VALUE	BadValue	Some numeric values fall outside the range of values accepted by the request. Unless a specific range is specified for an argument, the full range defined by the argument's type is accepted. Any argument defined as a set of alternatives can generate this error.

PUT IMAGE

Combines the image in memory with the image in a specified rectangle on the specified drawable.

VAX FORMAT X\$PUT_IMAGE (display, drawable_id, gc_id, ximage, src_x_coord,

src_y_coord, dst_x_coord, dst_y_coord, width, height)

argument information

Argument	Usage	Data Type	Access	Mechanism
display	identifier	uns longword	read	reference
drawable_id	identifier	uns longword	read	reference
gc_id	identifier	uns longword	read	reference
ximage	record	x\$image	read	reference
src_x_coord	longword	longword	read	reference
src_y_coord	longword	longword	read	reference
dst_x_coord	longword	longword	read	reference
dst_y_coord	longword	longword	read	reference
width	longword	longword	read	reference
height	longword	longword	read	reference

MIT C FORMAT XPutImage

(display, drawable_id, gc_id, ximage, src_x_coord, src_y_coord, dst_x_coord, dst_y_coord, width, height)

argument information

ARGUMENTS

display

The display information originally returned by OPEN DISPLAY.

Graphics Routines PUT IMAGE

drawable_id

The identifier of the window or pixmap (drawable) containing the image data. If the drawable is a window, the identifier was originally returned by CREATE SIMPLE WINDOW or CREATE WINDOW. If the drawable is a pixmap, the identifier was originally returned by CREATE PIXMAP.

gc_id

The identifier of the graphics context associated with the drawable. This identifier was originally returned by DEFAULT GC or CREATE GC.

ximage

The image to be combined with the rectangle.

src_x_coord

The x-coordinate specifying the offset from the left edge of the image in memory, specified by the image data structure. The source x- and y-coordinates specify the beginning point of the image in memory that will be combined with the image in the drawable.

src_y_coord

The y-coordinate specifying the offset from the top edge of the image in memory, specified by the image data structure. The source x- and y-coordinates specify the beginning point of the image in memory that will be combined with the image in the drawable.

dst_x_coord

The x-coordinate of the rectangle defining the image in the drawable. This coordinate is relative to the origin of the drawable. The destination x- and y-coordinates define the upper left corner in the drawable that will be combined with the image in memory.

dst_y_coord

The y-coordinate of the rectangle defining the image in the drawable. This coordinate is relative to the origin of the drawable. The destination x- and y-coordinates define the upper left corner in the drawable that will be combined with the image in memory.

width

The width of the rectangular area defining the image in memory to be combined with the image in the drawable.

height

The height of the rectangular area defining the image in memory to be combined with the image in the drawable.

DESCRIPTION PUT IMAGE combines an image in memory with an image in a drawable.

Define the portion of the image in memory that you want to combine. That subimage is combined with the image that is currently displayed in the drawable at the position specified by dst_x_coord and dst_y_coord . If XY bitmap format is used, then the depth must be one. For XY pixmap and Z pixmap, the depth must match the depth of the drawable. For XY pixmap, the image must be sent in XY format. For Z pixmap, the image must be sent in the Z format defined for the given depth. PUT IMAGE uses the following graphics context members:

- Function
- Plane Mask
- Subwindow Mode
- Clip X Origin
- Clip Y Origin
- Clip Mask

For XY bitmap images only, PUT IMAGE also uses the foreground and background mode-dependent graphics context members. The foreground value is used for all one bits in the image and the background value is used for all zero bits in the image.

VAX	С	Description
X\$C_BAD_DRAWABLE	BadDrawable	A value that you specified for a drawable argument does not name a defined window or pixmap.
X\$C_BAD_GC	BadGC	A value that you specified for a graphics context argument does not name a defined graphics context.
X\$C_BAD_MATCH	BadMatch	Possible causes are as follows:
		 In a graphics request, the root and depth of the graphics context do not match those of the drawable. An input-only window is used as a drawable. One argument or pair of arguments has the correct type and range but fails to match in some other way required by the request. An input-only window lacks this attribute.
X\$C_BAD_VALUE	BadValue	Some numeric values fall outside the range of values accepted by the request. Unless a specific range is specified for an argument, the full range defined by the argument's type is accepted. Any argument defined as a set of alternatives can generate this error.

PUT PIXEL	<u></u>			<u></u>			
	Changes one	e pixel value with	in the pixmap cont	taining an im	age.		
VAX FORMAT		X\$PUT_PIXEL (ximage, x_coord, y_coord, pixel)					
argument							
information	Argument	Usage	Data Type	Access	Mechanism		
	ximage x_coord y_coord	record longword longword	x\$image longword longword	read read read	reference reference reference		
	pixel	longword	uns longword	read	reference		
argument information	<pre>(ximage, x_coord, y_coord, pixel) int XPutPixel(ximage, x_coord, y_coord, pixel) XImage *ximage; int x_coord; int y_coord; unsigned long pixel;</pre>						
ARGUMENTS	ximage The image data structure containing the pixel to be changed.						
	For information about the image data structure, see Section 6.5.						
	x_coord The x-coordinate of the pixel within the pixmap of the image. This coordinate is relative to the origin of the image. The x- and y-coordinate define the location of the pixel to be changed.						
	y_coord The y-coordinate of the pixel within the pixmap of the image. This coordinate is relative to the origin of the image. The x- and y-coordinates define the location of the pixel to be changed.						
	pixel The new value of the pixel. The pixel value must be in normalized format (in other words, the least significant byte of the longword is the least significant byte of the pixel).						

DESCRIPTION PUT PIXEL changes the value of one pixel within a pixmap containing an image. The pixmap is specified with the image data structure. You specify the new pixel value in **pixel**.

SUBIMAGE	Sannya va va va sa					
	Creates a new imag	ge from an exi	sting image.			
VAX FORMAT	X\$SUB_IMAGE (ximage, x_coord, y_coord, width, height, sub_image_return)					
argument information	Argument	Usage	Data Type	Access	Mechanism	

	ximage	record	x\$image	read	reference	
	x_coord	longword	longword	read	reference	
	y_coord	longword	longword	read	reference	
	width	longword	uns longword	read	reference	
	height sub_image_return	longword record	uns longword x\$image	read write	reference reference	
MIT C FORMAT argument information	XImage *XSubImag	coord, y_c	oord, width, i		height)	
RETURNS	XImage *xi int x_coor int y_coor int width; int height	d; d; ;				
	sub_image_return (C only) A pointer to the image data structure created for the new sub image.					
ARGUMENTS	ximage A pointer to the in create the new ima		acture that refere	ences the e	xisting image	
	X_coord The x-coordinate of the existing image. This coordinate is relative to origin of the image. The x- and y-coordinates define the point within the existing image where copying will start.					

Graphics Routines SUBIMAGE

y_coord

The y-coordinate of the existing image. This coordinate is relative to origin of the image. The x- and y-coordinates define the point within the existing image where copying will start.

width

The width, in pixels, of the new subimage. The width and height determine the area of the new subimage.

height

The height, in pixels, of the new subimage. The width and height determine the area of the new subimage.

sub_image_return (VAX only)

A pointer to the image data structure created for the new subimage.

DESCRIPTION SUBIMAGE copies a portion of an existing image to create a new image. In the MIT C binding, it also allocates memory sufficient for a new image data structure that references the subimage; the pointer to the subimage's data structure is returned.

SUBIMAGE creates the new image by repeating GET PIXEL and PUT PIXEL calls. Therefore, this operation might be slow.

7 Text Routines

Use the text routines to perform the following tasks:

- Computing string sizes
- Returning the logical extents of strings
- Drawing text

For concepts related to text routines and information on how to use text routines, see the VMS DECwindows Xlib Programming Volume.

The routines described in this chapter are listed in Table 7–1.

Table	7-1	Text	Routines

Routine Name	Description
DRAW IMAGE STRING	Draws a string of 8-bit character image text to the screen.
DRAW IMAGE STRING 16	Draws a string of 16-bit character image text to the screen.
DRAW STRING	Draws a text string (8-bit characters) to the screen in a single font.
DRAW STRING 16	Draws a text string (16-bit characters) to the screen in a single font.
DRAW TEXT	Draws text (8-bit characters) to the screen in various fonts.
DRAW TEXT 16	Draws text (16-bit characters) to the screen in various fonts.
QUERY TEXT EXTENTS	Returns the logical extents of an 8-bit character string by querying the server.
QUERY TEXT EXTENTS 16	Returns logical extents of an 16-bit character string by querying the server.
TEXT EXTENTS	Returns logical extents of an 8-bit character string.
TEXT EXTENTS 16	Returns logical extents of an 16-bit character string.
TEXT WIDTH	Returns the length of a string composed of 8-bit characters, given the string and the font in which the string is to be written.
TEXT WIDTH 16	Returns the length of a string composed of 16-bit characters, given the string and the font in which the string is to be written.

Text Routines

7.1 Drawing Text

7.1 Drawing Text

DRAW TEXT and DRAW TEXT 16 output arrays of text defined in text item structures. Each binding includes a text item structure for 8-bit strings and a text item structure for 16-bit strings. The following sections describe these structures for each binding.

7.1.1 Text Item 8-Bit Data Structure

The data structure for the VAX binding is shown in Figure 7–1, and information about members in the data structure is described in Table 7–2.

Figure 7–1 Text Item Data Structure (VAX Binding)

x\$a_text_chars	0
x\$I_text_n_chars	4
x\$l_text_delta	8
x\$l_text_font	12

Table 7–2	Members of the Text Item Data Structure (VAX Binding)
-----------	---

Member Name	Contents
X\$A_TEXT_CHARS	Address of a string of characters.
X\$L_TEXT_N_CHARS	Number of characters in the string.
X\$L_TEXT_DELTA	Spacing before the start of the string. Spacing is always added to the string origin and is not dependent on the font used.
X\$L_TEXT_FONT	Identifier of the font used to print the string. If the value of this member is x\$c_none, the server uses the current font in the GC data structure. If the member has a value other than x\$c_none, the specified font is stored in the GC data structure.

The data structure for the MIT C binding is shown in Figure 7–2, and information about members in the data structure is described in Table 7–3.

Figure 7–2	Text Item	Data	Structure	(MIT	С	Binding)
------------	-----------	------	-----------	------	---	------------------

```
typedef struct {
    char *chars;
    int nchars;
    int delta;
    Font font;
} XTextItem;
```

Table 7–3 Members of the Text Item Data Structure (MIT C Binding)

Member Name	Contents		
chars	The address of a string of characters.		
nchars	Number of characters in the string.		
delta	Spacing before the start of the string. Spacing is always addec the string origin and is not dependent on the font used.		
font	Identifier of the font used to print the string. If the value of this member is None, the server uses the current font in the GC data structure. If the member has a value other than None, the specified font is stored in the GC data structure.		

7.1.2 Text Item 16-Bit Data Structure

The data structure for the VAX binding is shown in Figure 7–3, and information about members in the data structure is described in Table 7–4.

Figure 7–3 Text Item 16 Data Structure (VAX Binding)

x\$a_tx16_chars	0
x\$l_tx16_n_chars	4
x\$l_tx16_delta	8
x\$I_tx16_font	12

Table 7-4 Members of the Text Item 16 Data Structure (VAX Binding)

Member Name	Contents
X\$A_TX16_CHARS	Address of a string of characters stored in a char 2b data structure.

(continued on next page)

Text Routines

7.1 Drawing Text

Binding)			
Member Name	Contents		
X\$L_TX16_N_CHARS	Number of characters in the string.		
X\$L_TX16_DELTA	Spacing before the start of the string. Spacing is always added to the string origin and is not dependent on the font used.		
X\$L_TX16_FONT	Identifier of the font used to print the string. If the value of this member is x c_none, the server uses the current font in the GC data structure. If the member has a value other than x\$c_none, the specified font is stored in the GC data structure.		

Table 7–4 (Cont.)	Members of the Text Item 16 Data Structure (VAX
	Binding)

The data structure for the MIT C binding is shown in Figure 7-4, and information about members in the data structure is described in Table 7–5.

Figure 7–4 Text Item 16 Data Structure (MIT C Binding)

```
typedef struct {
        XChar2b *chars;
        int nchars;
        int delta;
        Font font;
XTextItem16;
```

Table 7–5	Members of the	Text Item 16	6 Data Structure	(MIT C Binding)

Member Name	Contents			
chars	The address of a string of characters stored in a char 2b data structure. For a description of the char 2b data structure, see the description immediately following this table.			
nchars	Number of characters in the string.			
delta	Spacing before the start of the string. Spacing is always added the string origin and is not dependent on the font used.			
font	Identifier of the font used to print the string. If the value of this member is None, the server uses the current font in the GC data structure. If the member has a value other than None, the specified font is stored in the GC data structure.			

7.2 **Text Routines**

The following pages describe the Xlib text routines.

DRAW IMAGE STRING

Draws a string of 8-bit character image text to the screen.

VAX FORMAT

X\$DRAW_IMAGE_STRING

(display, drawable id, gc id, x coord, y coord, string)

argument information

Argument	Usage	Data Type	Access	Mechanism
display	identifier	uns longword	read	reference
drawable_id	identifier	uns longword	read	reference
gc_id	identifier	uns longword	read	reference
x_coord	longword	longword	read	reference
y_coord	longword	longword	read	reference
string	char_string	character string	read	descriptor

MIT C FORMAT **XDrawImageString**

(display, drawable_id, gc_id, x_coord, y_coord, string, length)

argument	
information	XDrawImageString(display, drawable id, gc_id, x coord,
mormation	y coord, string, length)
	Display *display;
	Drawable drawable id;
	GC gc id;
	int x coord, y coord;
	char *string;
	int length;

ARGUMENTS

display

The display information originally returned by OPEN DISPLAY.

drawable id

The identifier of the window or pixmap (drawable) in which you want to write the text. This identifier is returned when you create the drawable.

gc_id The identifier of the graphics context to be used for writing the text. This identifier is returned when you create a graphics context using the CREATE GC routine.

For image text to be visible, the foreground and background values in the graphics context must be different. Otherwise, you get a filled rectangle which may or may not show up, depending on the current window background color. This is not true, however, if the text string extends outside the background rectangle on the left or right.

x_coord

The x-coordinate of the starting point of the text baseline. Coordinates are specified in pixels relative to the origin of the drawable.

y_coord

The y-coordinate of the starting point of the text baseline. Coordinates are specified in pixels relative to the origin of the drawable.

string

The text string to be written to the screen.

VAX only

The string argument is the address of a descriptor that points to a string.

length (MIT C only)

The length of the string. A null character can be a valid representation, so null termination cannot be used to determine the length of the string.

DESCRIPTION

DRAW IMAGE STRING draws a string of 8-bit character image text to the screen. Image text is drawn by painting *both* the foreground and background pixels of each character, using a single font.

First, a destination rectangle is drawn using the specified background color defined in graphics context. The upper left corner of the rectangle is point (x, y), defined as follows:

- x = The x-coordinate of the baseline starting point.
- y = The y-coordinate of the baseline starting point minus the font ascent. (Font ascent is measured from top to bottom.)

The width of the destination rectangle is the overall width of all characters in the string (the sum of all the widths).

The height of the rectangle is the sum of the font ascent and the font descent.

Leftbearing, rightbearing, font ascent, and font descent values are returned by QUERY TEXT EXTENTS.

After the destination rectangle is drawn, text is drawn using the specified foreground color.

DRAW IMAGE STRING uses the following graphics context members:

- Plane mask
- Foreground
- Background
- Font

Text Routines DRAW IMAGE STRING

- Subwindow mode
- Clip x origin
- Clip y origin
- Clip mask

For more information about graphics context members, see Chapter 5.

This routine disregards any function or fill style specified in the graphics context. DRAW IMAGE STRING always uses GXcopy as the function and solid as the fill style.

VAX	С	Description
X\$C_BAD_DRAWABLE	BadDrawable	A value that you specified for a drawable argument does not name a defined window or pixmap.
X\$C_BAD_GC	BadGC	A value that you specified for a graphics context argument does not name a defined graphics context.
X\$C_BAD_MATCH	BadMatch	Possible causes are:
		 In a graphics request, the root and depth of the graphics context does not match that of the drawable. An input-only window is used as a drawable.
		 One argument or pair of arguments has the correct type and range but fails to match in some other way required by the request.
		An input-only window lacks this attribute.

DRAW IMAGE STRING 16

Draws a string of 16-bit character image text to the screen.

VAX FORMAT

X\$DRAW_IMAGE_STRING_16

(display, drawable_id, gc_id, x_coord, y_coord, string16, length)

argument information

Argument	Usage	Data Type	Access	Mechanism
display	identifier	uns longword	read	reference
drawable_id	identifier	uns longword	read	reference
gc_id	identifier	uns longword	read	reference
x_coord	longword	longword	read	reference
y_coord	longword	longword	read	reference
string16	array	word	read	reference
length	word	uns word	read	reference

MIT C FORMAT XDrawImageString16

(display, drawable_id, gc_id, x_coord, y_coord, string16, length)

argument information XDrawImageString16(display, drawable_id, gc_id, x_coord, y_coord, string16, length) Display *display; Drawable drawable_id; GC gc_id; int x_coord, y_coord;

XChar2b *string16; int length;

ARGUMENTS display

The display information originally returned by OPEN DISPLAY.

drawable_id

The identifier of the window or pixmap (drawable) in which you want to write the text. This identifier is returned when you create the drawable.

Text Routines DRAW IMAGE STRING 16

gc_id

The identifier of the graphics context to be used for writing the text. This identifier is returned when you create a graphics context using the CREATE GC routine.

For image text to be visible, the foreground and background values in the graphics context must be different. Otherwise, you get a filled rectangle which may or may not show up, depending on the current window background color. This is not true, however, if the text string extends outside the background rectangle on the left or right.

x_coord

The x-coordinate of the starting point of the text baseline. Coordinates are specified in pixels relative to the origin of the drawable.

y_coord

The y-coordinate of the starting point of the text baseline. Coordinates are specified in pixels relative to the origin of the drawable.

string16

The text string to be written to the screen.

length

The length of the string. A null character may be a valid representation, so null termination cannot be used to determine the length of the string.

DESCRIPTION DRAW IMAGE STRING 16 draws a string of 16-bit character image text to the screen. Image text is drawn by painting *both* the foreground and background pixels of each character, using a single font.

First, a destination rectangle is drawn using the specified background color defined in graphics context. The upper left corner of the rectangle is point (x,y), defined as follows:

- x = The x-coordinate of the baseline starting point.
- y = The y-coordinate of the baseline starting point minus the font ascent. (Font ascent is measured from top to bottom.)

The width of the destination rectangle is the overall width of all characters in the string.

The height of the rectangle is the sum of the font ascent and the font descent.

Leftbearing, rightbearing, font ascent, and font descent values are returned by QUERY TEXT EXTENTS 16.

After the destination rectangle is drawn, text is drawn using the specified foreground color.

DRAW IMAGE STRING 16 uses the following graphics context members:

- Plane mask
- Foreground
- Background

Text Routines DRAW IMAGE STRING 16

- Font
- Subwindow mode
- Clip x origin
- Clip y origin
- Clip mask

For more information about graphics context members, see Chapter 5.

This routine disregards any function or fill style specified in the graphics context. DRAW IMAGE STRING always uses GXcopy as the function and solid as the fill style.

VAX	С	Description	
X\$C_BAD_DRAWABLE	BadDrawable	A value that you specified for a drawable argument does not name a defined window or pixmap.	
X\$C_BAD_GC	BadGC	A value that you specified for a graphic context argument does not name a defined graphics context.	
X\$C_BAD_MATCH	BadMatch	Possible causes are:	
		 In a graphics request, the root and depth of the graphics context does not match that of the drawable. An input-only window is used as a drawable. One argument or pair of arguments has the correct type and range but fails to match in some other way required by the request. An input-only window lacks this attribute. 	

DRAW STRING

Draws a text string (8-bit characters) to the screen in a single font, drawing only foreground pixels.

VAX FORMAT X\$DRAW STRING

(display, drawable_id, gc_id, x_coord, y_coord, string)

argument

information

Argument	Usage	Data Type	Access	Mechanism
display	identifier	uns longword	read	reference
drawable_id	identifier	uns longword	read	reference
gc_id	identifier	uns longword	read	reference
x_coord	longword	longword	read	reference
y_coord	longword	longword	read	reference
string	char_string	character string	read	descriptor

MIT C FORMAT	XDrawString (display, drawable_id, gc_id, x_coord, y_coord, string, length)
argument	

argument	
information	XDrawString(display, drawable_id, gc_id, x_coord, y_coord, string, length)
	Display *display;
	Drawable drawable id;
	GC qc id;
	int x coord, y coord;
	char *string;
	int length;
	-

ARGUMENTS

display

The display information originally returned by OPEN DISPLAY.

drawable id

The identifier of the drawable in which you want to write the text. The drawable can be either a window or a pixmap. This identifier is returned when you create the drawable.

gc_id The identifier of the graphics context to be used for writing the text. This identifier is returned when you create a graphics context using the **CREATE GC routine.**

Text Routines DRAW STRING

x_coord

The x-coordinate of the starting point of the text baseline. Coordinates are specified in pixels relative to the origin of the drawable.

y_coord

The y-coordinate of the starting point of the text baseline. Coordinates are specified in pixels relative to the origin of the drawable.

string

A null-terminated string to be written to the screen.

length (MIT C only)

The length of the string specified.

Because a null character can be a valid representation, null termination cannot be used to determine the length of the string.

DESCRIPTION DRAW STRING writes 8-bit character text to the screen using the font specified in the graphics context, drawing only foreground pixels.

DRAW STRING uses the following graphics context members to control the appearance of the text on the screen:

- Function
- Plane mask
- Fill style
- Font
- Subwindow mode
- Clip x origin
- Clip y origin
- Clip mask

Each character image defined by the font member of graphics context is treated as an additional mask for a fill operation on the drawable.

DRAW STRING also uses the following graphics context mode-dependent members:

- Foreground
- Background
- Tile
- Stipple
- Ts x origin
- Ts y origin

For more information on graphics context, see the Chapter 5.

VAX	С	Description	
X\$C_BAD_DRAWABLE	BadDrawable	A value that you specified for a drawat argument does not name a defined window or pixmap.	
X\$C_BAD_FONT	BadFont	A value that you specified for a font argument does not name a defined font (or, in some cases, graphics context).	
X\$C_BAD_GC	BadGC	A value that you specified for a graphic context argument does not name a defined graphics context.	
X\$C_BAD_MATCH	BadMatch	Possible causes are:	
		 In a graphics request, the root and depth of the graphics context does not match that of the drawable. An input-only window is used as a drawable. One argument or pair of arguments has the correct type and range but fails to match in some other way required by the request. An input-only window lacks this attribute. 	

DRAW STRING 16

Draws a text string (16-bit characters) to the screen in a single font, using only foreground pixels.

VAX FORMAT

X\$DRAW_STRING_16

(display, drawable_id, gc_id, x_coord, y_coord, string16, length)

argument information

Argument	Usage	Data Type	Access	Mechanism
display	identifier	uns longword	read	reference
drawable_id	identifier	uns longword	read	reference
gc_id	identifier	uns longword	read	reference
x_coord	longword	longword	read	reference
y_coord	longword	longword	read	reference
string16	array	word	read	reference
length	word	word	read	reference

MIT C FORMAT XDrawString16

(display, drawable_id, gc_id, x_coord, y_coord, string16, length)

XDrawString16(display, drawable_id, gc_id, x_coord, y_coord, string16, length)
Display *display;
Drawable drawable_id;
GC gc_id;
<pre>int x_coord, y_coord;</pre>
XChar2b *string16;
int length;

ARGUMENTS

display The display information originally returned by OPEN DISPLAY.

drawable_id

The identifier of the drawable in which you want to write the text. The drawable can be either a window or a pixmap. This identifier is returned when you create the drawable.

Text Routines DRAW STRING 16

gc_id

The identifier of the graphics context to be used for writing the text. This identifier is returned when you create a graphics context using the CREATE GC routine.

x_coord

The x-coordinate of the starting point of the text baseline. Coordinates are specified in pixels relative to the origin of the drawable.

y_coord

The y-coordinate of the starting point of the text baseline. Coordinates are specified in pixels relative to the origin of the drawable.

string16

A null-terminated string to be written to the screen.

length

The length of the string specified.

Because a null character can be a valid representation, null termination cannot be used to determine the length of the string.

DESCRIPTION DRAW STRING 16 writes 16-bit character text to the screen using the font specified in the graphics context, drawing only foreground pixels.

DRAW STRING 16 uses the following graphics context members to control the appearance of the text on the screen:

- Function
- Plane mask
- Fill style
- Font
- Subwindow mode
- Clip x origin
- Clip y origin
- Clip mask

Each character image defined by the font member of graphics context is treated as an additional mask for a fill operation on the drawable.

DRAW STRING 16 also uses the following graphics context modedependent members:

- Foreground
- Background
- Tile

Text Routines DRAW STRING 16

- Stipple
- Ts x origin
- Ts y origin

For more information about graphics context, see Chapter 5.

VAX	С	Description	
X\$C_BAD_DRAWABLE	BadDrawable	A value that you specified for a drawab argument does not name a defined window or pixmap.	
X\$C_BAD_FONT	BadFont	A value that you specified for a font argument does not name a defined font (or, in some cases, graphics context).	
X\$C_BAD_GC	BadGC	A value that you specified for a graphic context argument does not name a defined graphics context.	
X\$C_BAD_MATCH	BadMatch	Possible causes are:	
		 In a graphics request, the root and depth of the graphics context does not match that of the drawable. An input-only window is used as a drawable. 	
		 One argument or pair of arguments has the correct type and range but fails to match in some other way required by the request. 	
		An input-only window lacks this attribute.	

DRAW TEXT

Draws text (8-bit characters) to the screen in various fonts.

VAX FORMAT

X\$DRAW_TEXT

(display, drawable_id, gc_id, x_coord, y_coord, items, num_items)

argument information

Argument	Usage	Data Type	Access	Mechanism
display	identifier	uns longword	read	reference
drawable_id	identifier	uns longword	read	reference
gc_id	identifier	uns longword	read	reference
x_coord	longword	longword	read	reference
y_coord	longword	longword	read	reference
items	array	vector_longword	read	reference
num_items	longword	longword	read	reference

MIT C FORMAT XDrawText

(display, drawable_id, gc_id, x_coord, y_coord, items, num_items)

argument	<pre>XDrawText(display, drawable_id, gc_id, x_coord, y_coord, items,</pre>
information	
	GC gc_id; int x_coord, y_coord; XTextItem *items; int num_items;

ARGUMENTS display

The display information originally returned by OPEN DISPLAY.

drawable_id

The identifier of the drawable in which you want to write the text. The drawable can be either a window or a pixmap. This identifier is returned when you create the drawable.

Text Routines DRAW TEXT

gc_id

The identifier of the graphics context to be used for writing the text. This identifier is returned when you create a graphics context using the CREATE GC routine.

x_coord

The x-coordinate of the starting point of the text baseline. Coordinates are specified in pixels relative to the origin of the drawable.

y_coord

The y-coordinate of the starting point of the text baseline. Coordinates are specified in pixels relative to the origin of the drawable.

items

An array of text item structures. The number of text item structures in the array is specified by **num_items**.

num_items

The number of items (elements) in the specified text item array.

DESCRIPTION DRAW TEXT writes 8-bit character text to the screen using one or more fonts. The text is defined in an array of text item structures. Each text item structure contains the following information:

- Pointer to the text string
- Number of characters in the string
- Change in horizontal x position of the text before it is mapped to the drawable

Change in text position is relative to the end of the last string. The end of the last string is calculated as the starting position on the last string, plus the sum of the character widths for all characters in the string.

• Identifier of the font to be used to draw the string

For more information about the text item structure, see Section 7.1.1.

Text items are specified in the array in the order in which the text is written. That is, if DRAW TEXT is used to write three words, one in 10-point Times Roman, one in 12-point Times Roman, and one in 24-point Times Roman, the item array would have three elements, each describing the word and its respective font.

DRAW TEXT uses the following graphics context members to control the appearance of the text on the screen:

- Function
- Plane mask
- Fill style
- Subwindow mode
- Clip x origin

- Clip y origin
- Clip mask

If a font is not specified in the text item structure, the graphics context default font is used.

Each character image defined by the font member of graphics context is treated as an additional mask for a fill operation on the drawable.

DRAW TEXT also uses the following graphics context mode-dependent members:

- Foreground
- Background
- Tile
- Stipple
- Ts x origin
- Ts y origin

For more information about graphics context, see Chapter 5.

VAX	С	Description	
X\$C_BAD_ DRAWABLE	BadDrawable	A value that you specified for a drawable argument does not name a defined window o pixmap.	
X\$C_BAD_FONT	BadFont	A value that you specified for a font argument does not name a defined font (or, in some cases, graphics context).	
X\$C_BAD_GC	BadGC	A value that you specified for a graphics context argument does not name a defined graphics context.	
X\$C_BAD_MATCH	BadMatch	Possible causes are:	
		 In a graphics request, the root and depth of the graphics context does not match that of the drawable. 	
		 An input-only window is used as a drawable. 	
		 One argument or pair of arguments has the correct type and range but fails to match in some other way required by the request. 	
		An input-only window lacks this attribute.	

DRAW TEXT 16

Draws text (16-bit characters) to the screen in various fonts.

VAX FORMAT

X\$DRAW_TEXT_16

(display, drawable_id, gc_id, x_coord, y_coord, items16, num_items)

argument information

Argument	Usage	Data Type	Access	Mechanism
display	identifier	uns longword	read	reference
drawable_id	identifier	uns longword	read	reference
gc_id	identifier	uns longword	read	reference
x_coord	longword	longword	read	reference
y_coord	longword	longword	read	reference
items16	array	vector_longword	read	reference
num_items	longword	longword	read	reference

MIT C FORMAT

XDrawText16

(display, drawable_id, gc_id, x_coord, y_coord, items16, num_items)

argument information

ARGUMENTS

display

The display information originally returned by OPEN DISPLAY.

drawable_id

The identifier of the drawable in which you want to write the text. The drawable can be either a window or a pixmap. This identifier is returned when you create the drawable.

gc_id The identifier of the graphics context to be used for writing the text. This identifier is returned when you create a graphics context using the CREATE GC routine.

x coord

The x-coordinate of the starting point of the text baseline. Coordinates are specified in pixels relative to the origin of the drawable.

v coord

The v-coordinate of the starting point of the text baseline. Coordinates are specified in pixels relative to the origin of the drawable.

items16

An array of text item 16 structures. The number of text item 16 structures in the array is specified by **num_items**.

num items

The number of items (elements) in the specified text item array.

DESCRIPTION DRAW TEXT 16 writes 16-bit character text to the screen using one or more fonts. The text is defined in an array of text item 16 structures. Each text item 16 structure contains the following information:

- Pointer to the text string
- Number of characters in the string •
- Change in horizontal x position of the text before it is mapped to the drawable

Change in text position is relative to the end of the last string. The end of the last string is calculated as the starting position on the last string, plus the sum of the character widths for all characters in the string.

Identifier of the font to be used to draw the string

For more information about the text item 16 structure, see Section 7.1.2.

Text items are specified in the array in the order in which the text is written. That is, if DRAW TEXT 16 is used to write three words, one in 10-point Times Roman, one in 12-point Times Roman, and one in 24-point Times Roman, the item array would have three elements, each describing the word and its respective font.

DRAW TEXT 16 uses the following graphics context members to control the appearance of the text on the screen:

- Function
- Plane mask
- Fill style
- Subwindow mode
- Clip x origin

Text Routines DRAW TEXT 16

- Clip y origin
- Clip mask

If a font is not specified in the text item 16 structure, the graphics context default font is used.

Each character image defined by the font member of graphics context is treated as an additional mask for a fill operation on the drawable.

DRAW TEXT 16 also uses the following graphics context mode-dependent members:

- Foreground
- Background
- Tile
- Stipple
- Ts x origin
- Ts y origin

For more information about graphics context, see Chapter 5.

VAX	С	Description	
X\$C_BAD_ DRAWABLE	BadDrawable	A value that you specified for a drawable argument does not name a defined window pixmap.	
X\$C_BAD_FONT	BadFont	A value that you specified for a font argumer does not name a defined font (or, in some cases, graphics context).	
X\$C_BAD_GC	BadGC	A value that you specified for a graphics context argument does not name a defined graphics context.	
X\$C_BAD_MATCH	BadMatch	Possible causes are:	
		 In a graphics request, the root and depth of the graphics context does not match that of the drawable. An input-only window is used as a 	
		drawable.	
		 One argument or pair of arguments has the correct type and range but fails to match in some other way required by the request. 	
		An input-only window lacks this attribute.	

QUERY TEXT EXTENTS

Returns the logical extents of an 8-bit character string by querying the server.

VAX FORMAT

X\$QUERY_TEXT_EXTENTS

(display, font_id, string [,direction_return] [,ascent_return] [,descent_return] [,overall_return])

argument information

Argument	Usage	Data Type	Access	Mechanism
display	identifier	uns longword	read	reference
font_id	identifier	uns longword	read	reference
string	char_string	character string	read	descriptor
direction_return	longword	longword	write	reference
ascent_return	longword	longword	write	reference
descent_return	longword	longword	write	reference
overall_return	record	x\$char_struct	write	reference

MIT C FORMAT XQueryTextExtents

(display, font_id, string, num_chars, direction_return, ascent_return, descent_return, overall_return)

argument	
information	<pre>XQueryTextExtents(display, font_id, string, num_chars,</pre>

ARGUMENTS display

The display information originally returned by OPEN DISPLAY.

font_id

The identifier of the font whose extents are being queried. The font identifier is returned by LOAD FONT. The address of the font data structure, which includes the font identifier, is returned by LOAD QUERY FONT.

Text Routines QUERY TEXT EXTENTS

string

The character string whose logical extents are being queried.

num_chars (MIT C only)

The number of characters in the string whose extents are being queried.

direction return

The direction the string is painted on the screen. The **direction_return** argument is the returned value of the direction element of the font data structure.

VAX only

This argument is optional.

ascent_return

The maximum ascent of the font used to draw the string. The **ascent_return** argument is the returned value of the font ascent element of the font data structure.

VAX only

This argument is optional.

descent_return

The maximum descent of the font used to draw the string. The **descent_return** argument is the returned value of the font descent element of the font data structure.

VAX only

This argument is optional.

overall_return

The minimum left bearing, maximum right bearing, string width, maximum character ascent, and maximum character descent.

Values are returned from a character structure.

For information about the character structure, see Chapter 13.

VAX only

This argument is optional.

DESCRIPTION

QUERY TEXT EXTENTS returns the logical extents of a specified 8-bit string. Unlike TEXT EXTENTS, which determines the sizes of characters directly from the font data structure, QUERY TEXT EXTENTS computes the size of the string by querying the server. Because this requires extra overhead, use QUERY TEXT EXTENTS only when LOAD FONT has loaded the font used to write the string specified by **string**.

Given an 8-bit string, QUERY TEXT EXTENTS returns the following information about the extents:

- Direction the font is painted
- Ascent above the baseline used for determining line spacing

Text Routines QUERY TEXT EXTENTS

- Descent below the baseline used for determining line spacing
- Character extents

The following string extents are returned:

Extent	Value		
Leftbearing	The minimum left bearing of all characters in the string		
Rightbearing	The maximum right bearing of all characters in the string		
Width	The sum of all character widths in the string		
Ascent	The maximum ascent of all characters in the string		
Descent	The maximum descent of all characters in the string		

When a font has no defined default character, undefined characters in the specified string are given zero character metric values.

X ERRORS

QUERY TEXT EXTENTS generates the following errors:

VAX	С	Description	
X\$C_BAD_FONT	BadFont	A value that you specified for a font argument does not name a defined font (or, in some cases, graphics context).	
X\$C_BAD_GC	BadGC	A value that you specified for a graphics context argument does not name a defined graphics context.	

QUERY TEXT EXTENTS 16

Returns logical extents of a 16-bit character string by querying the server.

VAX FORMAT

X\$QUERY_TEXT_EXTENTS_16

(display, font_id, string16, num_chars [,direction_return] [,ascent_return] [,descent_return] [,overall_return])

argument information

Argument	gument Usage Data Type		Access	Mechanism	
display	identifier	uns longword	uns longword read		
font_id	identifier	uns longword	read	reference	
string16	array	word	read	reference	
num_chars	word	word	read	reference	
direction_return	longword	longword	write	reference	
ascent_return	longword	longword	write	reference	
descent_return	longword	longword	write	reference	
overall_return	record	x\$char_struct	read	reference	

MIT C FORMAT XQueryTextExtents16

(display, font_id, string16, num_chars, direction_return, ascent_return, descent_return, overall_return)

argument information	XQueryTextExtents16(display, font_id, string16, num_chars, direction_return, ascent_return,
	descent return, overall return)
	Display *display;
	XID font id;
	XChar2b *string16;
	int num chars;
	int *direction return;
	int *ascent return, *descent return;
	XCharStruct *overall_return;

ARGUMENTS *display*

The display information originally returned by OPEN DISPLAY.

Text Routines QUERY TEXT EXTENTS 16

font_id

The identifier of the font whose extents you want to know. The font identifier is returned by LOAD FONT. The address of the font data structure, which includes the font identifier, is returned by LOAD QUERY FONT.

string16

The character string whose logical extents are being queried.

num_chars

The number of characters in the string whose extents are being queried.

direction_return

The direction the string is painted on the screen. The **direction_return** argument is the returned value of the direction element of the font data structure.

VAX only

This argument is optional.

ascent_return

Maximum ascent of the font used to draw the string. The **ascent_return** argument is the returned value of the font ascent element of the font data structure.

VAX only

This argument is optional.

descent_return

Maximum descent of the font used to draw the string. The **descent_return** argument is the returned value of the font descent element of the font data structure.

VAX only

This argument is optional.

overall_return

The minimum left bearing, maximum right bearing, string width, maximum character ascent, and maximum character descent.

Values are returned from a character structure.

For information about the structure, see Chapter 13.

VAX only

This argument is optional.

DESCRIPTION

QUERY TEXT EXTENTS 16 returns the logical extents of a specified 16-bit string. Unlike TEXT EXTENTS 16, which determines the sizes of characters directly from the font data structure, QUERY TEXT EXTENTS 16 computes the size of the string by querying the server. Because this results in additional overhead, use QUERY TEXT EXTENTS 16 only when

Text Routines QUERY TEXT EXTENTS 16

LOAD FONT has loaded the font used to write the string specified by **string16**.

Given a 16-bit string, QUERY TEXT EXTENTS 16 returns the following information about the extents:

- Direction the font is painted
- Ascent above the baseline used for determining line spacing
- Descent below the baseline used for determining line spacing
- Character extents

The following string extents are returned:

Extent	Value		
Leftbearing	The minimum left bearing of all characters in the string		
Rightbearing	The maximum right bearing of all characters in the string		
Width	The sum of all character widths in the string		
Ascent	The maximum ascent of all characters in the string		
Descent	The maximum descent of all characters in the string		

When a font has no defined default character, undefined characters in the specified string are given zero character metric values.

X ERRORS

VAX	С	Description
X\$C_BAD_FONT	BadFont	A value that you specified for a font argument does not name a defined font (or, in some cases, graphics context).
X\$C_BAD_GC	BadGC	A value that you specified for a graphics context argument does not name a defined graphics context.

TEXT EXTENTS

Returns logical extents of an 8-bit character string in a given font.

VAX FORMAT

X\$TEXT_EXTENTS

(font_ptr, string [,direction_return] [,ascent_return] [,descent_return] [,overall_return])

argument

information

Argument	Usage	Data Type	Access	Mechanism	
font_ptr	record	x\$font_struct	read	reference	
string	char_string	character string	read	descriptor	
direction_return	longword	longword	write	reference	
ascent_return	longword	longword	write	reference	
descent_return	longword	longword	write	reference	
overall_return	record	x\$char_struct	write	reference	

MIT C FORMAT XTextExtents (font_ptr, string, num_chars, direction_return,

ascent_return, descent_return, overall_return)

argument	
information	XTextExtents(font_ptr, string, num_chars, direction_return,
	ascent_return, descent_return, overall_return)
	XFontStruct *font_ptr;
	char *string;
	int num chars;
	int *direction return;
	int *ascent_return, *descent return;
	XCharStruct *overall_return;

ARGUMENTS font_ptr

The address of a font data structure. TEXT EXTENTS uses the character information contained in the font data structure to determine extents. The address of the font data structure is returned by LOAD QUERY FONT or QUERY FONT.

string

The character string whose logical extents are being queried.

num_chars (MIT C only)

The number of characters in the string whose extents are being queried.

direction_return

The direction the font is painted on the screen. The **direction_return** argument is the returned value of the direction element of the font data structure.

VAX only

This argument is optional.

ascent_return

The maximum ascent of the font that draws the string. The **ascent_return** argument is the returned value of the font ascent element of the font data structure.

VAX only

This argument is optional.

descent_return

Maximum descent of the font that draws the string. The **descent_return** argument is the returned value of the font descent element of the font data structure.

VAX only

This argument is optional.

overall_return

The minimum left bearing, maximum right bearing, string width, maximum character ascent, and maximum character descent.

For more information about the character structure, see Chapter 13.

VAX only

This argument is optional.

DESCRIPTION

TEXT EXTENTS returns the logical extents of a specified 8-bit string in a given font. Unlike QUERY TEXT EXTENTS, which queries the server for the sizes of characters in the string, TEXT EXTENTS uses the pointer returned by LOAD QUERY FONT to query the font data structure directly.

Given an 8-bit string, TEXT EXTENTS returns the following information about the extents:

- Direction the font is painted
- Ascent above the baseline used for determining line spacing
- Descent below the baseline used for determining line spacing
- Character extents

The following string extents are returned:

Extent	Value
Leftbearing	The minimum left bearing of all characters in the string
Rightbearing	The maximum right bearing of all characters in the string
Width	The sum of all character widths in the string
Ascent	The maximum ascent of all characters in the string
Descent	The maximum descent of all characters in the string

When a font has no defined default character, undefined characters in the specified string receive zero character metric values.

TEXT EXTENTS 16

Returns logical extents of a 16-bit character string in a given font.

VAX FORMAT

X\$TEXT_EXTENTS_16

(font_ptr,string, num_chars [,direction_return] [,ascent_return] [,descent_return] [,overall_return])

argument information

Argument	Usage	Data Type	Access	Mechanism
font_ptr	record	x\$font_struct	read	reference
string	array	word	read	reference
num_chars	word	word ¹	read	reference
direction_return	longword	longword	write	reference
ascent_return	longword	longword	write	reference
descent_return	longword	longword	write	reference
overall_return	record	x\$char_struct	write	reference

MIT C FORMAT XTextExtents16

(font_ptr,string, num_chars, direction_return, ascent_return, descent_return, overall_return)

argument	
information	<pre>XTextExtents16(font_ptr, string, num_chars, direction_return,</pre>
	ascent_return, descent_return, overall_return)
	XFontStruct *font_ptr;
	XChar2b *string;
	int num_chars;
	int *direction_return;
	<pre>int *ascent_return, *descent_return;</pre>
	XCharStruct *overall_return;

ARGUMENTS font_ptr

The address of a font data structure. TEXT EXTENTS uses the character information contained in the font data structure to determine extents. The address of the font data structure is returned by LOAD QUERY FONT or QUERY FONT.

string

The character string whose logical extents are being queried.

num_chars

The number of characters in the string whose extents are being queried.

direction_return

The direction the string is painted on the screen. The **direction_return** argument is the returned value of the direction element of the font data structure.

VAX only

This argument is optional.

ascent_return

Maximum ascent of the font used to draw the string. The **ascent_return** argument is the returned value of the font ascent element of the font data structure.

VAX only

This argument is optional.

descent_return

Maximum descent of the font used to draw the string. The **descent_return** argument is the returned value of the font descent element of the font data structure.

VAX only

This argument is optional.

overall_return

The minimum left bearing, maximum right bearing, string width, maximum character ascent, and maximum character descent of the string.

For more information about the character structure, see Chapter 13.

VAX only

This argument is optional.

DESCRIPTION TEXT EXTENTS 16 returns the logical extents of a specified 16-bit string of a given font. Unlike QUERY TEXT EXTENTS 16, which queries the server for the sizes of characters in the string, TEXT EXTENTS 16 uses the pointer returned by LOAD QUERY FONT to query the font data structure directly.

Given a 16-bit string, TEXT EXTENTS 16 returns the following information about extents:

- Direction the font is painted
- Ascent above the baseline used for determining line spacing
- Descent below the baseline used for determining line spacing
- Character extents

The following str	ring extents	are returned:
-------------------	--------------	---------------

Extent	Value		
Leftbearing	The minimum left bearing of all characters in the string		
Rightbearing	The maximum right bearing of all characters in the string		
Width	The sum of all character widths in the string		
Ascent	The maximum ascent of all characters in the string		
Descent	The maximum descent of all characters in the string		

When fonts are defined with linear indexing rather than 2-byte matrix indexing, the server interprets each 2-byte character as a 16-bit number with the first byte as most significant.

When a font has no defined default character, undefined characters in the specified string receive zero character metric values.

TEXT WIDTH

Returns the length of a string composed of 8-bit characters, given the string and the font in which the string is to be written.

VAX FORMAT	width_return = X\$TEXT_WIDTH (font_ptr, string)					
argument information	Argument	Usage	Data Type	Access	Mechanism	
	width_return	longword	uns longword	write	value	
	font_ptr	record	x\$font_struct	read	reference	
	string	char_string	character string	read	descriptor	
MIT C FORMAT argument information	<pre>width_return = XTextWidth (font_ptr, string, count) int XTextWidth(font_ptr, string, count)</pre>					
RETURNS			specified string, m cified font.	easured us	ing the character	
ARGUMENTS	information c	contained in the	tructure. TEXT W structure to calcu by LOAD QUERY	late the len	gth. The address	
	string The character 8-bit character	r string to be m ers.	easured for length	a. The strin	g must consist of	

count (MIT C only) The character count of the named string.

DESCRIPTION TEXT WIDTH returns the length of the specified string.

Length, measured in the direction of text painting, is the sum of all the characters in the string.

This information is stored in a font structure associated with the font used initially to create the string. The identifier of the structure is returned by FONT or QUERY FONT. For more information about the font data structure, see Chapter 13.

Typically, this routine is used to ensure that a proposed character string does not exceed some maximum size, as when you are putting a label in a box on the screen.

TEXT WIDTH 16

Returns the length of a string composed of 16-bit characters, given the string and the font in which the string is to be written.

VAX FORMAT width_return = X\$TEXT_WIDTH_16 (font_ptr, string16, count)

argument

information

Argument	Usage	Data Type	Access	Mechanism
width_return	longword	uns longword	write	value
font_ptr	record	x\$font_struct	read	reference
string16	array	word	read	reference
count	word	uns word	read	reference

MIT C FORMAT width_return = XTextWidth16 (font_ptr, string16, count)

argument information	<pre>int XTextWidth16(font_ptr, string16, count) XFontStruct *font_ptr; XChar2b *string16; int count;</pre>

RETURNS width_return

The length, in pixels, of the specified string, measured using the character information stored in the specified font.

ARGUMENTS for

font_ptr

The address of a font data structure. TEXT WIDTH 16 uses the character information contained in the font data structure to calculate the length. The address of the font data structure is returned by LOAD QUERY FONT and QUERY FONT.

string16

The character string to be measured for length. The string must consist of 16-bit characters.

count

The character count of the named string.

DESCRIPTION TEXT WIDTH 16 returns the length of the specified string.

Length, measured in the direction of text painting, is the sum of the width of all the characters in the string.

This information is stored in a font structure associated with the font used initially to create the string. The identifier of the structure is returned by FONT or QUERY FONT. For more information about the font data structure, see Chapter 13.

Typically, this routine is used to ensure that a proposed character string does not exceed some maximum size.