



# IBM Systems Reference Library

### IBM System/360

## Input/Output Configurator

This configurator presents the various input/output equipment for the System/360, Models 30 to 75. This input/output equipment is classified according to types. Each type appears on a separate page.

		Page
Disk, Drum, and Data Cell Storage and Controls		3
Magnetic Tape Units and Controls		5
Card Input/Output, Printers, Paper Tape Input/Outpu	t,	
and Magnetic and Optical Character Readers .		7
Display Units and Controls		9
Audio Communications		
Data Communications and Acquisition		13
Process Control		

















#### Third Edition

This is a major revision of, and obsoletes A22-6823-1 and all earlier editions. This new edition should be reviewed in its entirety.

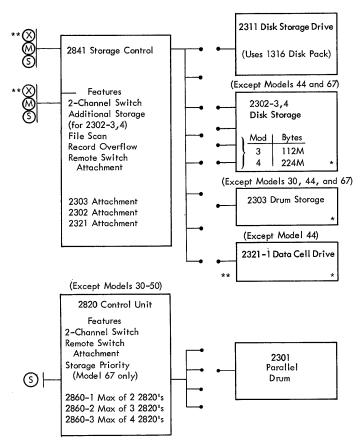
Significant changes or additions to the specifications contained in this publication will be reported in subsequent revisions or Technical Newsletters.

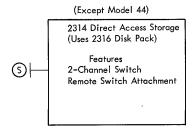
Requests for copies of IBM publications should be made to your IBM representative or to the IBM branch office serving your locality

Address comments concerning the contents of this publication to: IBM Corporation, Customer Manuals, Dept. B98, PO Box 390, Poughkeepsie, N.Y. 12602

#### Configurator for Disk, Drum, and Data Cell Storage and Controls

(Applicable for Models 30-75 unless otherwise specified)





- \* Attachment feature required in 2841
- \*\* On Selector Subchannels, the 2841 can be used only to attach 2321's
  - (S) Selector Channel
  - (M) Multiplexor Channels
  - X Selector Subchannel of 2870 -- Models 65 and 75 only

Printed in U.S.A.

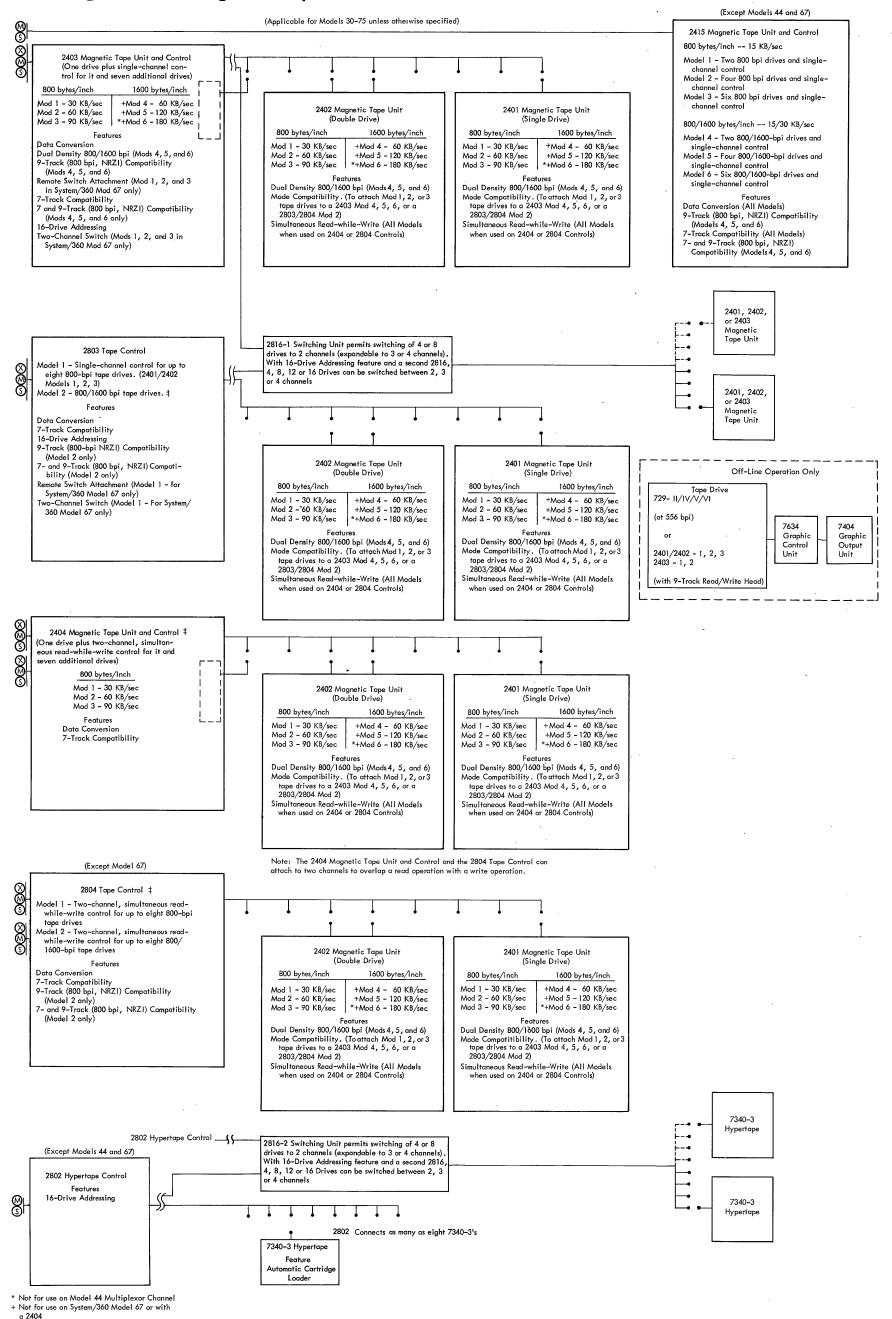
# IBM System/360 Input/Output

‡ Not for use on System/360 Model 67

Selector Subchannel of 2870--Models 65 and 75 only

M Multiplexor Channel
S Selector Channel

#### Configurator for Magnetic Tape Units and Controls

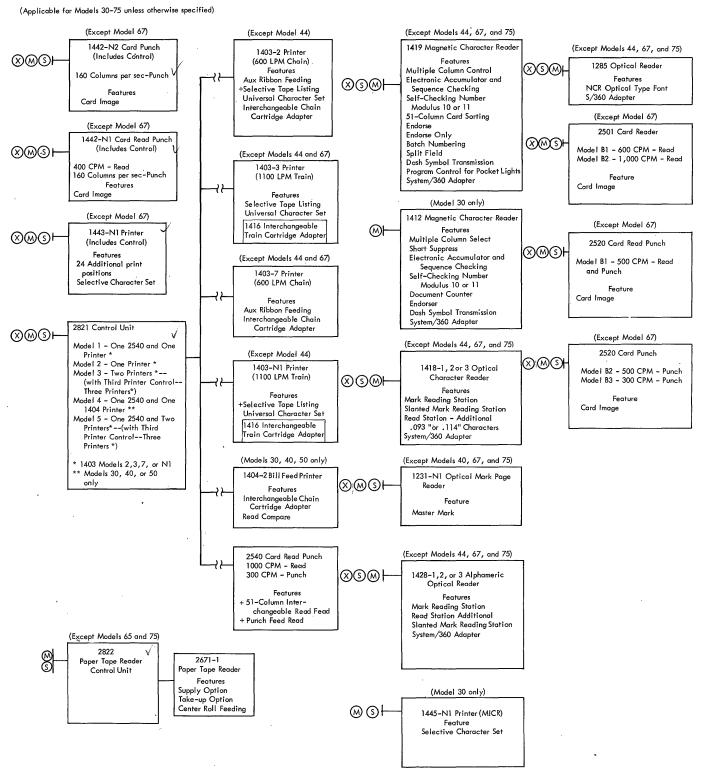




#### System/360 Input/Output

#### Configurator for Card Input/Output, Printers,

#### Paper Tape Input/Output, and Magnetic and Optical Character Readers

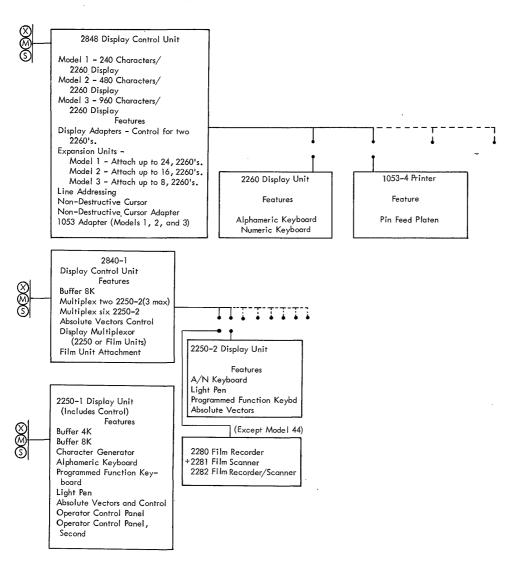


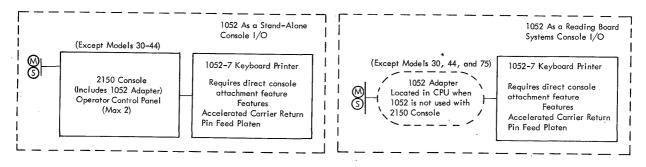
- + (Except Model 67)
- M Multiplexor Channel
- S Selector Channel
- (X) Selector Subchannel of 2870 -- Models 65 and 75 only



## Configurator for Display Units and Controls

(Applicable for Models 30-75 unless otherwise specified)





- \* For attachment of the 1052 to Model 30, see IBM System/360 Model 30 Configurator, Form A24-3232.
- + (Except Model 67)
- Multiplexor Channel
- Selector Channel
- Selector Subchannel of 2870 -- Models 65 and 75 only

Printed in U.S.A.

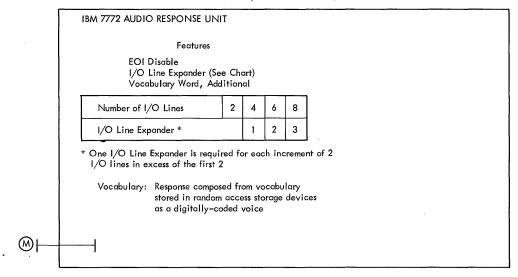
9

# IBM System/360 Input/Output


## Configurator for Audio Communications

(Applicable for Models 30-75 unless otherwise specified)

(Except Models 44 and 67)



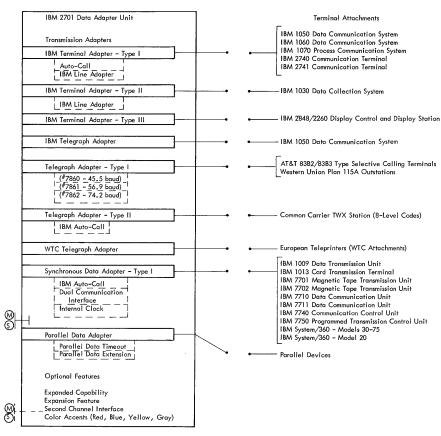
#### (Except Models 44 and 67)

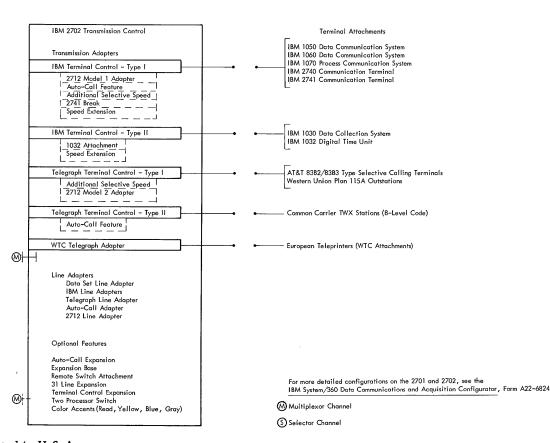


Multiplexor Channel

#### Configurator for Data Communications and Acquisition

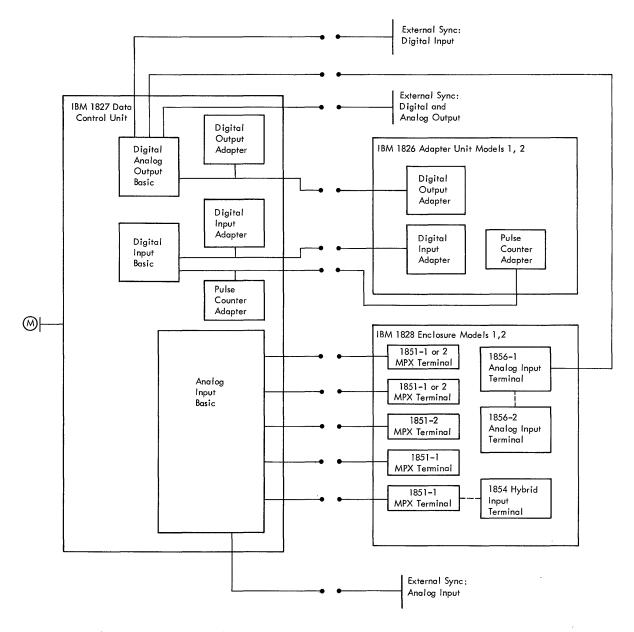
(Applicable for Models 30–75 unless otherwise specified)





### Configurator for Process Control

(Applicable for Models 30-50 unless otherwise specified)



For more detailed configurators concerning the IBM 1827 with the IBM 1828 and 1826, see the System/360 with the 1827 I/O Configurator, Form A22-6872.

Multiplexor Channel