

IBM System/360 Data Communications and Acquisition Configurator

This configurator presents the various possible configurations for the IBM 2701 Data Adapter Unit and the IBM 2702 Transmission Control. Examples are given of the adapters and machine features needed for specific configurations.

Included are the following configurations:

			Page
Configurator for 2701 Low Speed			
Communication Lines		•	3
Configurator for 2701 Synchronous			
Communication Lines		•	5
Configurator for Combinations of			
2701 Low Speed and Synchronous			
Communication Lines			7
Configurator for 2701 Data Acquisition	•	•	9
Configurator for Combinations of 2701			
Data Acquisition and Communication			
Lines		•	11
Configurator for the IBM 2702		•	13
Configurator for a 2701/1030 System .	•		15
Configurator for a 2702/1030 System .			17





MAJOR REVISION (October, 1964) This edition, Form A22-6824-1, obsoletes Form A22-6824-0.

Copies of this and other IBM publications can be obtained through IBM Branch Offices.

Address comments concerning the contents of this publication to:

IBM Corporation, Customer Manuals, Dept. B98, PO Box 390, Poughkeepsie, N.Y. 12602



Configurator for 2701 Low Speed Communication Lines

Terminals	Transmission Adapter (1 per Line)		
IBM 1050, 1060 or 1070	IBM Terminal Adapter Type I		
	IBM Line Adapter Feature or Automatic Call Feature		
1044 3020	IBM Terminal Adapter Type ∏		
IBM 1030	IBM Line Adapter Feature		
IBM 1050 (Telegraph Connection)	IBM Telegraph Adapter		
AT&T 83B2 Selective Calling Lines or Western Union Plan 115A Outstations	Telegraph Adapter Type [
Teletype Models 33 or 35	Telegraph Adapter Type [
World Trade Telegraph Terminals	World Trade Telegraph Adapter		

Example

Desired:

One IBM 1050 Line

One Teletype Model 35 Line with Automatic Call Capability

One IBM 1030 Line

Refer to IV

Required:

One IBM Terminal Adapter Type T

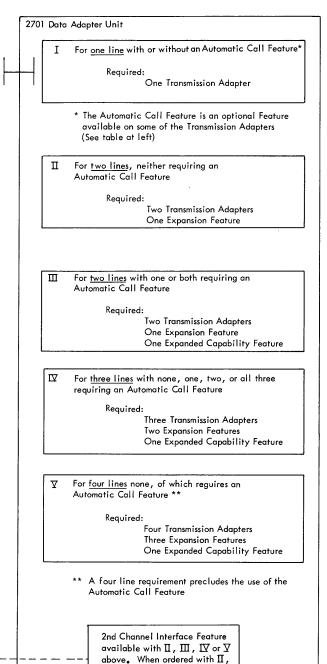
One Telegraph Adapter Type II with Automatic Call Feature

One IBM Terminal Adapter Type II

Two Expansion Features

One Expanded Capability Feature

Specifies a Channel Connection



the Expanded Capability Feature

is also required



System/360 Data Communications and Acquisition Configurator for 2701 Synchronous Communication Lines

			2701 Date	Adapter Unit
Synchronous Terminals IBM 1009 1013 7701 7702 7710 7711 7740 7750	Synchronous Transmission Adapter Synchronous Data Adapter Type I Automatic Call Feature Dual Communication Interface Intermal Clock Feature	-	I	<u>For One Line</u> Required: One Synchronous Data Adapter Type I
System/360 with a 2701 having a Synchronous Data Adapter Type I			I	For Two Lines Required: One Synchronous Data Adapter Type I One Expansion Feature One Expanded Capability Feature
				2nd Channel Interface Feature Available only with II above

Example

Desired:

Two Synchronous Lines, one with Automatic Call Feature, the other Connecting to Two Communications Lines and each operating on a separate channel

Refer to II above

Required:

One Synchronous Data Adapter Type I with Automatic Call Feature

One Synchronous Data Adapter Type I with Dual Communication Interface Feature

One Expansion Feature

One Expanded Capability Feature

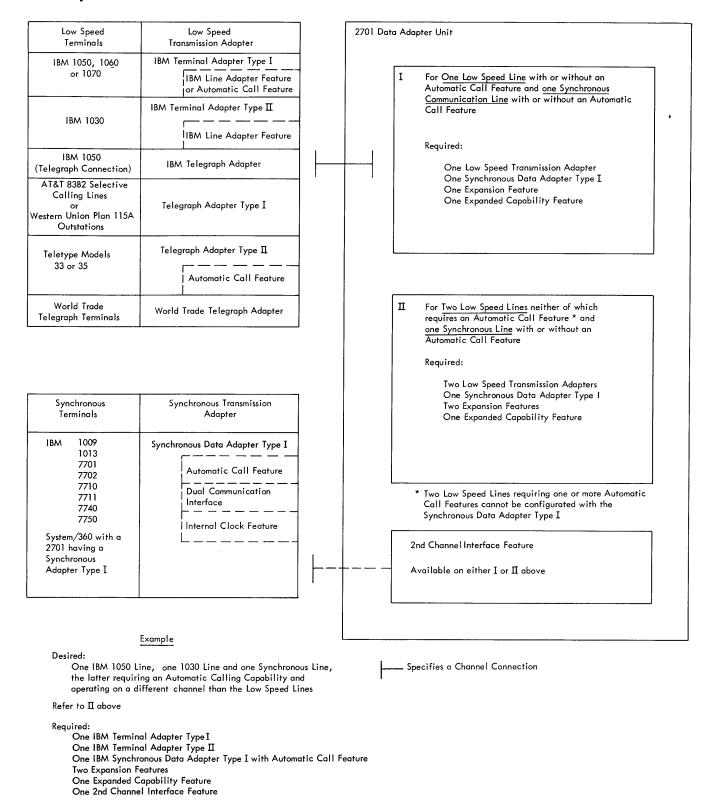
One 2nd Channel Interface Feature

Specifies a Channel Connection

Printed in U.S.A. 5

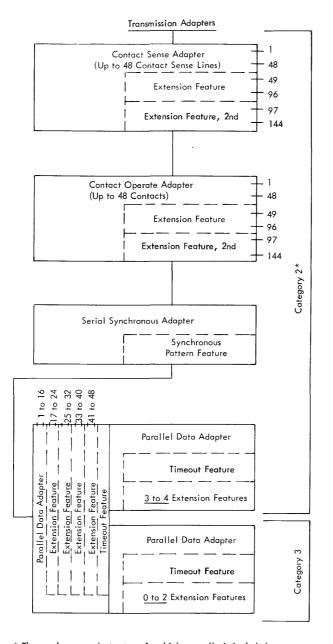


Configurator for Combinations of 2701 Low Speed and Synchronous Communication Lines





Configurator for 2701 Data Acquisition



* The synchronous adapter type 1, which normally is included in Category 2, and Category 1 adapters (Low speed communications) are not included in this Configurator.

Example

Desired

133 Contact Sense Lines and 94 Contact Operate Lines

Refer to Ⅱ

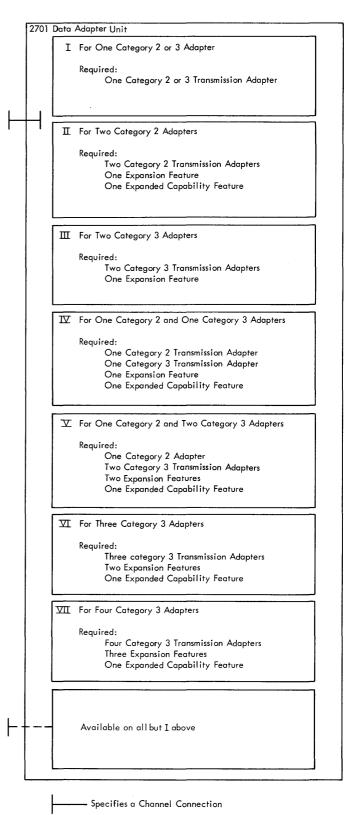
Required:

One Contact Sense Adapter with Two Extension Features

One Contact Operate Adapter with One Extension Feature

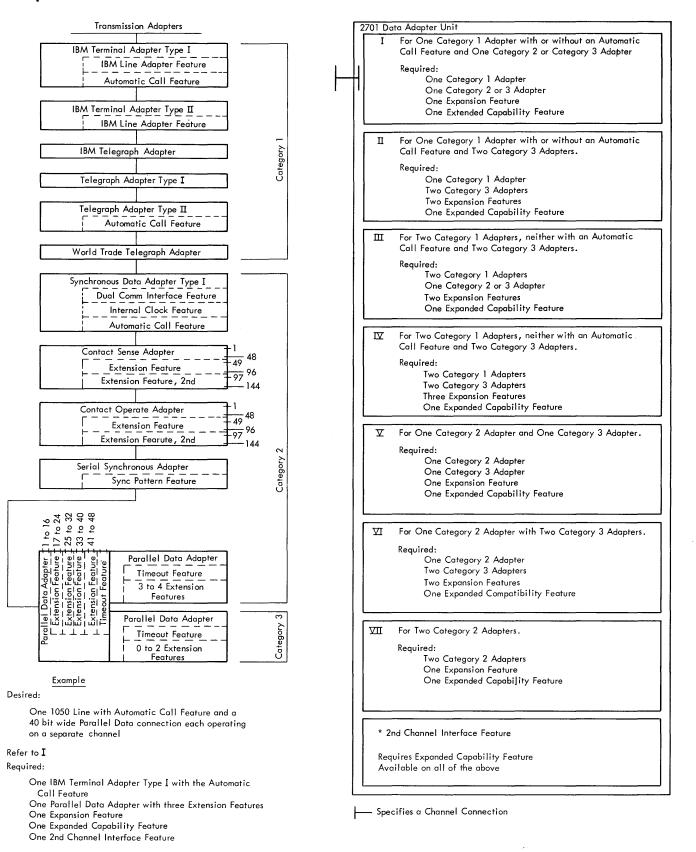
One Expansion Feature

One Expanded Capability Feature



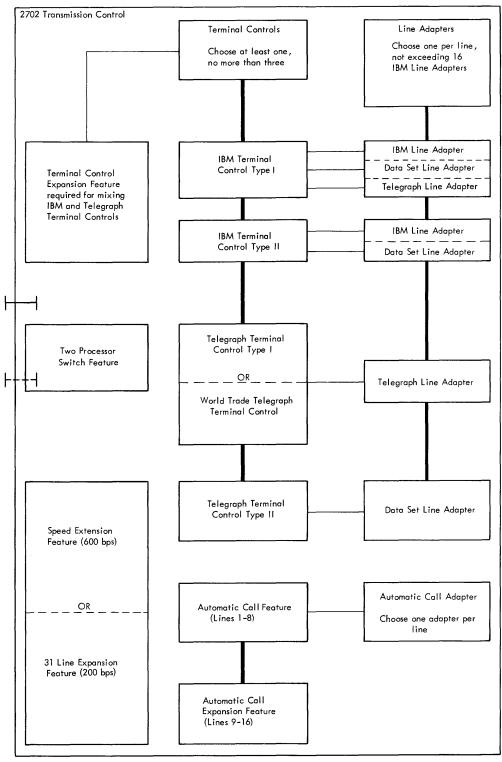


Configurator for Combinations of 2701 Data Acquisition Connections and Communication Lines





System/360 Data Communications and Acquisition Configurator for IBM 2702

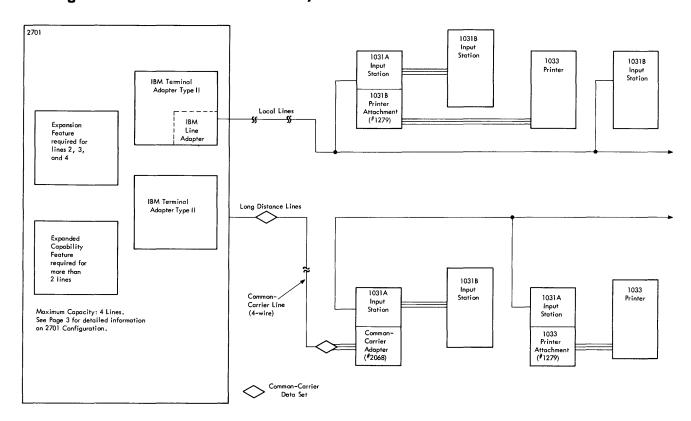


Note: The 2702 can be attached to IBM System/360 Model 30, 40, or 50.

Specifies a Channel Connection



Configurator for a 2701/1030 System





Configurator for a 2702/1030 System

