GC20-0001-1 File No. S370-00

Systems

IBM System/370 Bibliography

For use by all who plan for, install, program, or operate an IBM System/370, this bibliography describes technical publications in support of the following:

System/370 machine components

System Control Programming (SCP)

DB/DC – and other system licensed programs

Type I programming support for System/370 only

Other supplementary information (forms, PTF listings, ...)

Features, and types of information included, are: Titles and abstracts, with page counts Current status of all publications listed Editions and TNLs applying to each SCP release listed Description of TNL system Clustering of manuals by subject; fine-sorting by title Explanation of file numbers and subject-code system Subject-code indexes (both numeric and alphabetic) Graphic charts for machines, each SCP, and DOS version 4 Convenient list of all publications in order-number sequence, with subject codes

Specific page lookup of titles by program acronyms Order numbers; and details on order-numbering system Publication profiles used for distributing items under SLSS Explanation of SLSS profiles

This bibliography is regularly updated to provide the latest information pertaining to the System/370 library. For System/370 publications on industry subsystems and licensed *application* programming, refer to GC20-0370.



Second Edition (June 1975)

This is a major revision of, and supersedes, GC20-0001-0 and Technical Newsletters GN20-0004 and GN20-0009. The title is changed, reflecting the addition of machine component, licensed program, and other publication categories (and features) forming the system bibliography.

DB/DC has been removed from the applications area and consolidated under individual listings in the systems area; this and all other material extracted from the *IBM* System/360 and System/370 Bibliography (GA22-6822-21) has been updated and new information added, forming in effect a new bibliography applying to the System/370 only.

Requests for IBM publications should be made to your IBM representative or to the IBM branch office serving your locality.

A form for readers' comments is provided at the back of this bibliography. If the form has been removed, comments may be addressed to IBM Corporation, Documentation Services, Dept. 83H, 1133 Westchester Avenue, White Plains, New York 10604. Comments and suggestions become the property of IBM.

Preface

For each major IBM data processing system, publications useful in planning for, programming, installing and operating that system are assembled in a *system bibliography*.

Organization

This system bibliography has three parts.

Part 1 lists publications by subject; it also provides graphic library charts that help to show the associations among publications. Its organization is shown in the table of contents, with manuals under the headings being clustered by subject code and sorted by title.

Part 2 mainly contains abstracts describing the items listed in Part 1.

Part 3 is a second list, in order-number sequence, of all items listed by subject sequence in Part 1. **Note:** Order numbers are sequenced by second character. The first character (G, S, or L) is the use key. (See "Identification of Availability.")

Subject Identification and Filing

Where a file number (e.g., S370-36) appears on a publication listed in this bibliography, it identifies the system in the prefix (S370) and the subject classification in the suffix (36, i.e., control program).

Prefix of File Number

Publications associated with two or three system libraries identify them in the prefix (such as \$360/\$370 or \$360/\$370/\$3).

When manuals apply to *more* than three libraries, the system number isn't used. These few and more general publications have component numbers, or GENL, in the prefix: component number(s) if the manual concerns one or two components; or GENL if the manual concerns more than two (or no specific) components.

Subject Code

The suffix of the file number identifies the *subject* classification or *code*, such as 22 for APL or 15 for physical planning manuals and templates. (Part 1 of each bibliography starts with a standard index of subject codes and their definitions.)

File numbers with subject codes in the range of 00 through 40 are printed on publications, as an aid in filing manuals in any library which is organized by system and subject. Codes 00 through 40, moreover, are used in subscribing to SLSS (System Library Subscription Service).

Subject codes above 40 do not appear on publications and are not used for SLSS, but are assigned to further categorize all other items within system bibliographies.

Part 1

In Part 1, the subject code listing, *one* code is assigned to a publication. Items within the cluster for each code are in sequence. Sequencing for manuals is alphameric, by the most apparent *keywords* in the titles. Sequencing for microfiche is by order or program number.

In Part 1, the basic eight-position order number of each publication is given. Because it's usually necessary to distinguish between publications that support different releases of an SCP, order-number suffixes (which identify specific editions of that SCP publication), and the order numbers of TNLs to that publication, are included.

When one publication applies to more than one SCP, it is repeated in each applicable listing.

The library charts in Part 1 provide a graphic aid for quickly identifying the manuals for specific configurations and programming systems. Showing associations among certain publications or different paths for different requirements, they can reduce the time required to plan (or check out) a basic, individual library.

Part 2

Before ordering copies of publications, check the abstract in Part 2 to be sure that your installation will require the information. Abstracts are listed in order-number sequence. (See note.)

Part 2 also gives you, beneath the abstract, the number of pages and the publication profile used for distributing key items under SLSS. The profile is shown in the format of six fields separated by slashes: Major sys./TP/SC/Prog. support/Machine components/Prog. No.

The "TP" field is used to restrict the distribution of remote-communications items, but only when this would not be redundant or a hindrance to proper distribution: that is, not when the publication matches a specified licensed program number, or when the machine components indicated are for operation only in the telecommunications mode. In cases where there's no other profile indication that a manual is purely of remote-communications interest, the TP field is used to so indicate.

"SC" means subject code. "Prog. support" is used only for acronyms of Type I programming systems such as OS, DOS, DMS, TSS, or OS-ASP.

A publication describing the IBM 1219 and 1419 Magnetic Character Readers, operating for example on the System/360 Model 22 or higher or any model of the System/370, would have the profile of: 360, 370//04//1219,1419/. (If the manual had applied to only certain models of the 360/370, the specific CPU numbers would have been given in place of system number(s).) Many programming manuals show a profile such as ////5740-XX2 or //30///5752, meaning that only the program number — or an *SCP* program number plus subject code — is needed to match the publication's profile to that of the SLSS subscriber's expressed interests.

Part 3

Part 3, the current editions by order number, shows all recent supplements (Technical Newsletters, or TNLs) as well as the current editions. This part of the bibliography enables you to easily find any order number and check for its current edition(s) and any TNLs issued since the latest edition.

Part 3 also gives you the assigned subject code of each publication.

Order Number

The publication order number identifies various facts about a publication, including:

Identification of Availability

The first character of the order number is the use key, which governs the availability of the document. Use key G means that the item is available to customers, through the IBM representative, without charge for quantities that meet normal requirements. Use key S means that the item is for sale through IBM branch offices. Use key L means that the item is available only to licensees for the IBM Program Product or other licensed program.

Identification of Logic Manuals

Publications that explain program logic include "Logic" in the title and have a "Y" as the second character of the order number: e.g., SY28-1234-5. Such manuals are intended for use by persons involved in program support or alteration of the program design; they are not required for normal use or operation of the program, and are available under SLSS by order-number subscription only (as are microfiche and other supplementary information).

Bill of Forms

An order number in the form of GBOF-1234 is a **B**ill Of Forms — a single order number for a package of several separately-order-numbered documents.

Identification of Microfiche

An alphabetic character in the third position of an order number identifies a document on microfiche: e.g., S2C0-0301-4 or LYB0-5432-1. The only exception is a bill of forms, in which the third character is also alphabetic (not zero).

Identification of Back-Release Support

A "T" or "Q" in the second position denotes a temporary order number for a back edition that

supports an earlier release of an SCP. E.g., GT00-0112-0 or ST26-1234-0.

Extra Symbols (Flags)

Maximum case: ****GC19-0001-5#*** or: ****GC28-6421-3#+**

A double asterisk preceding the order number indicates either a change in the publication (such as a new edition) or a new item.

When more than one edition of a publication is current, the order-number suffix is followed by a number sign (#).

A single asterisk following the order number indicates an item for IBM World Trade use only.

A plus sign following the order number indicates that the item is for U.S.A. use only.

Updating

To eliminate unnecessary delays in keeping publications current, changes and additions to them are distributed most quickly in the form of Technical Newsletters.

When the pages released in a TNL are inserted in the manual to which it applies, the base publication is brought up to date. The next reprint of the base publication incorporates the TNLs, and is assigned the next higher suffix number, but need not be ordered as it is the same as any prior edition indicated as also current.

TNL Masthead

The masthead of the TNL cover page includes the order number of the base publication to which the TNL applies. All previously-issued TNLs are listed in the masthead so that you may verify receipt of all changes. Each TNL is separately orderable.

Bibliography Revisions and TNLs

Between revisions, TNLs are issued to update the bibliography. Each TNL includes pages to be added or replaced wherever necessary to reflect the addition, change, or deletion of publications. At regular intervals, the bibliography is revised to incorporate and merge all new information with that in the previous bibliography edition.

References

Specialized bibliographies and other supplemental items are listed in Part 1 under appropriate subject codes. Check the following items: *Bibliography of Data Processing Techniques* (GF20-8172), subject code 00.

IBM Data Processing Glossary (GC20-1699) and *IBM Marketing Publications KWIC Indexes*, subject code 85 in the table of contents heading, "Other Supplementary Information."

Contents

Part 1. Subject Code Listings	
Subject Code Definitions	
Machines	
Machine Charts	'
OS/VS1	
Manuals	1
Charts	2
Microfiche	3
OS/VS2	
Manuals	4
Charts	6
Microfiche	7
DOS/VS	
Manuals.	8
Charts	8
Microfiche	
VM/370 Manuals, Microfiche, Chart	
DOS Version 4 Chart	
Type I Programming Support for System/370 Only	10
ASP and DSP	
Programming — General	
DB/DC	
CICS , CICS/VS	10
DL/1. VANDL-1.	
DMS II	
GIS/2, GIS/VS	
IMS/2, IMS/VS	
VIDEO/370	
Other DB/DC	
Other Licensed Programs (subject codes 20 — 40)	
ITF (Interactive Terminal Facility)	. 12
Other Supplementary Information	
Data Processing — Introductory Manuals and Texts	
Education — Course Catalogs.	
Installation Forms and Supplies	
EWS (Early Warning System).	
PTF (Program Temporary Fix) Listings	
Type I Program Listings (microfiche)	. 12
Part 2. Abstracts	. 12
Part 3. Current Editions by Order Number	. 29

An Index for Some
Common Program
Acronyms

	Page		Page		Page
ASP	105	IQF	112	SMF	21, 55
BDAM	16, 50	ISAM	17, 51	SMP	24, 58
CICS	105	ITF	124	STAT/BASI	C 125
CMS	99	JCL	22, 56, 123	SYS1.LOGR	EC 24, 57
CRJE	25	JES	56	TCAM	18, 51
DITTO	121	LIOCS	84, 103	TCS	120
DL/I	107	MSSC	17, 51	TOLTEP	25, 58, 81
DMS	108	MTCS	113	TSO	58, 113
DSP	105	NCP	19, 53, 85	VANDL-1	108
DSS	23, 57	OLTEP	23, 57, 87	VIDEO/370	112
GIS	108	QTAM	84, 104	VIO	51
GPS, GSP	17, 50	RES	25	VSAM	15, 49
HASP II 4	56	RSCS	99	VS BASIC	114
IMS	110	RTAM	18	VTAM	18, 52, 84

.

Part 1. Subject Code Listings

SUBJECT CODE DEFINITIONS - NUMERICAL INDEX

- 00 General System Information (basic System Summary, **Bibliographies**, all Configurators)
- 01 Machine System (CPU, Models, Channels, Console)
- 02 Card Readers and/or Punches, Control Units
- 03 Printers, Control Units
- 04 OCR, MCR (Optical/Magnetic Character Readers), **Control Units**
- 05 Magnetic Tape Units, Control Units
- 06 Display Equipment
- 07 DASD (Direct Access Storage Devices), Control Units
- 08 Other Devices, Control Units
- 09 Communications Systems or Equipment
- 10 Auxiliary Equipment (devices normally off-line)
- 13 Special Features Information
- 14 Custom Features and Supporting Programs
- 15 Physical Planning Information
- 20 Programming Systems General Information
- 21 Assembler
- 22 APL
- 23 BASIC
- 24 COBOL
- **25 FORTRAN**
- 26 ALGOL
- 28 RPG, RPG II
- 29 PL/I
- 30 Access Methods, Data Management, Storage/ **Communications Control Programs**
- Support Programs (e.g., Link Edit, Loader)
- 32 Utilities
- 33 Sort/Merge
- 34 System Planning, Generation, Installation, SMF; Storage or Performance Estimates, Release Guides
- Emulation, Simulation (catalogued by host system)
- 36 Control Program (e.g., Supervisor, JCL, IPL, Job Management, Data Areas, Checkpoint/Restart)
- 37 RAS (Reliability, Availability, Serviceability): Testing, Service Aids, Problem Determination
- 38 Remote Job Entry (RJE, CRJE, RAX, CRBE,...)
- 39 Time Sharing, Interactive Facilities (e.g., OS with TSO)
- 40 System Operation (e.g., messages & codes)
- 50 DB/DC
- 60 Industries General (industry bibliographies, etc.)
- Airlines (see Transportation)
- 62 Consultants
- 63 Distribution (e.g., apparel, food, agribusiness, hotels)
- 64 Education, Libraries
- 65 Engineering
- 67 Finance, Securities, Real Estate
- 69 Government, Federal
- 70 Government, State and Local
- 71 Insurance
- 72 Manufacturing
- 73 Media
- 74 Health
- 75 Process (e.g., forest products, petroleum, paint, textiles) 76 Public Utilities
- Securities (see Finance)
- 78 Transportation
- 79 Cross-Industry (see also 81-83 for selections)
- Information Management (see code 50)
- 81 Cross-Industry Management, Planning, Project Control
- 82 Cross-Industry Mathematics and Science
 83 Cross-Industry Simulation

- 85 Data Processing Introductory Manuals and Texts
- 87 Education Course Catalogs
- 89 Installation Forms and Supplies
- 95 EWS (Early Warning System)
- 97 PTF (Program Temporary Fix) Listings
- 99 SCP and Type I Program Listings

ALPHABETICAL CODE INDEX

Access Methods 30 Airlines 78 ALGOL 26 APL 22 Assembler 21

BASIC 23 Bibliographies 00,60

Card Equipment 02 Channels 01 Checkpoint/Restart 36 COBOL 24 Codes, system 40 Communications 09, 30 Configurators 00 Consoles 01 Construction 72 Consultants 62 36, 30 **Control Program** Course Catalogs 87 CPU 01 Cross-Industry 79-83 Custom Features 14

DASD 07 Data Areas 36 Data Management 30 50 (see Contents) DB/DC Display 06, 30 **Distribution Industries** 63

Education 64, 87 Emulation 35 Engineering 65 EWS 95

Finance Industry 67 Forms 89 FORTRAN 25

General Information 00, 20, 60 Government 69, 70 06, 30 Graphics

Health 74 Hotels, Motels 63

Information Management 30, 50 Information Retrieval 79 Insurance I/O Control Programs 30 IPL 36

JCL 36 Job Management -36

Legal 62 Libraries 64

ALPHABETICAL CODE INDEX

Link Edit 31 Loader 31

Magnetic Tape 05.30 Management Information 81 Manufacturing 72 82, 22 Mathematics 04, 30 MCR Media 73 Medical 74 Messages, system 40

04, 30 OCR Operation, system 40

Performance Estimates 34 Physical Planning 15 Planning 34, 30, 00, 81 PL/I 29 Printers 03 Problem Determination 37 Process Industries -75 81 Project Control PRPQ 20-83 PSHRPQ 14 PTF 97 **Public Utilities** 76

RAS 37 Real Estate 67 Release Guides 34 Remote Job Entry 38 RPG 28 RPO 14

Science 82 **SCP** Listings 99 67 Securities Service Aids 37 Simulation 35,83 SMF 34 Sort/Merge 33 Special Features 13
 Statistics
 79, 82, 65

 Storage
 01, 30, 34
 Supervisor 36 Support Programs 31 System Generation 34 System Installation 34 System Management Facility 34 System Messages & Codes 40 System Operation 40 System Planning 34

Teleprocessing 09, 30 Testing 37 **Text Processing** 73, 79 Time Sharing 39 Transportation 78 **Type I Listings** 99

Utilities 32,76 MACHINES (00-15)

	L
00 <u>General</u> System	em Information
*********	T.N. 070004 (276 07000 07044) NY
**GA 22-7001	IBM SYSTEM/370 SYSTEM SUNNARY
**GA33-1511	IBM SYSTEM/370 MODEL 115 CONFIGURATOR
**GA 33-1507	IBM SYSTEM/370 MODEL 125 CONFIGURATOR
**GA 33-3014	IBM SYSTEM/370 MODEL 135 CONFIGURATOR
**GA22-6957	IBM SYSTEM/370 MODEL 155 CONFIGURATOR
**GA 22-7013	SYSTEM/370 MODEL 158 CONFIGURATOR
**GA22-6956	IBM SYSTEM/370 NODEL 165 CONFIGURATOR
**GA 22-7014	SYSTEM/370 MODEL 168 CONFIGURATOR
**GA22-6944	IBM SYSTEM/360 AND SYSTEM/370 NODEL 195 CONFIGURATOR
**GA 22-7002	SYSTEM/370 INPUT/OUTPUT CONFIGURATOR
**GA 24-3090	IBM TELEPROCESSING SYSTEMS SUMMARY
**GA 24-3045	IBM 1030 CONFIGURATOR
**GA21-9001	IBM 1060 CONFIGURATOR
**GA 27-3021	IBM 2790 CONFIGURATOR
**GA33-1513	IBM 3115 PROCESSING UNIT INTEGRATED COMMUNICATIONS ADAPTER
	CONFIGURATOR
**GA33-1508	IBM 3125 PROCESSING UNIT INTEGRATED COMMUNICATIONS ADAPTER:
	CONFIGURATOR MANUAL
**GA 22-6822	IBM SYSTEM/360 AND SYSTEM/370 BIBLIOGRAPHY
**GF 20- 8172	BIBLIOGRAPHY OF DATA PROCESSING TECHNIQUES
01 Machine Syst	en
**GA22-7000	IBM SYSTEM/370 PRINCIPLES OF OPERATION
**GX20-1850	SYSTEM/370 REFERENCE SUMMARY CARD
**GX26-1587	DECIMAL/HEXADECIMAL INTEGER CONVERSION CHART
**GX 26-1588	DECIMAL/HEXADECIMAL FRACTION CONVERSION CHART
**GX 20-1787	DEBUGGING AID
	DIRECT EVALUATION OF FLOATING POINT NUMBERS IN HEXADECIMAL
**GA 27-2772	A UPS INSTALLATION PLANNING GUIDE
**GA27-2771	A GUIDE TO 50 HERTZ UPS SELECTION
**GA 27-2770	A JUIDE TO 60 HERTZ UPS SELECTION
**GA33-1510	IBM SYSTEM/370 MODEL 115 FUNCTIONAL CHARACTERISTICS
**GA 33-1514	OPERATOR'S LIBRARY SYSTEM/370 MODEL 115 PROCEDURES
**GA33-1516	IBM SYSTEM/370 MODEL 115 CHANNEL CHARACTERISTICS
**GA 33-1506	IBM SYSTEM/370MODEL 125 FUNCTIONAL CHARACTERISTICS
**GA33-1509	OPERATOR'S LIBRARY: SYSTEM/370 MODEL 125 PROCEDURES
**GA 33-1512	IBM SYSTEM/370 MODEL 125 CHANNEL CHARACTERISTICS
**GA 33-3005	IBM SYSTEM/370 MODEL 135 FUNCTIONAL CHARACTERISTICS
**GA33-3010	IBM SYSTEM/370 MODEL 135 CHANNEL CHARACTERISTICS
**GC 20-1738	A GUIDE TO THE IBM SYSTEM/370 MODEL 135
**GC38-0,005	OPERATOR'S LIBRARY: SYSTEM/370 MODEL 135 PROCEDURES
**GA 24-3557	IBM SYSTEM/370 MODEL 145 FUNCTIONAL CHARACTERISTICS
**GA 24-3573	IBM SYSTEM/370 MODEL 145 CHANNEL CHARACTERISTICS
**GC 20-1734	A GUIDE TO THE IBM SYSTEM/370 MODEL 145
**GC 38-0015	IBM SYSTEM/370 MODEL 145 OPERATING PROCEDURES
**GA22-6942	IBM SYSTEM/370 MODEL 155 FUNCTIONAL CHARACTERISTICS
**GA 22- 6962	IBM SYSTEM/370 MODEL 155 CHANNEL CHARACTERISTICS
**GA22-6966	IBM SYSTEM/370 MODEL 155 OPERATING PROCEDURES
**GC 20-1729	A GUIDE TO THE IBM SYSTEM/370 MODEL 155
**GA22-7011	IBM SYSTEM/370 MODEL 158 FUNCTIONAL CHARACTERISTICS
**GA 22-7012	IBM SYSTEM/370 MODEL 158 CHANNEL CHARACTERISTICS
** GC 20 - 1 754	A GUIDE TO THE IBM SYSTEM/370 MODEL 158
**GC38-0025	IBM SYSTEM/370 MODEL 158 OPERATING PROCEDURES
**GA22-6935	IBM SYSTEM/370 MODEL 165 FUNCTIONAL CHARACTERISTICS
**GA 22-6969	IBM SYSTEM/370 MODEL 165 OPERATING PROCEDURES
**GC 20 - 1 730	A GUIDE TO THE IBM SYSTEM/370 MODEL 165
**GX22-6984	IBM SYSTEM/370 MODEL 165 OPERATORS REFERENCE CARD
**GA22-7010	SYSTEM/370 MODEL 168 FUNCTIONAL CHARACTERISTICS MANUAL
**GC 20-1 755	A GUIDE TO THE IBM SYSTEM/370 MODEL 168
**GC38-0030	SYSTEM/370 MODEL 168 OPERATING PROCEDURES
**GA 22-6943	IBM SYSTEM/360 AND SYSTEM/370 MODEL 195 FUNCTIONAL
	CHARACTERISTICS
**GA 22-6954	IBM SYSTEM/360 AND SYSTEM/370 MODEL 195 OPERATING PROCEDURES
**GA 22-6877	IBM SYSTEM/360 COMPONENT DESCRIPTIONS AND OPERATING
	PROCEDURES IBM 1052 PRINTER-KEYBOARD MODEL 7 WITH
	IBM 2150 CONSOLE
**GA 24-3552	IBM 3210 CONSOLE PRINTER-KEYBOARDS COMPONENT DESCRIPTION
**GA24-3550	IBM 3215 CONSOLE PRINTER-KEYBOARD COMPONENT DESCRIPTION

02 Card Readers	and/or Punches, Control Units
**GA 21-9025	IBM 1442-N1 AND N2 COMPONENT DESCRIPTION AND OPERATING
**GA 21-9026	PROCEDURES - SRL MANUAL IBM 2501 MODELS B1 AND B2 COMPONENT DESCRIPTION AND
**GA21-9027	OPERATING PROCEDURES IBM 2520-B1, B2, AND B3, COMPONENT DESCRIPTION AND OPERATING
**GA 21-9033	PROCEDURES - SRL MANUAL IBM SYSTEM/360 COMPONENT DESCRIPTION AND OPERATING
**GA 26-5893	PROCEDURES, IBM 2540 CARD READ PUNCH - SRL MANUAL IBM SYSTEM/360 AND SYSTEM/370 COMPONENT DESCRIPTION AND OPERATING PROCEDURES: IBM 2560 MULTI-FUNCTION CARD MACHINE
**GA21-9144	IBM 2596 CARD READ PUNCH PROGRAMMER'S REFERENCE MANUAL AND OPERATOR'S GUIDE - SYSTEMS REFERENCE LIBRARY
**GA21-9124	IBM 3504 CARD READER/IBM 3505 CARD READER AND IBM 3525 CARD PUNCH SUBSYSTEM
**GA21-9167	IBM SYSTEM/370: 5425 MULTI-FUNCTION CARD UNIT PROGRAMMER'S REFERENCE MANUAL AND OPERATOR'S GUIDE
<u>03 Printers, Con</u>	trol Units
**GA 24-3073	IBM 1403 PRINTER COMPONENT DESCRIPTION
**GA24-3120	IBM 1443 PRINTER MODELS 1 THROUGH 4 AND N1, AND 1445 PRINTER
11 - F	MODELS 1 AND N1: COMPONENT DESCRIPTION
**GA 24-3312	IBM 2821 CONTROL UNIT COMPONENT DESCRIPTION
**GA 33-1515	IBM 3203 PRINTER COMPONENT DESCRIPTION AND OPERATOR'S GJIDE
**GA 24-3543	IBM 3211 PRINTER 3216 INTERCHANGEABLE TRAIN CARTRIDGE AND 3811 PRINTER CONTROL UNIT COMPONENT DESCRIPTION AND OPERATOR'S GUIDE
**GA 26-1633	FORMS DESIGN REFERENCE GUIDE FOR THE IBM 3800 PRINTING SUBSYSTEM.
**GC 20 - 1775	CONCEPTS OF THE IBM 3800 PRINTING SUBSYSTEM
**GC 20-1750	IBM 3881 OPTICAL MARK READER - FORMS KIT
04 OCR. MCR. Con	trol Units
**GA 24-1499 **GA 24-3542	IBM 1219 READER SORTER IBM 1419 MAGNETIC CHARACTER READER IBM 1255 MAGNETIC CHARACTER READER MODELS 1, 2, AND 3 COMPONENT DESCRIPTION
**GA 24-3500	IBM 1259 MAGNETIC CHARACTER READER COMPONENT DESCRIPTION
**GA 19-0036	PAPER AND PRINT QUALITY REQUIREMENTS FOR IBM 1270 AND 1275 Optical reader sorters
**GA19-0034	IBM 1275 OPTICAL READER SORTER FOR SYSTEM/360 AND SYSTEM/370
**GA 21-9064	IBM SYSTEM/360 COMPONENT DESCRIPTION AND OPERATING PROCEDURES IBM 1287 OPTICAL READER
**GA 21-9139	IBM 1287 OPTICAL READER MODEL 5: GENERAL INFORMATION
**GA21-9 1 50	IBM SYSTEM/360 AND SYSTEM/370 COMPONENT DESCRIPTION AND
++CY 00 -170 1	OPERATING PROCEDURES: IBM 1287 OPTICAL READER, MODEL 5
**GX 20 - 174 1 **GX 20 - 1759	IBM 1287 OPTICAL READER DOCUMENT TRACING GUIDE IBM 1287 OPTICAL READER DESIGN FORMATS
**GA19-0049	IBM 5267 OFFICER READER DESIGN FORMATS
	OPERATING PROCEDURES: IBM 1288 OPTICAL PAGE READER, MODEL 1
**GA 21-9081	IBM SYSTEM/360 COMPONENT DESCRIPTION IBM 1288 Optical page reader model 1
**GX21-9106	IBM 1288 DOCUMENT GAUGE FOR MACHINE SETUP
**GC20-1686	OCR INPUT PREPARATION GUIDE FOR THE IBM 1287/1288 OPTICAL
**GC20-1733	CHARACTER READERS IBM 1287/1288 OCR ERROR RECOVERY GUIDE
**GC 20-1739	HANDPRINTING CONSIDERATIONS FOR THE IBM 1287/1288
	OPTICAL CHARACTER READERS
**GA 21-9143	IBM 3881 OPTICAL MARK READER MODELS 1 AND 2 REFERENCE MANUAL AND OPERATOR'S GUIDE
**GC 20-1 751	IBM 3881 OPTICAL MARK READER SYSTEMS DESIGN GUIDE
**GA 21-9147	IBM 3886 OPTICAL CHARACTER READER MODEL I REFERENCE MANUAL
**GA 21-9148	IBM 3886 OPTICAL CHARACTER READER INPUT DOCUMENT DESIGN GUIDE AND SPECIFICATIONS
**GA21-9154	IBM 3886 OPTICAL CHARACTER READER MODEL 2 COMPONENT Reference manual
**GC20-1760	IBM 3886 OPTICAL CHARACTER READER FORMS KIT
**GA 24-3612	IBM 3890 DOCUMENT PROCESSOR MACHINE AND PROGRAMMING DESCRIPTION
**GA 24-3619 **GX 20-1972	3890 DOCUMENT PROCESSOR OPERATOR'S GUIDE IBM 3890 DOCUMENT PROCESSOR REFERENCE SUMMARY

**GA 32-0006	
** GA JZ ** 0000	TAPE SPECIFICATIONS FOR IBM ONE-HALF INCH TAPE DRIVES AF 556 AND 800 BPI AND 3200 FCI
**GA22-6866	SYSTEM/360 COMPONENT DESCRIPTIONS: 2400-SERIES MAGNETIC TAPE UNITS, 2803/2804 TAPE CONTROLS, AND 2816 SWITCHIN MODEL 1
**GX 22-6837 **GX 35-5001	2401 - 2404 AND 2415 MAGNETIC TAPE UNITS IBM SYSTEM/360/370 REFERENCE DATA 2401-2404, 2415, 2420, AND 3420 MAGNETIC TAPE UNITS
**GA 32-,0007 **GA 27-2726	COMPONENT DESCRIPTION IBM 2420 MODEL 5 MAGNETIC TAPE UNI IBM SYSTEM/360 COMPONENT DESCRIPTION IBM 2495 TAPE
**GA32-0015	CARTRIDGE READER IBM 3410/3411 MAGNETIC TAPE SUBSYSTEM COMPONENT SUMMARY
**GA 32-0022	MANUAL IBM 3410/3411 MAGNETIC TAPE SUBSYSTEM COMPONENT DESCRIPT MANUAL
**GA 32-0020 **GA 32-0021	3803/3420 MAGNETIC TAPE SUBSYSTEMS IBM 3803-2/3420 MAGNETIC TAPE SUBSYSTEMS SUBSYSTEM DESCRIPTION
**GA 27-270 1	IBM SYSTEM/360 COMPONENT DESCRIPTION IBM 2250 DISPLAY UNIT MODEL 1
**GA27-2702	IBM SYSTEM/360 COMPONENT DESCRIPTION IBM 2250 DISPLAY UNIT MODEL 2 IBM 2840 DISPLAY CONTROL MOD
**GA 27-2,721	IBM SYSTEM/360 COMPONENT DESCRIPTION IBM 2250 DISPLAY UN MODEL 3 IBM 2840 DISPLAY CONTROL MODEL 2
**GA 27-2700	IBM SYSTEM/360 COMPONENT DESCRIPTION: IBM 2260 DISPLAY STATION
**GA 27-2731	IBM 2848 DISPLAY CONTROL IBM SYSTEM/360 COMPONENT DESCRIPTION IBM 2265 DISPLAY STATION IBM 2845 DISPLAY CONTROL
**GA27-2730	COMPONENT DESCRIPTION IBM 2285 DISPLAY COPIER
07 DASD, Control	Units
**GA 26-3633	DATA CELL HANDLING GUIDE
**GA26-5756 **GA26-1620	IBM DISK PACK AND CARTRIDGE HANDLING PROCEDURES REFERENCE MANUAL FOR IBM INTEGRATED STORAGE CONTROL
**GA 22-6895	IBM SYSTEM/360 COMPONENT DESCRIPTIONS - 2820 STORAGE CONTROL AND 2301 DRUM STORAGE
**GX20-1705	2311 MODEL 1 DISK STORAGE DRIVE CAPACITY AND TRANSMISSID TIME: REFERENCE SUMMARY
**GA 26-3599	IBM SYSTEM/360 COMPONENT DESCRIPTIONS - 2314 DIRECT ACCE STORAGE FACILITY AND 2844 AUXILIARY STORAGE CONTROL
**GX20-1710	IBM 2314 DIRECT ACCESS STORAGE FACILITY CAPACITY AND TRANSMISSION TIME REFERENCE CARD
**GA 26-1606 **GA 26-1589	IBM 2319 DISK STORAGE - A-SERIES, COMPONENT DESCRIPTION COMPONENT SUMMARY-2835 STORAGE CONTROL
**GA26-5988	2305 FIXED HEAD STORAGE IBM SYSTEM/360 COMPONENT DESCRIPTIONS2841 AND
**GA 26-1615	ASSOCIATED DASD INTRODUCTION IBM 3330 A-SERIES DISK STORAGE - SYSTEM LIB
**GA 26-1630	IBM 3330 SERIES DISK STORAGE MODEL 1 TO MODEL 11 (ELEVEN CUSTOMER CONVERSION GUIDE
**GX20-1920	IBM 3330 SERIES DISK STORAGE (3333 MODELS 1 AND 11. 3330 MODELS 1, 2 AND 11): REFERENCE SUMMARY
**GA26-1619	IBM 3340 COMPONENT SUMMARY
**GA 26- 1625 **GA 26- 1592	IBM 3348 DATA MODULE HANDLING PROCEDURES REFERENCE MANUAL FOR IBM 3830 STORAGE CONTROL AND IBM 33.
· · · ·	DISK STORAGE
**GA 26-1617 **GA 32-0028	REFERENCE MANUAL FOR IBM 3830 STORAGE CONTROL MODEL 2 INTRODUCTION TO THE IBM 3850 NASS STORAGE SYSTEM (MSS)
<u>08 Other Device</u>	s, Control Units
**GA21-9182	THE IBM DISKETTE FOR STANDARD DATA INTERCHANGE
**GA26-4187	DISKETTE HANDLING PROCEDURES
**GA 24-3388	IBM 2671 PAPER TAPE READER, IBM 2822 PAPER TAPE READER CONTROL - COMPONENT DESCRIP
**GA 33-4500	IBM SYSTEM/360 COMPONENT DESCRIPTIONS - 2826 PAPER TAPE CONTROL UNIT 1017 PAPER TAPE READER 1018 PAPER TAPE PU
	, ,

	**GA 21-9197	IBM 3540 DISKETTE INPUT/OUTPUT UNIT OPERATOR'S GUIDE AND
	**GC21-5072	PROGRAMMER'S REFERENCE MANUAL DOS/VS SYSTEM INFORMATION FOR IBM 3540 DISKETTE INPUT/OUTPUT
	**GA21-9152	UNIT IBM 3740 DATA ENTRY SYSTEM - SYSTEM SUMMARY AND INSTALLATION PHYSICAL PLANNING
	*********	3741 DATA STATION OPERATOR'S GUIDE
	**GA 21-9131	IBM 3741 DATA STATION OPERATOR'S GOIDE
	**GA 21-9183 **GA 21-9194	IBM 3741 DATA STATION REPERENCE HANNAL IBM 3741 MODELS 3 AND 4 PROGRAMMABLE WORK STATION
	**GA 21-9196	PROGRAMMING REFERENCE MANUAL IBM 3741 MODELS 3 AND 4 PROGRAMMABLE WORK STATION
		GENERAL INFORMATION
		IBM 3741 PROGRAMMABLE WORK STATION MODELS 3-4 REFERENCE CARD
		IBM 3741/3742 REFERENCE CARD 3742 DUAL DATA STATION OPERATOR'S GUIDE
	**GA21-9136	IBM 3742 DUAL DATA STATION OPERATOR'S GOIDE
		IBM 3742 DUAL DATA STATION REFERENCE MANUAL & OPERATOR'S GUIDE
	**GX21-9171	IBM 3747 DATA CONVERTER REFERENCE CARD
	09 Communications	Systems or Equipment
	Note: Some of the	e equipment below may be used for either remote or local communications.
	**GA27-3099	SYSTEM NETWORK ARCHITECTURE - SYSTEM SUMMARY
	**GA 27-3004 **GA 27-3093	GENERAL INFORMATION - BINARY SYNCHRONOUS COMMUNICATIONS SYNCHRONOUS DATA LINK CONTROL GENERAL INFORMATION
	**GA21-9028	IBN 357/1030/2790 BADGE SPECIFICATIONS
	**GA 24-1029	IBN 1001 DATA TRANSMISSION SYSTEM
	**GA24-3018	IBM 1030 DATA COLLECTION SYSTEM
	**GA 21-9041	IBM 1035 COMPONENT DESCRIPTION AND OPERATING PROCEDURES
	**GA24-3020	IBM 1050 REFERENCE DIGEST
	**GA 24-3125	IBM 1050 OPERATOR'S GUIDE
	**GA24-3471	IBM 1050 SYSTEM SUMMARY
	**GA 24-3474	IBM 1050 DATA COMMUNICATION SYSTEM PRINCIPLES OF OPERATION
	**GA 24-3034	IBM 1060 DATA COMMUNICATIONS SYSTEM
	**GA24-3266	IBM 1092 AND 1093 PROGRAMMED KEYBOARDS
	**GA 22-6864	IBM 2701 DATA ADAPTER UNIT COMPONENT DESCRIPTION
	**GA 22-6846	IBM SYSTEM/360 COMPONENT DESCRIPTION IBM 2702 TRANSMISSION CONTROL
	**GA27-2703 **GA27-2704	IBM 2703 TRANSMISSION CONTROL COMPONENT DESCRIPTION IBM SYSTEM/360 COMPONENT DESCRIPTION IBM 2711 LINE
		ADAPTER UNIT
	**GA 24-3426	IBM 2712 REMOTE MULTIPLEXOR
	**GA27-3029	2721 PORTABLE AUDIO TERMINAL
	**GA 27-3039	IBM 2721 PORTABLE AUDIO TERMINAL OPERATOR'S HANDBOOK
	**GA 24-340 3	IBM 2740 COMMUNICATION TERMINALS MODEL 1 AND 2 COMPONENT DESCRIPTION
	**GA24-3415	IBM 2741 COMMUNICATION TERMINAL
	**GA 27-3001	IBM 2740/2741 COMMUNICATIONS TERMINAL - OPERATOR'S GUIDE
	**GA 27-3011 **GA 27-3013	IBM 2760 OPTICAL IMAGE UNIT COMPONENT DESCRIPTION
		SYSTEM COMPONENTS: IBM 2770 DATA COMMUNICATION SYSTEM
	**GA27-3038 **GA27-3005	OPERATOR'S GUIDE: IBM 2770 DATA COMMUNICATION SYSTEM IBM 2780 DATA TRANSMISSION TERMINAL - COMPONENT DESCRIPTION
	**GA 27-3005	IBH 2780 DATA TRANSMISSION TERMINAL - COMPONENT DESCRIPTION IBM 2790 DATA COMMUNICATION SYSTEM COMPONENT DESCRIPTION
	**GA 27-3015	IBM 2790 SYSTEM SUMMARY
	**GA 27-3035	IBM 2790 DATA COMMUNICATION SYSTEM OPERATOR'S GUIDE
	**GA 27-2739	AN INTRODUCTION TO THE IBM 3270 INFORMATION DISPLAY SYSTEM
	**GA 27-2742	OPERATOR'S GUIDE FOR IBM 3270 INFORMATION DISPLAY SYSTEMS
	**GA27-2749	IBM 3270 INFORMATION DISPLAY SYSTEM COMPONENT DESCRIPTION
	**GA 27-2750	IBM 3270 PROBLEM DETERMINATION GUIDE
	**GX20-1878	IBM 3270 INFORMATION DISPLAY SYSTEM REFERENCE SUMMARY
	**GA27-3086	GUIDE TO USING THE IBM 3704 COMMUNICATIONS CONTROLLER CONTROL PANEL
:	**GA27-3091	IBM 3704 OPERATOR REFERENCE SUMMARY
- 1 9	**GC 30-3004	IBM 3704 AND 3705 COMMUNICATIONS CONTROLLERS PRINCIPLES OF
		OPERATION
	**GC 30-3020	TELEPROCESSING PREINSTALLATION GUIDE FOR IBM 3704 AND 3705 COMMUNICATIONS CONTROLLERS
	**GC 30- 3021	TELEPROCESSING INSTALLATION RECORD FOR IBM 3704 AND 3705 CONMUNICATIONS CONTROLLERS
	**GA 27-3051	INTRODUCTION TO THE 3704 & 3705 COMMUNICATIONS CONTROLLERS
	**GA27-3087	GUIDE TO USING THE IBM 3705 CONTROL PANEL
	**GA 27-3092	IBM 3705 OPERATOR REFERENCE SUMMARY
	**GR29-0296	IBM 3705 EMULATION - REFERENCE CARD
	**GA 27-3043	IBM 3735 PROGRAMMABLE BUFFERED TERMINAL CONCEPT AND APPLICATION
	**GA 27-306 1	IBM 3735 PROGRAMMABLE BUFFERED TERMINAL OPERATOR'S GUIDE

	·
**GA 18-2000	IBM 3767 COMMUNICATION TERMINAL OPERATOR'S GUIDE
**GA 27-3096	IBM 3767 MODELS 1 & 2 COMMUNICATION TERMINAL COMPONENT DESCRIPTION
**GA 27-3104	3767 COMMUNICÁTION TERMINAL CUSTOMER SITE PREPARATION GUIDE
**GA27-3106 **GC30-3026	OPERATOR'S INTRODUCTION TO THE 3767 COMMUNICATION TERMINAL IBM 3767 COMMUNICATION TERMINAL SETUP INSTRUCTIONS
**GA 27-3097	IBM 3770 DATA COMMUNICATION SYSTEM SYSTEM COMPONENTS
**GA27-3103	3770 DATA COMMUNICATION SYSTEM CUSTOMER SITE PREPARATION GUIDE
**GA27-3094	OPERATING PROCEDURES GUIDE: IBM 3774 AND 3775 COMMUNICATION TERMINALS
**GA27-3095	REFERENCE CARD: IBM 3774 AND 3775 COMMUNICATION TERMINALS
**GA 27-3063	CONPONENT INFORMATION FOR THE IBM 3780 DATA COMMUNICATION TERMINAL
**GA 27-3058	IBM 3872 MODEM USER'S GUIDE
**GA27-3062	IBM 3872 MODEM PROBLEM DETERMINATION CARD
**GA 33-0002 **GA 33-0001	IBM 3874 MODEM USER'S GUIDE IBM 3875 MODEM USER'S GUIDE
**GA36-0001	IBN 4872 NODEN NODEL 1
**GA 36-0004	IBM 4872 MODEM MODELS 2 AND 3
**GA 34-0,016	IBM 5275 DIRECT NUMERICAL CONTROL STATION INTRODUCTION AND COMPONENT DESCRIPTION
**GA27-2712	COMPONENT DESCRIPTION: IBM 7770 AUDIO RESPONSE UNIT MODEL 3
<u>10 Auxiliary Equ</u>	
**GA 22-6951	IBM 50 MAGNETIC DATA INSCRIBER OPERATOR'S GUIDE
**GA27-2725 **GA21-9078	IBM 50 MAGNETIC DATA INSCRIBER COMPONENT DESCRIPTION IBM 5486 CARD SORTER OPERATOR'S GUIDE
<u>13 Special Featu</u>	res
**GA 22-6983	SYSTEM/370 SPECIAL FEATURE: CHANNEL-TO-CHANNEL ADAPTER
**GA 33-300 7	IBM SYSTEM/370 MODEL 135-TERMINAL ADAPTER TYPE I MODEL II (FOR ICA): SPECIAL FEATURE DESCRIPTION SYSTEM LIBRARY MANUAL
**GA 33-3008	IBM SYSTEM/370 MODEL 135 TERMINAL ADAPTER TYPE III FOR ICA: SPECIAL FEATURE DESCRIPTION
**GA 33-3009	IBM SYSTEM/370 MODEL 135-SYNCHRONOUS DATA ADAPTER TYPE II (FOR ICA): SPECIAL FEATURE DESCRIPTION
**GA 33-3011	IBM SYSTEM/370 MODEL 135 - TELEGRAPH ADAPTER TYPE II (FOR ICA): SPECIAL FEATURE DESCRIPTION MANUAL
**GA 22-7017	IBM SYSTEM/370 MODEL 155 II DYNAMIC ADDRESS TRANSLATION FACILITY
**GA 22−6955	IBM SYSTEM/370 SPECIAL FEATURE DESCRIPTION: 709/7090/7094/7094 II COMPATIBILITY FEATURE FOR IBM SYSTEM/370 MODEL 165
**GA22-6,958	IBM SYSTEM/370 SPECIAL FEATURE DESCRIPTION: 7070/7074 COMPATIBILITY FEATURE FOR IBM SYSTEM/370 MODELS 165, 165II, & 168
**GA22-6963	IBM SYSTEM/370 SPECIAL FEATURE DESCRIPTION 7080 COMPATIBILITY FEATURE FOR IBM SYSTEM/370 MODELS 165, 16511, & 168
**GA22-7016	IBM SYSTEM/370 MODEL 165 II DYNAMIC ADDRESS TRANSLATION FACILITY
**GA 24-3342	BATCH NUMBERING FEATURE FOR IBM 1241 AND 1419 MAGNETIC INK CHARACTER RECOGNITION READERS
**GA 27-2774	A GUIDE TO USING THE TEST REQUEST FEATURE ON IBM 3270 INFORMATION DISPLAY SYSTEMS
**GA 26-1632	IBM 3340 DISK/STORAGE - FIXED HEAD PEATURE USERS GUIDE
**GC20-1767	OPTICAL MARK READ/CARD PRINT APPLICATION SOLUTIONS IBM 3504 and 3505 CARD READERS IBM 3525 CARD PUNCH
<u>14 Custom Featur</u>	es and Supporting Programs
**GA34-1507	IBM SYSTEM/7-360/370 CHANNEL ATTACHMENT: GENERAL INFORMATION MANUAL, RPQ D08112
**GA09-1600	IBM 3270 INFORMATION DISPLAY SYSTEM CUSTOM FEATURE DESCRIPTION: 129-3270 ATTACHMENT (RPQ 8T0093)
**GX09-1000	IBM 129-3270 OPERATOR'S REFERENCE SUMMARY
**GX09-1001	IBM 129-3270 (RPQ 8T0105) OPERATOR'S REFERENCE SUMMARY
**GA 27-3066	SUPPLEMENTARY OPERATOR'S AND PROGRAMMER'S GUIDE INFORMATION
**GA24-3590	CARD IBM 3735 WITH IBM 129 CARD DATA RECORDER (RPQ#EB1935) IBM 1972 MODEL 3 PRODUCTION TERMINAL 1972 MODEL 4
	INSTRUCTION CONSOLE OPERATOR'S GUIDE

**GL21-9071	IBN 2501 CARD READER, MODELS A AND B RPQ FEATURES
**GA26-1599	IBM 2730 MODEL 1 TRANSACTION VALIDATION TERMINAL, IBM 2968
	MODEL 9 AND MODEL 12 RECEIVER-TERMINAL CONTROL UNIT
**GX26-1618	IBM 2730 TRANSACTION VALIDATION TERMINAL - REFERENCE CARD
**GA27-2737	IBM 2909-3 ASYNCHRONOUS DATA CHANNEL RPQ F13299
	CUSTOM FEATURE DESCRIPTION
**GL22-6937	SYSTEM/360 AND SYSTEM/370 CUSTOM FEATURE DESCRIPTION:
	2914 SWITCHING UNIT MODEL 1 - RPQ 880882
**GL22-7025	2914 STORAGE CONTROL INTERFACE SWITCH MODEL 2 (RPQ 8P0290)
	PRODUCT DESCRIPTION AND PHYSICAL PLANNING
**GL24-3570	IBM 2946 TERMINAL CONTROL SUBSYSTEM
	COMPONENT DESCRIPTION AND OPERATING GUIDE
**GC B8-6796	IEM 2947-4 CHECK COLLECTION CONTROLLER (RPQ #888264)
	SEQUENTIAL ACCESS METHOD (CSAM) MAIN MODULE-DOS
	MICROFICHE LISTING, PROG. NO. 5799-WAF
**GCB8-6797	IBM 2947-4 CHECK COLLECTION CONTROLLER (RPQ #888264)
	SEQUENTIAL ACCESS HETHOD (CSAM) ERR MODULE-DOS
++0000 (700	MICROFICHE LISTING - PROGRAM NUMBER 5799-WAF
**GCB8-6798	IBM 2947-4 CHECK COLLECTION CONTROLLER (RPQ #888264)
	SEQUENTIAL ACCESS METHOD (CSAM) MAIN MODULE-OS
******	NICROFICHE LISTING - PROGRAM NUMBER 5799-WAG
**GC B 8-6799	IBM 2947-4 CHECK COLLECTION CONTROLLER (RPQ #888264)
	SEQUENTIAL ACCESS METHOD (CSAM) ERR MODULE-OS
******	MICROFICHE LISTING - PROGRAM NUMBER 5799-WAG USER'S GUIDE FOR THE IBM 2947-4 CHECK COLLECTION CONTROLLER
**GC28-6687	SEQUENTIAL ACCESS METHOD PROGRAM SUPPORTING RPQ 888264
	PROGRAM NUMBERS 5799-WAF, 5799-WAG
**GL22-6979	IBM 2947 MODEL 4 CHECK COLLECTION CONTROLLER (RPQ 888264)
++66222-6979	FUNCTIONAL CHARACTERISTICS - REFERENCE MANUAL
**G¥28-6688	INTERNAL LOGIC MANUAL FOR THE IBM 2947-4 CHECK COLLECTION
++G120 0000	CONTROLLER SEQUENTIAL ACCESS METHOD - PROGRAM SUPPORT
	RPQ 888264 - PROGRAM NUMBERS 5799-WAF 5799-WAG
**GL24-3618	2956 NODEL 8 CARD READER RPQ 810582 CUSTOM UNIT
	DESCRIPTION AND PHYSICAL PLANNING
**GA 27-2758	IBM 3270 INFORMATION DISPLAY SYSTEM CUSTOM FEATURE
	DESCRIPTION, DUAL CASE CHARACTER SET RPQ 8K0366
**GA 27-2775	IBM 3270 INFORMATION DISPLAY SYSTEM CUSTOM FEATURE
	DESCRIPTION SIGNATURE DISPLAY (RPQS 700010, 8K0438)
**GH19-7024	IBM 3277 DISPLAY STATION CUSTOM FEATURE DESC, 1980-C24
	PRINTER ATTACHMENT RPO U58950
**GA27-2752	IBM 3284/3286 PRINTER CUSTOM FEATURE DESCRIPTION MARGIN STOP
	VARIABLE RPQ #EB3995
**GA 27-2753	IBM 3284/3286 PRINTER CUSTOM FEATURE DESCRIPTION VERTICAL
	FORMS INDEX CONTROL (RPQ EB4324)
**GA 27-2 <i>]</i> 73	IBM 3284/3286 PRINTER CUSTOM FEATURE DESCRIPTION: FORMS
	TRACTOR (RPQ WD 4031)
**S¥30-3006	IBM 3705 EMULATION PROGRAM GENERATION AND LOGIC MANUAL FOR
	PROGRAM SUPPORT FOR HARDWARE RPQ M26099 SABRE LINE CONTROL
**SY 30-3014	IBM 3705 EMULATION PROGRAM GENERATION AND LOGIC
	MANUAL FOR RPQ 858663, PLOTTER ADAPTER - PSHRPQ P85008 -
	PROG. NO. 5799-WFA
**GA 27-3069	SUPPLEMENTARY OPERATOR'S AND PROGRAMMER'S GUIDE INFORMATION
++0107 2072	IBM 3735 WITH IBM KEYPAD UNIT AND FILE SEARCH (RPQ #853102)
**GA 27-3073	IBM 3735 WITH AUTO FDP EXECUTION RPQ #MB7057 OPERATOR'S CARD
**GA 21-9224	IBM 3740 DATA ENTRY SYSTEM ASCII RPQ REFERENCE MANUAL
*************	SUPPORTING RPQS S40064, S40075, and S40081
**GA 33-30 16	IBM 3740 DATA ENTRY SYSTEM SPECIAL SELF-CHECK NUMBER DEVICE
************	CUSTOM UNIT DESCRIPTION RPQS USA WE0408, Z07465; WT X10260
**GA21-9221	IBM 3742 DUAL DATA STATION FUNCTION CONTROL FEATURE
**GA 36-0002	REFERENCE MANUAL SUPPORTING RPQ 843866 IBM 4481 FILM READER/RECORDER
**GA36-0003	4481 FILM READER/RECORDER PROGRAMMER'S GUIDE
**GA 34-1511	SYSTEM/370 IBH 5098-N05 SENSOR BASED CONTROL UNIT GENERAL
GROT (211	INFORMATION MANUAL
**GA 34-1531	IBM 5275 MACHINE TOOL CONTROL UNIT (NCU) ACCESSORY RP2
	D08286: GENERAL INFORMATION MANUAL
**GA 33-3015	REFERENCE MANUAL FOR IBM 5985 COLOR DISPLAY CONTROL UNIT
	MODEL HO2 AND IBM 5941 DISPLAY CONSOLE, MODEL HO2 (SEE
	ABSTRACT FOR RPQS)
**GA 27-2740	IBM 7412 MODEL 1, CONSOLE, CUSTON SYSTEMS RPQ AA2846,
	CUSTOM FEATURE DESCRIPTION
**GL22-7015	IBM 7441-1/1980-9 CUSTOM TERMINAL FUNCTIONAL CHARACTERISTICS
	OPERATING PROCEDURES AND PHYSICAL PLANNING

15 Physical Planning

**GC 22-7004	TBM SYSTEM/370 INSTALLATION MANUAL PHYSICAL PLANNING
**GC19-0004	IBM SYSTEM/370 INSTALLATION MANUAL PHYSICAL PLANNING
**GX 22-6985	IBM PHYSICAL PLANNING TEMPLATE: SYSTEM/360 AND SYSTEM/370
	CHANNELS: 2860, 2870, AND 2880
**GX 22-6857	IBM PHYSICAL PLANNING TEMPLATE: SYSTEM/360 AND SYSTEM/370
++0x22-00J7	
****************	COMMUNICATIONS EQUIPMENT
**GA24-3435	PLANNING AND INSTALLATION OF A DATA COMMUNICATION SYSTEM
	USING IBM LINE ADAPTERS
** GA27-3006	IBM REMOTE MULTIPLEXERS AND COMMUNICATIONS TERMINALS
	INSTALLATION MANUAL - PHYSICAL PLANNING
**GX 27-2900	IBM PHYSICAL PLANNING TEMPLATE: COMMUNICATIONS TERMINALS
**GX22-6859	IBM PHYSICAL PLANNING TEMPLATE: SYSTEM/360 AND SYSTEM/370
	CONSOLES AND TERMINALS
**GX22-6858	IBM PHYSICAL PLANNING TEMPLATE: SYSTEM/360 AND SYSTEM/370
	DATA STORAGE DEVICES
**GX 22-6925	IBM PHYSICAL PLANNING TEMPLATE: SYSTEM/360 AND SYSTEM/370
GREE 0525	FIELD ENGINEERING FURNITURE AND TEST EQUIPMENT

** G X 22 - 6 86 0	IBM PHYSICAL PLANNING TEMPLATE: SYSTEM/360 AND SYSTEM/370
	MAGNETIC AND OPTICAL CHARACTER READERS
**GX22-685 5	IBM PHYSICAL PLANNING TEMPLATE: SYSTEM/360 AND SYSTEM/370
	MAGNETIC TAPE UNITS AND CONTROLS
**G X 22-6 834	PUNCHED CARD AND TAPE I/O AND PRINTERS, FOR SYSTEM/360 AND
	SYSTEM/370: IBM PHYSICAL PLANNING TEMPLATE
**G X 22- 7021	IBM PHYSICAL PLANNING TEMPLARE: SYSTEM/370 MODEL 125
**GX 22-7008	IBM PHYSICAL PLANNING TEMPLATE: SYSTEM/370 MODEL 135
**GX 22-7005	IBM PHYSICAL PLANNING TEMPLATE: SYSTEM/370 MODEL 145
**GX 22-7006	IBM PHYSICAL PLANNING TEMPLATE SYSTEM/370 MODEL 155
**GX 22-7000	IBM PHYSICAL PLANNING TEMPLATE: SYSTEM/370 MODEL 158
**GX 22-7023	IBM PHYSICAL PLANNING TEMPLATE: SISTEM/370 MODEL 165
**GX22-7022	IBM PHYSICAL PLANNING TEMPLATE: SYSTEM/370 MODEL 168 AND
· · · · · · · · · · · · · · · · · · ·	MODEL 168 MULTIPROCESSING
**GX22-6981	IBM PHYSICAL PLANNING TEMPLATE SYSTEM/360 MODEL 195
**GA 24 - 30 2 1	IBM 1030 DATA COLLECTION SYSTEM INSTALLATION MANUAL -
	PHYSICAL PLANNING
**GX 21-90 30	IBM PHYSICAL PLANNING TEMPLATE, 1030 DATA COLLECTION SYSTEM
**GA 24-3022	IBM 1050 DATA COMMUNICATIONS SYSTEM INSTALLATION MANUAL,
	PHYSICAL PLANNING
**GX24-3381	IBM PHYSICAL PLANNING TEMPLATE,
0.21 0001	1050 DATA COMMUNICATIONS SYSTEM
**GA 21-9010	IBM 1060 DATA COMMUNICATIONS SYSTEM INSTALLATION MANUAL -
- GR21 5010	PHYSICAL PLANNING

**GA 24-3561	IBM 1925 MODEL 18 INTERFACE SWITCH UNIT RPQ 811301
****	INSTALLATION MANUALPHYSICAL PLANNING
**GA 24-3566	IBM 1972 MODEL 3 PRODUCTION TERMINAL
	IBM 1972 MODEL 4 INSTRUCTION CONSOLE INSTALLATION MANUAL
	PHYSICAL PLANNING COMPONENT DESCRIPTION
**GX 22-7037	2401 MAGNETIC TAPE UNIT MODELS 1 TO 6 AND 8, FOR SYSTEM/370:
	IBM PHYSICAL PLANNING TEMPLATE
**GX22-7038	2415 MAGNETIC TAPE UNIT AND CONTROL MODELS 1 TO 6, FOR
	SYSTEM/370: IBM PHYSICAL PLANNING TEMPLATE
**GX 22-7039	2420 MAGNETIC TAPE UNIT MODELS 5 AND 7, FOR SYSTEM/370:
	IBM PHYSICAL PLANNING TEMPLATE
**GX 22-7041	2495 TAPE CARTRIDGE READER MODEL 1, FOR SYSTEM/370:
- GA22 7041	
**GA 26-1600	IBM PHYSICAL PLANNING TEMPLATE 2730 Model 1, 2968 Model 9, and 2968 Model 12: Installation
++GA 20- 1000	
	MANUAL - PHYSICAL PLANNING
**GA 27-3.019	IBM 2770 DATA COMMUNICATION SYSTEM
	INSTALLATION MANUALPHYSICAL PLANNING
** GX27-2909	PHYSICAL PLANNING TEMPLATE IBM 2770 DATA COMMUNICATION
	SYSTEM
**GA 27-3017	IBM 2790 DATA COMMUNICATION SYSTEM INSTALLATION MANUAL
	PHYSICAL PLANNING
** G X 22-7042	2803 TAPE CONTROL MODELS 1 TO 3, FOR SYSTEM/370:
	IBM PHYSICAL PLANNING TEMPLATE
**GX 22-7043	2804 TAPE CONTROL MODELS 1 TO 3, FOR SYSTEM/370:
CALL IVIJ	IBM PHYSICAL PLANNING TEMPLATE
** G X 22-7044	
	2816 SWITCHING UNIT MODEL 1, FOR SYSTEM/370:
*******	IBM PHYSICAL PLANNING TEMPLATE
**GA 27-2727	IBM SYSTEM/360 CUSTOM SYSTEMS UNIT 2909 MODEL 3 -
	ASYNCHRONOUS DATA CHANNEL RPQ F13299 RPQ 882045
	INSTALLATION BULLETIN-PHYSICAL PLANNING
**GA 24-3562	IBM 2911 MODEL 14 INTERFACE SWITCH UNIT RPQ 811503
	INSTALLATION MANUALPHYSICAL PLANNING
**GL22-6936	IBM 2914 SWITCHING UNIT MODEL 1, RPQ 880882, CUSTOM FEATURE:
,	INSTALLATION MANUAL - PHYSICAL PLANNING

**GL24-3571	IBM 2946 TERMINAL CONTROL SUBSYSTEM INSTALLATION MANUAL Physical planning
**GL22-6982	IBM 2947 CHECK COLLECTION CONTROLLER MODEL 4 (RPQ 888264) INSTALLATION MANUAL PHYSICAL PLANNING
**GA27-3044	IBM 2976 MOBILE TERNINAL SYSTEM CUSTOM SYSTEM DESCRIPTION OPERATOR'S GUIDE - PHYSICAL PLANNING
**GA 26-1621	INSTALLATION MANUAL PHYSICAL PLANNING IBM 2984 MODEL 1 CASH ISSUING TERMINAL RPQ 834660
**GX 22-7018	3270 INFORMATION DISPLAY SYSTEM: PHYSICAL PLANNING TEMPLATE
**GX 22-7047	IBM PHYSICAL PLANNING TEMPLATE: 3330 DISK STORAGE MODELS 1,2, AND 11: 3333 DISK STORAGE & CONTROL MODELS 1 AND 11
**GX 22-7029	3340 DISK STORAGE MODELS A2, B1, AND B2, FOR SYSTEM/370: IBM PHYSICAL PLANNING TEMPLATE
**GX22-7035	3410 MAGNETIC TAPE UNIT MODELS 1 TO 3 AND 3411 MAGNETIC TAPE UNIT AND CONTROL MODELS 1 TO 3 FOR SYSTEM/370: IBM PHYSICAL PLANNING TEMPLATE
**GX 22-7045	3540 DISKETTE INPUT/OUTPUT UNIT MODELS B1 AND B2 FOR SYSTEM/370: IBM PHYSICAL PLANNING TEMPLATE
**GX22-7032	3704 COMMUNICATIONS CONTROLLER FOR SYSTEM/370: IBM PHYSICAL PLANNING TEMPLATE
**GX22-7051	3705 COMMUNICATIONS CONTROLLER FOR SYSTEM/370: PHYSICAL PLANNING TEMPLATE
**GX21-9155	IBM 3740 DATA ENTRY SYSTEM PHYSICAL PLANNING TEMPLATE
**GX 27-2917	3770 DATA COMMUNICATION SYSTEM PHYSICAL PLANNING TEMPLATE
**GX22-7046	3830 STORAGE CONTROL MODELS 1, 2 AND 3 FOR SYSTEM/370 IBM PHYSICAL PLANNING TEMPLATE
**GX22-7053	IBM PHYSICAL PLANNING TEMPLATE 3851 MASS STORAGE FACILITY POR S/370
**GX22-7052	IBM PHYSICAL PLANNING TEMPLATE FOR 3881 OPTICAL MARK READER MODELS 1 TO 3 & 3886 OPTICAL CHARACTER READER MODELS 1&2
**GX22-7031	IBM PHYSICAL PLANNING TEMPLATE 3890 DOCUMENT PROCESSOR
**GA 27-2741	INSTALLATION BULLETIN PHYSICAL PLANNING FOR IBM 7412 CONSOLE MODEL 1 CUSTON SYSTEMS RPQ AA2846
**GL 21-9225	IBM 7460-4 STUB CARD READER RPQ EE7595 INSTALLATION MANUAL PHYSICAL PLANNING

The following six library charts are arranged by the numbers of the system models and (next page) the attachable devices. The order number given below under "I/O Configurator" identifies the publication that shows the models of System/370 to which a storage or communications device can be attached.

SYSTEM PUBLICATIONS	System Summary	System Reference	System Physical Planning Reference	I/O Configurator
System/370	GA22-7001	GA22-7000	GC22-7004	GA22-7002

MODEL PUBLICATIONS System/370	Model Reference	Model Configurator	Model Operating Procedures	Model Physical Planning Template	Other Features
Model 115	GA33-1510	GA33-1511		GX22-7028	
Model 125	GA33-1506	GA33-1507	GA33-1509	GX22-7021	
Model 135	GA33-3005 GA33-3010	GA33-3014	GC38-0005	GX22-7008	GA33-3007 GA33-3008 GA33-3009 GA33-3011
Model 145	GA24-3557 GA24-3573		GC38-0015	GX22-7005	
Model 155	GA22-6942 GA22-6962	GA22-6957	GA22-6966	GX22-7006	GA22-7017
Model 158	GA22-7011 GA22-7012	GA22-7013	GC38-0025	GX22-7023	
Model 165	GA22-6935	GA22-6956	GA22-6969	GX22-7007	GA22-6955 GA22-6958 GA22-6963
Model 168	[.] GA22-7010	GA22-7014	GC38-0030	GX22-7022	GA22-6955 GA22-6958 GA22-6963
Model 195	GA22-6943	GA22-6944	GA22-6954	GX22-6981	

Storage and Communications Equipment

	Publication Or	der Number		Publication Order Number		
Device or Control Unit	Reference Manual	Physical Planning Template	Device or Control Unit	Reference Manual	Physical Planning Template	
System/3 Computing System	GC20-8080	T57 314* K57 449*	1259 Magnetic Character Reader Models 1, 2	GA24-3500	GX22-6860† T57 411* K57 405*	
System/7 Computing System	GA34-0002	T57 503* K57 507*	1259 Magnetic Character Reader Models 31-34		T57 411* K57 405*	
System/32 Computing System	GC21-7582 (GC21-7591)		1270 Optical Reader Sorter Models 1-4	GA19-0035*	T57 492* K57 493*	
50 Magnetic Data Inscriber Model 1	GA27-2725		1275 Optical Reader Sorter Models 2, 4	GA19-0034*	T57 411* K57 405*	
1001 Data Transmission Terminal Model 3	GA24-1029 (GA21-9138)		1287 Optical Reader	GA21-9064	GX22-6860†	
1013 Card Transmission Terminal Model 1	(GC20-1668)	GX27-2900†	Models 1-5		T57 238* K57 155*	
1017 Paper Tape Reader Models 1, 2	GA33-4500	GX22-6834† T57 413* K57 407*	1288 Optical Page Reader Model 1	GA21-9081	GX22-6860† T57 249* K57 166*	
1018 Paper Tape Punch Model 1	GA33-4500	GX22-6834† T57 413* K57 407*	1403 Printer Models 2, 3, 7, or N1	GA24-3073 (GA24-3312)	GX22-6834† T57 215* K57 352* T57 216* K57 161*	
1030 Data Collection System (1031, 1032, 1033, 1034, 1035)	GA24-3018	GX21-9030† T57 317* K57 416*	1419 Magnetic Character Reader Model 1	GA24-1499	GX22-6860† T57 248* K57 165*	
1050 Data Communication System (1051, 1052, 1053, 1054, 1055, 1056, 1057/1058)	GA24-3020	GX24-3381† T57 318* K57 417*	1419 Magnetic Character Reader Models 31, 32	GA19-0023*	T57 248* K57 165*	
1052 Printer Keyboard Model 7	GA24-3471 (GA22-6877)	GX22-6859† T57 318* K57 417*	1442 Card Punch Models N1, N2	GA21-9025 (GA21-9042)	GX22-6834† T57 219* K57 167*	
1053 Printer Models 1, 4	GA24-3471 GA24-3474	GX22-6859† T57 318* K57 417*	1443 Printer Model N1	GA24-3120	GX22-6834† T57 250* K57 170*	
1060 Data Communication System (1061, 1062)	GA24-3034	T57 321* K57 418*	2150 Console Model 1	GA22-6877	GX22-6859† T57 252* K57 172*	
1070 Process Communication System (1071, 1072)	GA26-5989	GX26-5962†	2250 Display Unit Models 1, 3	GA27-2701 GA27-2702	GX22-6859† T57 253*	
1092 Programmed Keyboard Models 1, 2	GA24-3266	GX24-3238†	2260 Display Station	GA27-2721 GA27-2700	K57 173* GX22-6859†	
1093 Programmed Keyboard Models 1, 2	GA24-3266	GX24-3238†	Models 1, 2		T57 092* K57 097*	
1130 Computing System (1131, 1132, 1133, 1134, 1055)	GA26-1575	GX26-5997† T57 313* K57 420*	2265 Display Station Model 1	GA27-2731	GX22-6859† T57 308* K57 363*	
1255 Magnetic Character Reader Models 1-3	GA24-3542	GX22-6860†	2285 Display Copier Model 1	GA27-2730	GX22-6859† T57 253* K57 173*	
1255 Magnetic Character Reader Models 21-23	GA19-0047*		2301 Drum Storage Model 1	GA22-6895	GX22-6858† T57 255* K57 175*	

,

* following the order number shows the item is for World Trade use only.

t following the order number shows the item is for U.S.A. use only.

Publications shown in parenthesis are related references but not primary references.

Storage and Communications Equipment (Chart 1 of 5)

	Publication O	rder Number		Publication Order Number		
Device or Control Unit	Reference Manual	Physical Planning Template	Device or Control Unit	Reference Manual	Physical Planning Template	
2302 Disk Storage Models 3, 4	GA26-5988	GX22-6858† T57 242* K57 159*	2415 Magnetic Tape Unit and Control, Models 1-6	GA22-6866	GX22-7038† T57 410* K57 409*	
2303 Drum Storage Model 1	GA26-5988	GX22-6858† T57 346* K57 349*	2420 Magnetic Tape Unit Model 5	GA32-0007	GX22-7039† T57 099* K57 093*	
2305 Fixed Head Storage Models 1, 2	GA26-1589	GX22-6858† T57 502* K57 506*	2420 Magnetic Tape Unit Model 7	GA22-6866	GX22-7039† T57 425* K57 447*	
2311 Disk Storage Drive Model 1	GA26-5988	GX22-6858† T57 256* K57 176*	2495 Tape Cartridge Reader Model 1	GA27-2726	GX22-7041† T57 309* K57 421*	
2312 Disk Storage Model A1	GA26-3599	GX22-6858† T57 400* K57 401*	2501 Card Reader Models B1, B2	GA21-9026	GX22-6834† T57 090* K57 095*	
2313 Disk Storage Model A1	GA26-3599	GX22-6858† T57 400* K57 401*	2520 Card Read Punch Model B1	GA21-9027	GX22-6834† T57 091* K57 096*	
2314 Direct Access Storage Facility, Model 1	GA26-3599	GX22-6858† T57 430* K57 434*	2520 Card Punch Models B2, B3	GA21-9027	GX22-6834† T57 213* K57 207*	
2314 Storage Control Models A1, B1	GA26-3599	GX22-6858† T57 400* K57 401* T57 510*	2540 Card Read Punch Model 1	GA24-3312 (GA21-9033)	GX22-6834† T57 244* K57 160*	
2318 Disk Storage	GA26-3599	T57 511* GX22-7008†	2560 Multi-Function Card Machine, Models A1, A2	GA26-5893	GX22-6834† T57 214* K57 208*	
Model A1 2319 Disk Storage Models A1-A3, B1, B2	GA26-1606	GX22-7008† GX22-6858† GX22-7005†	2596 Card Read Punch Model 1	GA21-9144	GX22-6834† T57 522* K57 523*	
		T57 301* K57 395* T57 510* K57 511*	2671 Paper Tape Reader Model 1	GA 24-3388	GX22-6834† T57 272* K57 192*	
2321 Data Cell Drive Model 1	GA26-5988 (GA26-3633)	GX22-6858† T57 257* K57 177*	2701 Data Adapter Unit Model 1	GA22-6846 (GA22-6864)	GX22-6857† T57 263* K57 183*	
2401 Magnetic Tape Unit Models 1-6, 8	GA22-6866	GX22-7037† T57 259* K57 179*	2702 Transmission Control Model 1	GA22-6846	GX22-6857† T57 264* K57 184*	
2402 Magnetic Tape Unit Models 1-6	GA22-6866	GX22-6855† T57 260* K57 180*	2703 Transmission Control Model 1	GA27-2703	GX22-6857† T57 437* K57 436*	
2403 Magnetic Tape Unit and Control, Models 1-6	GA22-6866	GX22-6855† T57 261* K57 181*	2711 Line Adapter Unit Model 1	GA27-2704	GX22-6857† T57 444* K57 443*	
2404 Magnetic Tape Unit and Controls, Models 1-3	GA22-6866	GX22-6855† T57 261* K57 181*	2715 Transmission Control Unit Models 1, 2	GA27-2704	GX22-6857† T57 329* K57 397*	

* following the order number shows the item is for World Trade use only.

t following the order number shows the item is for U.S.A. use only.

Publications shown in parenthesis are related references but not primary references.

Storage and Communications Equipment (Chart 2 of 5)

	Publication Or	der Number		Publication Order Number			
Device or Control Unit	Reference Manual	Physical Planning Template	Device or Control Unit	Reference Manual	Physical Planning Template		
2740 Communication Terminal Models 1, 2	GA24-3403 (GA27-3001)	GX21-9155† T57 440* K57 442*	2845 Display Control Model 1	GA27-2731	GX27-2900†, T57 308* K57 363*		
2741 Communication Terminal Model 1	GA24-3415	GX21-9155† T57 440* K57 442*	2848 Display Control Models 1, 2, 3, 21, 22	GA27-2700	GX22-6859† T57 092* K57 097*		
2772 Multi-Purpose Control Unit Model 1	GA27-3013 (GA27-3014)	GX27-2909† T57 316* K57 414*	3203 Printer Models 1, 2	GA22-7001	GX22-7021† GX22-7028† T57 486* K57 487*		
2780 Data Transmission Terminal Models 1-4	GA27-3005	GX27-2900† T57 310* K57 422*	3210 Console Printer-Keyboard Models 1, 2	GA24-3552	GX22-6859†		
2790 Data Communication System (2791, 2792, 2793, 2795, 2796, 2797, 2798)	GA27-3015		3211 Printer Model 1	GA24-3543	GX22-6834† T57 336* K57 370*		
2803 Tape Control Models 1-3	GA22-6866	GX22-6858† T57 266* K57 186*	3213 Console Printer Model 1	GA22-7001	GX22-6859† T57 458* K57 459*		
2804 Tape Control Models 1-3	GA22-6866	GX22-7043† T57 266*	3215 Console Printer-Keyboard Model 1	GA24-3550	GX22-6859†		
		K57 186*	3270 Information Display System (3271, 3272, 3275, 3277, 3284, 2386, 2389)	GA27-2749 (GA27-2739)	GX22-7018† T57 517* K57 519*		
2816 Switching Unit Model 1	GA22-6866	GX22-7044† T57 268* K57 188*	3286, 3288) 3330 Disk Storage Models 1, 2, 11	GA26-1592 (GA26-1615)	GX22-7047† T57 337*		
2820 Storage Control Model 1	GA22-6895	GX22-6858† T57 269* K57 189*	3333 Disk Storage and Control Models 1, 11	GA26-1592 (GA26-1615)	K57 371* GX22-7047† T57 454*		
2821 Control Unit Models 1-6	GA24-3312	GX22-6834† T57 270* K57 190*	3340 Direct Access Storage	GA26-1619	K57 455* GX22-7029†		
2822 Paper Tape Reader Control	GA24-3388	GX22-6834†	Facility, Models A2, B1, B2	\$	T57 524* K57 525*		
Model 1		Т57 272* К57 192*	3410 Magnetic Tape Unit Models 1-3	GA 32-0022 (GA 32-0015)	GX22-6860† T57 452* K57 453*		
2826 Paper Tape Control Model 1	GA33-4500	GX22-6834† T57 413* K57 407*	3411 Magnetic Tape Unit and Control, Models 1-3	GA32-0022 (GA32-0015)	GX22-7035† T57 452*		
2835 Storage Control Models 1, 2	GA26-1589	GX22-6858† T57 502* K57 506*	3420 Magnetic Tape Unit	GA32-0021	K57 453* GX22-7030†		
2840 Display Control Model 2	GA27-2721	GX22-6859† T57 273*	Models 3-8	(GA 32-0020) (GA 32-0023)	T57 501* K57 505*		
2841 Storage Control	GA26-5988	K57 193* GX22-6858†	3504 Card Reader Models A1, A2	GA21-9124	GX22-6834† T57 514* K57 515*		
Model 1		т57 274* К57 194*	3505 Card Reader Models B1, B2	GA21-9124	GX22-6834† T57 514*		
2844 Auxiliary Storage Control Model 1	GA26-3599	GX22-6858† T57 445* K57 446*	3525 Card Punch	GA21-9124	K57 515* GX22-6834†		
* following the order number show	ws the item is for	World Trade use onl	Models P1-P3 ly.		T57 514* K57 515*		

* following the order number shows the item is for World Trade use only.

t following the order number shows the item is for U.S.A. use only.

Publications shown in parenthesis are related references but not primery references,

Storage and Communications Equipment (Chart 3 of 5)

	Publication Or	der Number		Publication Order Number		
Device or Control Unit	Reference Manual	Physical Planning Template	Device or Control Unit	Reference Manual	Physical Planning Template	
3540 Diskette Input/Output Unit Models B1, B2	GC21-5072	GX22-7045† T57 482* K57 483*	3830 Storage Control Models 1, 2	GA26-1592 (GA26-1617)	GX22-7046† T57 337* K57 371*	
3600 Finance Communication System (3601, 3604, 3610, 3612, 3614, 3618)	GA27-2764 (GC27-0001)	GX27-2955† GX10-0037* T57 526*	3850 Mass Storage System	GA 3 2-0028	T57 538* K57 539* GX22-7053†	
	0 4 67 0075	K57 527*	(3851, 3830, 3333, 3330)		T57 530* K57 531*	
3650 Retail Store System (3651, 3653, 3275, 3284, 3657, 3659)	GA27-3075 (GA27-3074)	GX27-2914† T57 494* K57 495*	3872 Modem Model 1	GA27-3058		
3660 Supermarket System (3651, 3663, 3666, 3669)	GA27-3076 (GA27-3074)	<u>GX27-2915†</u> T57 540*	3874 Modem	GA33-0002		
3670 Brokerage Communication System (3671, 3672, 3673, 3674)	GA27-3050 (GA27-3049)	K57 541*	3875 Modem Model 1	GA27-3058		
3704 Communications Controller Models A1-A4	GA27-3051	GX22-7032† K57 470* T57 471*	3881 Optical Mark Reader Models 1, 2, 3	GA21-9143	GX22-7052† T57 460* K57 461*	
3705 Communications Controller Models A1, A2, B1-B4, C1-C4	GA27-3051 (GA27-3087)	GX22-7051† T57 520* K57 521*	3886 Optical Character Reader Model 1	GA21-9147	GX22-6860† T57 480* K57 481*	
3735 Programmable Buffered Terminal, Model 1	GA27-3043	GX27-2913†	3890 Document Processor Models A1-A6	GA24-3612	GX22-7031† T57 496* K57 497*	
3740 Data Entry System (3741, 3742, 3713)	GA21-9152	GX21-9155† T57 472* K57 473*	3944 Dial Terminal Model 10	GA19-0010*		
3747 Data Converter Model 1	GA21-9183	GX21-9155†	3945 Telegraph Line Terminaton Models 11, 12	GA19-0013*		
3767 Communication Terminal Models 1, 2	GA27-3096 (GA 18-2000)	K57 536* K57 537*	3974 Modulator Models 1, 2	GA19-0016*		
3770 Communication System	GA27-3097	GX27-2917†	3975 Demodulator Models 1, 2	GA19-0016*		
(3771, 3773, 3774, 3775, 3776)	(GA27-3094)	T57 532* K57 533*	3976 Modem Models 1, 2	GA19-0020* (GA19-0021*)		
3780 Data Communications Terminal, Model 1	GA27-3063	GX27-2900† T57 466* K57 467*	3976 Modem Model 3	ĠA 19-0041* (GA 19-0042*)		
3781 Card Punch Model 1	GA27-3063	T57 466* K57 467*	3977 Modem Models 1, 2	GA19-0014* (GA19-0032*)		
3790 Communication System (3791, 3792, 3793)	GA27-2767	T57 534* K57 535*	4872 Modem Model 1	GA36-0001†		
3803 Tape Control Models 1, 2	GA32-0021 (GA32-0020)	GX22-7030† T57 501*	4872 Modem Models 2, 3	GA36-0004†		
3811 Printer Control Unit	GA24-3543	K57 505* GX22-6834t	5203 Printer Models 1-3	GA33-1504	GX22-7028† T57 488* K57 489*	
Model 1		T57 336* K57 370*	5213 Printer Model 1	(GA22-7001) (GA33-1507)	GX22-6859† T57 468* K57 469*	

* following the order number shows the item is for World Trade use only.

t following the order number shows the item is for U.S.A. use only.

Publications shown in parenthesis are related references but not primary references.

Storage and Communications Equipment (Chart 4 of 5)

	Publication Or	der Number
Device or Control Unit	Reference Manual	Physical Planning Template
5275 Direct Numerical Control Station, Model 1	GA34-0016 (GA34-1531)	
5425 Multi-function Card Unit Models A1, A2	GA21-9167	GX22-7021† GX22-7028† T57 468* K57 469* T57 490* K57 491*
5486 Card Sorter	GA21-9078	
7770 Audio Response Unit Model 3	GA27-2712	GX22-6857† T57 278* K57 198*

* following the order number shows the item is for World Trade use only,

t following the order number shows the item is for U.S.A. use only.

Publications shown in parenthesis are related references but not primary references.

Storage and Communications Equipment (Chart 5 of 5)

OS/VS1 (OS/VIRTUAL STORAGE 1) (20-40)

******************* ******* * The presence of an N, E, or C shows that the related item applies to the release(s) specified. * * N: New for this release. * * Existing book, initially issued for other than this release; also applies * E: to this release. * C: Issued for a component release that can be added to this release. * * * INDEP = Release-Independent. ** - Change or addition. # - Reprint including TNLs (no change). * GT, GQ, ST, SQ order numbers (appearing in parentheses) are temporary order numbers for back-* * level release publications. Be sure to use the temporary numbers when ordering. ************* VS1 RELEASE ORDER NO./TNL'S <u>1.0</u> <u>2.0</u> <u>2.6</u> <u>3.0</u> 3.1 4.0 TITLE 20 General Information GC 20-1752-0 OS/VS1 Features (Supplement to System/370 N Guide Series) GC 28-0602-0 Е OS/VS Master Index N Е GC24-5104-0 N Е OS/VS1 Master Index **GN24-5503 Е N GY28-0603-0 Е OS/VS Master Index of Logic N Е GY24-5164-0 N Е OS/VS1 Master Index of Logic 21 Assembler GC 33-4010-1 Е OS/VS, DOS/VS, and VM/370 Assembler Language N E (GT33-4010-1) GN33-8166 Е N GN33-8168 N GC 33-4010-4# N N N GC33-4021-1 Е Е OS/VS and VM/370 Assembler Programmer's Guide N (GT33-4021-1) GC33-4021-2 Ν Е Е **GN33-8186 N Е OS/VS and VM/370 Assembler Logic SY33-8041-0 N Е Е (ST63-8041-0) SN33-8152 N E Е SN33-8158 N Е SY33-8041-1 N Е Е 28 RPG GC24-3337-6 Ν Е Е OS RPG Language Specifications 30 Access Methods, Data Management, Storage/Communications Control Programs GC 35-0009-0 С Е OS/VS Access Method Services (GT35-0009-0) OS/VS Access Method Services GC26-3836-1 N E **GC 26-3840-0 N OS/VS1 Access Method Services SY35-0008-0 DS/VS Access Method Services Logic С Е Е Е **(ST75-0008-0) SN35-0012 N Έ **SY35-0008-1 N OS/VS1 Access Method Services Logic GC26-3799-0 С OS/VS VSAM Planning Guide (GT26-3799-0)

	vs	1 REL	EASE				
ORDER NO./TNL'S	<u>1.0</u>	<u>2.0</u>	<u>2.6</u>	<u>3.0</u>	<u>3.1</u>	<u>4.0</u>	TITLE
GC26-3799-2		с	Е	Е	Е		
GC26-3835-1#	с						OS/VS VSAM System Information
GC26-3819-0 (GT26-3819-0) GC26-3819-1 **(GQ26-3819-1) **GC26-3819-2			С	N	E	N	OS/VS VSAM Options for Advanced Applications
GC26-3818-0 (GT26-3818-0)			С				OS/VS VSAM Programmer's Guide
GC26-3838-0 **(GT26-3838-0) **GC26-3838=1				N	Е	N	OS/VS VSAM Programmer's Guide
SY26-3817-0 (ST66-3817-0)			с				OS/VS VSAM Logic
SY26-3841-0 **(ST66-3841-0) *+SY26-2841-1				N	Е	N	OS/VS1 VSAM Logic
**SY26-3841-1						N	
SY26-3789-1 (ST66-3789-1) SN26-8029	N	E N	E E				OS/VS BDAM Logic
SY26-3836-0 **SN26-0788					N	E N	OS/VS1 BDAM Logic
SY35-0003-1	N						OS/VS Catalog Management Logic
(SQ75-0003-1 SY35-0003-2		N	Е	Е	Е		
**(ST00-0181-0) SN35-0011				N	Е		
**SY35-0003-3						N	OS/VS1 Catalog Management Logic
SY26-3787-0 (ST66-3787-0)	N						OS/VS DADSM Logic
SN26-8023 SY26-3787-1	N	N	Е				
(SQ66-3787-1)		-	-				
SY26-3837-0 **(ST66-3837-0)				N	Е		OS/VS1 DADSM Logic
**SY26-3837-1						N	
GC28-0631-2 (GT28-0631-2)	N	Е	Е				OS/VS Data Management for System Programmers
GC26-3837-0 (GT26-3837-0)				N			OS/VS1 Data Management for System Programmers
GC 26-3837-1					N	E N	
**GN26-0783 GC 26-3793-2	N	Е	Е			N	OS/VS Data Management Macro Instructions
(GT00-0132-0) GC26-3793-3				N	Е		
**(GT00-0178-0) **GC26-3793-4						N	
GC 26-3783-2	N	Е	Е				OS/VS Data Management Services Guide
(GT26-3783-2) GN26-0763		N	Е				
GC26-3783-3			-	N	Е		
**(GT00-0177-0) **GC26-3783-4						N	
GC 24-51 09-0 GN 24-5494	IND	ΕP					OS/VS Diskette Copy Programming Support Reference Manual
SY24-5168-0	IND	EP					OS/VS Diskette Copy Programming Support PLM
SY27-7240-0 SN27-1389	N N	E E	E E	E E	E E	E E	OS/VS Graphics Access Method Logic
5M2/-1307	TA	ئد	خد	<u>ت</u>	5	Б	

	<u>vs</u>	51 REL	EASE				
ORDER NO./TNL'S	<u>1.0</u>	2.0	2.6	3.0	<u>3.1</u>	4.0	TITLE
GC27-6971-0 GN27-1391 GN27-1437	N N	E E N	E E E	E E E	E E E	E E E	OS/VS Graphic Programming Services (GPS) for IBM 2250 Display Unit
GC 27-6972-0 GN27-1392	N N	E E	E E	E E	E E	E E	OS/VS Graphic Programming Services (GPS) for IBM 2260 Display Station (Local Attachment)
GC27-6973-0 GN27-1393	N N	E E	E E	E E	E E	E E	OS/VS Graphic Subroutine Package (GSP) for FORTRAN IV, COBOL, and PL/I
SY27-7242-0 SN27-1390	N N	E E	E E	E E	E E	E E	OS/VS Graphic Subroutine Package (GSP) for FORTRAN IV, COBOL, and PL/I Logic
GC27-6974-0 GN27-1394 GN27-1438	N N N	E E E	E E E	E E E	E E E	E E E	OS/VS Problem Determination Aids and Messages and Codes for GPS and GSP
SY27-7241-0	N	E	Е	Е	Е	Е	OS/VS Graphics Problem - Oriented Routines Logic
SY24-5156-0 (ST64-5156-0) SY24-5156-1 (SQ64-5156-1) SN24-5464 SY24-5156-2	N	N N	E E	N			OS/VS I/O Supervisor Logic
(ST00-0152-0) SY24-5156-3 **SN24-5500					N	E N	
SY26-3786-2 (ST66-3786-2)	N	Е	E				OS/VS ISAM Logic
SY26-3838-0				N	Е	Е	OS/VS1 ISAM Logic
**GC35-0011-0						N	OS/VS MSS Planning Guide
**GC35-0012-0						N	OS/VS Mass Storage System (MSS) Services for Space Mgmt
**GC35-0013-0						N	OS/VS Mass Storage System Control Table Create
**SY35-0012-0						N	OS/VS1 Mass Storage System Communicator (MSSC) Logic
**SY35-0014-0						N	OS/VS Mass Storage System Control Trace Report Logic
**SY35-0015-0						N	OS/VS Mass Storage System Service Logic
**SY35-0016-0						N	OS/VS Mass Storage System Control Table Create Logic
SY26-3785-1 (SQ66-3785-1) SY26-3785-2 (ST00-0138-0)	N	N	E				OS/VS Open/Close/EOV Logic
SY26-3839-0 (ST66-3839-0) SY26-3839-1 **(SQ66-3839-1) **SY26-3839-2				N	N	N	OS/VS1 Open/Close/EOV Logic
SY26-3788-2 (ST66-3788-2)	N	Е	E				OS/VS SAM Logic
SY26-3840-0 **(ST66-3840-0) **SY26-3840-1				N	Е	N	OS/VS1 SAM Logic
GC26-3795-1 (GT26-3795-1) GC26-3795-2	N	E	E	N	Ł		OS/VS Tape Labels
GC27-6980-0 (GT27-6980) GC27-6980-2# **(GQ27-6980-2) GC27-6890-3	N N	E E	E E	E	N	E	OS/VS BTAM
SY27-7246-0 (ST67-7246)	N	Е	E				OS/VS BTAM Logic

	<u>vs</u>	1 REL	EASE				
ORDER NO./TNL'S	<u>1.0</u>	2.0	2.6	<u>3.0</u>	<u>3.1</u>	4.0	TITLE
SN27-1398 SN27-1401 SY27-7246-1	N	E N	E E	N	E	E	
GC38-1010-0 (GT38-1010-0)		N	E				OS/VS Message Library: VS1 RES RTAM and Account Messages
GN24-5462 GC38-1010-1		N	Е	N			Account hebbuyeb
(GQ38-1010-1) GC38-1010-2					N	Е	
**GN24-5498						N	
SY28-6849-0 (ST68-6849-0)		N	Е				OS/VS1 RES RTAM and Workstation Support Logic
SN28-5468 SY28-6849-1		N	Е	N	Е		
**(SQ66-6849-1) SN24-5495				N	Е		
**SY28-6849-2						N	
GC30-2022-2	С	E	E	Е			OS TCAM Concepts and Facilities, Prog. No. 3605-CQ-548
GC30-2025-0 (GT30-2025-0)	Е	Е					OS TCAM User's Guide
GC 30-2025-2 GN 30-2581	E N	E N	E N	E N			Level 5
GC 30-2034-1	с						OS/VS TCAM Programmer's Guide,
(GQ30-2034-1) GC30-2034-2		с	E				Prog. No. 5744-AW1
GN30-5554		с	E				
GC30-2044-0 GN30-5558			с с	E E			OS/VS TCAM Level 5 Programmer's Guide Level 6
**GC30-2042-0						N	OS/VS TCAM LEVEL 8 Concepts and Facilities
**GC30-2045-0						N	OS/VS TCAM Level 8 User's Guide
GC30-2054-0					N	Е	OS/VS1 TCAM Level 8 Programmer's Guide
GC38-0305-0	С	Е					Operator's Library: OS/VS TCAM
GC 30-2037-0 GN 30-3019			с	N	E E		Operator's Library: OS/VS TCAM (Level 5)
GC 30-2047-0					N	Е	Operator's Library: OS/VS1 TCAM (Level 8)
GC30-2035-0	С						OS/VS1 TCAM Level 2 Component Release Guide
GC30-2036-1#		с	Е				OS/VS TCAM Level 4 Component Release Guide
GC30-2038-0 GN30-3020			с с	E E			OS/VS TCAM Level 5 Component Release Guide
SY30-2039-1 (ST70-2039-1) SY30-2039-3	с	с	Е				OS/VS TCAM Level 4 Logic
SY30-2049-0		C	ь С	Е			OS/VS TCAM Level 5 Logic
SN30-3018			C	N			CONVO TERM DEVEL 5 DOGTE
SY30-2059-0			N				OS/VS TCAM Level 6 Logic
**SY30-2069-0 GC30-3009-1			N		N.		OS/VS1 TCAM Level 8 Logic NCP/TCAM Network User's Guide
**GC 26-3842-0	IND	EP					Planning for Enhanced VTAM Under OS/VS
**GC27-6987-3	IND	EP					Introduction to VTAM
**GC27-6998-1				N	N	N	VTAM Concepts and Facilities
GC 27-6994-0 **GN27-1469 **GN27-1481					N [′]	E N N	VTAM Macro Language Guide

	vs	1 REI	EASE				
ORDER NO./TNL'S	<u>1.0</u>	<u>2.0</u>	2.6	3.0	<u>3.1</u>	4.0	TITLE
**GC 27-6995-2					N	N	VTAM Macro Language Reference
GC27-6996-0 **GN27-1476					N	E N	OS/VS1 VTAM System Programmer's Guide
**GC 27-6997-2 **GN 27-1484					N	N N	Operator's Library: VTAM Network Operating Procedures
**SY27-7256-1					N	Е	Introduction to VTAM Logic
SY27-7257-0 **SN27-1468					N	E N	OS/VS1 VTAM Logic
**SY27-7266-0						N	OS/VS1 VTAM Logic
SY27-7263-0 SN27-1453 **SN27-1475				N	N N		VTAM Data Area
**GC30-3022-2						N	S/370 Subsystem Support Services User's Guide
**SY30-3017-1 **(ST00-3017-1) **SY30-3017-2)					N	N	S/370 Subsystem Support Services Logic
GC 21-5004-3	N	E	Е	Е	Е	Е	OS Data Management Services and Macro Instructions
	n		-	Ц	Ð		for IBM 1285/1287/1288
GY21-0013-1 (GQ61-0013-1)	N	E	Е				OS Data Management Macro Logic for IBM 1285/1287/1288
GN21-5169 GN21-7659	N N	E E	E E		<u></u>	_	
GY21-0013-2		-	~	N	E	E	00 DOM Tools For TDM 4/40/4075
GY21-0012-2 GC21-5006-4	N N	E E	E E	E E	E E	E	OS BSAM Logic for IBM 1419/1275 OS Data Management Services and Macro Instruc-
GC21-5000-4	N	Ľ	Ц	Ц	E	Ŀ	tions for 1419/1275
GC27-6999-0	IND	EP					Introduction to Programming the IBM 3270
GC21-5097-0 **(GT21-5097-0) **GC21-5097-1 **GN28-2591		N	E	E	E	N N	OS and OS/VS Programming Support for the IBM 3505 Card Reader and IBM 3525 Card Punch
GC24-5106-0 **(GT24-5106-0)	IND	EP					Planning Guide for OS/VS1 Support of IBM 3540
**SY24-5166-0						N	OS/VS1 3540 Diskette Input/Output Unit Logic
**GC24-5110-0						N	OS/VS1 3540 Programmer's Reference
**GC 27-000 9-1						N	3600 Programming Installation Guide
**SY30-3024-0						N	3650, Subsys. Prog. Prep. Supp.; Transformation Def. Language Translator Logic
GC 30-3003-1	IND	EP					3704/3705 Communications Controllers Assembler Language
GC30-3002-5#	IND	EP					3704/3705 Emulation, Generation & Utilities Guide and Reference
GC 30-3005-4#	IND	EP					3704/3705 Emulation Program Storage and Perfor- mance Reference
SY30-3008-0	IND	EP					3704/3705 Network Control & Emulation Programs: Data Areas
GC30-3008-1	IND	EP					3704/3705 NCP/VS Generation & Utilities (v.3): Guide & Reference for OS/VS & DOS/VS VTAM Users
SY30-3007-0	IND	EP					3704/3705 Network Control Program/VS Logic
SY30-3013-0	IND	EP					3704/3705 Network Control Program/VTAM Logic

	vs	1 REL	EASE				
ORDER NO./TNL'S	<u>1.0</u>	2.0	2.6	<u>3.0</u>	<u>3.1</u>	<u>4.0</u>	TITLE
SN30-2584 **SN30-2583							
GY30-3012-1 GN30-3027 **GN30-2587	IND	EP					3704/3705 Program Reference Handbook
GC30-3001-4	IND	EP					IBM 3735 Programmer's Guide (OS, DOS, and VS Systems)
GY30-3000-0 GY30-3500 GY30-3501 GY30-3504	N N N	E E N	E E E	E E E	E E E		3735 Form Description Macro Instructions/Utility PLM (OS, DOS and VS System)
GC21-5071-1	IND	EP					3740 BTAM/TCAM Programming Guide
GC24-5101-0	N	N	N	N	E	E	OS/VS IBM 3886 Optical Character Reader Model 1 Reference
SY24-5162-0				N	Е	E	OS/VS IBM 3886 Model 1 Logic
SY24-5163-0 **SN24-5502						N N	OS/VS IBM 3890 Document Processor Logic
<u>31 Support Progra</u>	ms						
GC 26-3813-1 (GT26-3813-0) GC 26-3813-2 GN26-0774 GN26-0779	N	E	E	N N N	E E L	E E E	OS/VS Linkage Editor and Loader
SY26-3815-0 SN26-8020 SN26-8033 SN26-0770	N N	E E N	E E E	E E N	E E E	E E E	OS/VS Linkage Editor Logic
SY26-3814-0 SN26-8022 SN26-8032 SN26-0771	N N	E E N	E E E	E E N	E E E	E E E	OS/VS Loader Logic
GC38-1007-2 (GT38-1007-2) GC38-1007-3 **(GT00-0176-0) **GC38-1007-4 **GC27-0005-1		E	E	N	E	N N	OS/VS Message Library: Linkage Editor and Loader Messages 3600 Finance Communication System Host Services Prog. Ref.
32 Utilities							
GC35-0005-1 (GT35-0005-1) GC35-0005-3 **(GT00-0184-0) **GC35-0005-4	N	E	E	N	E	N	OS/VS Utilities
SY35-0005-0 (ST75-0005-0)	N	Е	Е				OS/VS Utilities Logic
SN35-0008 SY35-0005-2# **SN26-0784		N	E	N	Е	E N	
GC38-1005-1 (GQ38-1005-1) GC38-1005-2	N	E N	Е				OS/VS Message Library: Utilities Messages
GC38-1005-2 (GT00-0130-0) GC38-1005-3 **(GT00-0174-0)		IN	£	N	E		
**GC 38-1005-4						N	
<u>34 System Plannin</u>	q, Ge	nerat	ion,	Insta	<u>llation</u>	, SMF	

34 System Planning, Generation, Installation, SMF

GC24-5082-1 N E E E E E

DOS to OS/MFT, OS/MVT, OS/VS1 Management Planning Guide

	vs	1 REL	EASE				
ORDER NO./TNL'S	<u>1.0</u>	2.0	2.6	<u>3.0</u>	<u>3.1</u>	4.0	TITLE
GC24-5095-0 (GT24-5095-0) GC24-5095-1 (GQ24-5095-1) GC24-5095-2	N	N	E	N	Е		DOS and DOS/VS to OS/VS1 Implementation Guide
GC 24-5090-0 (GT 24-5090-0) GN 24-5454 GC 24-5090-1 (GQ 24-5090-2) (GT 00-0147-0) GN 24-5477 GC 24-5090-3 **(GT 00-0156-0) **GC 24-5090-4	N	N	E	N N	N	N	OS/VS1 Planning and Use Guide
GC24-5092-0	N						OS/VS1 Release 1 Guide
GC24-5097-0 GN24-5460		N N					OS/VS1 Release 2 Guide
GC24-5102-0			N				OS/VS1 Release 2.6 Guide
GC24-5098-0				N			OS/VS1 Release 3 Guide
**GC24-5112-1					N		OS/VS1 Release 3.1 Guide
**GC24-5113-0						N	OS/VS1 Release 4.0 Guide
GC24-5094-0 (GT24-5094-0) GC24-5094-1 (GQ24-5094-1) GN24-5463 GN24-5469 GN24-5475 GC24-5094-2 (GT00-0154-0) GC24-5094-3 **(GT00-0158-0) **GC24-5094-4	N	N N N	N	N	N	N	OS/VS1 Storage Estimates
GC26-3790-1 **(GT26-3790-1)	N	Е	E				OS/VS System Generation Introduction
GC26-3791-0 (GT26-3791-0) GC26-3791-1 (GQ26-3791-1) GN26-0762 GN26-0764 GC26-3791-2 (GT00-0131-0) GC26-3791-3 (GT00-0153-0) GC26-3791-4 **(GT00-0182-0) **GC26-3791-5 **GN24-5508	N	N N N	N	N	N	N N	OS/VS1 System Generation Reference
GC 35-0004-2 (GT00-0118-0) GC 35-0004-4 (GT00-0134-0) GC 35-0004-5 **(GT00-0170-0) **GN28-2568 **GC 35-0004-6	N	E	N	N N	E E	N	OS/VS System Management Facilities (SMF)

VS1 RELEASE

ORDER NO./TNL'S	<u>1.0</u> <u>2.0</u> <u>2.6</u> <u>3.0</u> <u>3.1</u>	<u>4.0</u>	TITLE
35 Emulation, Si	mulation		
**GC 33-2017-0	INDEP		Emulating DOS on IBM System/370 Under OS/VS
**SY33-7015-0	INDEP		DOS to OS/VS Emulator Logic
**GC33-2018-0	INDEP		1401/1440/1460 OS/VS Emulator: Reference
**SY33-7016-0	INDEP		1401/1440/1460 OS/VS Emulator: Logic, Prog. No. 5744-AH1
**GC33-2019-0	INDEP		1410/7010 OS/VS Emulator: Reference
**SY33-7017-0	INDEP		1410/7010 OS/VS Emulator: Logic Prog. No. 5744-AG1
GC27-6948-2 **GN27-1460	INDEP		7074 OS Emulator on System/370 Reference (MFT/MVT/VS1/VS2)
GY27-7238-0 GN27-1409	INDEP		7074 OS Emulator on Models 155/158 Logic
GY27-7228-1	INDEP		7074 OS Emulator on Models 165/168 Logic
GC27-6952-2	INDEP		7080 OS Emulator on Models 165/168 Reference

INDEP	7074	05	Emulator	on	Models	165/168	Logic
INDEP	7080	OS	Emulator	on	Models	165/168	Reference
INDEP	7080	os	Emulator	on	Models	165/168	Logic
INDEP	7094	os	Emulator	on	Models	165/168	Reference
INDEP	7094	os	Emulator	on	Models	165/168	Logic

36 Control Program

GY27-7229-1 GC27-6983-0 GY27-7259-0

GC26-3784-2 (GT26-3784-2) GC26-3784-4 **(GQ26-3784-4) **GC26-3784-5		N		N	Е	N	OS/VS Checkpoint/Restart
SY24-5159-0 (ST64-5159-0) SN26-8027	N N						OS/VS1 Checkpoint/Restart Logic
SY24-5159-1 (SQ64-5159-1) SY24-5159-2 **(ST00-0185-0) **SY24-5159-3		N	Е	N	E	N	
SY28-0605-0 (ST68-0605-0) SY28-0605-1 (S068-0605-1)	N	N	Е				OS/VS1 System Data Areas
SY28-0605-2 **(ST00-0162-0) SN24-5482 **SY28-0605-3				N	e N	N	
SY24-5160-0 (ST64-5160-0)	N						OS/VS1 IPL and NIP Logic
SY24-5160-1 (SQ64-5160-1) SY24-5160-2 **(ST00-0164-0		N	E	N	E		
SN24-5481 **SY24-5160-3					N	N	
GC28-0618-2 (GT28-0618-2)	N	Е	Е				OS/VS JCL Reference
GC24-5099-0 **(GT24-5099-0) **GC24-5099-1)				N	Е	N	OS/VS1 JCL Reference
GC28-0617-1 (GQ28-0617-1) GC28-0617-2 (GT00-0141-0)	N	N	E				OS/VS JCL Services

VS1 IPL and NIP Logic

VS JCL Reference VS1 JCL Reference

	vs	1 REL	EASE			-	
ORDER NO./TNL'S	<u>1.0</u>	2.0	2.6	<u>3.0</u>	<u>3.1</u>	4.0	TITLE
GC 24-5100-0 (GT24-5100-0) **GC 24-5100-1				N	Е	N	OS/VS1 JCL Services
GX28-0619-1 (GT00-0140-0)	N	E	E				OS/VS JCL Syntax Reference Summary
SY24-5161-0 (ST64-5161-0) SY24-5161-1	N	N	E				OS/VS1 Job Management Logic
(SQ64-5161-1) SY24-5161-2 (ST00-0155)				N			
SY24-5161-3 **(ST00-0165-0) **SY24-5161-4					N	N	
GC28-0686-0				N	E		OS/VS Power Warning Feature Support - ICR Guide
SY28-0687-0				N	E		OS/VS Power Warning Feature Support Logic
GC24-5091-2 (GT24-5091-2)		N	Е				OS/VS Programmer's Reference Digest
G(24-5091-3 GC24-5091-3 **(GT00-0172-0) GN24-5492 **GC24-5091-4				N	E N	N	OS/VS1 Programmer's Reference Digest
GC27-6979-2 (GT27-6979-2)	N	Е	Е				OS/VS Supervisor Services and Macro Instructions
GC24-5103-0 (GT24-5103-0) GC24-5103-1 **GN24-5499				N	Ŋ	E N	OS/VS1 Supervisor Services and Macro Instructions
SY24-5155-0 (ST64-5155-1) SY24-5155-1 (SQ64-5155-1) SY24-5155-2 (ST00-0151-0) SY24-5155-3 **ST00-0163-0) **SY24-5155-4	N	N	Е	N	N	N	OS/VS1 Supervisor Logic

37 RAS

GC 24-5093-0	N					
(GT24-5093-0)						
GC 24-5093-1		N	E			
(GQ24-5093-1)						
GC 24-5093-2				N	E	
**(GT00-0173-0)						
GN24-5491					N	
**GC24-5093-3						N
GC28-0640-0		С	E			
(GT28-0640-0)						
GN28-2563	С	E				
GC28-0640-1				N	E	E
**GN28-2573					N	E
		-	_			
GX28-0690-0		С	E			
(GT00-0137-0)				_	_	
GX28-0690-1			N	E	E	E
SY28-0641-0		С	Е			
(ST68-0641-0)		C	E			
(5108-0841-0)						
SY28-0672-0				N	E	Е
GC28-0636-1	N					
(GT28-0636-1)						

OS/VS1 Debugging Guide

OS/VS Dynamic Support System

OS/VS DSS Command Language Reference Summary

OS/VS Dynamic Support System Logic

OS/VS1 Dynamic Support System Logic OS/VS OLTEP

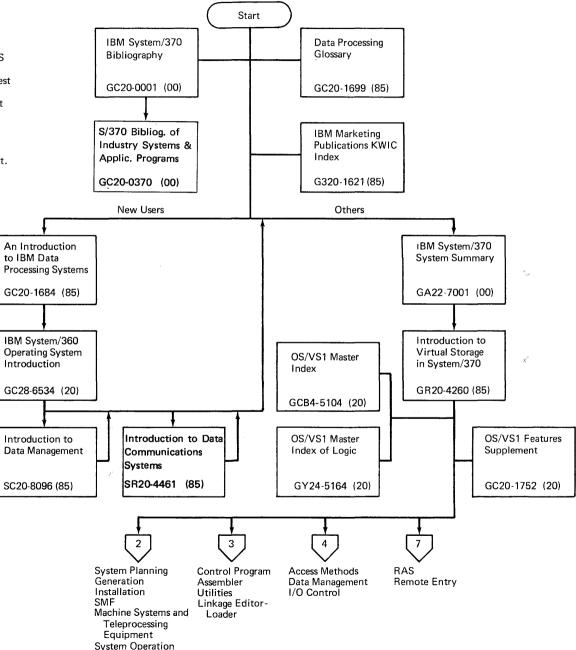
	<u>vs</u>	1 REL	EASE				
ORDER NO./TNL'S	<u>1.0</u>	2.0	2.6	<u>3.0</u>	<u>3.1</u>	4.0	TITLE
GC28-0666-0 (GT28-0666-0) GN28-2556 GC28-0666-1 **(GQ28-0666-1) GN25-0101 **GC28-0666-2		N	e N	N	E E N	N	OS/VS1 OLTEP
SY28-0637-1 (SQ68-0637-1)	N						OS/VS OLTEP Logic
SY28-0662-0 (ST68-0662-0) SY28-0662-1 **SN25-0110		N	E	N	E	E N	OS/VS1 OLTEP Logic
SY27-7239-0 (ST67-7239-0) SN27-1399 SY27-7239-1	N N	N	E				OS/VS Recovery Management Support Logic
(SQ67-7239-1) SN27-1407 SY27-7239-2		N	E	N	£	Е	OS/VS1 Recovery Management Support Logic
GC28-0633-1 (GT28-0633-1) GN28-2540	N	e N	E E				OS/VS Service Aids
GC28-0665-0 GN25-0102 **GN25-0113				N	E N	e E N	OS/VS1 Service Aids
GX28-0634-1 (GT00-0135-0) GX28-0634-2 **(GT00-0166-0)	N	E	E	N	Е		OS/VS Service Aids Reference Summary
**GX23-0001-0						N	OS/VS1 Service Aids Reference Summary
GC38-1006-1 (GQ38-1006-1) GC38-1006-2 (GT00-0129-0) GC38-1006-3 GN25-0104 **GN25-0106	N	N	E	N	E N	E E N	OS/VS Message Library: Service Aids and OLTEP Messages
SY28-0635-0 (ST68-0635-0) SN28-2541 SY28-0635-1	N	e N	E E	N	Е	Е	OS/VS1 Service Aids Logic
GN25-0103 **SN25-0114				L.	N	E N	
GC28-0638-0 (GT28-0638-0) GC28-0638-1 (GQ28-0638-1)	N	N	E				OS/VS SYS1.LOGREC Error Recording
GC28-0668-0 (GT28-0668-0) GC28-0668-1 **GN25-0111				N	N	E N	OS/VS1 SYS1.LOGREC Error Recording
SY28-0639-0 (ST68-0639-0) SY28-0639-1 (SQ68-0639-1)	N	N	Е				OS/VS SYS1.LOGREC Error Recording Logic
SY28-0669-0 (ST68-0669-0) SY28-0669-1 **SN25-0112				N	N	E N	OS/VS1 SYS1.LOGREC Error Recording Logic
GC28-0673-1				N	E	Е	OS/VS System Modification Program (SMP)
**GX28-0684-1		N	N	N	E	Е	OS and OS/VS SMP Reference Summary

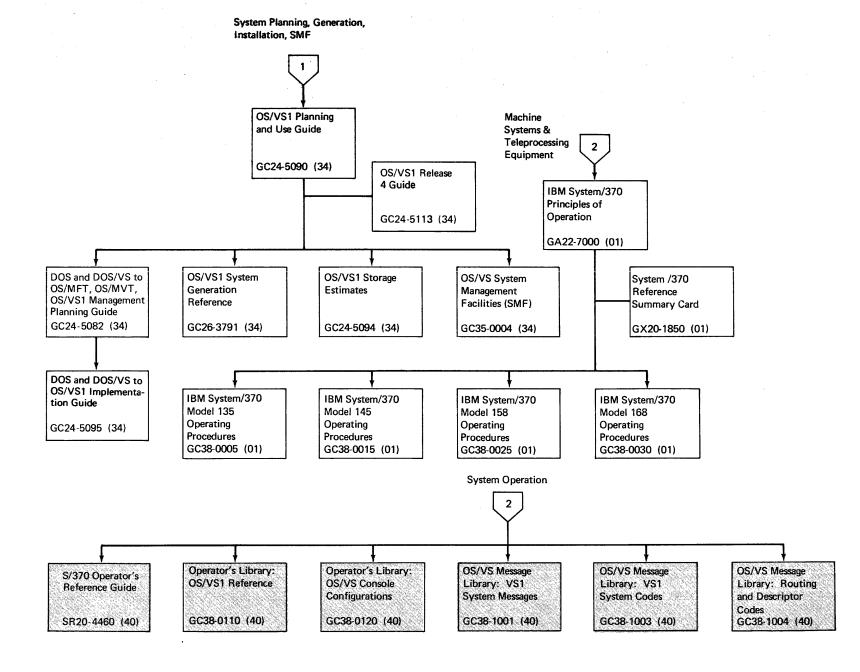
	vs	1 REL	EASE				
ORDER NO./TNL'S	<u>1.0</u>	<u>2.0</u>	2.6	<u>3.0</u>	<u>3.1</u>	4.0	TITLE
SY28-0685-1	N	N	N	N	E	E	OS/VS SMP Logic
GC 28-0663-0 GN28-2561 **GN28-2588					N N	e E N	DOS/VS and OS/VS TOLTEP
SY28-0664-0					N	Е	DOS/VS and OS/VS TOLTEP Logic
38 Remote Job Ent	ry						
GC30-2012-1 GN28-0596	N N	E E	E E	E E	E E		OS/MFT, OS/MVT, and OS/VS1: CRJE Concepts and Facilities Prog. No. 360S-RC-551 (MFT/MVT), 5741-SC1-0A (VS1)
GC 30-2016-1	N	E	E	E	E		OS/MFT, OS/MVT, and OS/VS1: CRJE System
GN28-0598 GN28-0613 GN28-0618	N	E N	E E	E E N	E E E		Programmer's Guide, Prog. No. 360S-RC-551 (MFT/MVT), 5741-SC1-OA (VS1)
GC38-0335-0	N	Е	Е	Е	E		Operator's Library: OS/VS1 CRJE
GC30-2014-1 GN28-0597 GN28-0612	N N	E E N	E E E	E E E	E E E		OS/MFT, OS/MVT, and OS/VS1: CRJE Terminal User's Guide, Prog. No. 360S-RC-551 (MFT/MVT), 5741-SC1-0A (VS1)
GY30-2011-1 GN28-0599 GN28-0614 GN28-0617	N N	e E N	E E E	E E N	E E E		OS/MFT, OS/MVT, and OS/VS1: CRJE Logic, Prog. No. 360S-RC-551 (MFT/MVT), 5741-SC1-OA (VS1)
GC28-6878-0		N	Е				OS/VS1 RES System Programmer's Guide
(GT28-6878-0) GN24-5466 GC28-6878-1		N	Е	N			
(GQ28-6878-1) GC28-6878-2				14	N	Е	
**GN24-5496						N	
GC28-6879-0 (GT28-6879-0)		N	E				OS/VS1 RES Workstation User's Guide
GN24-5467 GC28-6879-1		N	E	N	Е	E	
GN24-5484 **GN24-5497					N	E N	
SY28-0660-0		N	Е	Е	Е	Е	OS/VS1 RES Account Facilities Logic
GC 38-0330-0 GN24-5465		N N	E E				Operator's Library: OS/VS1 RES
40 System Operati	on						
GC38-0120-1 (GQ38-0120-1)	N						Operator's Library: OS/VS Console Configurations
GC38-0120-17 GC38-0120-2 (GT38-0120-2)		N	Е				
GC 38-0120-3				N	Е	Е	
GC38-0255-0	N						Operator's Library: OS/VS1 Display Consoles
(^ ~~38-0255-0) G ,-0255-2# **GN27-1480		N	Е	Е	E N	E E	
GC 38-0110-0	N				IN	E	Operator's Library: OS/VS1 Reference
(GT38-0110-0) GC38-0110-2	N	N	Е				operator s himary. US/VSI Reference
(GQ38-0110-2)		N	Б	N			
GC38-0110-3 (GT00-0144-0)				N	N 7		
GC 38-0110-4 **(GT00-0159-0) **GC 38-0110-5)					N	N	
GC38-1004-1	N						OS/VS Message Library: Routing and Descriptor Codes
(GQ38-1004-1) GC38-1004-2		N	Е				,
-			_				

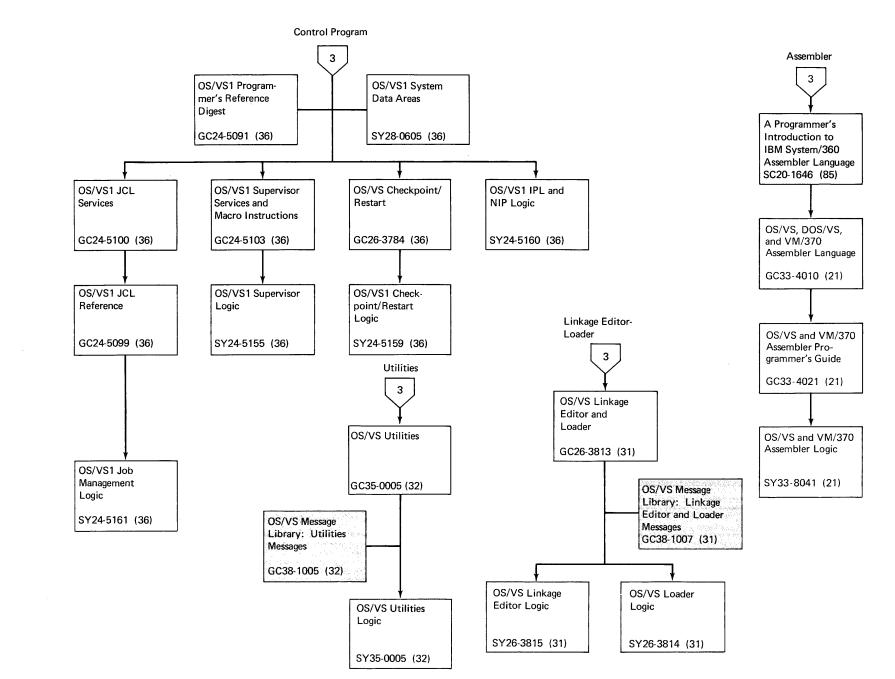
	vs	1 REL	EASE				
ORDER NO./TNL'S	<u>1.0</u>	2.0	2.6	3.0	<u>3.1</u>	4.0	TITLE
(GT00-0133) GC38-1004-3 (GT00-0150-0) GC38-1004-4 **(GT00-0161-0) **GC38-1004-5				N	N	N	
**GC38-1011-0						N	OS/VS Message Library: Subsystem Support Services Message
GC38-1003-0 (GT38-1003-0) GC38-1003-2 (GQ38-1003-2) GC38-1003-3 (GT00-0149-0) GC38-1003-4 **(GT00-0180-0) **GC38-1003-5	N	N	N	N	N	N	OS/VS Message Library VS1 System Codes
GC 38-1001-0 (GT38-1001-0) GC 38-1001-1 (GQ 38-1001-1) GN 24-5472 GC 38-1001-2 (GT00-0148-0) GC 38-1001-3 **(GT00-0160-0) **GC 38-1001-4	N	N	E	N	N	N	OS/VS Message Library: VS1 System Messages

This chart addresses VS1 as a member of the OS family. Subsequent charts indicate prerequisite relationships for specific VS1 topics. Arrows suggest a reading sequence or information path. Lines without arrowheads indicate material that does not discuss the concepts of the system but contains valuable reference material.

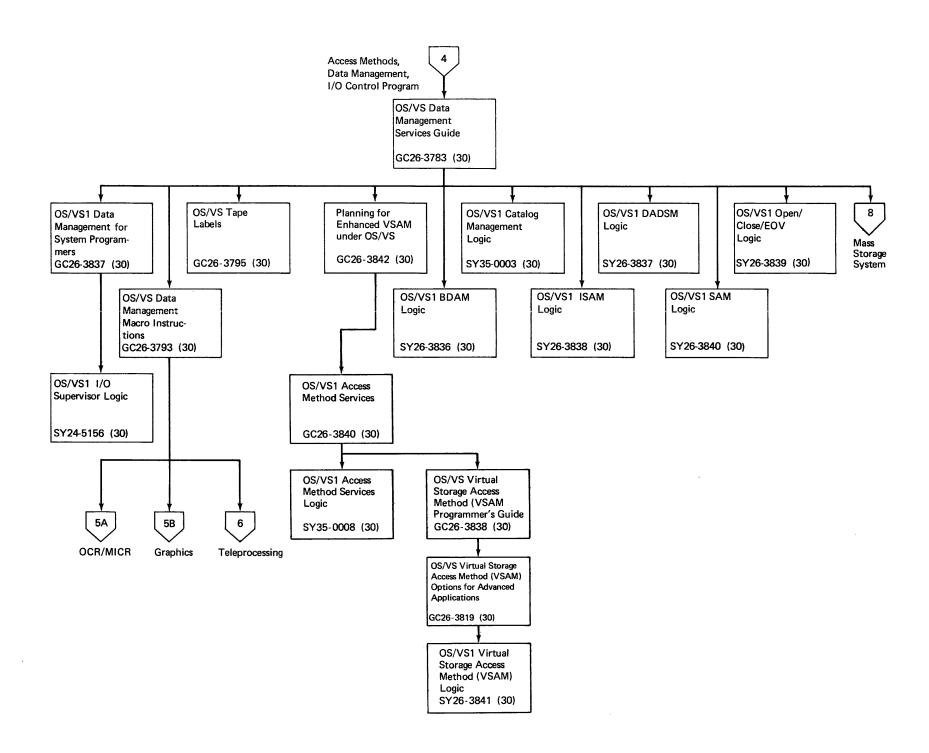
Books belonging to the Operator's Library and the Message Library are placed according to subject. They are shaded for easy identification. Numbers in parentheses () are subject codes.

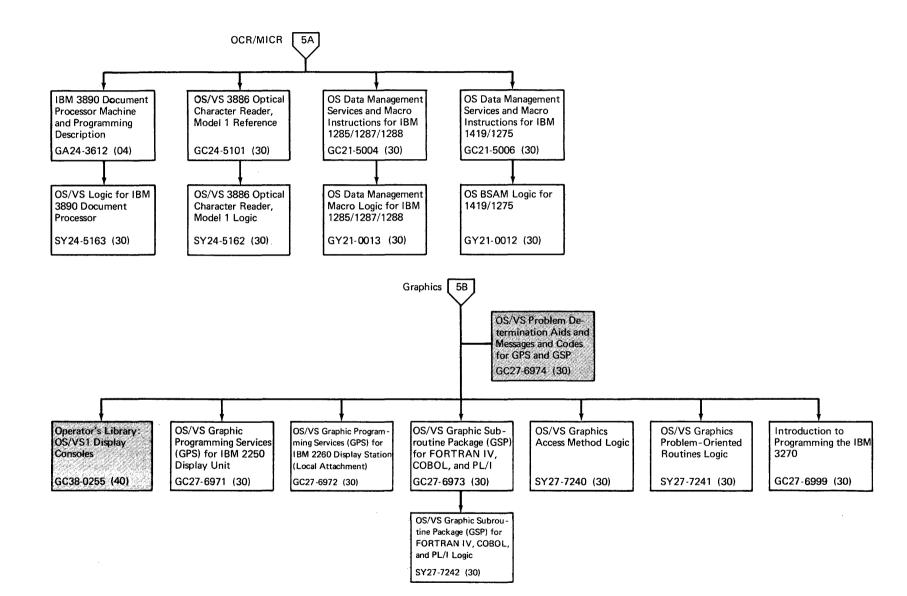




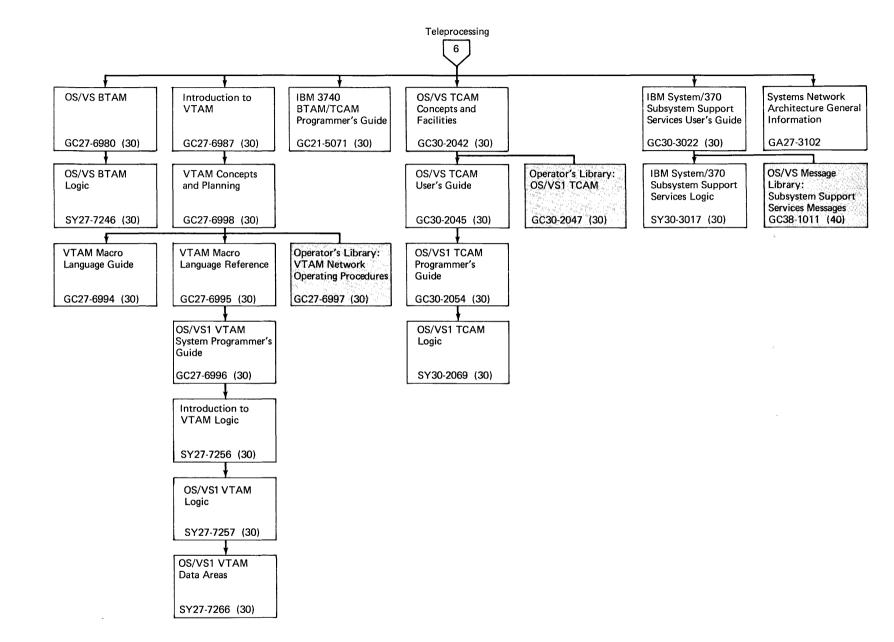


OS/VS1 Release 4 (Chart 3 of 8)

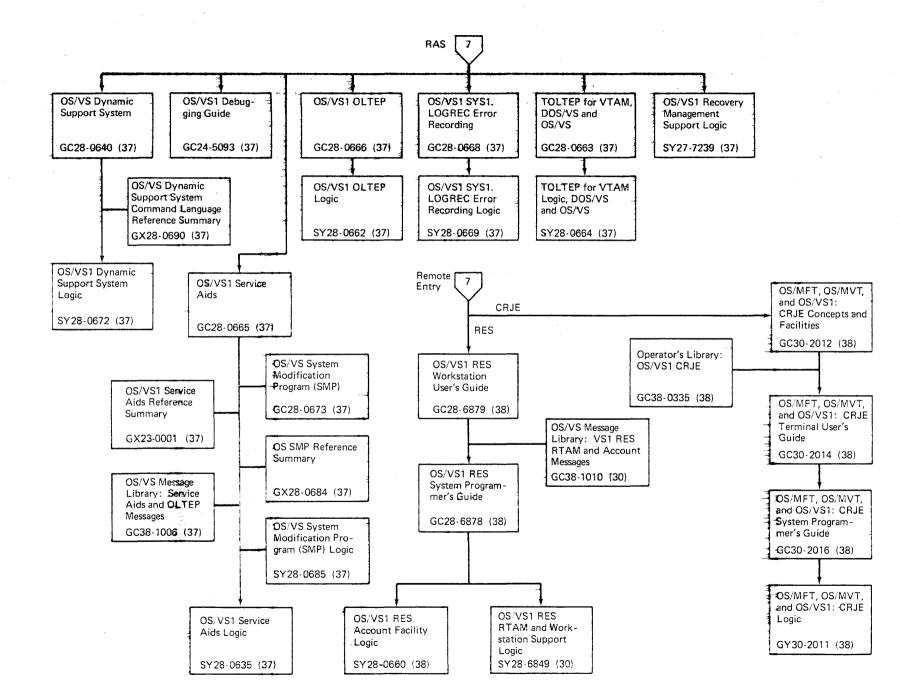




OS/VS1 Release 4 (Chart 5 of 8)

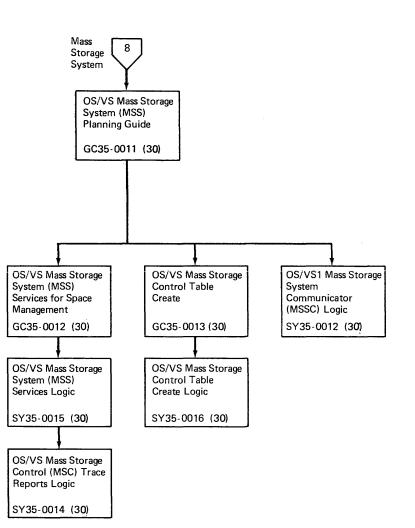


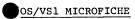
OS/VS1 Release 4 (Chart 6 of 8)



OS/VS1 Release 4 (Chart 7 of 8)

دین دب OS/VS1 Release 4 (Chart 8 of 8)





ORDER NUMBER	<u>1.0</u>	RELEA	<u>SE</u> 2.6	<u>3.0</u>	<u>3.1</u>	<u>4.0</u>	TITLE	PROGRAM NUMBER
SJD2-2000-00 (STD2-2000-00) SJD2-2000-01 (SQD2-2000-01) SJD2-2000-02 (ST00-5000-02) SJD2-2000-03 (ST00-5200-00) ** SJD2-2000-04**	N	N	N	N	E	N	IPL	5741-sc1-c1
SJD2-2001-00 (STD2-2001-00) SJD2-2001-01 (SQD2-2001-01) SJD2-2001-02 (ST00-5001-02 SJD2-2001-03 (ST00-5100-00) SJD2-2001-04 (ST00-5201-00)** SSC0-7381 SJD2-2001-05**	N	N	N	N	N N	N	IOS	5 7 41-SC1-C3
SSC0-6055** SJD2-2002-00 (STD2-2002-01) SJD2-2002-01 (SQD2-2002-02) (ST00-5002-02) SJD2-2002-03 (ST00-5101-00) SJD2-2002-04) (ST00-5202-00)** SJD2-2002-05** SSC0-6056**	N	N	N	N	N	N N N	SUP ERV ISOR	5741-SC1-C5
SJD2-2003-00 (ST00-5003-00) SJD2-2003-01 (ST00-5102-0) SJD2-2003-02 (ST00-5203-00) ** SJD2-2003-03**			N	N	N	A	MAPPING MACROS	5741-SC1-01
SJD2-2004-01 (ST00-5004-01) SJD2-2004-02 (ST00-5103-00) SJD2-2004-04 (ST00-5248-00)** SJD2-2004-05**			N	N	N	N	INDEX	
SJD2-2009-00 (STD2-2009-00) SJD2-2009-01 (SQD2-2009-01) SJD2-2009-02) (ST00-5005-2) SJD2-2009-03 (ST00-5104-00) SJD2-2009-04 (ST00-5204-00)** SJD2-2009-05**	N	N	N	N	N	N	SCHEDULER-SMF	5741-SC1-00
SJD2-2010-00 (STD2-2010-00) SJD2-2010-01 (SQD2-2010-01 SJD2-2010-02 (ST00-5006-02) SJD2-2010-03 (ST00-5105-00) SJD2-2010-04 SSC0-6014**	N	N	N	N	N	E N	UNIT/RCD/ERF	5741-SC1-CB

CRDER NUMBER	<u>1.0</u>	<u>RELÉ</u> 2.0	ASE 2.6	<u>3.0</u>	<u>3.1</u>	4.0	TITLE	FRCGRAM NUMBER
SJD2-2014-00 (STD2-2014-00) SJD2-2014-01	N	N					JECS	5741-SC1-B0
(SQD2-2014-01)								
SJD2-2014-02			N					
(ST00-5007-02)								
SJD2-2014-03 (S100-5106-00)				N				· · ·
SJD2-2014-04					N			
(ST00-5205-00) **								
SSC0-6922					N			
SJD2-2014-05**						N		
SJD2-2015-00	N						I/P STREAM CTL	5741-SC1-B1
(STD2-2015-00)								
SJD2-2015-01		N						* .
(SQD2-2015-01)								
SJD2-2015-02 (ST00-5008-02)			N					
SJD2-2015-03				N				
(ST00-5107-00)								·
SJD2-2015-04					N			
(ST00-5206-00)**					N			
SSC0-6942 SJD2-2015-05**					N	N		
SSC0-6049**						N		
SJD2-2016-00	N						O/P STREAM CTI	5741-SC1-B2
(SID2-2016-00)		N						
SJD2-2016-01 (SQD2-2016-01)		N						
SJD2-2016-02			N					· · ·
(ST00-5009-02)								
SJD2-2016-03				N				
(ST00-5108-00) SJD2-2016-04					N			
(ST00-5207-00) **					14			
SJD2-2016-05**						N		
SSC0-6051**						N		
SJD2-2017-00	N						SYSTEM RESTARI	5741-SC1-B3
(STD2-2017-00)								
SJD2-2017-01		N						
(SQD2-2017-01								
SJD2-2017-02 (ST00-5010-02)			N					
SJD2-2017-03				N				
(ST00-5109-00)								
SJD2-2017-04					N			,
(ST00-5208-00)** SJD2-2017-05**						N		
SSC0-6052**						N		
SJD2-2018-00	N						ALLOCATION	5741-SC1-B4
(STD2-2018-00) SJD2-2018-01		N						
(SQD2-2018-01)								
SJD2-2018-02			N					
(ST00-5011-02) SID2-2019-03				N				. · ·
SJD2-2018-03 (ST00-5110-00)				11				
SJD2-2018-04					Ń			· · · · · · · · · · · · · · · · · · ·
(ST00-5209-00)**								
SSC0-7002					N			
SJD2-2018-05** SSC0-6053**						N N		
0000-0000++						14		
SJD2-2019-00	N						SWADS MANAGER	5741-SC1-B5
(STD2-2019-00)								· · ·
SJD2-2019-01 (SQD2-2019-01)		N						
SJD2-2019-02			N					
(ST00-5012-02)								
SJD2-2019-03				N				
(ST00-5111-00) SJD2-2019-04					N			
(ST00-5210-00)**					IN			
SJD2-2019-05**						N		

CRDER NUMBER	<u>1.0</u>	<u>RELEASE</u> 2.0 2.6	<u>3.0</u>	<u>3.1</u>	<u>4.0</u>	TITLE	FRCGRAM NUMPER
SJD2-2020-00 (STD2-2020-00) SJD2-2020-01 (SQD2-2020-01) SJD2-2020-02 (ST00-5013-02) SJD2-2020-03 (ST00-5112-00) SJD2-2020-04 (ST00-5211-00)** SJD2-2020-05**	N	N N	N	N	N	INITIATOR	5741-SC1-B6
SJD2-2021-00 (STD2-2021-00) SJD2-2021-01 (SQD2-2021-01) SJD2-2021-02 (ST00-5014-02) SJD2-2021-03 (ST00-5113-00) SJD2-2021-04 (ST00-5212-00)** SSC0-7062 SJD2-2021-05**	N	N N	N	N N	N	TERMINATION	574 1- SC1-B7
SJD2-2022-00 (STD2-2022-00) SJD2-2022-01 (SQD2-2022-01) SJD2-2022-02 (ST00-5015-02) SJD2-2022-03 (ST00-5114-00) SJD2-2022-04 (ST00-5213-00)** SJD2-2022-05** SSC0-6054**	N	N	N	N	N N	Commands	5741-SC1-E8
SJD2-2023-00 (STD2-2023-00) SJD2-2023-01 (SQD2-2023-01) SJD2-2023-02 (ST00-5016-02) SJD2-2023-03 (ST00-5115-00) SJD2-2023-04 (ST00-5214-00)** SJD2-2023-05**	N	N	N	N	N	INTERPRETER	5741-SC1-B9
SJD2-2024-00 (STD2-2024-00) SJD2-2024-01 (SQD2-2024-01) SJD2-2024-02 (ST00-5017-02) SJD2-2024-03 (ST00-5116-00) SJD2-2024-04 (ST00-5215-00)** SJD2-2024-05**	N	N N	N	N	N	RESTART RDR/DSDR PROCESSING	5741-SC1-BE
SJD2-2025-00 (STD2-2025-00) SJD2-2025-01 (SQD2-2025-01) SJD2-2025-02 (ST00-5018-02) SJD2-2025-03 (ST00-5117-00) SJD2-2025-04 SSC0-6047**	N	N N	N	N	E N	SYSTEM LCG	5741-SC1-BE
SJD2-2026-00 (STD2-2026-00) SJD2-2026-01 (ST00-5019-01) SJD2-2026-02 (ST00-5118-00)	N	EN	N			WTP	5741-SC1-BF

CRDER_NUMBER	<u>1.0</u>	<u>RELE2</u> 2.0	ASE 2.6	<u>3.0</u>	<u>3.1</u>	4.0	TITLE	FRCGRAM NUMBER
SJD2-2026-03 (ST00-5216-00)** SJD2-2026-04**					N	N		
SJD2-2027-00 (STD2-2027-00) SJD2-2027-01 (SQD2-2027-01) SJD2-2027-02 (ST00-5020-02) SJD2-2027-03 (ST00-5217-00)** SJD2-2027-04**	N	N	ĸ	N	E	N	MSI	5741-SC1-BG
SJD2-2028-00 (STD2-2028-00) SJD2-2028-01 (SQD2-2028-01) SJD2-2028-02	N	N	N				IMCJOEQE	5741-SC1-17
(ST00-5021-02) SJD2-2028-03				N	E			
SJD2-2030-00 (STD2-2030-00) SJD2-2030-01 (SQD2-2030-01) SJD2-2030-02 (ST00-5022-02)	N	N	N				DIDCCS	5741-sc1-c4
(STD2-2030-03 (STD0-5119-00) SJD2-2030-04 SSC0-6004** SSC0-6041**				N	N	E N N		
SJD2-2031-00 (STD2-2031-00) SJD2-2031-01 (SQD2-2031-01) SJD2-2031-02 (ST00-5023-02) SJD2-2031-03	N	N	N	N			GAM	5741-SC1-GC
(ST00-5120-00) SJD2-2031-04					N			
SJD2-2032-00 (STD2-2032-00) SJD2-2032-01 (SQD2+2032-01) SJD2-2032-02 (ST00-5024-02) SJD2-2032-03 (ST00-5121-00)	N	N	N	N			GSP	5741-SC1-07
SJD2-2032-04 SJD2-2033-00	N				N		RMS	5741-SC1-CE
(STD2-2033-00) SJD2-2033-01 (SQD2-2033-01) SJD2-2033-02 (ST00-5025-02) SJD2-2033-03 (ST00-5122-00) SSC0-6741 SJD2-2033-04 SSC0-6003**	14	N	N	N N	N	E N		5.41 OCT CE
SJD2-2034-00 (STD2-2034-01) SJD2-2034-01 (SQD2-2034-01) SJD2-2034-02 (ST00-5026-02) SJD2-2034-03 (ST00-5123-00) SJD2-2034-04 SSC0-6086**	N	N	N	N	N	E N	SYSTEM ASSEMBLER	5 741-SC1- 03
SJD2-2038-00 (STD2-2038-00)	N						ORB/EREP/RDE	5741-SC1-CD

ORDER NUMBER	<u>1.0</u>	RELEAS		<u>.0</u>	<u>3.1</u>	4.0	TITLE	PRCGRAM_NUMBER
SJD2-2038-01) (SQD2-2038-01) SJD2-2038-02 (ST00-5027-02) SJD2-2038-03 (ST00-5124-00) SJD2-2038-04 SSC0-6722 SSC0-6002** SSC0-6036**		N	N	N	N N	e e n N		
SJD2-2041-00 (STD2-2041-01) SJD2-2041-01) SJD2-2041-01) SJD2-2041-02 (ST00-5028-02) SJD2-2041-03 (ST00-5125-00) SJD2-2041-04 SSC0-6007** SSC0-6042**	N	N	N	N	N	E N N	GTF	5741-SC1-11
SJD2-2042-00 (STD2-2042-00) SJD2-2042-01 (SQD2-2042-01) SJD2-2042-02 (ST00-5029-02) SJD2-2042-03 (ST00-5126-00) SJD2-2042-04 (ST00-5218-00)** SJD2-2042-05** SSC0-6038**	N	N	N	N	N	N N	HMASPZAP	5741-SC1-12
SJD2-2043-00 (STD2-2043-00) SJD2-2043-01 (SQD2-2043-01) SJD2-2043-02 (ST00-5030-02) SJD2-2043-03 (ST00-5127-00) SJD2-2043-04 SSC0-6008**	N	N	N	N	N	E N	HMEPREMF	5741-SC1-13
SJD2-2044-00 (STD2-2044-00) SJD2-2044-01 (SQD2-2044-01) SJD2-2044-02 (ST00-5031-02) SJD2-2044-03	N	N	N	N	E		HMDSADMP	5741-SC1-15
SJD2-2045-00 (STD2-2045-00) SJD2-2045-01 (SQD2-2045-01) SJD2-2045-02 (ST00-5032-02) SJD2-2045-03 SSC0-6005**	N	N	N	N	E	E N	HMAPTFLE	5741-SC1-16
SJD2-2046-00 (STD2-2046-01) SJD2-2046-01 (SQD2-2046-01) SJD2-2046-02 (ST00-5033-02) SJD2-2046-03 (ST00-5128-00) SJD2-2046-04 SSC0-6761 SSC0-6761	N	N	N	N	N N	E E N	CITEF	5741-SC1-06
SJD2-2047-00 (STD2-2047-00) SJD2-2047-01	N	N				N	EXTENCER SVC ROUTER	5741-SC1-CF

ORDER NUMBER	1.0	$\frac{\text{RELE}}{2.0}$	<u>ASE</u> 2.6	3.0	<u>3.1</u>	4.0	TITLE	PRCGRAM_NUMBER
(SQD2-2047-01)								
SJD2-2047-02			N	E	Ε			
SJD2-2048-00	N						IFHLIST	5741-SC1-U2
(STD2-2048-00)	IN						1111101	5742 002 02
SJD2-2048-01		N						
(SCD2-2048-01)								
SJD2-2048-02			N					
(ST00-5034-02)								
SJD2-2048-03				N				
(ST00-5129-00) SJD2-2048-04					N	Е		
SSC0-6028**					21	N		
SJD2-2049-00	N						BTAM	5741-SC1-20
(STD2-2049-00)		N						
SJD2-2049-01 (SQD2-2049-01)		N						
SJD2-2049-02			N					
(ST00-5035-02)								
SJD2-2049-03				N				
(ST00-5130-00)						-		
SJD2-2049-04					N	E		
SSC0-6011** SSC0-6065**						N N		
3360-0003++								
SJD2-2051-00	N	Е					OCR	5741-SC1-D5
(STD2-2051-00)								
SJD2-2051-01			N					
(ST00-5036-01)				N				
SJD2-2051-02 (ST00-5131-00)				IN IN				
SJD2-2051-03					N			
(ST00-5219-00)**								
SSC0-6561					N			
SJD2-2053-04**						N		
SJD2-2053-00	N	Е					IEBTCRIN	5741-SC1-UG
(STD2-2053-00)		Ľ					100.10.	3712 002 00
SJD2-2053-01			N					
(ST00-5037-01)								
SJD2-22053-02				N	E			
(ST00-5220-00)** SJD2-2053-03**						N		
2002-2003-03++						IN		
SJD2-2054-00	N						CHK/RSIRI	5741-SC1-09
(STD2-2054-00)								
SJD2-2054-01		N						
(SQD2-2054-01)			N					
SJD2-2054-02 (ST00-5038-02)			IN					
SJD2-2054-03				N				
(ST00-5132-00)								
SJD2-2054-04					N			
(ST00-5221-00)**						3.7		
SJD2-2054-05** SSC0-6066**						N N		
5500-0000++						14		
SJE2-2055-00	N						FETCH	5741-SC1-C7
(STD2-2055-00)								
SJD2-2055-01		N						
(SQD2-2055-01)			NI					
SJD2-2055-02 (ST00-5039-02)			N					
SJD2-2055-03				N				
(ST00-5133-00)								
SJD2-2055-04					N			
(ST00-5222-00)**						-		
SJD2-2055-05**						N		
SJD2-2056-00	N						OVERLAY SUPERVISOR	5741-SC1-C2
(SID2-2056-00)								
SJD2-2056-01		N						
(SQD2-2056-01)								
			N					
SJD2-2056-02								
(SI00-5040-02)				N				
				N				

ORDER NUMBER	<u>1.0</u>	RELEASE		<u>3.1</u>	4.0	TITLE	PROGRAM NUMBER
SJD2-2057-00 (STD2-2057-00) SJD2-2057-01 (SQD2-2057-01) SJD2-2057-02 (ST00-5041-02) SJD2-2057-03 (ST00-55135-00)	N	N	N		_	SAM	5741-SC1-D0
SJD2-2057-04 SSC0-6462 SSC0-6015** SSC0-6073**				N N	e e n n		· · ·
SJD2-2058-00 (STD2-2058-00) SJD2-2058-01 (SQD2-2058-01) SJD2-2058-02 (ST00-5042-02) SJD2-2058-03 (ST00-5136-00)	N	N	N			OPEN/CLCSE/EOV	5741-SC1-D1
SJD2-2058-04 SSC0-6482 SSC0-6016** SSC0-6074**				N N	E E N N		
SJD2-2059-00 (STD2-2059-00) SJD2-2059-01 (SQD2-2059-01) SJD2-2059-02 (ST00-5043-02) SJD2-2059-03	N	N N	N			Pam	5741-SC1-D2
(ST00-5137-00) SJD2-2059-04 (ST00-5223-00)** SJD2-2059-05** SSC0-6075**				N	N N		
SJD2-2060-00 (STD2-2060-00) SJD2-2060-01 (SQD2-2060-01) SJD2-2060-02 (ST00-5044-02) SJD2-2060-03 (ST00-5138-00)	N	N	N			EAESM	5741-SC1-D4
SJD2-2060-04 SSC0-6541 SSC0-6018** SSC0-6078**				N N	E E N N		
SJD2-2061-00 (STD2-2061-00) SJD2-2061-01 (SQD2-2061-01) SJD2-2061-02 (ST00-5045-02) SJD2-2061-03	N	N N	N			MICR	5741-SC1-D6
(ST00-5139-00) SJD2-2061-04 SSC0-6019** SSC0-6077**				N	E N N		
SJD2-2062-00 (STD2-2062-00) SJD2-2062-01 (SQD2-2062-01) SJD2-2062-02 (ST00-5046-02) SJD2-2062-03	N	N	N			CAM	5741-SC1-D7
(ST00-5140-00) SJD2-2062-04 SSC0-6601 SSC0-6022** SSC0-6078**				N N	E E N N		

ORDER NUMBER	<u>1.0</u>	<u>RELEASE</u> 2.0 2.	<u>6 3.0</u>	<u>3.1</u>	<u>4.0</u>	TITLE	FRCGRAM NUMBER
SJD2-2063-00 (STD2-2063-00) SJD2-2063-01 (SQD2-2063-01) SJD2-2063-02 (ST00-5047-02) SJD2-2063-03 (ST00-5141-00) SJD2-2063-04 SSC0-6702 SSC0-6023** SSC0-6079**	N	N N	N	N N	E E N N	ISAM	5741-SC1-D8
SJD2-2064-00 (STD2-2064-01) SJD2-2064-01 (SQD2-2064-01) SJD2-2064-02 (ST00-5048-02) SJD2-2064-03 (ST00-5142-00) SJD2-2064-04 SSC0-7422 SSC0-6024** SSC0-6060**	N	N N	N	N N	E E N N	JAM	5741-SC1-D9
SJD2-2067-00 (STD2-2067-00) SJD2-2067-01 (ST00-5049-01) SJD2-2067-02 (ST00-5143-00) SJD2-2067-03	N	E	N	N		Last-Erp	5741-SC1-CA
SJD2-2068-00 (STD2-2068-01) SJD2-2068-01 (SQD2-2068-02) (ST00-5050-02) SJD2-2068-03 (ST00-5144-00) SJD2-2068-04 (ST00-5224-00)** SSC0-6021 SJD2-2068-05** SSC0-6033**	N	N N	N	N N	N N	LINKAGE ELITOR	5741-SC1-04
SJD2-2069-00 (STD2-2069-00) SJD2-2069-01 (SQD2-2069-01) SJD2-2069-02 (ST00-5051-02) SJD2-2069-03 (ST00-5145-00) SJD2-2069-04	N	N N	N .	N		LCADER	57410SC1-05
SJD2-2074-00 (STD2-2074-00) SJD2-2074-01 (SQD2-2074-01) SJD2-2074-02 (ST00-5052-02) SJD2-2074-03 (ST00-5146-00) SJD2-2074-04 SSC0-7142 SSC0-6071**	N	N N	N	N N	E E N	JESCOMPATINT	5741-SC1-DB
SJD2-2076-00 (STD2-2076-00) SJD2-2076-01 (SQD2-2076-01) (ST00-5053-01) SJD2-2076-02 (ST00-5147-00) SJD2-2076-03 SSC0-6030**	N	N N	N	N	E N	HMBLIST	5741-sc1-14

ORDER NUMBER	<u>1.0</u>	<u>RELEA</u>	<u>SE</u> 2.6	<u>3.0</u>	<u>3.1</u>	<u>4.0</u>	TITLE	FROGRAM NUMBER
SSC0-6067**						N		
SJD2-2077-00 (STD2-2077-00) SJD2-2077-01 (ST00-5054-01) SJD2-2077-02 (ST00-5148-00) SJD2-2077-03	N	Е	N	N	N		IBCDMPRS	5741-SC1-I0
(ST00-5225-00)** SJD2-2077-04**					-	N		
SJD2-2078-00 (STD2-2078-00) SJD2-2078-01 (ST00-5055-01) SJD2-2078-02 (ST00-5149-00) SJD2-2078-03 (ST00-5226-00)**	N	Е	N	N	N		IBCDASDI	574 <u>1-sc1-</u> I1
SJD2-2078-04**		-				N		5744 004 70
SJD2-2079-00 (STD-2079-00) SJD2-2079-01	N	E	E	Е			ICAPRTBL	5741-SC1-12
SJD2-2080-00 (STD2-2080-00) SJD2-2080-01 (SQD2-2080-01) SJD2-2080-02 (ST00-5056-02)	N	N	N				IEMDASDR	5741-SC1-UO
SJD2-2080-03 (ST00-5150-00) SJD2-2080-04 SSC0-6121 SSC0-6027** SSC0-6035**				N	N N	E E N N		
SJD2-2081-00 (STD2-2081-00) SJD2-2081-01	N	Е	E	E			IEHICSUP	5741-sc1-u1
SJD2-2082-00 (STD2-2082-00) SJD2-2082-01 (ST00-5057-01) SJD2-2082-02 (ST00-5151-00) SJD2-2082-03	N	Е	N	N	N	E	IFHATLAS	5741-SC1-UF
SSC0-6062**						N		
SJD2-2084-00 (STD2-2084-00) SJD2-2084-01 (SQD2-2084-01) SJD2-2084-02 (ST00-5058-02) SJD2-2084-03 (ST00-5152-00)	N	N	N	N			CRJE	5741-SC1-CA
SJD2-2084-04 SSC0-7501 SSC0-6006** SSC0-6039**					N N	E E N N		
SJD2-2085-00 (STD2-2085-00) SJD2-2085-01 (SQD2-2085-01) SJD2-2085-02 (ST00-5059-02) SJD2-2085-03 (ST00-5153-00) SJD2-2085-04 SSC0-6029**	N	N	N	N	N	EN	IEBCCFY	5741-SC1-U6
SJD2-2086-00 (STD2-2086-00) SJD2-2086-01	N	N					IEFGENER	5741-SC1-U7

ORDER NUMBER	<u>1.0</u>	<u>RELEASE</u> 2.0 2.6	<u>3.0</u>	<u>3.1</u>	<u>4.0</u>	TITLE	FRCGRAM NUMBER
(SQD2-2086-01) SJD2-2086-02 (ST00-5060-02) SJD2-2086-03 (ST00-5154-00) SJD2-2086-04		N	N	N			
SJD2-2087-00 (STD2-2087-00) SJD2-2087-01 (SQD2-2087-01) SJD2-2087-02 (ST00-5061-02) SJD2-2087-03 (ST00-5155-00) SJD2-2087-04 SSC0-6084**	N	N N	N	N	E N	IEBUPDTE	5741-SC1-U8
SJD2-2088-00 (STD2-2088-00) SJD2-2088-01 (SQD2-2088-01) SJD2-2088-02 (ST00-5062-02) SJD2-2088-03 (ST00-5156-00) SJD2-2088-04	N	N	N	N		IEBPTPCH	5741-SC1-UA
SJD2-2089-00 (STD2-2089-00) SJD2-2089-01 (SQD2-2089-01) SJD2-2089-02 (ST00-5063-02) SJD2-2089-03 (ST00-5157-00)	N	N N	N			IEBCCMFR	5741-SC1-UK
SJD2-2089-04 SSC0-6026** SJD2-2090-00 (STD2-2090-00) SJD2-2090-01 (SQD2-2090-01) SJD2-2090-02	N	N		N	E N	IERISAM	5741-SC1-UH
(ST00-5064-02) SJD2-2090-03 (ST00-5158-00) SJD2-2090-04 SJD2-2091-00 (STD2-2091-00) SJD2-2091-01	N	N	N	N		IEBDG	5741-SC1-UJ
(SQD2-2091-01) SJD2-2091-02 (ST00-5065-02) SJD2-2091-03 (ST00-5159-00) SJD2-2091-04 SSC0-6083**		N	N	N	E N		
SJD2-2092-00 (STD2-2092-00) SJD2-2092-01 (SQD2-2092-01) SJD2-2092-02 (ST00-5066-02) SJD2-2092-03 (ST00-5160-00)	N	N N	N			IEHMOVE	5741-SC1-UC
SJD2-2092-04 SSC0-6202 SSC0-6025** SSC0-6061** SJD2-2094-00 (STD2-2094-00)	N	E		N N	e e n N	SMF	5741-SC1-02
(SJD2-2094-01 (ST00-5067-01) SJD2-2094-02		N	N	E			

CRDER_NUMBER	<u>1.0</u>	<u>RELEASE</u> 2.0 2.6	<u>3.0</u>	<u>3.1</u>	4.0	TITLE	PRCGRAM NUMBER
SJD2-2096-00	N					IEHPRCGM	5741-SC1-U3
((STD2-2096-00)							
SJD2-2096-01 (SQD2-2096-01)		N					
SJD2-2096-02		N					
(ST00-5068-02)							
SJD2-2096-03 (ST00-5161-00)			N				
SJD2-2096-04				N			
SSC0-6181				N			
SJD2-2097-00	N					IEHINITT	5741-SC1-UD
(STD2-2097-00)		N					
SJD2-2097-01 (SQD2-2097-01)		N					
SJD2-2097-02		N					
(ST00-5069-02) SJD2-2097-03			N				
(ST00-5162-00)			.,				
SJD2-2097-04				N			
SJD2-2098-00	N	Е				IEHSTATR	5741-SC1-UE
(STD2-2098-00)		N					
SJD2-2098-01 (ST00-5070-01)		N					
SJD2-2098-02			N				
(ST00-5163-00) SJD2-2098-03				N			
(ST00-5229-00)**							
SJD2-2098-04**					N		
SJD2-2099-00	N					CATALOG	5741-SC1-D3
(STD2-2099-00) SJD2-2099-01		N					
(SQD2-2099-01)		II.					
SJD2-2099-02		N					
(ST00-5071-02) SJD2-2099-03			N				
(ST00-5164-00)					_		
SJD2-2099-04 SSC0-6521				N N	E E		
SSC0-6017**					N		
SJD2-2100-00	N	Е				PASSWORD PROTECT	5741-SC1-DC
(STD2-2100-00)			_				
SJD2-2100-01 (ST00-5165-00)		E	E				
SJD2-2100-02				N			
(ST00-5230-00)** SJD2-2100-03**					N		
SSC0-6072**					N		
SJD2-2101-00	N					TAPE ERP/VES	5741-SC1-CC
(STD2-2101-00)	14					TAPE ERPTVES	3741-301-00
SJD2-2101-01		N					
(SQD2-2101-01) SJD2-2101-02		Ň					
(ST00-5072-02)		-					
SJD2-2101-03 (ST00-5166-00)			N				
SJD2-2101-04				N			
(ST00-5231-00)**							
SJD2-2101-05** SSC0-6085**					N N		
SJD2-2102-00	Б	ЕЕ	E			IEBEDIT	5741-SC1-U9
(ST00-5167-00)	E	L L	C			TEDEPTI	J/41-3C1-03
SJD2-2102-01				N			
(ST00-5232-00)** SJD2-2102-02**					N		
						DEC	E741 CO1 DD
SJD2-2105-00 (STD2-2105-00)	N	E				RES	5741-SC1-BB
DJD2-2105-01		N					
(ST00-5073-01) SJD2-2105-02			N				
(ST00-5168-00)			14				
SJD2-2105-03 (ST00-5233-00)**				N			
(9740-9799-00/##							

ORDER NUMBER	<u>1.0</u>	RELEA	<u>SE</u> 2.6	<u>3.0</u>	<u>3.1</u>	4.0	TITLE	PROGRAM NUMBER
SJD2-2105-04** SSC0-6046**						N N		
SJD2-2106-00 (ST00-5074-00) SJD2-2106-02 (ST00-5169-00) SJD2-2106-03		N	E	N	N	Е	HMEPREMP EEIT	5741-SC1-18
SSC0-6009**						N		
SJD2-2107-00 (ST00-5075-00) SJD2-2107-01 (ST00-5170-00) SJD2-2107-02			N	N	N		RES ACCT FACILITY	5741-SC1-EC
SJD2-2108-00 (STD2-2108-00) SJD2-2108-01 (ST00-5076-01)	N	Е	N				3505/3525 RER/PCH	5741-SC1-DD
SJD2-2108-02 (ST00-5171-00) SJD2-2108-02 SSC0-6013**				N	N	E N		
SJD2-2110-00 (ST00-5077-00)		N	E				EX F/F SIMULATOR	5741-SC1-CP
SJD2-2110-01 (ST00-5234-00)** SJD2-2110-02**				N	Е	N		
SJD2-2111-00 (STD2-2111-00) SJD2-2111-01 (ST00-5078-01)	N	E	N				NIP	5741-SC1-C8
SJD2-2111-02 (ST00-5172-00) SJD2-2111-03 (ST00-5235-00)**				N	N			
SSC0-7410 SJD2-2111-04** SSC0-6057**					N	N N		
SJD2-2113-00 (ST00-5236-00)** SSC0-6050					N N		VTAM	5741-sc1-23
SSC0-6051 SJD2-2113-01** SSC0-6081**					N	N N		
SJD2-2114-00 (ST00-5080-00) SJD2-2114-01			N	N			ICCAMS	5741-SC1-DK
(ST00-5173-00) SJD2-2114-02 (ST00-5237-00)**					N N			
SSC0-7010 SJD2-2114-03** SSC0-6034**					N	N N		
SJD2-2115-00 (ST00-5174-00) SSC0-7615				N N			3890-DOC PROC	5741-SC1-DF
SJD2-2115-01 (ST00-5238-00)** SSC0-7616 SJD2-2115-02**					N N	N		
SJD2-2116-00 (ST00-5175-00)				N	N		3886 CCR	5741-SC1-DL
SJD2-2116-01) (ST00-5239-00)** SSC0-7626 SJD2-2116-02**					N N	N		
SJD2-2117-00 (ST00-5081-00) SJD2-2117-01			N	N			STATUS	
(5100-5176-00)								

CRDER NUMBER	<u>1.0</u>	RELEASE 2.0 2.6	<u>3.0</u>	<u>3.1</u>	4.0	TITLE	PROGRAM_NUMBER
SJD2-2117-02 (ST00-5250-00)** SJD2-2117-03**			N	E	N		
SJD2-2118-00 (ST00-5082-00) SJD2-2118-01 (ST00-5177-00) SJD2-2118-02 (ST00-5240-00)** SSC0-7597 SJD2-2118-03** SSC0-6068**		N	N	E N N	N N	VSAM	5741-SC1-DE
SJD2-2119-01 (ST00-5178-00) SJD2-2119-02 SSC0-7636 SSC0-6010**			N	N N	E E N	ESS	5741-SC1-10
SJD2-2120-00 (ST00-5241-00)** SSC0-7230 SJD2-2120-01** SSC0-6045**				N N	N N	HMASMF	5741-SC1-30
SJD2-2121-00 (ST00-5179-00) SJD2-2121-01			N	N		Power Warning ICR	5741-SC1-0E
SJD2-2122-00 (ST00-5180-00) SJD2-2122-01 (ST00-5242-00)** SJD2-2122-02** SSC0-6048**			N	N	N N	ISSP	5741-SC1-BK
SJD2-2124-00 (ST00-5181-00) SJD2-2124-01 (ST00-5243-00)** SSC0-7310 SSC0-7311 SJD2-2124-02** SSC0-6059**			N	N N N	N N	тсам 5	5741-SC1-21
SJD2-2140-00 (ST00-5184-00) SSC0-7553 SJD2-2140-00 (ST00-5247-00)** SSC0-7450** SJD2-2140-02**			N N	N N	N	JOB LIST MGR	5741-SC1-BJ
SJD2-2129-00 (ST00-5182-00) SJD2-2129-01 (ST00-5245-00)** SJD2-2129-02**			N	N	N	(IMCCSJÇD)	5741-sc1-19
SJD2-2135-00	IND	EP				3540 Liskette	5741-SC1-BJ
SJD2-2131-00** SJD2-2126-00 SSC0-6070 SSC0-6012** SSC0-6064**				N N	N E N N	3540 Diskette 3600 Host Support	5741-SC1-DN 5741-SC1-24
SJD2-2128-00 (ST00-5244-00)** SJD2-2128-01** SSC0-6058**				N	N N	SYSCEN	5741-sc1-s1
SJD2-2133-00 (ST00-5183-00) SJD2-2133-01 (ST00-5246-00)** SSC0-7282 SJD2-2133-02**			N	N N	N	SSS Host Support	5741-SC1-SS

CRDER NUMBER	<u>1.0</u>	<u>RELE</u> 2.0	<u>ASE</u> 2.6	3.0	<u>3.1</u>	4.0	TITLE	FRCGRAM NUMBER
SSC0-6069**						N		
SJD2-2134-00 SSC0-7250 SSC0-7251 SSC0-6031** SSC0-6044**					N N N	E E N N		
SJD2-2419-0					N		NCP3/PEP/EP Support Services Programs (SSP)	5744-BA2 5744-BA2

OS/VS2 (OS/VIRTUAL STORAGE 2) 20-40

***** * The presence of an N, E, or C shows that the related item applies to the release(s) specified. * N: New for this release. * E: Existing book, initially issued for other than this release; also applies * * * * * to this release. * C: Issued for a component release that can be added to this release. * * INDEP = Release-Independent. ** - Change or addition. # - Reprint including TNLs (no change). * * GT, GQ, ST, SQ order numbers (appearing in parentheses) are temporary order numbers for back-* level release publications. Be sure to use the temporary number when ordering. * * ******* VS2 RELEASE

	<u></u>	2 RELEASE	<u></u>		
ORDER NO./TNL'S	<u>1.0</u>	<u>1.681.7</u>	<u>2.0</u>	3.0	TITLE
20 General Informat:	<u>lon</u>				
GC20-1753-1	N	E			OS/VS2 Release 1 Features (Supplement)
GC28-0602-0		N			OS/VS2 Master Index
GY28-0603-0		N			OS/VS2 Master Index of Logic
21 Assembler					
GC33-4010-1 (GT33-4010-1)	N	E			CS/VS, EOS/VS, and VM/370 Assembler Language
GN33-8166		С			
GN33-8168		С			
GC33-4010-4#			N	E	
GC33-4021-1 (GT33-4021-1)		N			OS/VS and VM/370 Assembler Programmer's Guide
GC33-4021-2			N		
**GN33-8186			N	E	
SY33-8041-0 (ST63-8041-0)	N	Е			OS/VS and VM/370 Assembler Logic
SN33-8152	N	E			
SN33-8158	N	E E			
SY33-8041-1			N	E	

30 Access Methods, Data Management, Storage/Communications Control Programs	30	Access	Methods.	Data	Management,	Storag	e/Communica	tions	Control	Programs
---	----	--------	----------	------	-------------	--------	-------------	-------	---------	----------

GC35-0009-0 (GT35-0009-0)		с			OS/VS Access Method Services
GC26-3836-1			N		OS/VS Access Method Services
**GC26-3841-0				N	OS/VS2 Access Method Services
SY35-0008-0 **(ST75-0008-0) SN35-0012		с			OS/VS Access Method Services Logic
SY35-0010-0 **(ST75-0010-0) **SY35-0010-1			N	N	OS/VS2 Access Method Services Logic
GC26-3799-0 (GT26-3799-0) GC26-3799-1 (GQ26-3799-1)	N C	E			OS/VS VSAM Planning Guide
GC26-3799-2 GC26-3835-1#	с	с			OS/VS VSAM System Information
GC26-3819-0 (GT26-3819-0) GC26-3819-1 **(GQ26-3819-1) **GC26-3819-2		с	N	N	OS/VS VSAM Options for Advanced Applications
GC26-3818-0		с		11	OS/VS VSAM Programmer's Guide

	VS2	RELEASE			
ORDER NO./TNL'S	<u>1.0</u>	<u>1.681.7</u>	2.0	<u>3.0</u>	TITLE
**(GT26-3818-0)					
GC26-3838-0 **(GT26-3838-0) **GC26-3838-1			N	N	OS/VS VSAM Programmer's Guide
SY26-3817-0 (ST66-3817-0)		С			OS/VS VSAM Logic
SY26-3825-0 **SN26-0782			N	E N	OS/VS2 VSAM Logic
SY26-3789-1 (ST66-3789-1)	N	Е			OS/VS ELAM Logic
SN26-8029	N	E			
SY26-3831-0 **SN26-0786			N	E N	OS/VS2 ELAM Logic
SY35-0003-1	N				OS/VS Catalog Management Logic
(SQ75-0003-1) SY35-0003-2	Е	Е			
**(ST00-0181-0)	-				
SN35-0011	Е	E			
SY26-3826-0 **(ST66-3826-0)			N		CS/VS2 Catalog Management Logic
**SY26-3826-1				N	
SC35-0010-0			N		OS/VS2 Using OS Catalog Management with the Master Catalog: CVOL Processor
SY35-0011-0			N		OS/VS2 CVOL Processor Logic
**(ST75-0011-0) **SY35-0011-1				N	
SY26-3787-0	N				OS/VS DADSM Logic
(ST66-3787-0)					
SN26-8023 SY26-3787-1 (SQ66-3787-1)	N E	E			
SY26-3828-0 **(ST66-3828-0) **SY26-3828-1			N	N	OS/VS2 DADSM Logic
GC26-3793-2	N	Е			OS/VS Eata Management Macro Instructions
(GT00-0132-0) GC26-3793-3			N		
**(GT00-0178-0)			IN		
**GC26-3793-4)				N	
GC26-3783-2	N	E			OS/VS Eata Management Services Guide
(GT26-3783-2) GN26-0763	N	N			
GC26-3783-3			N		
**(GT00-0177-0) **GC26-3783-4				N	
GC28-0631-2 (GT28-0631-2)		N			OS/VS Lata Management For System Programmers
GC26-3830-0 **(GT26-3830-0) **GC26-3830-1			N	N	OS/VS2 Lata Management
GC24-5109-0 GN24-5494	IND	EP			CS/VS Eiskette Copy Programming Support Reference Manual
S¥24-5165-0	IND	Ξ₽			CS/VS Liskette Copy Programming Support PLM
SY27-7240-0 SN27-1389	N N	E E			OS/VS Graphics Access Method Logic
SY27-7260-0 **SN27-1465			N N	E E	CS/VS2 Graphic Access Method Logic
GC27-6971-0 GN27-1391	N N	E E	E E	E	OS/VS Graphic Programming Services (GPS) for IBM 2250 Display Unit

	<u>vs</u> 2	RELEASE			
ORDER NO./TNL'S	<u>1.0</u>	<u>1.6£1.7</u>	2.0	3.0	TITLE
GN27-1437			N	E	
GC27-6972-0 GN27-1392	N N	E E	E E	E E	OS/VS Graphic Programming Services (GPS) for IEM 2260 Eisplay Station (Local Attachment)
GC27-6973-0 GN27-1393	N N	E E	E E	E E	OS/VS Graphic Subroutine Package (GSP) for FCRTRAN IV, CCEOL, and PL/I
SY27-7242-0 SN27-1390	N N	E E	E E	E E	CS/VS Graphic Subroutine Package (GSP) for FCRTRAN IV, COEOL, and PL/I Logic
GC27-6974-0 GN27-1394	N N	E E	E E	E E	OS/VS Problem Determination Aids and Messages and Codes for GPS and GSP
GN27-1438 SY27-7241-0	N	Е	N E	E E	OS/VS Graphics Problem-Criented Routines Logic
SY26-3823-0	N				05/VS2 I/O Supervisor Logic
(ST66-3823-0)		N			
SY26-3823-1 (SQ66-3823-1)		IN			
SY26-3823-2 **(ST00-0179-0) **SY26-3823-3			N	N	
SY26-3834-1			N	Е	05/VS2 Virtual I/O Logic
SY26-3786-2 (ST66-3786-2)	N	E			OS/VS ISAM Logic
SY26-3833-0			N	Е	OS/VS2 ISAM Logic
**GC35-0011-0				N	OS/VS MSS Flanning Guide
**GC35-0012-0				N	OS/VS Mass Storage System (MSS) Service for Space Mgmt.
**GC35-0013-0				N	OS/VS Mass Storage System Control Table Create
**SY35-0013-0				N	OS/VS2 Mass Storage System Communicator (MSSC) Logic
**SY35-0014-0				N	OS/VS Mass Storage System Service Logic
**SY35-0016-0				N	OS/VS Mass Storage Control Table Create Logic
SY26-3785-1	N				OS/VS Cpen/Close/EOV Logic
(SQ66-3785-1) SY26-3785-2	Е	E			
(ST00-0138-0)					
SY26-3827-0			N		OS/VS2 Open/Close/EOV Logic
**(ST66-3821-0) **SY26-3827-1				N	
SY26-3788-2 (ST66-3788-2)	N	E			OS/VS SAM Logic
SY26-3832-0 **(ST66-3832-0)			N	N	OS/VS2 SAM Logic
**(3100-3832-0) **SY26-3832-1				IN	
GC26-3795-1		N			OS/VS Tape Labels
(GT26-3795-1)					
GC26-3795-2			N		
GC27-6980-0 (GT27-6980-0)	N				OS/VS BTAM
GN27-1397 GC27-6980-2#	N C	E	Е		
**(GQ27-6980-2) **GC27-6980-3	-	-	-	N	
SY27-7246-0 (ST67-7246-0)	N	Е			OS/VS BTAM Logic
SN27-1398	N	E			
SN27-1401 SY27-7246-1	с	E	N	Е	
GC30-2022-2	N	E			OS TCAM Concepts and Facilities

	VS2 RELE	ASE		
ORDER NO./TNL'S	<u>1.0 1.68</u>	<u>1.7</u> <u>2.0</u>	3.0	TITLE
**GC30-2042-0		N	E	OS/VS TCAM Level 8 Concepts and Facilities
GC30-2025-0 (GT30-2025-0)	N			OS TCAM User's Guide
GC30-2025-2 GN30-2581	E H N			Level 5
**GC30-2045-0			N	OS/VS TCAM Level 8 User's Guide
GC30-2034-1 (GO30-2034-1)	N			OS/VS TCAM Programmer's Guide
GC30-2034-2 GN30-5554	C H C			
GC30-2044-0 GN30-5558				OS/VS TCAM Level 5 Prcgrammer's Guide
**GC30-2041-0			N	OS/VS2 TCAM Level 8 Programmer's Guide
GC38-0305-0	N			Operator's Library: OS/VS TCAM
GC30-2037-0 GN30-3017 GN30-3019	C	С		Operator's Library: OS/VS TCAM (Level 5) Level 6
**GC30-2046-0			N	Operator's Library: CS/VS2 TCAM Level 8
GC30-2036-1#	С			OS/VS TCAM Level 4 Component Release Guide
GC30-2038-0 GN30-3020	1 1	N N		OS/VS TCAM Level 5 Component Release Guide
SY30-2039-1	N			OS/VS TCAM Level 4 Logic
(ST70-2039-1) SY30-2039-2) SN30-5555	с			
SY30-2049-0	C	2		OS/VS TCAM Level 5 Logic
SY30-2059-0		N		CS/VS TCAM Level 6 Logic
**SY30-2040-0			N	OS/VS2 TCAM Level 8 Logic
GC30-3009-1	1	Ň		NCP/TCAM Network User's Guide
**GC26-3842-0	INDEP			Planning fcr Enhanced VTAM under OS/VS
**GC27-6987-3	INDEP			Introduction to VTAM
**SY27-7267-0			N	CS/VS2 VTAM Data Areas
**GC28-0688-0			N	OS/VS2 System Programming Library: VTAM
**GC27-6998-1		N	N	VTAM Concepts and Facilities
GC27-6994-0 **GN27-1469 **GN27-1481		N	E N N	VIAM Macro Language Guide
**GC27-6995-2			N	Operator's Library: VTAM Macro Language Reference
**GC27-6997-0 **GN27-1484			N N	Operator's Library: VTAM Network Operating Procedures
**SY27-7256-1			N	Introduction to VTAM Logic
**SY28-0621-0			N	OS/VS2 VTAM Logic
**GC30-3022-2			N	S/370 Subsystem Support Services User's Guide
**SY30-3017-1 **(ST70-3017-1)		N		S/370 Subsystem Support Services Logic

	VS2	RELEASE			
ORDER NO./TNL'S	<u>1.0</u>	<u>1.681.7</u>	<u>2.0</u>	<u>3.0</u>	TITLE
**S¥30-3017-2				N	
GC21-5004-3	E	Е	E	Е	OS Data Management Services and Macro Instructions for 1285/1287/1288
GY21-0013-1 (GQ61-0013-1)	E	Е			OS Data Management Macro Logic for IBM 1285/1287/1288
GN21-5169	E E	E			
GN21-7659 GY21-0013-2	E	Е	Е	E	
GY21-0012-2	Е	Е	Е	E	OS BSAM Logic for IBM 1419/1275
GC21-5006-4	Е	Е	Е	E	CS Data Management Services and Macro Instructions for IBM 1419/1275
GC21-5097-0 **(GT21-5097-0) **GC21-5097-1 **GN28-2591	N	Е	Е	N N	OS and OS/VS Programming Support for the IEM 3505 Card Reader and 3525 Card Punch
**GC24-5107-0 **(GT24-5107-0) **GN24-5478	IND	EP			Planning Guide for OS/VS2 Support of IBM 3540
**SY24-5167-0				N	OS/VS2 logic for 3540 Diskette Input/Output Unit
**GC24-5111-0				N	CS/VS2 IEM 3540 Programmer's Reference
**GC27-0009-1				N	3600 Programming Installation Guide
**SY30-3024-0				N	3650 Subsystem Program Preparation Support; Transformation Definition Language Translator Logic
GC30-3003-1	INDI	EP			3704/3705 Communications Controllers Assembler Language
GC30-3002-5#	INDI	SP			3704/3705 Emulation, Generation and Utilities Guide and Reference
GC30-3005-4#	IND	EP			3704/3705 Emulation Program Storage & Performance Reference
SY30-3008-0 SN30-3016	IND	EP			3704/3705 Network Control & Emulation Programs: Data Areas
GC30-3008-0	INDE	ΣP			3704/3705 NCP/VS Generation & Utilities (v.3); Guide and Reference for OS/VS & DOS/VS VTAM Users
S¥30-3007-0	INDI	EP			3704/3705 Network Control Program/VS Logic
**SY30-3013-0 **SN30-2584 **SN30-2583	INDI	ΞP			3704/3705 Network Control Program/VTAM Logic
GY30-3012-1 GN30-3027 **GN30-2587	INDE	ΞP			3704/3705 Program Reference Handbook
GC30-3001-4	INDI	EP			IEM 3735 Programmer's Guide (OS, DOS, and VS Systems)
GY30-3000-0	Е	Е	Е	E	3735 Form Description Macro Instructions/Utility PLM
GY30-3500	E	E	E	E	(CS, DOS, and VS Systems)
GY30-3501 GY30-3504	N N	E E	E E	E E	
GC21-5071-1		·	N		3740 ETAM/TCAM Programmer's Guide
GC24-5101-0		N	E		OS/VS IEM 3886 Optical Character Reader Model 1
SY24-5162-0		N	E		Reference OS/VS IBM 3886 Model 1 Iogic
SY24-5163-0 **SN24-5502				N N	OS/VS IBM 3890 Document Processor Logic

	<u>vs2</u>	RELEASE			
ORDER NO./TNL'S	<u>1.0</u>	<u>1.681.7</u>	2,0	<u>3.0</u>	TITLE
31 Support Program	8				
GC26-3813-1 (GT26-3813-1) GC26-3813-2 GN26-0774 GN26-0779		N	N N N	E E E	OS/VS Linkage Editor and Loader
SY26-3815-0 SN26-8020 SN26-8033 SN26-0770	N N E	E E E	E E N	E E E E	OS/VS Linkage Editor Logic
SY26-3814-0 SN 26-8022 SN26-8032 SN 26-0771	N N E	E E E	E E N	E E E E	OS/VS Loader Logic
GC38-1007-2 (GT38-1007-2) GC38-1007-3 **(GT00-0176-0)	N	E	Е		OS/VS Message Library: Linkage Editor & Loader Messages
**GC38-1007-4 **GC27-0005-1				N N	3600 Finance Communication System Host Service Program Reference
32 Utilities					
GC35-0005-1 (GT35-0005-1) **GC35-0005-3 **(GT00-0184-0)	N	E	E		OS/VS Utilities
**GC35-0005-4	n	-		N	
SY35-0005-0 (ST75-0005-0)	N	E			OS/VS Utilities Logic
SN35-0008 **SY35-0005-2# **SN26-0784	N	N	N	E N	
GC38-1005-1 (GQ38-1005-1) GC38-1005-2	N	E			CS/VS Message Library: Utilities Messages
(GT00-0130-0) GC38-1005-3 **(GT00-0174-0) **GC38-1005-4			N	N	
34 System Planning	, Gener	ation, I	nstall	Lation, SM	F
GC28-0689-0 **GN28-2581 **GN28-2592			N	E N N	OS/VS Conversion Notebook
GC28-0681-0 **(GT28-0681-0) **GN28-2586 **GC28-0681-1			N N	N	OS/VS2 Initialization and Tuning Guide
GC28-0600-2	N	E		N	OS/VS2 Planning and Use Guide
GC28-0601-0	N				OS/VS2 Release 1 Guide
(GT28-0601-0) GC28-0601-1		N			OS/VS2 Release 1.6 Guide
(GQ28-0601-1) GC28-0601-2		N			OS/VS2 Release 1.7 Guide
GC28-0661-1#	N	Е			Introduction to OS/VS2 Release 2
GC28-0667-0 (GT28-0667-0) GC28-0667-1	N	Е	N		OS/VS2 Planning Guide for Release 2
GC28-0671-0			N		CS/VS2 Release 2 Guide
**GC28-0700-0				N	CS/VS2 Release 3 Guide
GC28-0604-0	N	E		54	OS/VS2 Storage Estimates

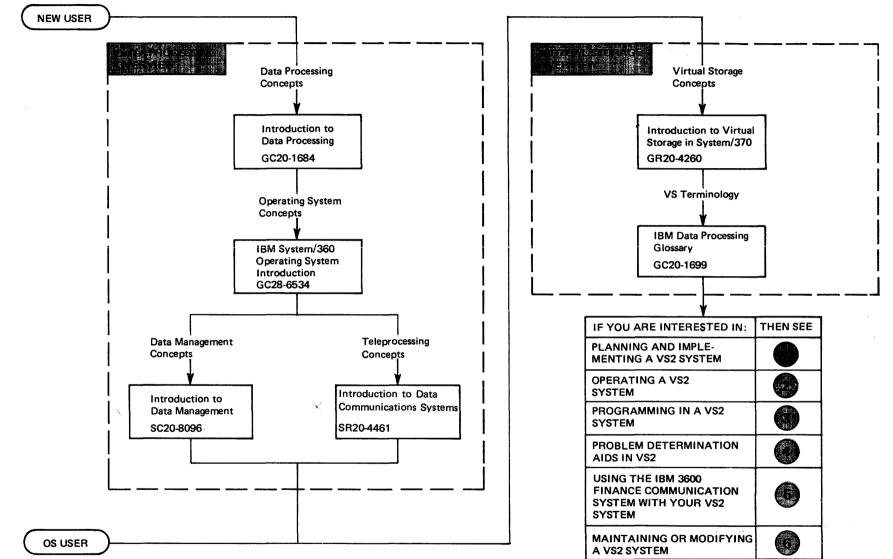
	VS2	RELEASE			
ORDER NO./TNL'S	<u>1.0</u>	1.681.7	2.0	<u>3.0</u>	TITLE
(GT28-0604-0) GC28-0604-2 **(GQ28-0604-2) **GC28-0604-3			N	N	
GC26-3790-1 **(GT26-3790-1)	N	E			OS/VS System Generation Introduction
GC26-3792-0 (GT26-3792-0) GN26-0760 GC26-3792-1 (GQ26-3792-1) GC26-3792-3 **(GT00-0175-0) **GC26-3792-4	N N	N	N	N	OS/VS2 System Generation Reference
GC35-0004-2 (GT00-0118-0) GC35-0004-4 (GT00-0134-0) GC35-0004-5 **(GT00-0170-0) GN28-2568 **GC35-0004-6	N	N	N	N	OS/VS System Management Facilities (SMF)
35 Emulation, Simula	ation				
**GC33-2017-0	INDE	P			Emulating DOS on IBM System/370 Under OS/VS
**S¥33-7015-0	INDE	P			DOS to OS/VS Emulator Logic
**GC33-2018-0	INDE	P			1401/1440/1460 OS/VS Emulator Reference,
**SY33-7016-0	INDE	P			1410/1440/1460 OS/VS Emulator Logic, Prog. No. 5744-AH1
**GC33-2019-0	INDE	P			1410/7010 CS/VS Emulator Reference
**SY33-7017-0	INDE	P			1410/7010 OS/VS Emulator Iogic, Prog. No. 5744-AG1
GC27-6948-2 **GN27-1460	INDE	P			7074 OS Emulator on System/370 Reference (MFT/MVT/VS1 and VS2)
GY27-7238-0 GN27-1409	INDE	P			7074 CS Emulator on Models 155/158 Logic
GY27-7228-1	INDE	P			7074 CS Emulator on Models 165/168 Logic
GC27-6952-2	INDE	P			7080 CS Emulator on Models 165/168 Reference
G¥27-7229-1	INDE	P			7080 OS Emulator on Models 165/168 Logic
GC27-6983-0	INDE	P			7094 OS Emulator on Models 165/168 Reference
GY27-7259-0	INDE	P			7094 CS Emulator on Models 165/168 Logic
36 Control Program					
**SY35-0009-1			N	Е	OS/VS2 Auxiliary Storage Management Logic PLM
GC26-3784-2 (GT26-3784-2) GC26-3784-4 **(GQ26-3784-4) **GC26-3784-5	N	Е	N	N	CS/VS Checkpoint/Restart
SY26-3820-0 (ST66-3820-0) SY26-3820-1 (SQ66-3820-1) SY26-3820-2 **(ST00-0183-0) **SY26-3820-3	N	E N	N	N	OS/VS2 Checkpoint/Restart Logic

	VS2	RELEASE			
ORDER NO./TNL'S	<u>1.0</u>	<u>1.6&1.7</u>	<u>2.0</u>	<u>3.0</u>	TITLE
GC27-6992-0	N				HASP II Version 4 System Programmer's Guide
GC27-6993-0	N				HASP II Version 4 Operator's Guide
GY27-7255-0	N				HASP II Version 4 Logic
SY28-0623-0 **SN28-2580			N	E N	OS/VS2 System Initialization Logic
sy27-7243-1#	N	Е			OS/VS2 IPL and NIP Logic
GC28-0618-2 (GT28-0618-2)	N	Е			OS/VS JCL Reference
GC28-0617-1 (GQ28-0617-1)	N				OS/VS JCL Services
GC28-0617-2 (GT00-0141-0)	Е	Е			
GC28-0692-0 ** (GT28-0692-0) GN28-2576			N N		OS/VS2 JCL
**GC28-0692-1				N	
GX28-0619-1 (GT00-0140-0)	N	Ε			OS/VS JCL Syntax Reference Summary
**SY28-0622-1 **SN25-0116		N	E	E N	OS/VS2 JES 2 (Job Entry Subsystem) Logic
GC28-0682-0 ** (GT28-0682-0)			N		OS/VS2 Job Management, Supervisor, and ISO
**GC28-0627-0				N	OS/VS2 Job Management
SY28-0620-0	N	E			OS/VS2 Job Management Logic
GC28-0686-0		N	Е	Е	OS/VS Power Warning Feature Support - ICR Guide
SY28-0687-0		N	E	Е	OS/VS Power Warning Feature Support Logic - ICR GUIDE
GC24-5091-2 (GT24-5091-2)	N	E			OS/VS Programmer's Reference Eigest
GC27-6979-2 (GT27-6979-2)		N			OS/VS Supervisor Services and Macro Instructions
GC28-0683-0 **GN28-2589			N	E N	OS/VS2 Supervisor Services and Macro Instructions
**GC28-0628-0				N	OS/VS2 Supervisor
SY27-7244-1#	N	E			CS/VS2 Supervisor Logic
SY28-0624-0 **SN28-2583			N	E N	OS/VS2 Scheduler and Supervisor Logic Vol. 1 of 3
SY28-0625-0 **SN28-2584			N	E N	OS/VS2 Scheduler and Supervisor Logic Vol. 2 of 3
S¥28-0626-0 **SN28-2585			N	E N	OS/VS2 Scheduler and Supervisor Logic Vol. 3 of 3
SY28-0606-0 (ST68-0606-0)	N	E			OS/VS2 System Data Areas NOTE: OS/VS2 System Data Areas for Release 2 available in microfiche only (SYB8-0606-1).
37 RAS					
GC28-0632-0	N	E			CS/VS2 Lebugging Guide
(GT28-0632-0) GN28-2560 GC28-0632-1		N	N		
GC28-0632-1 **(GQ28-0632-1) **GN28-2582			N		

	<u>vs2</u>	RELEASE			
ORDER NO./TNL'S	<u>1.0</u>	1.681.7	2.0	3.0	TITLE
**GC28-0632-2				N	
GC28-0640-0 (GT28-0640-0)	с	E			OS/VS Lynamic Support System
GN 28-2563 GC 28-064 0-1 **GN 28-2573		с	E	E N	
GX28-0690-0 (GT00-0137-0) GX28-0690-1	C	E	N	E	OS/VS ESS Command Language Reference Summary
SY28-0641-0 (ST68-0641-0)	с	E			OS/VS Dynamic Support System Logic
SY28-0679-0			N	Е	OS/VS2 Lynamic Support System Logic
GC38-1006-1 (GQ38-1006-1)	N				OS/VS Message Library: Service Aids and OLTEP Messages
GC38-1006-2 (GT00-0129-0) GC38-1006-3	E	E	E	E	nessageo
**GN25-0104 **GN25-0106			N	E N	
GC 28-0636 (GQ 28-0636-1)	N	E		E	OS/VS OLTEP
GC28-0675-0 **GN28-0106			N	E N	OS/VS2 System Programming Library: OLTEP
SY28-0637-1 (SQ68-0637-1)	N	Е			OS/VS OLTEP Logic
SY28-0676-0 **SN28-0108			N	E N	OS/VS2 CLTEP Logic
SY27-7239-0 (ST67-7239-0) SN27-1399	N N				OS/VS Recovery Management Support Logic
SY27-7239-1 (SQ67-7239-1)	N	N			
SN27-1407 **SY27-7250-1		N	N	E	OS/VS2 Recovery Management Support Logic
GC28-0633-1	N	Е	N	-	OS/VS Service Aids
(GT28-0633-1) GN28-2540	N	Е			
GC28-0674-0 **GN25-0105			N	E N	OS/VS2 Service Aids
GX28-0634-1 (GT00-0135-0) GX28-0634-2	N	Е	N		OS/VS Service Aids Reference Summary
**(GT00-0166)			IN		
**GX23-0002-0				N	OS/VS2 Service Aids Ref. Summary
SY28-0643-0 (ST68-0643-0) SY28-0643-1	N	Е	N		OS/VS2 Service Aids Logic
**(SQ68-0643-1) **SY28-0643-2				N	
GC28-0638-0 (GT28-0638-0) GC28-0638-1	N E	E			OS/VS SYS.1 LOGREC Frror Recording
(GQ28-0638-1)	-	_			
GC28-0677-0 **(GT28-0677-0) **GC28-0677-1			N	N	OS/VS2 System Programming Library: SYS.1 LOGREC Error Recording
SY28-0639-0 (ST68-0639-0) SY28-0639-1	N E	E			OS/VS SYS.1 LOGREC Error Recording Logic
5120-0037-1	E	Ľ			

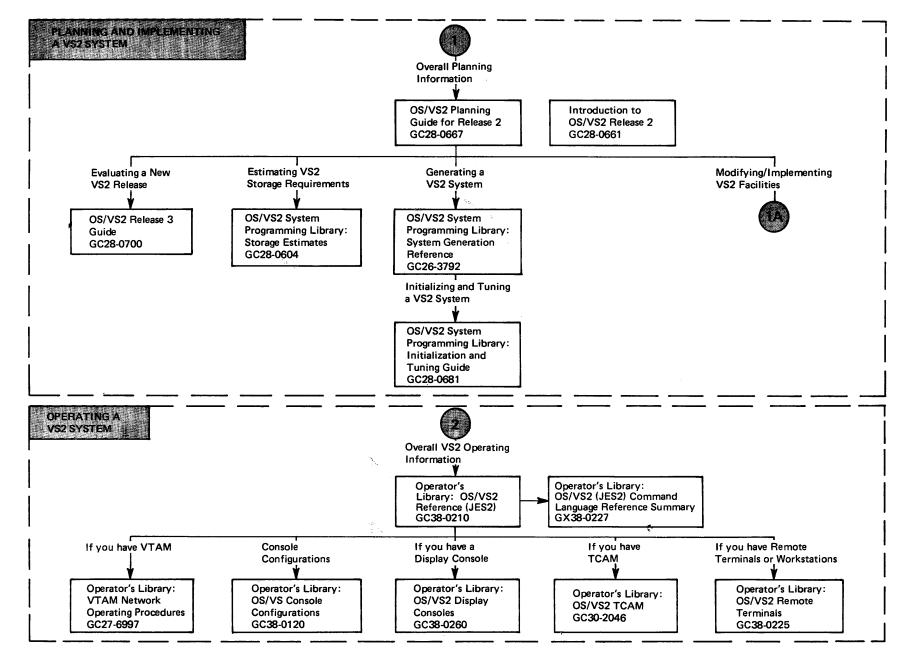
	VS2	RELEASE			
ORDER NO./TNL'S	<u>1.0</u>	1.681.7	2.0	<u>3.0</u>	TITLE
(SQ68-0639-1)					
SY28-0678-0 **(ST68-0678-0) **SY28-0678-1			N	N	OS/VS2 SYS.1 LOGREC Error Recording Logic
**GC28-0673-1			N	E .	OS/VS System Modification Program (SMP)
GX28-0684-0	N	Е	Е	Е	OS and OS/VS SMP Reference Summary
**G¥28-0685-1	N	E	E	E	OS/VS SMP Logic
GC28-0663-0 **GN28-2561 **GN28-2588		N	E N	E E N	DOS/VS and OS/VS TOLTEP
**SY28-0664-0			N	E	DOS/VS and CS/VS TOLTEP Logic
38 Remote Job Entry					
GC38-0225-0			N	Е	OS/VS2 Remote Terminals
<u>39 Time Sharing</u>		_			
GC28-0644-0 **(GT28-0644-0)	N	Е			CS/VS2 TSO Guide
GC28-0646-0 (GT28-0646-0)	N	E			OS/VS2 TSO Command Language Reference
GN28-2537 GC28-0646-1	с	E	N		
**(GQ28-0646-1) GN28-2572			N		
**GC28-0646-2				N	
GX28-0647-0 (GT00-0136-0)	N	E			OS/VS2 TSO Command Language Reference Summary
GX28-0647-1 **(GT00-0167-0)			N	N	
**GX28-0647-2				-	
SY28-0651-0 (ST68-0651-0)	N	Е			OS/VS2 TSO Command Processor Logic Volume 1: ACCOUNT
SY28-0651-1 **SN28-2579			N	E N	
SY33-8548-0	N	Е			OS/VS2 ISO Command Processor Logic Volume 2:
(ST73-8548-0) SY33-8548-1			N		EDIT
**(SQ73-8548-1) **SY33-8548-2				N	
SY35-0004-0	N	Е			OS/VS2 TSO Command Processor Logic Volume 3:
(ST75-0004-0) SY35-0004-1			N	Е	TEST
SY28-0652-0	N	E			OS/VS2 TSO Command Processor Logic Volume IV
(ST68-0652-0) SY28-0652-1			N		
**(SQ68-0652-1) **SY28-0652-2)				N	
SY28-0649-0 (ST68-0649-0)	N	E			05/VS2 TSO Control Program Logic
GC28-0691-0 (GT28-0691-0)		N			OS/VS2 TSO Enhancements
SY28-0659-0	N	E			OS/VS2 TSO Enhancements Logic
S¥28-0653-0		N	E		OS/VS2 TSO Enhancements No. 2 Logic
GC38-1009-1#	N	E			OS/VS Message Library: VS2 TSO Messages
GC38-0220-0	N	F			Operator's Library: CS/VS2 TSO

	<u>vs2</u>	RELEASE			
ORDER NO./TNL'S	1.0	<u>1.6&1.7</u>	2.0	<u>3.0</u>	TITLE
**GC28-0629-0				N	OS/VS2 System Programming Library: TSO
**GC28-6762-3	INDE	ΣP			OS/MVT and OS/VS2 TSO Terminals
GC28-0645-0 (GT28-0645-0) GC28-0645-1 **(GQ28-0645-1) **GC28-0645-2	N	E	N	N	CS/VS2 TSO Terminal User's Guide
SY28-0650-0 (ST68-0650-0) SY28-0650-1 **(SQ68-0650-1) **SY28-0650-2	N	E	N	N	OS/VS2 Terminal Monitor Program and Service Routines Logic
SY28-0654-0 **(ST68-0654-0) **SY28-0654-1			N	N .	OS/VS2 Terminal Messages Directory
GC28-0648-0 (GT28-0648-0) GC28-0648-1 **GN28-2578	N	E	N	E N	OS/VS2 TSO Guide to Writing a Terminal Monitor Program or a Command Processor
GC28-0695-0		N			OS/VS2 TSO Support for VSEASIC
SY28-0655-0		N			OS/VS2 TSO Support for VSEASIC Logic
40 System Operation					· · · · · · · · · · · · · · · · · · ·
GC38-0120-1 (GQ38-0120-1)	N				Cperator's Library: OS/VS Conscle Configurations
GC38-0120-2	Е	Е			
(GT38-0120-2) GC38-0120-3			N	E	
GC38-0260-0 (GT38-0260-0)	N	E			Operator's Library: CS/VS2 Display Consoles
GN27-1431 GC38-0260-1		E	N	F	
GC38-0210-0 (GT38-0210-0) GC38-0210-1 **(GQ38-0210-1)	N	E	N		Operator's Library: CS/VS2 Reference (JES2)
GN28-2575 **GC38-0210-2			N	N	
GX38-0227-0			N	E	Operator's Library: CS/VS2 (JES2) Command Language Reference Summary
GC38-1004-1 (GQ38-1004-1)	N	_			OS/VS Message Library: Routing and Descriptor Codes
GC38-1004-2 (GT00-0133-0) **GC38-1004-4 **(GT00-0161-0)	E	E	N		
**GC38-1004-5 **GC38-1011-0				N	OS/VS Message Library: Subsystem Support Services Messages
GC38-1008-0 (GT38-1008-0)	N	E			OS/VS Message Library: VS2 System Codes
GN28-2558 GC38-1008-1 **(GQ38-1008-1) GN28-2577		N	N N		
**GC38-1008-2			-	N	
GC38-1002-1 (GT38-1002-1) GC38-1002-2		N	N		OS/VS Message Library: VS2 System Messages
**(GQ38-1002-2) GN28-2574 **GC38-1002-3			N	N	

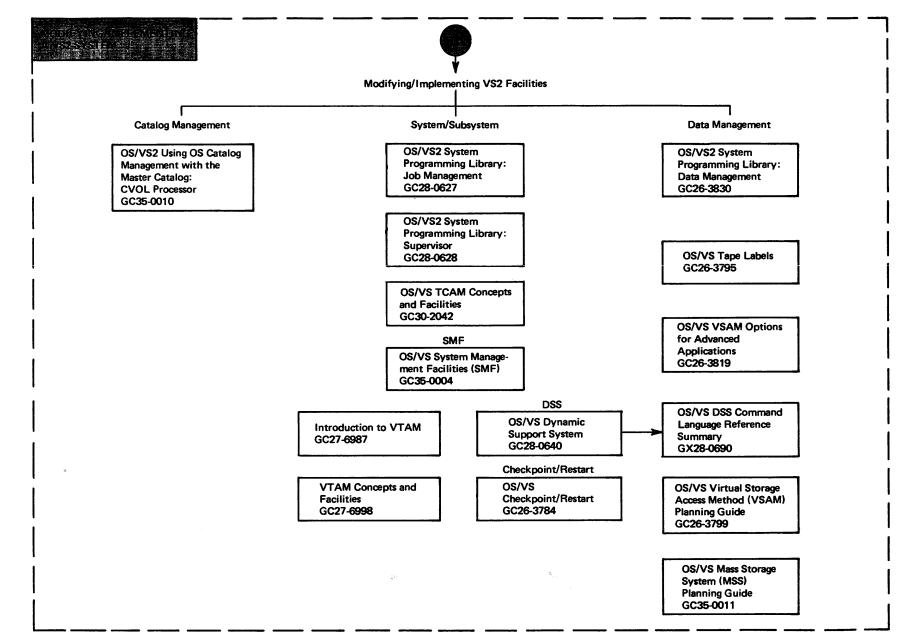


OS/VS2 Release 3 (Chart 1 of 13)

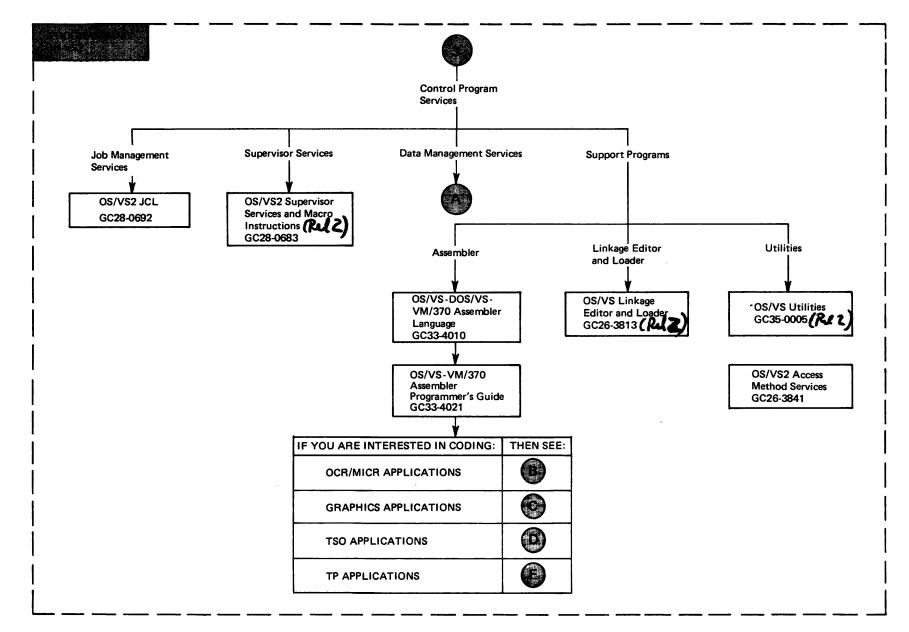
OS/VS2 Library Charts (Thirteen Charts)

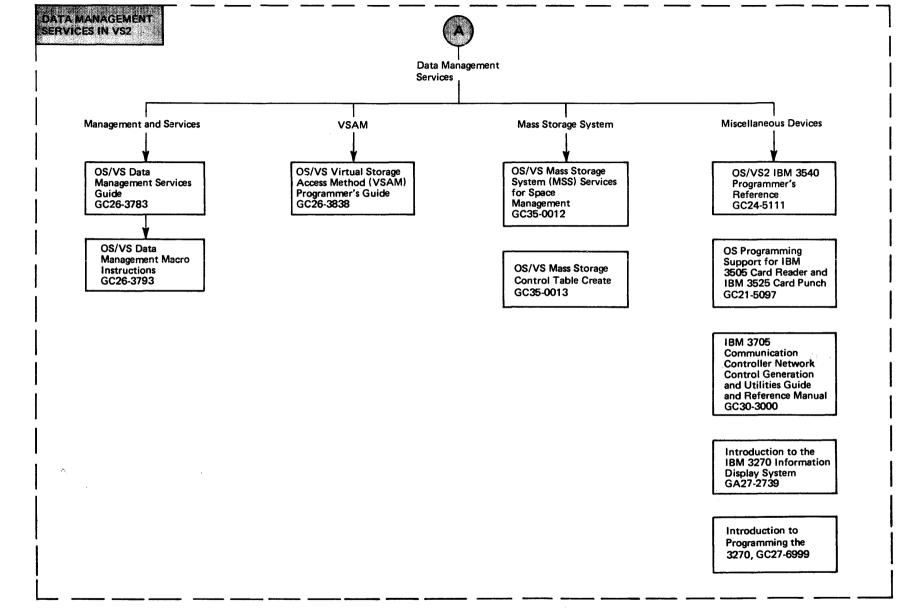


OS/VS2 Release 3 (Chart 2 of 13)



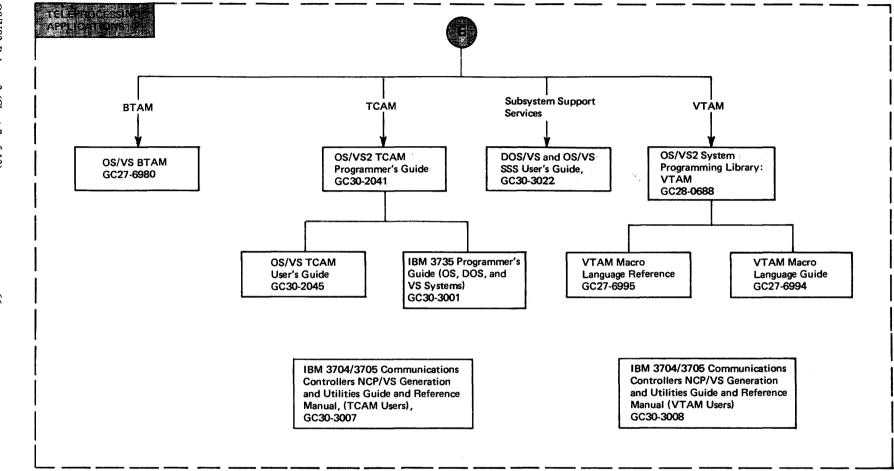
OS/VS2 Release 3 (Chart 3 of 13)



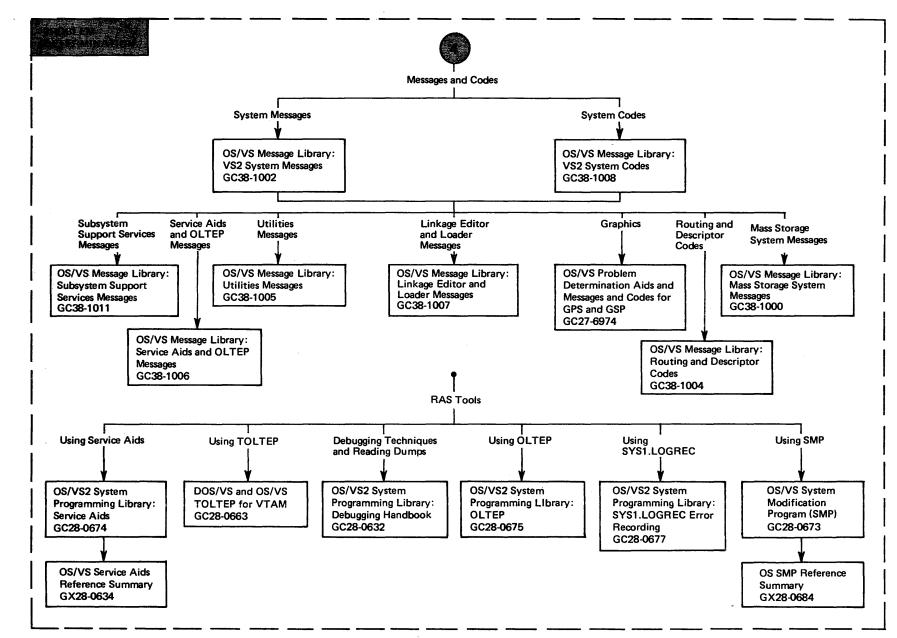


OS/VS2 Release 3 (Chart 5 of 13)

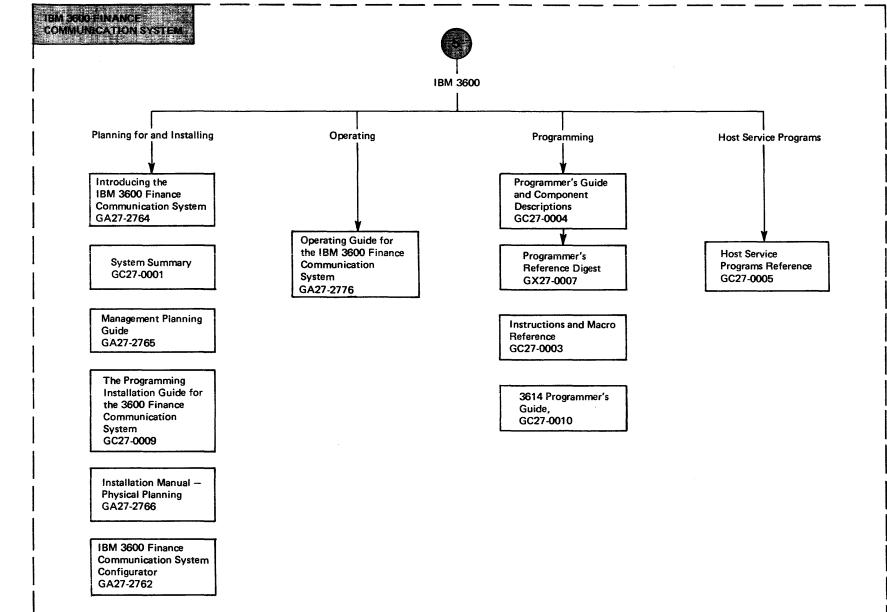
1419/1275 1285/1287/1288 3886 3890 OS Data Management IBM 3890 Document OS/VS IBM 3886 OS Data Management Services and Macro Processor, Machine Services and Macro **Optical Character** Instructions for IBM and Programming Reader Model 1 Instructions for IBM 1419/1275 Description Reference 1285/1287/1288 GA24-3612 GC21-5006 GC24-5101 GC21-5004 Using the TSO Using TSO Writing a 2250 2260 GSP Command Language Terminals TMP or CP **OS/VS** Graphic OS/VS2 System OS/VS2 TSO Terminal **OS/VS** Graphics OS/VS2 TSO Guide **OS/VS** Graphic Subroutine Package Programming Library: Programming Services User's Guide To Writing a Terminal **Programming Services** (GPS) for IBM 2250 (GSP) for FORTRAN TSO, GC28-0629 GC28-0645 Monitor Program or a (GPS) for IBM 2260 IV, COBOL, and PL/1 **Display Unit** Command Processor **Display Station** GC27-6971 GC27-6973 GC28-0648 (Local Attachment) GC27-6972 OS/VS2 TSO Command OS/MVT and OS/VS2 Language Reference **TSO** Terminals GC28-0646 GC28-6762 OS/VS2 TSO Command Language Reference Summary GX28-0647



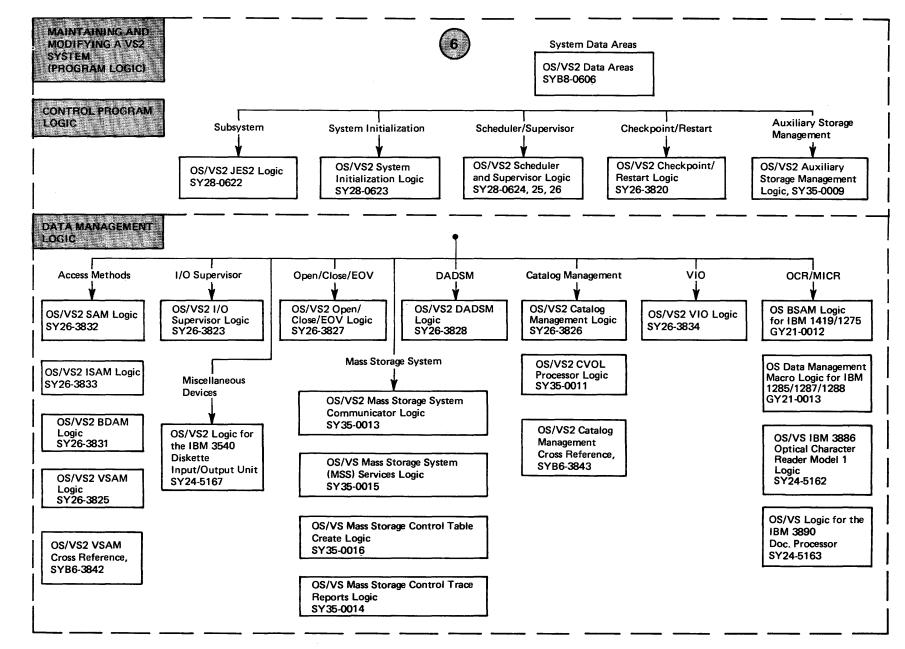
OS/VS2 Release 3 (Chart 7 of 13)



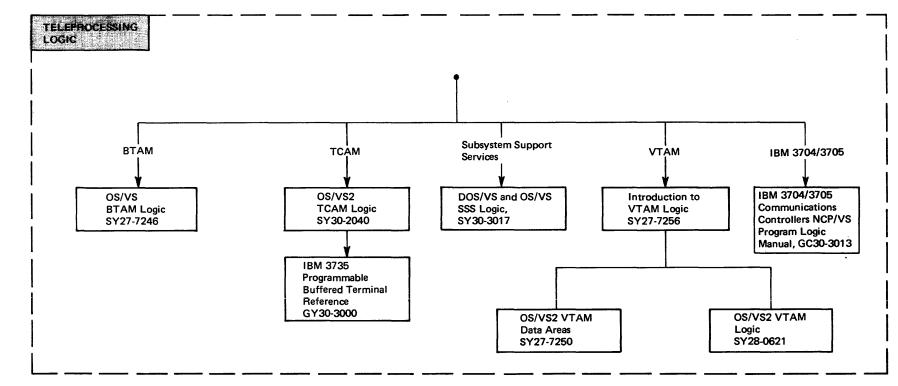
OS/VS2 Release 3 (Chart 8 of 13)



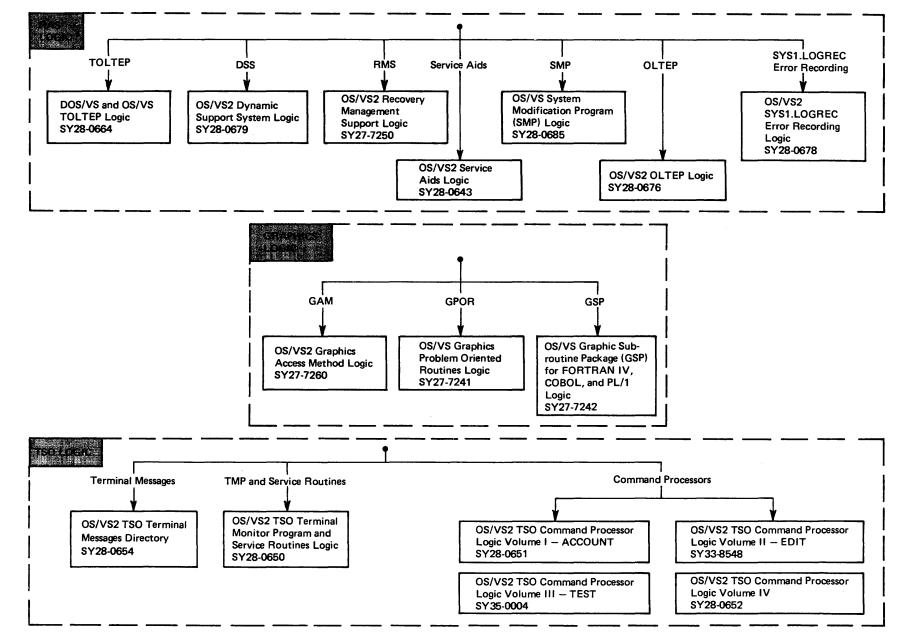
OS/VS2 Release 3 (Chart 9 of 13)

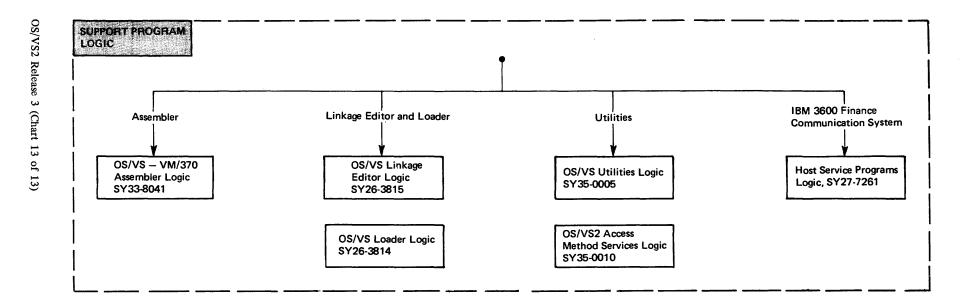


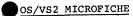
OS/VS2 Release 3 (Chart 10 of 13)



OS/VS2 Release 3 (Chart 11 of 13)







ORDER NUMBER	RELI	EASE		TITLE	PROGRAM NUMBER
	<u>1.0</u> <u>1</u> .	6 2.0	<u>3.0</u>		
SJD2-0001-0	1	I		REF. LIST	
SJD2-4200-0 SNC1-4200** SNC1-4202**		N	E N N	TOOLS LIST	
SJD2-4201-0 SNC2-4201**		N	E N	SYSTEMS CROSS REFERENCE	
SJD2-4230-0		N	Е	JES 2	5752-SC1-ВН
SJD2-0790-0 SSC0-5792	N 1 1			SYSOUT	5742-SC1-B2
SJD2-4240-0 SNC1-4240**	1	N	E N	EXTERNAL WRITER	5752-SC1-B2
SJD2-0330-0 SSC0-5332	N I			SYSRESTART	5742-SC1-B3
SJD2-4250-0 SNC1-4250 SNC1-4251** SNC1-4252**	I	N N	E L N N	SCHED RESTART	5752-SC1-B3
SJD2-0350-0 SSC0-5352	N I I	1		ALLOCATION	5742-SC1-B4
SSC0-53J3 SJU2-4260-0 SNC1-4260 SNC1-4261** SNC1-4262**	ľ	N N	E L N N	ALLOC/UNALLOCATE	5752-SC1-B4
SJD2-0360-0 SSC0-5360 SSC0-5362	N F I I	a l		Q MANAGER	5742-SC1-B5
SJD2-4270-0 SNC1-4270	1	N N	E E	SWA MANAGER	5752-SC1-B5
SJD2-0370-0 SSC0-5372 SSC0-5373		I		INITIATOR	5742-SC1-B6
SJD2-4280-0 SNC1-4280**		N	E N		5752-SC1-B6
SJD2-0380-0 SSC0-5382	с и 1			TERMINATION	5742-SC1-B7
SJD2-0390-0 SSC0-5392	N I			COMMANDS	5742-SC1-B8
SJD2-4300-0 SNC1-4300 SNC1-4301** SNC1-4302**		N N	E E N N	MSTR SCHLDR CMDS	5752-sc1-b8
SJD2-0400-0 SSC0-5402 SSC0-5403	N I I I	I		READ/INTERPRET	5742-SC1-B9
SJD2-4310-0 SNC1-4310 SNC1-4311**		N N	E E N	CONVT/INTERPRETER	5 752-SC1-B9
SJD2-0710-0 SSC0-5712	N I			DASD ERP	5742-SC1-CA
SJD2-4320-0 SNC1-4320** SNC1-4321**	1	N	e N N		5752-SC1-CA
SJD2-0720-0 SSC0-5722	N H			UNIT RECORD ERP	5742-SC1-CB
SJD2-4330-0 SNC1-4330 SNC1-4331**	1	N N	E E N		5 7 52-SC1-CB
SJU2-0040-0 SSC0-5041	N I			TAPE ERP/VES	5742-SC1-CC

ORDER NUMBER	R	ELEAS	E		TITLE	PROGRAM_NUMBER
	<u>1.0</u>	<u>1.6</u>	2.0	3.0		
SJD2-4340-0 SNC1-4340**			N	E	N	5752-SC1-CC
SJD2-0420-0	N	E			OBR/SDR/EREP	5742-SC1-CD
SSC0-5422 SJD2-4350-0 SNC1-4350 SNC1-4351**		N	N N	E E N	OBR/EREP/RDE	5752-SC1-CD
SJD2-0270-0 SSC0-5272	N	E N			RMS	5742-SC1-CE
SSC0-5273 SJD2-4360-0 SNC1-4360 SNC1-4361** SNC1-4362**		N	N N	E E N N		5752-SC1-CE
SJD2-0530-0 SJD2-4370-0 SNC1-4370**	N	E	N	E N	EXTEND SVC ROUTER	5742-SC1-CF 5752-SC1-CF
SJD2-4380-0 SNC1-4380**			N	E N	SVC 109	5752-SC1-CG
SJD2-4390-0 SNC1-4390**			N	E N	VIRT STORAGE MAN	5752-SC1-CH
SJD2-4400-0 SNC1-4400 SNC1-4401** SAC1-4402**			N N	e L N N	CONTENTS SUPERVSR	5752-SC1-CJ
SJD2-4410-0 SNC1-4410** SNC1-4411**			N	E N N	COMMUNICAT TASK	5752-SC1-CK
SJD2-4420-0 SNC1-4420 SNC1-4421** SNC1-4422**			N N	E E N N	TASK MAN	5752-SC1-CL
SJD2-4430-0 SNC1-4430** SNC1-4431**			N	E N N	RECOVERY TERMIN	5752-SC1-CM
SJD2-0140-0 SJD2-4440-0	N	E	N	E	EXT PREC FLOAT PT SIM	5742-SC1-CP 5752-SC1-CP
SJD2-4450-0 SNC1-4450 SNC1-4451**			N N	E E N	MF/1	5752-SC1-CQ
SJD2-4460-0 SNC1-4460 SNC1-4461** SNC1-4462**			N N	E E N N	REAL STORAGE MAN	5752-SC1-CR
SJD2-4470-0 SNC1-4470**			N	E N	REG CONTROL TASK	5752-SC1-CU
SJD2-4480-0 SNC1-4480 SNC1-4481** SNC1-4482**			N N	e E N N	TIMER SUPERVISION	5752-sc1-cv
SJD2-4490-0 SNC1-4490 SNC1-4491** SNC1-4492**			N N	E E N N	AUX STORAGE MAN	5752-SC1-CW
SJD2-4500-0			N	Е	SYS RESRC MGR	5752-SC1-CX

ORDER NUMBER	<u>R</u>	ELEAS	E		TITLE	PROGRAM NUMBER
	<u>1.0</u>	<u>1.6</u>	<u>2.0</u>	3.0		
SNC1-4500**				N		
SJD2-4510-0			N	Е	RADIX PART TREE S	5752-SC1-CY
SJD2-4520-0 SNC1-4520** SNC1-4521**			N	E N N	MP RECONFIG	5752-8C1-CZ
SJD2-0250-0 SNC1-4520**	N	E		E N	IPL	5742-SC1-C1
5JD2-0640-0 SSC0-5642	N	E N			OVERLAY SUPER	5742-SC1-C2
SJD2-4540-0 SNC1-4540**		IN	N	E N		5752-SC1-C2
SJD2-0700-0	N	E			IOS	5742-SC1-C3
SSC0-5702 SJD2-4550-0 SNC1-4550 SNC1-4551** SNC1-4552**		N	N N	E E N N		5752-SC1-C3
SJD2-0300-0 SSC0-5302	N	E N			DIDOCS	5742-SC1-C4
SSC0-5303 SJD2-4560-0 SNC1-4560 SNC1-4561**		N	N N	E E N		5752-sc1-c4
SJD2-0260-0 SSC0-5262	N	E N			SUPERVISOR	5742-SC1-C5
SSC0-5263 SJD2-4570-0 SNC1-4570 SNC1-4571** SNC1-4572**		N	N N	E E N N	SUPERVIROS CONTROL	5752-sc1-c5
SJD2-4580-0 SNC1-4580**			N	E N	EXCP	5752-SC1-C6
SJD2-0650-0 SJD2-4590-0 SNC1-4590**	N	Е	N	E N	FETCH	5742-SC1-C7 5752-SC1-C7
SJD2-4600-0 SNC1-4600**			N	E N	NIP	5752-SC1-C8
SJD2-4610-0 SNC1-4610**			N	E N	IPL	5752-SC1-C9
SJD2-4620-0 SNC1-4620** SNC1-4621**			N	E N N	BLOCK PROCESSOR	5752-SC1-DA
SJD2-4630-0 SNC1-4630 SNC1-4631**			N N	E E N	SAM SUB SYS INTER	5752-SC1-DB
SJD2-0110-0 SJD2-4640-0 SNC1-4640 SNC1-4641** SNC1-4642**	N	E	N N	E E N N	PASSWORD PROTECT	5742-SC1-DC 5752-SC1-DC
SJD2-0590-0 SJD2-4650-0 SNC1-4650**	N	E	N	E N	3505/3525 3505/3525 RDR/PCH	5742-SC1-DD 5752-SC1-DD
SJD2-4660-0 SNC1-4660 SNC1-4661** SNC1-4662**			N N	E E N N	VSAM/VSAM CATALOG	5752-SC1-DE

<u>1.0</u> <u>1.6</u> <u>2.0</u> <u>3.0</u>

SJD2-4670-0 SNC1-4670			N N	E E	3890 DOC Process	5752-SC1-DF
SNC1-4671**				N		
SJD2-4680-0 SNC1-4680**			N	e N	VBP	5752-SC1-DG
SJD2-4690-0			N	Е	DATA CONTROLLER 3	5752-sc1-dh
SNC1-4690**			IN	N	DATA CONTROLLER J	5752 501 51
SNC1-4691**				N		
SJD2-4700-0			N	Е	WINDOW INTERCEPT	5752-SC1-DJ
area 4 71 0 0				T 1	LOGDOG NEWLOD CED	5752-SC1-DK
SJD2-4710-0 SNC1-4710**			N	E N	ACCESS METHOD SER	5752-SCI-DK
SNC1-4711**				N		
Sher 4711						
SJD2-4720-0			N	Е	3886 OCR	5752-SC1-DL
SNC1-4720			N	Е		
SNC1-4721**				N		
GTD2 0660 0	N	Е			SAM	5742-SC1-D0
SJD2-0660-0 SSC0-5662	N	N			SAM	5742-501-50
SJD2-4730-0			N	E		5752-SC1-D0
SNC1-4730**				N		
SNC1-4731**				N		
		_				5740 cc4 p1
SJD2-0830-0	N	E N			OPEN/CLOSE	5742-SC1-D1
SSC0-5832 SJD2-4740-0		IN	N	Е	OPEN/CLOS E/EOV	5752-SC1-D1
SNC1-4740			N	E		3732 001 21
SNC1-4741**				N		
SNC1-4742**				N		
						5740 004 00
SJD2-0670-0 SSC0-5672	N	E N			PAM	5742-SC1-D2
SJD2-4750-0		IN	N			5752-SC1-D2
SNC1-4750**				N		
SJD2-0080-0	N	E			CATALOG	5742-SC1-D3
SSC0-5082		N				
SJD2-0840-0	N	Е			DADSM	5742-SC1-D4
SSC0-5842	_	N				
SJD2-4770-0			N	Е		5752-SC1-D4
SNC1-4770			N	E		
SNC1-4771** SNC1-4772**				N N		
SNC1-4/72++				IN		
SJD2-0600-0	N	Е			OCR	5742-sc1-D5
SSC0-5602		N				
SJD2-4780-0			N	E		5752-SC1-D5
SNC1-4780**				N		
SJD2-0680-0	N	Е			MICR	5742-SC1-D6
SSC0-5682		N				
SJD2-4790-0			N	Е		5752-SC1-D6
SNC1-4790**				N		
SNC1-4791**				N		
SJD2-0690-0	N	Е			DAM	5742-SC1-D7
SSC0-5692		N				
SSC0-5693		N				
SJD2-4800-0			N	E		5752-SC1-D7
SNC1-4800**				N		
SNC1-4801**				N		
SJD2-0810-0	N	Е			ISAM	5742-SC1-D8
SSC0-5812		N				
SJD2-4810-0			N	\mathbf{E}		5752-SC1-D8
SNC1-4810**				N		
SNC1-4811**				N		

ORDER NUMBER	Ē	RELEAS	E		TITLE	PROGRAM NUMBER
	<u>1.0</u>	<u>1.6</u>	2.0	3.0		
SJD2-0290-0 SSC0-5292 SJD2-4820-0 SNC1-4820 SNC1-4821** SNC1-4822**	N	E N	N N	E E N N	GAM	5742-SC1-G0 5752-SC1-G0
SJD2-0750-0 SSC0-5752 SJD2-4830-0 SNC1-4830**	N	E N	N	E N	IBCDMPRS	5742-SC1-I0 5752-SC1-I0
SJD2-0760-0 SSC0-5722 SJD2-4840-0 SNC1-4840** SNC1-4841**	N	E N	N	E N N	IBCDAS DI	5742-sc1-I1 5752-sc1-I1
SJD2-0800-0 SSC0-5802 SJD2-4850-0	N	E N	N	E	ICAPRTBL	5742-sc1-12 5752-sc1-12
SJD2-0240-0 SSC0-5242 SJD2-4860-0 SNC1-4860 SNC1-4861** SNC1-4862**	N	E N	N N	E E N N	TSO EDIT	5742-SC1-T0 5752-SC1-T0
SJD2-0130-0 SSC0-5132 SJD2-4870 SNC1-4870 SNC1-4871** SNC1-4872**	N	E N	N N	E N N	TSO TEST	5742-SC1-T1 5752-SC1-T1
SJD2-0120-0 SSC0-5122 SJD2-4880-0 SNC1-4880** SNC1-4881**	N	E N	N	E N N	TSO UTILITIES	5742-SC1-T2 5752-SC1-T2
SJD2-0740-0 SSC0-5742 SJD2-4890-0 SNC1-4890** SNC1-4891**	N	E N	N	E N N	TSO MANAG TSO TIOC	5742-sc1-t3 5752-sc1-t3
SJD2-0410-0 SSC0-5412 SSC0-5413 SJD2-4900-0 SNC1-4900 SNC1-4901** SNC1-4902**	N	E N N	N N	E E N N	TSO SCHEDULER	5742-SC1-T4 5752-SC1-T4
SJD2-0850-0 SJD2-4910-0 SNC1-4910** SNC1-4911**	N	Е	N	E N N	LINK LOADGO PROMP	5742-8C1-T5 5752-8C1-T5
SJD2-0320-0 SSC0-5321 SSC0-5323	N	E N N			TSO SUPERVISOR	5742-SC1-T7
SJD2-0730-0 SSC0-5732 SJD2-4920-0 SNC1-4920** SNC1-4921**	N	e N	N	E N N	TSO SUB TCAM TSO TCAM SUBRTN	5742-SC1-T8 5752-SC1-T8
SJD2-0100-0 SJD2-0200-0	N N	E E			TSO TRACE IEBPTPCH	5742-SC1-T9 5742-SC1-UA

ORDER NUMBER	R	ELEAS	E		TITLE	PROGRAM NUMBER
	<u>1.0</u>	<u>1.6</u>	2.0	3.0		
SSC0-5202 SJD2-4930-0		N	N	E		5752-SC1-UA
SJD2-0160-0	N	E			IEHMOVE	5742-SC1-UC
SSC0-5162 SJD2-4940-0 SNC1-4940 SNC1-4941** SNC1-4942**		N	N N	E E N N		5752-SC1-UC
SJD2-0020-0 SJD2-4950-0 SNC1-4950**	N	E	N	E N	IEHINITT	5742-SC1-UD 5 7 52-SC1-UD
SJD2-0030-0 SJD2-4960-0	N	E	N	Е	IEHSTATR	5742-SC1-UE 5752-SC1-UF
SJD2-0780-0 SJD2-4970-0 SNC1-4970** SNC1-4971**	N	E	N	E N N	IEHATLAS	5742-sc1-uf 5752-sc1-uf
SJD2-0580-0 SJD2-4980-0	N	Е	N	E	IEBTCRIN	5742-SC1-UG 5752-SC1-UG
SJD2-0220-0	N	E			IEBISAM	5742-SC1-UH
SSC0-5322 SJD2-4990-0		N	N	E		5752-SC1-UH
SJD2-0230-0	N	E			IEBDG	5742-SC1-UJ
SSC0-5232 SJD2-5000-0		N	N	Е		5752-SC1-UJ
SJD2-0210-0	N	E			IEBCOMPR	5742-SC1-UK
SSC0-5212 SJD2-5010-0 SNC1-5010**		N	N	e N		5752-SC1-UK
SJD2-5020-0			N	Е	IEHUCAT	5752-SC1-U0
SJD2-0770-0	N	E			IEHDASDR	5742-SC1-U0
SSC0-5772 SJD2-5030-0 SNC1-5030 SNC1-5031** SNC1-5032**		N	N N	E E N N		5752-sc1-u0
SJD2-0060-0	N	Е			IEHLIST	5742-SC1-U2
SSC0-5062 SJD2-5040-0 SNC1-5040**		N	N	E N		5752-SC1-U2
SJD2-0070-0 SSC0-5072	N	E N			IEHPROGM	5742-SC1-U3
SJ02-5050-0 SNC1-5050** SNC1-5051**		N	N	E N N		5752-sc1-u3
SJD2-0170-0	N	E			IEBCOPY	5742-sc1-u6
SSC0-5172 SJD2-5060 SNC1-5060 SNC1-5061**		N	N N	E N		5752-SC1-U6
SJD2-0180-0 SSC0-5182 SJD2-5070-0	N	E N	N	Ł	IEBGENER	5742-sc1-u7 5752-sc1-u7
SJD2-0190-0	N	E		-	IEBUPDTE	5742-SC1-U8
SSC0-5192		N				

ORDER NUMBER	<u>R</u>	ELEAS	E		TITLE	PROGRAM NUMBER
	<u>1.0</u>	<u>1.6</u>	2.0	3.0		
SJD2-5080-0 SNC1-5080 SNC1-5081**			N N	E E N		5752-SC1-U8
SJD2-0050-0 SJD2-5090-0 SNC1-5090 SNC1-5091**	N	Е	N N	e E N	IEBEDIT	5742-8C1-09 5752-8C1-09
SJD2-5110-0 SNC1-5110 SNC1-5111**	1		N N	E E N	POWER WARN FEATURE	5752-sc1-0e
SJD2-0090-0 SSC0-5092 SJD2-5120-0 SNC1-5120 SNC1-5121**	N	E N	N N	E E N	SMF SCHEDULER	5742-sc1-00 5752-sc1-00
SJD2-0540-0 SSC0-5542 SJD2-5130-0 3NC1-5130**	N	E N	N	E N	MAPPING MACROS	5742-sc1-01 5752-sc1-01
SJD2-0010-0 SJD2-5140-0 SNC1-5140**	N	E	N	Ŀ N	SMF	5742-sc1-02 5752-sc1-02
SJD2-0890-0 SSC0-5892 SJD2-5150-0 SNC1-5150**	N	E N	N	E N	ASSEMBLER XF	5742-sc1-03 5752-sc1-03
SJD2-0860-0 SSC0-5862 SSC0-5863 SJD2-5160-0 SNC1-5160** SNC1-5161**	N	E N N	N	E N N	LINKAGE EDITOR	5742-8C1-04 5752-8C1-04
SJD2-0870-0 SSC0-5872 SJD2-5170-0 SNC1-5170**	N	E N	N	N N	LOADER	5742-sc1-05 5752-sc1-05
SJD2-0550-0 SSC0-5552 SSC0-5553 SJD2-5180-0 SNC1-5180 SNC1-5181**	N	E N N	N N	E E N	OLTEP	5742-8C1-06 5752-8C1-06
SJD2-0280-0 SSC0-5282 SJD2-5190-0	N	E N	N	N	GSP	5742-8C1-07 5752-8C1-07
SJD2-0820-0 SSC0-5822 SJD2-5200-0 SNC1-5200** SNC1-5201**	N	È N	N	E N N	CHK PT/RESTART	5742-SC1-09 5752-SC1-09
SJD2-0310-0 SSC0-5312	N	e N			DSS	5742-SC1-10

ORDER NUMBER	R	ELEAS	E		TITLE	PROGRAM NUMBER
	<u>1.0</u>	<u>1.6</u>	2.0	<u>3.0</u>		
SSC0-5313 SJD2-5210-0 SNC1-5210 SNC1-5211**		N	N N	E E N		5752-SC1-10
SJD2-0430-0 SSC0-5432	N	E N			GTF	5742-SC1-11
SSC0-5433 SJD2-5220-0 SNC1-5220 SNC1-5221** SNC1-5222**		N	N N	E E N N		5752-SC1-11
SJD2-0440-0 SSC0-5442	N	E N			AMASPZAP	5742-SC1-12
SSC0-5443 SJD2-5230-0 SNC1-5230**		N	N	E N		5752-SC1-12
SJD2-0450-0 SSC0-5452	N	E N			AMDPRDMP	5742-sc1-13
SSC0-5453 SJD2-5240-0 SNC1-5240 SNC1-5241**		N	N N	E E N		5752-sc1-13
SJD2-0880-0 SSC0-5882-0	N	E N			AMBLIST	5742-SC1-14
SJD2-5250-0 SNC1-5250**		IV.	N	E N		5752-sc1-14
SJD2-0460-0 SSC0-5460	N	E N			AMDSADMP	5742-SC1-15
SJD2-5260-0 SNC1-5260 SNC1-5261**			N N	N N		5752-SC1-15
SJD2-0470-0 SSC0-5472	N	E N			AMAPTFLE	5742-SC1-16
SJD2-5270-0		IN	N			5752-SC1-16
SJD2-0480-0 SSC0-5480	N	E N			AM DPR DMP/ED IT	5742-SC1-18
SSC0-5482 SJD2-5280-0 SNC1-5280 SNC1-5281**		N	N N	N E N		5752-SC1-18
SJD2-0560-0 SSC0-5562	N	E N			BLAW	5742-SC1-20
SSC0-5563 SJD2-5290 SNC1-5290 SNC1-5291** SNC1-5292**		N	N N	E E N N		5752-SC1-20
SJD2-0570-0 SSC0-5572	N	E N			TCAM	5742-SC1-21
SSC0-5573 SJD2-5300-0 SNC1-5300 SNC1-5301** SNC1-5302**		N	N N	E E N N		5752-sc1-21
SJD2-0490-0	N	Е			3735 UTILITY	5742-SC1-22
SJD2-5320-0 SNC1-5320**			N	E N	VTAM	5752-SC1-23

ORDER NUMBER	RELEA	SE		TITLE	PROGRAM NUMBER
	<u>1.0</u> <u>1.6</u>	2.0	3.0		
SNC1-5321**			N		
SJD2-5330-0 SNC1-5330 SNC1-5331** SNC1-5332**		N N	E E N N	SMP	5752-SC1-30
SYB8-0606-1 (STB8-0606-1)** SYB8-0606-2**		N	N	DATA AREAS	5752
SJB6-6000**			N	ENHANCED VSAM ICR	5752
SJD2-5360-0**			N	ERIC 2	5752-SC1-DN
SJD2-5370-0** SNC1-5370**			N N	SUBSYS COMMUNICAT	5752-SC1-DP
SJD2-5380-0** SNC1-5380**			N N	VVIC	5 752-SC1-D R
SJD2-5390-0** SNC1-5390**			N N	SUBSYS DATA ANAL	5752-SC1-DS
SJD2-5400-0**			N	SS/1 TRACE REPORT	5752-SC1-DT
SJD2-5410-0** SNC1-5410**			N N	SS/1 UTILITIES	5752-SC1-DU
SJD2-5420-0** SNC1-5420**			N N	TOLTEP	5752-sc1-0c
SJD2-5430-0** SNC1-5430**			N N	3600 HOST SUPPORT	5752-SC1-24
SJD2-5440-0** SNC1-5440**			N N	DS MTC	5752-SC1-DQ
SJD2-5450-0** SNC1-5450**			N N	HOST SUPPORT SSS	5752-SC1-SS
SJD2-5460-0** SNC1-5460**			N N	DSM ERP	5752-SC1-CI

DOS/VS (20-40)

******************************** The presence of an N, E, or C shows that the related item applies to the release(s) specified. N: New for this release. * * Existing book, initially issued for other than this release; E: also applies to this release. Issued for a component release that can be added to this release. * * C: * INDEP - Release-Independent. ** - Change or addition. # - Reprint including TNLs (no change). GT, GQ, ST, SQ order numbers (appearing in parentheses) are temporary order numbers for back-level release publications. Be sure to use the temporary number when ordering. * * ************* DOS/VS RELEASE ORDER NO./TNL'S <u>29</u> <u>30</u> <u>31</u> TITLE 28 **08 DISKETTE PUBLICATION** GC21-5072-2 Е DOS/VS System Information for IBM 3540 Diskette Е Е N Input/Output Unit 20 GENERAL INFORMATION GC33-5370-1 Introduction to DOS/VS Ν (GT33-5370-1) GC33-5370-2 Ν Ε ** (G033-5370-2) GN33-8769 N E GN33-8777 N **GC33-5370-3 N GC20-1756-0 TNDEP DOS/VS Features SY33-8571-0 N DOS/VS Handbook (ST73-8571-0) SY33-8571-1 N (SQ73-8571-1) SY33-8571-2 N Е **SN33-8797 N Е **SY33-8572-0 N DOS/VS Handbook For POWER/VS and VTAM Έ 21 ASSEMBLER GC33-4010-1 N OS/VS, DOS/VS and VM/370 Assembler Language (GT33-4010-1) GN33-8166 N GC33-4010-4# Ν Е Е GC33-4024-0 Guide to the DOS/VS Assembler Ν (GT33-4024-0) GC33-4024-2# N Е Е SY33-8567-0 N Е Е Е DOS/VS Assembler PLM SN33-8165 N Е Е Е SN33-8169 N Е Е SN33-8178 N Е 30 ACCESS METHODS, DATA MANAGEMENT, STORAGE/COMMUNICATIONS CONTROL PROGRAMS **GC33-5405-0 N DOS/VS VSAM Planning Guide GC33-5372-1 Ν DOS/VS Data Management Guide (GT33-5372-1) GC33-5372-2 Ν Е ** (GT00-0169-0) GN 33-9160 Ν GN33-9170 N GN 33-9175 N **GC33-5372-3 N GC33-5375-0 DOS/VS DASD Labels N (GT33-5375-0) GC33-5375-1 N Е Е **GN 33-8781 N

	DOS	VS RE	LEASE		
ORDER NO./TNL'S	<u>28</u>	<u>29</u>	<u>30</u>	<u>31</u>	TITLE
GC33-5374-0 **GN33-8774	N	E	Е	E N	DOS/VS Tape Labels
SY33-8559-0 (ST73-8559-0) SY33-8559-1 SN33-8776 **SN33-8798	N	N	E N	E E N	DOS/VS LIOCS Vol. 1, General Information & Imperative Macros Logic
SY33-8560-0 (ST73-8560-0) SY33-8560-1 (SQ73-8560-1) SY33-8560-2 SY33-8560-2	N	N	N	Е	DOS/VS LIOCS Vol. 2, SAM Logic
**SN33-8788 SY33-8561-0 (ST73-8561-0) SN33-8756	N	N N		N	DOS/VS LIOCS Vol. 3, DAM and ISAM Logic
SY33-8561-1 **SN33-8789			N	E N	
SY33-8562-0 (ST73-8562-0) SY33-8562-1	N	N	Е		DOS/VS LIOCS Vol. 4, VSAM Logic
**(SQ73-8562-1) SN26-0772 SN33-9163 **SY33-8562-2		N	E N	N	
GC33-5373-1 (GT33-5373-1)	N		-	I.	DOS/VS Supervisor and I/O Macros
GC33-5373-2 ** (GQ33-5373-2) GN33-9155 GN33-9159 GN33-9171		N N	E E N N		
**GC33-5373-3 **GN33-9178				N N	
GC27-6989-2#	N	E	E	Е	DOS/VS BTAM
SY27-7251-0 **GN 27-1462	N	E	E N	E E	DOS/VS BTAM Logic
GC27-6986-0	N	Е	Е	E	DOS/VS QTAM Message Control Program
GC27-6985-0	N	Е	Е	Е	DOS/VS QTAM Message Processing Programming Services
SY27-7249-0	N	E	Е	E	DOS/VS QTAM Logic
**GC27-6987-3 **GC27-6998-1 **SY27-7265-0	INDE	P	N	N N	Introduction to VTAM (Virtual Telecommunications Access Method) VTAM Concepts and Facilities DOS/VS VTAM Data Areas
SY27-7263-0 SN27-1453 **SN27-1475			N N N	E E E	VTAM Data Areas
GC27-6994-0 **GN27-1469 **GN27-1481			N	E N N	VTAM Macro Language Guide
**GC27-6995-2			N	N	VTAM Macro Language Reference
GC27-6997-1 **GN27-1484			N	E N	VTAM Network Operating Procedures
**GC27-6957-1			N	Е	DOS/VS VTAM System Programmer's Guide
SY27-7262-0 **SN27-1470			N N	E E	DOS/VS VTAM Logic
**S¥27-7256-1			N	N	Introduction to VTAM Logic

	DOS.	VS R	ELEAS	E	
ORDER NO./TNL'S	<u>28</u>	<u>29</u>	<u>30</u>	<u>31</u>	TITLE
GC33-5382-0 (GT33-5382-0) GN33-0010	N N				DOS/VS Utilities Access Method Services
GC33-5382-2# **(GQ33-5382-2)	н	N	Е		
GN26-0778 **GC33-5382-3		N	E	N	
SY33-8564-1 **(ST73-8564-1) **SY33-8564-2	N	Е	Е	N	DOS/VS Utilities Access Method Services Logic
GC27-6999-0	IND	EP			Introduction to Programming the 3270
GC30-3002-5 GN30-3023	IND	EP			3704/3705 Emulation, Generation & Utilities Guide and Reference
GC30-3003-1	IND	EP			3704/3705 Communications Controllers Assembler Language
**GC30-3008-1	IND	EP			3704/3705 NCP/VS Generation & Utilities (v.3) Guide & Reference for OS/VS & DOS/VS VTAM Users
GC30-3006-2	IND	EP			3704/3705 NCP Storage and Performance Estimates for OS/TCAM, OS/VS TCAM, and OS/VS, DOS/VS VTAM Users
**SY30-3013-0 **SN30-2583 **SN30-2584	IND	EP			3704/3705 Network Control Program/VTAM Logic
GY30-3012-1 GN30-3027 **GN30-2587	IND	EP			3704/3705 Program Reference Handbook
GC30-3001-4	IND	EP			3735 Programmer's Guide (OS, DOS and VS Systems)
GY30-3000-0 GY30-3500 GY30-3501 GY30-3504	IND	EP			3735 Form Description Macro Instructions/Utility PLM (OS, DOS and VS Systems)
GC21-5071-1			N	Ē	3740 BTAM/TCAM Programmer's Guide
31 SUPPORT PROGRAMS					
SY33-8556-0 (ST73-8556-0) SY33-8556-1	N	N			DOS/VS Linkage Editor Logic
(SQ73-8556-1) SY33-8556-2 **SN33-8785			N	E N	
SY33-8557-0 (ST73-8557-0) SY33-8557-1	N	N			DOS/VS Librarian Logic
(SQ73-8557-1) SY33-8557-2 **SN33-8786			N	E N	
<u>32 UTILITIES</u>					`
GC33-5381-0 (GT33-5381-0) CC33-5381-1	N	NT	Ţ.	-	DOS/VS System Utilities
GC 33-53 81-1 ** GN 33-8783		N	Е	E N	
SY33-8558-0 SN33-8765 SN33-8775	N	E N	E E N	E E E	DOS/VS System Utilities Logic
34 SYSTEM PLANNING, GE	NERATI	0N, I	NSTAL	LATIO	N, SMF

34 SYSTEM PLANNING, GENERATION, INSTALLATION, SMF

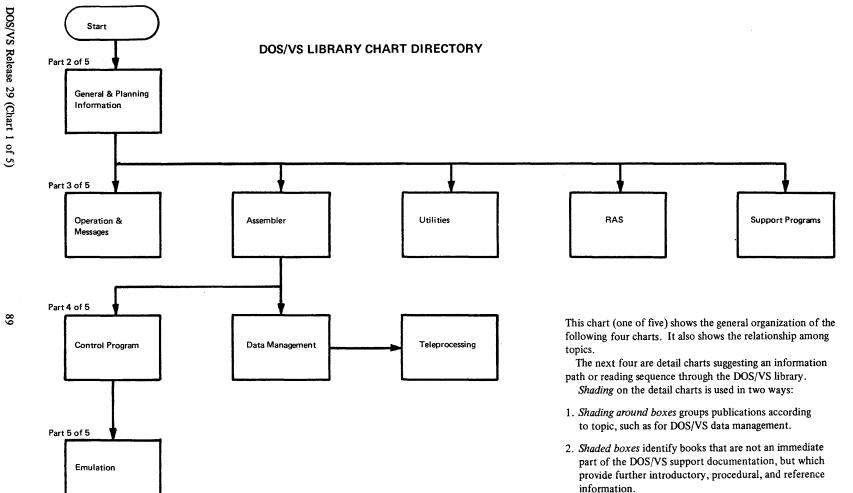
GC33-5377-0	N	DOS/VS System Generation
(GT33-5377-0)		-

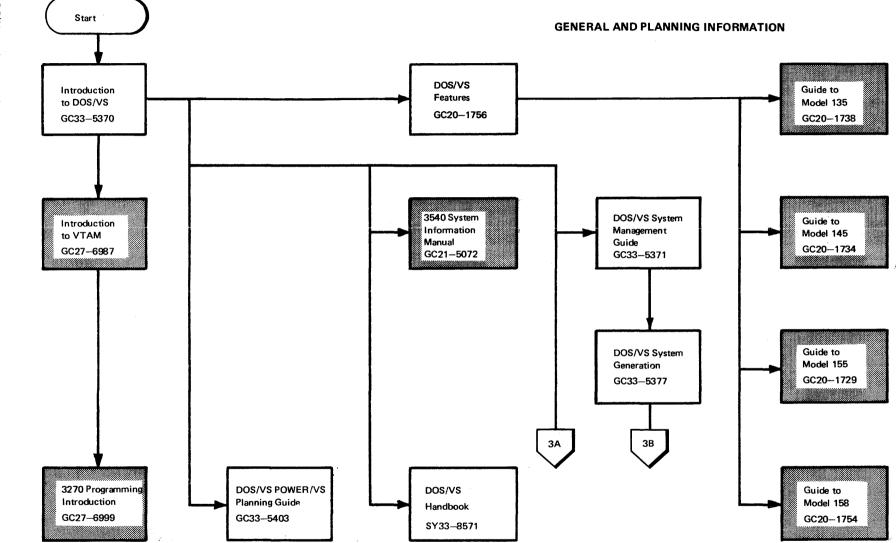
	DOS	DOS/VS_RELEASE						
ORDER NO./TNL'S	<u>28</u>	<u>29</u>	<u>30</u>	<u>31</u>	TITLE			
GN33-8763 GN33-8764 GC33-5377-1	N N	N						
(GQ33-5377-1) GN33-8766		N						
GC33-5377-2 **(GT00-0187-0) **GC33-5377-3			N	N				
GC33-5371-1 (GT33-5371-1) GC33-5371-2	N	N			DOS/VS System Management Guide			
(GQ33-5371-2)		LA .						
GC33-5371-3 **(GT00-0171-0) **GC33-5371-4			N	N				
35 EMULATION OR SIMULAT	LON							
GC33-5388-0 (GT33-5388-0)	N				Model 20 DOS/VS Emulator on System/370: Reference			
GC33-5388-2 GN33-7068		N	E N	E E				
GN33-7071 **GN33-7063			N	E N				
SY33-7010-1	Е	Е	E	Е	Model 20 Emulator on System/370 using DOS and DOS/VS			
SN33-7053 SN33-7064	Е	N N	E E	E E	Logic, Prog. No. 370N-IC-002, 5745-SC-E20			
SN33-7069			N	E				
GC33-5384-0 GN33-7049	N	E N	E E	E E	1401/1440/1460 DOS/VS Emulator on System/370: Reference			
GN33-7065 GN33-7066		N	E N	E E				
**GN33-7062				N				
S¥33-8573-0 SN33-7070		N	E N	E E	1401/1440/1460 DOS/VS Emulator on System/370: Logic			
SY33-7008-0 SN33-7042	E N	E			1401/1440/1460 DOS Emulator on System/370: Logic Prog. Nos. 370N-EU-490, 5745-SC-EML			
SN33-7054		N						
GC33-5385-0 GN33-7050 GN33-7067	N	E N	E E N	E E E	1410/7010 DOS/VS Emulator on System/370: Reference			
SY33-7009-0	E	E			1410/7010 DOS Emulator on System/370: Logic			
SN33-7020 SN33-7023	E E	E E						
SN33-7031 SN33-7055	N	E N						
SY33-8574-0			N		1410/7010 DOS/VS Emulator on System/370: Logic			
36 CONTROL PROGRAM								
SY33-8555-0 (ST73-8555-0) SY33-8555-1	N	N	Е		DOS/VS IPL & Job Control Logic			
** (SQ73-8555-1) SN33-8774			N					
SN33-8792 **S¥33-8555-2			N	N				
s¥33-8553-0	N			74	DOS/VS Logical Transients Logic			
(ST73-8553-0) SY33-8553-1		N	æ	Е				
SN33-8772		14	E N	Е				
SN33-8791 **SN33-8795			N	E N				
GC33-5403-0		N			DOS/VS Planning Guide to POWER/VS			
(GT33-5403-0) GC33-5403-1			N		DOS/VS POWER/VS Installation and Operations			
-								

	DOS	VS R	ELEASI	Ē	ι. ·
ORDER NO./TNL'S	<u>28</u>	<u>29</u>	<u>30</u>	<u>31</u>	TITLE
**(GQ33-5403-1)					
**SY33-8570-0 **(ST73-8570-0) **SY33-8570-1			N	N	DOS/VS POWER/VS Logic
SY33-8565-0 (ST73-8565-0) SY33-8565-1 SN33-9164	N	N	E N		DOS/VS POWER Program Logic
GX33-9004-0 **(GT00-0168-0) **GX33-9004-1		N	Е	N	DOS/VS POWER and POWER/RJE Reference Summary
SY33-8551-0 (ST73-8551-0) SY33-8551-1 **(SQ73-8551-1) SN33-8769 SN33-8770 SN33-8790	N	N N	E E N N		DOS/VS Supervisor Logic
**SY33-8551-2 GC33-5376-0 (GT33-5376-0) GN33-8762 GC33-5376-1 **(GQ33-5376-1) GN33-8767 GN33-8779 **GC33-5376-2	N N	N N	E E N	N	DOS/VS System Control Statements
37: RAS					
SY33-8552-0 (ST73-8552-0) SY33-8552-1 SN33-8771 SN33-8784 **SN33-8794	N	N	E N N	e e n	DOS/VS Error Recovery and Recording Transients Logic
GC33-5383-0 GN28-2566 **GN25-0115 **GN25-0117	N	E N	E E N	E E N	DOS/VS OLTEP
SY33-8568-0 SN28-2567 **SN25-0115	N	E N	E E	e e n	DOS/VS OLTEP Logic
SC33-5380-0 (GT33-5380-0) GC33-5380-1 **(GQ33-5380-1) GN33-8780 **GN33-8793 **GC33-5380-2	N	N	E N N	N	DOS/VS Serviceability Aids Debugging Procedures
SY33-8554-0 (ST73-8554-0) SY33-8554-1 SN33-8773 **SN33-8796	N	N	E N	E E N	DOS/VS System Serviceability Aids Logic
**GC28-0663-0 **GN28-2561 **GN28-2588			C N N	É E E	DOS/VS and OS/VS TOLTEP for VTAM
**SY28-0664-0			N	Е	DOS/VS and OS/VS TOLTEP
38 REMOTE JOB ENTRY					
SY33-8566-0 (ST73-8566-0)	N				DOS/VS POWER RJE Program Logic

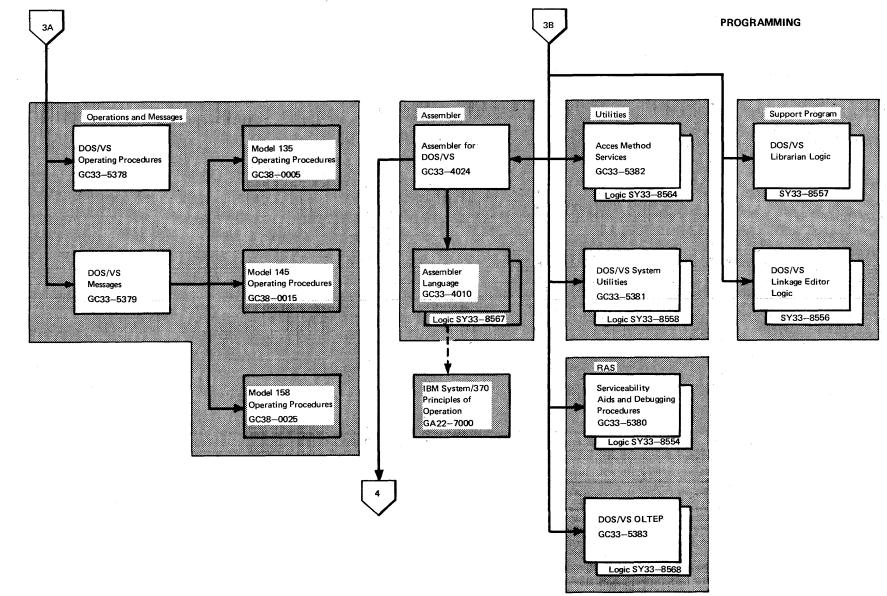
.

	DOS/	VS RE	LEASE		
ORDER NO./TNL'S	<u>28</u>	<u>29</u>	<u>30</u>	<u>31</u>	TITLE
SY33-8566-1 SN33-9165		N	E N	E E	
3033-9103			IN	Б	
40 SYSTEM OPERATION					
GC33-5379-1	N				DDS/VS Messages
(GT33-5379-1					
GC33-5379-2		N	Е		
** (GQ33-5379-2)					
GN33-9156		N	Е		
GN33-9162			N		
GN33-9173			N		
**GC33-53 79 -3				N	
**GN33-9176				N	
GC33-5378-0	N				DOS/VS Operating Procedures
(GT33-5378-0)					
GC33-5378-1		N	E		
**(GQ33-5378-1)					
GN33-9157		N	Е		
GN33-9158		N	Е		
GN 33-9161			N		
GN33-9172			N		
**GC33-5378-2				N	



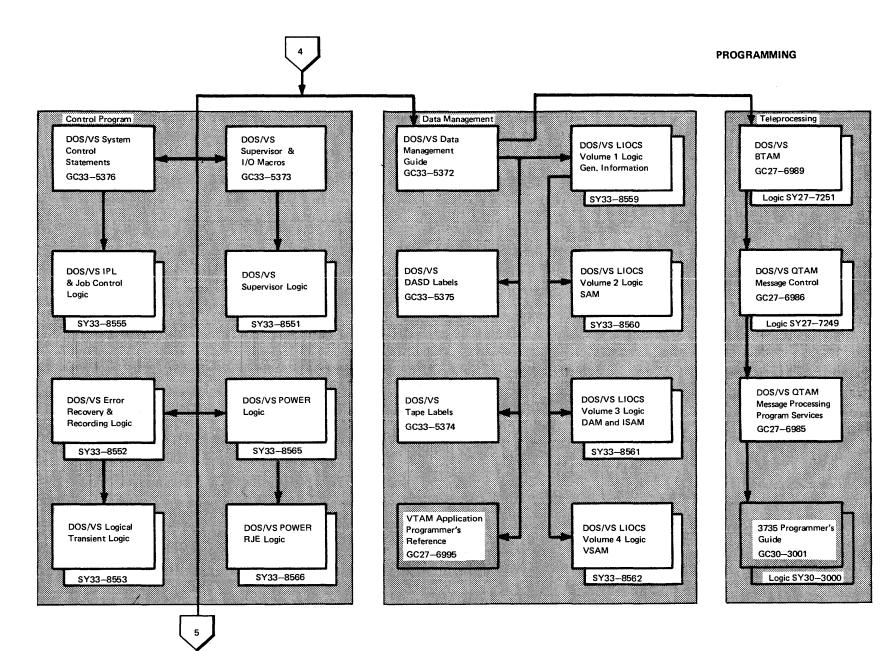


DOS/VS Release 29 (Chart 2 of 5)

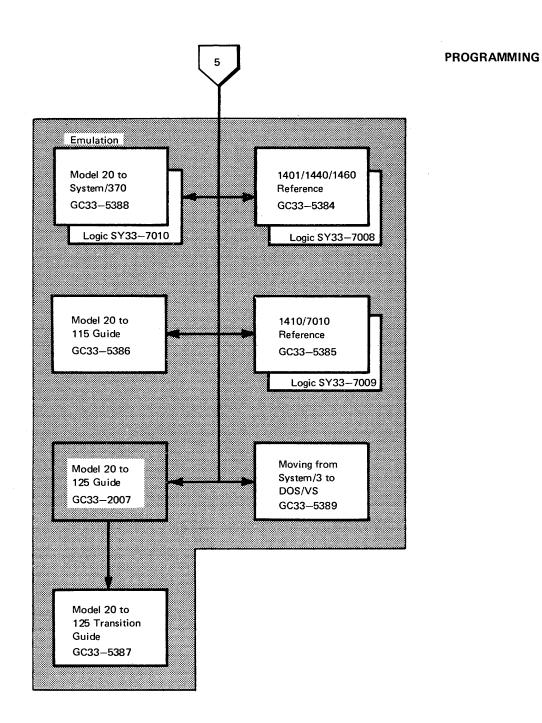


DOS/VS Release 29 (Chart 3 of 5)

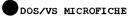
DOS/VS Release 29 (Chart 4 of 5)



DOS/VS Release 29 (Chart 5 of 5)



~



	RI	LEAS	SE			
ORDER NO.	<u>28</u>	<u>29</u>	<u>30</u>	<u>31</u>	TITLE	COMPONENT NO.
SYC7-1120-0 SJD1-1840-1	E E	E E	E E		S/370 DOS/VS Preprocessor Support DOS/VS 3735 Macros and Utilities	5747-AA1 5747-AZ1
SYC7-1932-0 (STC7-1932-0)	N				DOS/VS Attention Routines	5745-SC-AIT
SNC7-1925 SYC7-1932-1	N	N	Е	Е		
SNC7-1966 SNC7-2011**			N	E N		
SYC 7-1 933-0 (STC7-1933-0)	N N				DOS/VS Access Method Services	5745-SC-AMS
SYC7-1933-1 (ST00-5275-0)**		N	Е			
SNC7-1985 SYC7-1933-2**			N	N		
SYC7-1934-0 (STC7-1934-0)	N				DOS/VS Assembler	5745-SC-ASM
SNC7-1926 SYC7-1934-1	N	N	E	E		
SNC7-1963 SNC7-1987** SNC7-2012**			N	E N N		
S¥C7-1935-0	N	Е	Е	Е	DOS/VS BTAM	
SNC7-1927 SNC7-1946	N	E N	E E	E E		
SNC7-1964 SNC7-1992**			N	E N		
SYC7-1936-0	N	E	E	E	DOS/VS Checkpoint/Restart	5745-SC-CKR
SNC7-1947 SNC7-1967 SNC7-1998**		N	E N	E E N		
SMC 7-1990++				N		
SYC7-1937-0 (STC7-1937-0)	N				DOS/VS Direct Access Method	5745-SC-DAM
SNC7-1928 SYC7-1937-1	N	N	E	Е		
SNC7-1968 SNC7-1999**			N	E N		
SYC7-1938-0	N				DOS/VS Disk ERP	5745-SC-DKE
(STC7-1938-0) SYC7-1938-1 (SQC7-1938-1)		N				
(SQC7-1938-1) SYC7-1938-2 (ST00-5276-0)**			N			
SYC7-1939-3**				N		
SYC7-1939-0	N				DOS/VS Display Operator Console	5745-SC-DOC
(STC7-1939-0) SYC7-1939-0 (ST00-5277-0)**		N	Е			
SNC7-1969 SYC7-1939-1**			E	N		
SYC7-1940-0 SNC7-1929	N N	E	E E	E E	DOS/VS Sequential Disk IOCS	5745-SC-DSK
SNC7-1929 SNC7-1948 SNC7-1982	IN	N	E E N	E E E		
SNC7-2000**			-1	N		
SYC7-1941-0 SNC7-1930	N N	E E	E E	E E	DOS/VS Emulator 1401/1410/1440/1460/7010	5745-SC-EML
SNC7-1930 SNC7-1949 SNC7-1970		e N	e N	E E		
SNC7-1993**				N	94	

	RE	LEAS	Е			
ORDER NO.	<u>28</u>	<u>29</u>	<u>30</u>	<u>31</u>	TITLE	COMPONENT NO.
SYC7-1942-0 (STC7-1942-0 SNC7-1931 SNC7-1950 SYC7-1942-1 SNC7-2001**	N N	e N	N	E N	DOS/VS FREP	5745-SC-ERP
SYC7-1943-0 (STC7-1943-0) SNC7-1932 SYC7-1943-1 SNC7-1971 SNC7-1977**	N N	N	e N	E E N	DOS/VS Model 20 Emulator	5745-sc-e20
SYC7-1944-0 (STC7-1944-0) SNC7-1944-1 SNC7-1944-1 SNC7-1961 SNC7-1981 SNC7-2002**	N N	N N	E N	N	DOS/VS Compiler I/O Modules	5745-SC-IOM
SYC7-1945-0 SNC7-1934 SNC7-1951 SNC7-1972 SNC7-2003**	N N	e e N	E E N	E E E N	DOS/VS IOCS and Device Indep	5745-SC-IOX
SYC7-1946-0 (STC7-1946-0) SNC7-1935 SYC7-1946-1 SNC7-1983 SNC7-2004**	N N	N	e N	E E N	DOS/VS IPL and Buffer	5745-SC-IPL
SYC7-1947-0 SNC7-1936 SNC7-1952 SNC7-1973 SNC7-2005**	N N	e e n	e e N	E E E N	DOS/VS JCL	5745-SC-JCL
SYC7-1948-0 (STC7-1948-0) SNC7-1937 SYC7-1948-1 (SQC7-1948-1) SYC7-1948-2 (ST00-5278-0)** SYC7-1948-3**	N N	N	N	Ν	DOS/VS JCL	5745-SC-JCL
SYC7-1949-0 (STC7-1949-0) SNC7-1938 SYC7-1949-1 (SQC7-1949-1) SYC7-1949-2 (ST00-5279-0)** SYC7-1949-3**	N N	N	N		DOS/VS Librarian	5745-SC-LBR
SYC7-1950-0 (STC7-1950-0) SNC7-1950-1 (SQC7-1950-1 (SQC7-1950-0) SYC7-1950-2 (ST00-5280-0)** SYC7-1950-3**	N N	N	N	Ν	DOS/VS Linkage editor	5745-sc-lnk
SYC7-1951-0 SNC7-1940 SNC7-1953 SNC7-1974 SNC7-2006**	N N	e e n	E E N	E E E N	DOS/VS Magnetic Character 95	5745-SC-MCR

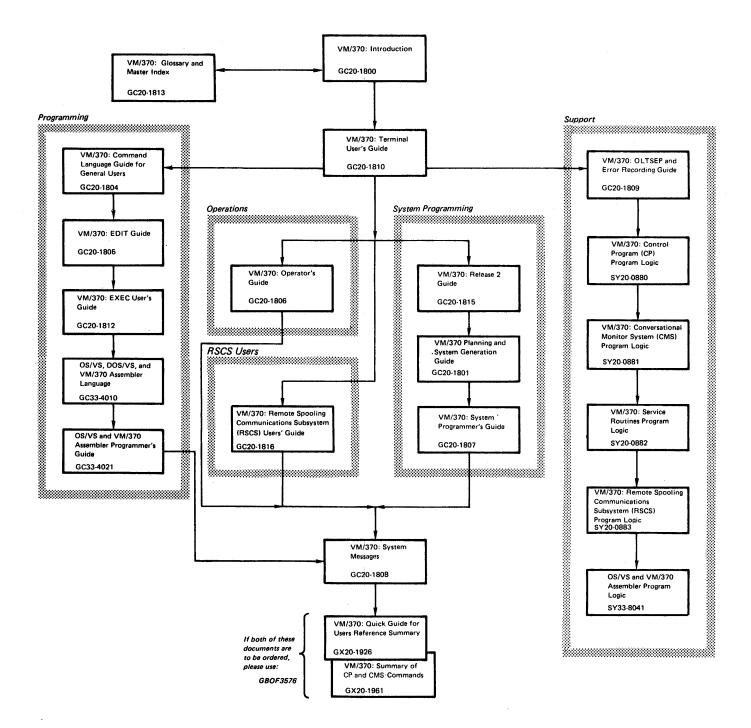
	RE	LEAS	SE				
ORDER NO.	<u>28</u>	<u>29</u>	<u>30</u>	<u>31</u>	<u>TITLE</u>		COMPONENT NO.
SYC7-1952-0 SNC7-1954 SNC7-1975 SNC7-1996**	N	E N	e e N	E E E N	DOS/VS	Optical Character Reader IOCS	5745-SC-OCR
SYC 7-1953-0 SNC 7-1955 SNC 7-1976 SNC 7-1994**	N	E N	E E N	E E N	DOS/VS	GOLTEP	5745-SC-OLT
SYC7-1954-0 (STC7-1954-0) SNC7-1954-1 (SQC7-1954-1 SYC7-1954-1) SYC7-1954-2 (ST00-5281-0)** SYC7-1954-3**	N N	N N	E	N	DOS/VS	9 PDAIDS	5745-SC-PDA
SYC7-1955-0 SNC7-1956 SNC7-1977 SNC7-2007**	N	E N	E E N	E E N	DOS/VS	PAPER TAPE	
SYC7-1956-0 (STC7-1956-0) SNC7-1942 SYC7-1956-1 (SQC7-1956-1) SNC7-1962 SNC7-1984 SYC7-1956-2	N N	N N N	N	E	DOS/VS	Power	5745-SC-PWR
SYC7-1957-0 SNC7-1957 SNC7-1965 SNC7-1991**	N	E N	e e N	E E N	DOS/VS	QTAM	5745-SC-OTM
SYC7-1958-0 (STC7-1958-0) SNC7-1943 SYC7-1958-1 (SQC7-1958-1) SYC7-1958-2 (ST00-5282-0)** SYC7-1958-3**	N N	N	N	N	DOS/VS	RMSR	5745-SC-RMS
SYC7-1959-0 SNC7-1944 SNC7-1958 SNC7-1978 SNC7-2008**	N N	e e N	E E N	E E E N	DOS/VS	Supervisor	5745-SC-SUP
SYC7-1960-0 SNC7-1959 SNC7-1979 SNC7-2009**	N	E N	E E N	E F N	DOS/VS	Magnetic Tape IOCS	5745-SC-TAP
SYC7-1961-0 SNC7-1960 SNC7-1980 SNC7-2010**	N	E N	e e n	E E N	DOS/VS	Storage Tape ERP	5745-sc-tpe
SYC7-1962-0 (STC7-1962-0) SNC7-1945 SYC7-1962-1 (SQC7-1962-1) SYC7-1962-2 (ST00-5283-0)** SYC7-1962-3**	N N	N	N	Ν	DOS/VS	System Utility Prog.	5745-SC-UTL
SYC7-1963-0 (STC7-1963-0)	N				DOS/VS 96	VSAM	5745-SC-VSM

	RE	LEAS	Ē			
ORDER NO.	<u>28</u>	<u>29</u>	<u>30</u>	<u>31</u>	TITLE	COMPONENT NO.
SYC7-1963-1 (SOC7-1963-1) SYC7-1963-2 (ST00-5284-0)** SYC7-1963** SNC7-2013**	N		N	N N		
SYC7-1964-0 (STC7-1964-0) SYC7-1964-1 (SQC7-1964-1 SYC7-1964-2 (STC0-5285-0)** SYC7-1964-3**	N	N	N		DOS/VS DOS Distribution Prog.	5745-SC-DIS
SYC7-1965-0 (STC7-1965-0) SYC7-1965-1 (S ₂ C7-1965-1) SYC7-1965-2 (ST00-5286-0** SYC7-1965-3**	N N		N	N	DOS/VS Microfiche Index	۲۵ ۱۰ ۱۰ ۱۰
SYC7-1968-0 (ST00-5287-0)** SNC7-1989** SYC7-1968-1** SNC7-2014**			N N	N N	DOS/VS VTAM	5745-SC-VIM
SYC7-1971-0 ST00-5290-0** SNC7-1990** SYC7-1971-1**			N	N N	DOS/VS 3600 HST SPT	5745-SC-124
SYC7-1969-0** (ST00-5288-0)** SYC7-1969-1**			N	N	TOLTEP	5745-SC-ILT
SYC7-1970-1** (ST00-5289-0)** SYC7-1970-2**			N	Ň	System Support Services	5745-SC-88S
SYC7-1972-0**			N	E	DOS/VS VTAM and 3600 System Index	5745-SC-VTM 5745-SC-SSS 5745-SC-124
SYC7-1976-0** (ST00-5291-0** SYC7-1976-1**			N	N	POWER/VS ICR	5745-SC-PWR
S2C0-0021-0** S2C0-5278** S2C0-5279** S2C0-5280**	N N	E E	E E N N	E E E	DOS/VS Early Warning	5745

ORDER NO./TNL'S	TITLE
20 General Information	
GC20-1757-0	VM/370 Features
GC20-1800-4 **GN20-2657	VM/370: Introduction
GC20-1813-1	VM/370 Glossary & Master Index
GX20-1926-2	VM/370: Quick Guide for Users Reference Summary
GX20-1961-0	Summary of VM/370 CP and CMS Commands
21 Assembler	
GC20-1802-0 GN20-2601	VM/370 Assembler Programmer's Guide
GC33-4010-4#	OS/VS, DOS/VS, and VM/370 Assembler Language
SC 33-4021-2 GN 33-8186	OS/VS and VM/370 Assembler Programmer's Guide
SY33-8041-1	OS/VS and VM/370 Assembler Logic
23 BASIC	
GC20-1803-1	VM/370: BASIC Language Reference Manual
GX20-1924-1	VM/370: BASIC Language Reference Summary
GY20-0530-1	CALL-OS BASIC, System Manual, Program No. 360A-CX-44X
30 Access Methods Data	Management, Storage/Communications Control Program
GC20-1816-0	VM/370: Remote Spooling Communications Subsystem (RSCS) User's Guide
SY20-0883-0	VM/370: Remote Spooling Communications Subsystem (RSCS) Program Logic
	eration, Installation, SMF
GC20-1801-4 **GN20-2658	VM/370 Planning and System Generation Guide
GC20-1811-0 GN20-2625 GN20-2630 GN20-2609	VM/370: Release 1 Guide
GC20-1814-0	VM/370: Release 2 Planning Guide
GC20-1815-0 GN20-2648 GN20-2652 **GN20-2666	VM/370: Release 2 Guide
36 Control Program	
GC20-1804-3 **GN20-2659	VM/370: Command Language Guide for General Users
SY20-0880-4 **SN20-2667	VM/370: Control Program (CP) Program Logic
SY20-0881-1 SN20-1650	VM/370: Conversational Monitor System (CMS) Program Logic
	. 99

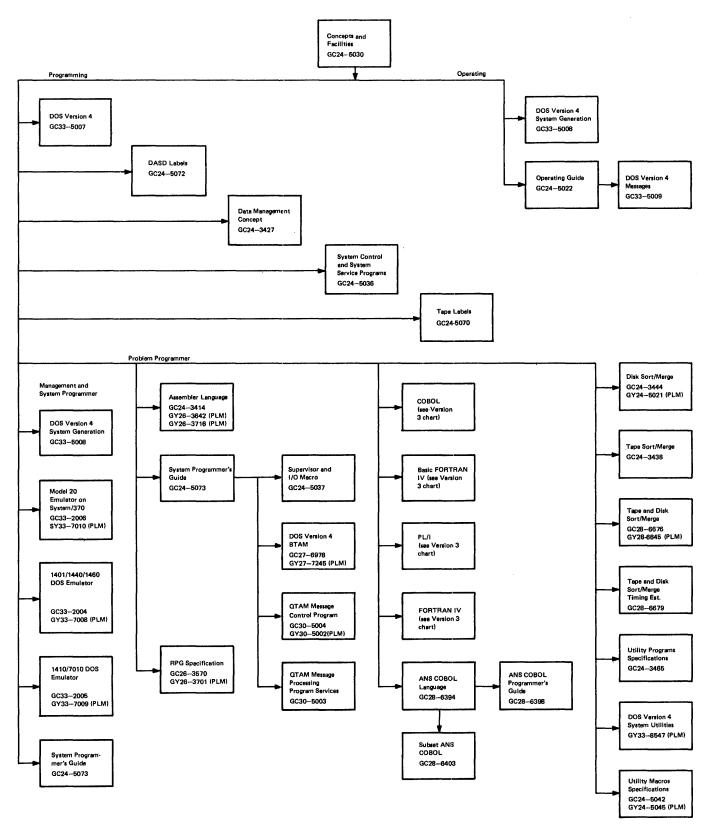
ORDER NO./TNL'	<u>s</u>	<u>TITLE</u>	
SN20-2653 **SN20-2668			
GC20-1805-3 **GN20-2660		VM/370:	EDIT Guide
GC 20-1812-0 GN 20-2635 GN 20-2637 GN 20-2651		VM/370:	EXEC User's Guide
GC20-1807-3 **GN20-2662		VM/370:	System Programmers' Guide
37 RAS			
GC20-1809-2 GN20-2645 GN20-2655 **GN20-2664		VM/370:	OLTSEP and Error Recording Guide
SY20-0882-1 SN20-2647 SN20-2654 **SN20-2669		VM/370:	Service Routines Program Logic
40 System Oper	ation		
GC20-1806-4# GN20-2656 **GN20-2661		VM/370 0	perator's Guide
GC20-1808-4# **GN20-2663 **GN20-2671		VM/370 S	ystem Messages
GC20-1810-3 **GN20-2665		VM/370 T	erminal User's Guide
<u>SCP (System Co</u>	ntrol_Progr	amming) M	icrofiche
**SYB0-0900-5 SNB0-2975 **SNB0-2077	PLC11	VM/370:	CP Microfiche, Prog. No. 5749-010
**SNB0-2977 **SNB0-2979	PLC13		
. 1			
**SYB0-0901-5 SNB0-2978 **SNB0-2978	PLC11	VM/370:	CMS Microfiche, Prog. No. 5749-010
**SNB0-2980	PLC13		
SYC0-9000-0 **SNB5-0202	PLC13	VM/370 P	LC11, Prog. No. 5749-010

VM/370 Library Chart



VM/370 Release 2 PLC 11

DOS Version 4 Library Chart



TYPE I PROGRAMMING SUPPORT FOR SYSTEM/370 ONLY

OS/MFT and OS/MVT (20-40)

<u>33 Sort/Merge</u>	
**GC 33-4015	IBM SYSTEM/370 MODEL 155 SORT/MERGE TIMING ESTIMATES PLANNING GUIDE PROGRAM NUMBER 3605-SM-023
<u>35 Emulation,</u>	<u>Simulation</u>
**GC 33-2020 **GY 33-7018 **GC 33-2021	DOS TO OS EMULATOR - REFERENCE PROGRAM NUMBER 360C-EU-738 DOS TO OS EMULATOR - LOGIC PROGRAM NUMBER 360C-EU-738 1401/1440/1460 OS/MFT AND OS/MVT EMULATOR ON SYSTEM/370 (360S-EU-735) REFERENCE
**GY 33-7019	1401/1440/1460 OS/MFT AND OS/MVT EMULATOR ON SYSTEM/370 - LOGIC , PROG. NO. 360C-EU-735
**GC33-2022	1410/7010 OS/MFT AND OS/NVT EMULATOR ON SYSTEM/370 - REFERENCE, PROG. NO. 360C-EU-736
**G¥ 33-7020	1410/7010 OS/MFT AND OS/NVT EMULATOR ON SYSTEM/370 LOGIC PROG. NO. 360C-EU-736
**GC27-6948	7074 OS EMULATOR ON SYSTEM/370 REFERENCE,
G¥ 27-7228	PROG. NOS. 360C-EU-739, 741 (OS); 5744-AJ1, AK1 (VS1, VS2) 7074 OS EMULATOR ON MODELS 165/168 - LOGIC
GY 27-7238	PROG. NOS. 360C-EU-739 (OS), 5744-AK1 (VS1, VS2) 7074 OS EMULATOR ON MODELS 155/158 LOGIC
**GC 27-6952	PROG. NOS. 360C-EU-741 (OS); 5744-AJ1 (VS1, VS2) 7080 OS EMULATOR ON MODELS 165/168: REFERENCE, PROG. NOS.
G¥ 27-7229	360C-EU-737 (MFT/MVT), 5744-AL1 (VS1/VS2) 7080
**GC27-6983	7094 OS EMULATOR ON MODELS 165/168 REFERENCE PROGRAM NUMBER FOR OS/MFT AND OS/MVT - 360C-EU-740 AND PROGRAM NUMBER FOR OS/VS1 AND OS/VS2 - 5744-AM1
**G¥27-7259	7094 OS EMULATOR ON MODELS 165/168: LOGIC, PROG. NOS. 360C-EU-740 (MFT/MVT) & 5744-AM1 (VS1/VS2)
37 RAS	
**G¥27-7237	IBM SYSTEM/360 OPERATING SYSTEM: MACHINE-CHECK HANDLER FOR System/370 Models 135 And 145 (logic), p/n 360s-dn-539
**GT 00-0045	OS MACHINE CHECK HANDLER FOR S/370 MODELS 135 AND 145 PLM (PRIOR EDITION)
**G¥27-7198	IBM SYSTEM/360 OPERATING SYSTEM: MACHINE-CHECK HANDLER FOR SYSTEM/370 MODELS 155 THRU 168 (LOGIC), P/N 360S-DN-539
**GT00-0119 **GT00-0042	OS/360 MACHINE CHECK HANDLER FOR S/370 MODEL 155, 165 PLM OS MACHINE CHECK HANDLER FOR S/370 MODEL 155, 165-PLM (PRIOR EDITION)

DOS Version 4 (20-40)

20 General Information

**GC33-5007 SYSTEM/370 DISK OPERATING SYSTEM VERSION 4 - MANUAL

30 Access Methods, Data Management, Storage/Communications Control Programs

**G¥33-8543	DOS VERSION 4 LIOCS INTRODUCTION VOLUME 1 - PROGRAM LOGIC MANUAL - PROGRAM NUMBERS 370N-CL-453, 370N-IO-454, 370N-IO- 455, -456, -457, -458, -477, -478
**GY 33-8544	DOS VER. 4 LIOCS VOL. 2, LOGIC - PROG. NO. 370N-CL-453
	370N-IO-477, 370N-IO-456, 370N-IO-478, 370N-IO-458
**GY 33-8545	DOS VERSION 4 LIOCS VOLUME 3-SAM AND DAM FOR DASD-
	PROGRAM LOGIC MANUAL - PROGRAM NUMBERS 370N-IO-455,
	370N-I0-454
**GY33-8546	DOS VERSION 4 LIOCS VOLUME 4 - ISAM - PROGRAM LOGIC
	MANUAL - PROGRAM NUMBER 370N-IO-457
**GC27-6978	DOS VERSION 4 - BASIC TELECOMMUNICATIONS ACCESS METHOD
	MANUAL - PROGRAM NUMBER 370N-CO-469
**G¥2 7-7 245	DOS VERSION 4 BTAM LOGIC, PROG. NO. 370N-CQ-469
**GC33-5004	SYSTEM/360 DOS PLANNING GUIDE FOR PROGRAMMING THE 3330
	DIRECT ACCESS STORAGE FACILITY

.

-<u>31 Support Programs</u>

"**GY 33-8539	SYSTEM/370 DOS VERSION 4 LIBRARIAN-PROGRAM LOGIC MANUAL -
	PROGRAM NUMBER 370N-CL-453
**G¥33-8538	DOS VERSION 4 LINKAGE EDITOR MANUAL - PROGRAM
	LOGIC, PROG. NO. 370N-CL-453

<u>32 Utilities</u>

**GY33-8547 DOS VERSION 4 SYSTEM UTILITIES - PROGRAM NUMBER 370N-UT-491

34 System Planning, Generation, Installation, SMF

**GC33-5008 DOS VERSION 4 SYSTEM GENERATION

35 Emulation, Simulation

**GC 33-2006	MODEL 20 DOS EMULATOR ON SYSTEM/370 REFERENCE (370N-IC-002)
**GC33-2010	MODEL 20 EMULATOR ON SYSTEM/370 USING DOS AND DOS/VS
-	PLANNING - PROG. NO. 360N-IC-002; COMPONENT NO. 5745-SC-E20
**5¥33-7010	MODEL 20 EMULATOR ON SYSTEM/370 USING DOS AND DOS/VS
	LOGIC - PROG. NOS. 370N-IC-002 AND 5745-SC-E20
**GC33-2004	1401/1440/1460/DOS EMULATOR ON MODELS 135/145/155 REFERENCE
	MANUAL - PROGRAM NUMBER 370N-EU-490
**5¥33-7008	1401/1440/1460 DOS EMULATOR ON SYSTEM/370: LOGIC, PROG. NOS.
	370N-EU-490 (DOS), $5745-SC-EML$ (DOS/VS)
**GC 33-2005	1410/7010 DOS EMULATOR ON MODELS 145/155 REFERENCE MANUAL
	PROGRAM NUMBER 370N-EU-490
**S¥33-7009	1410/7010 DOS EMULATOR ON SYSTEM/370 LOGIC, PROG. NOS.
	370N-EU-490 (DOS), 5745-SC-EML (DOS/VS)

<u>36 Centrol Program</u>

**GY 33-8532	DOS VERSION 4 LOGICAL TRANSIENTS, LOGIC - PROG. 370N-CL-453
**GY 33-8 53 3	INTRODUCTION TO DOS VERSION 4 LOGIC - PROGRAM
	NUMBER 370N-CL-453
**GY 33-8534	DOS VERSION 4 SUPERVISOR AND RELATED TRANSIENTS - PROGRAM
	LOGIC MANUAL – PROGRAM NUMBER 370N-CL-453
**G¥ 33-8537	DOS VERSION 4 SYSTEM SERVICE PROGRAMS - PROGRAM
	LOGIC, PROG. NO. 370N-CL-453
**G¥ 33-8542	DOS VER. 4 IPL AND JCL LOGIC - PROG. NO. 370N-CL-453

<u>37 RAS</u>

**GC24-5086	DOS	OLTEP	
**G¥24-5154	DOS	OLTEP	LOGIC

<u>40 System Operation</u>

**GC33-5009 DOS VERSION 4 MESSAGES, PROG. NO. 370N-CL-453

ASP and DSP

36 Control Program **GH 20-1173 IBM SYSTEM/360 AND SYSTEM/370 ASP VERSION 3 ASYMMETRIC MULTI PROCESSING SYSTEM: GENERAL INFORMATION MANUAL, PROG. NO. 360A-CX-15X ASYMMETRIC MULTIPROCESSING SYSTEM OPERATOR'S MANUAL, **GH 20-1289 PROG. NO. 360A-CX-15X **GH20-1290 ASYMMETRIC MULTIPROCESSING SYSTEM: MESSAGES & CODES MANUAL, PROGRAM NUMBER 360A-CX-15X **GH20-1291 ASYMMETRIC MULTIPROCESSING SYSTEM - APPLICATION PROGRAMMER'S MANUAL - PROGRAM NUMBER 360A-CX-15X **GH 20-1292 IBM S/360 AND S/370 ASP VERSION 3 ASYMMETRIC MULTIPROCESSING SYSTEM - SYSTEM PROGRAMMR'S MANUAL - PROGRAM NUMBER 360A-CX-15X IBM SYSTEM/360 AND SYSTEM/370 ASP VERSION 3 ASYMMETRIC **GH20-1403 MULTIPROCESSING SYSTEM LOGIC MANUAL - PROGRAM NUMBER 360A-CX-15X **GX 20-1927 ASP VERSION 3 ASYMMETRIC MULTIPROCESSING SYSTEM: OPERATORS REFERENCE BOOKLET - PROG. NO. 360A-CX-15X SYSTEM/370 DISTRIBUTED SYSTEM PROGRAM (S/370 DSP) GENERAL **GH 20 - 1171 INFORMATION MANUAL, PROG. NO. 360A-TX-032 IBM SYSTEM/370 DISTRIBUTED SYSTEM PROGRAM REFERENCE MANUAL **GH20-9500 PROGRAM NUMBER 360A-TX-032 SYSTEM/370 DISTRBUTED SYSTEM PROGRAM OPERATIONS GUIDE, **GH 20-9501 PROG. NO. 360A-TX-032 IBM SYSTEM/370 DISTRIBUTED SYSTEM PROGRAM - PROGRAM LOGIC **GY 20-8500 MANUAL - PROGRAM NUMBER 360A-TX- 032 PROGRAMMING-GENERAL (20-40) 24 COBOL **GX 28-1520 IBM REFERENCE CARD - COBOL 25 FORTRAN **GC 28-6515. IBM SYSTEM/360 AND SYSTEM/370 FORTRAN IV LANGUAGE **GX 28-6384 IBM FORTRAN IV REFERENCE CARD 28 RPG, RPG II **GC 21-7514 INTRODUCTION TO RPG II <u>29 PL/I</u> **GY 33-6003 PL/I LANGUAGE SPECIFICATIONS 20 Access Methods, Data Management, Storage/Communications Control Programs **GA 21-9195 A PROGRAMMER'S INTRODUCTION TO THE APPLICATION CONTROL LANGUAGE (FOR 3741 MODELS 3&4 PROGRAMMING WORKSTATION) **SY21-9203 APPLICATION CONTROL LANGUAGE SUPPORT LOGIC MANUAL 40 System Operation **SR20-4460 IBM SYSTEM/370 OPERATOR'S REFERENCE GUIDE DB/DC CICS, CICS/VS

**GH20-4140	CUSTOMER INFORMATION CONTROL SYSTEM/OS - STANDARD V2
	(CICS/OS - STANDARD V2) SPECIFICATIONS - PROGRAM PRODUCT
	5734-XX7
**GH 20 - 4 13 4	CICS/DOS STANDARD, PROG. PROD. 5736-XX7 SPECIFICATIONS

**GH 20 -4 13 1	
	CICS/DOS ENTRY, PROG. PROD. 5736-XX6 SPECIFICATIONS
**GH20-1028	CUSTOMER INFORMATION CONTROL SYSTEM (CICS) DOS-ENTRY
	(CICS/DOSE) DOS-STANDARD (CICS/DOSS) OS-STANDARD V2
	(CICS/OS) GENERAL INFORMATION MANUAL
	PROGRAM NUMBERS 5734-XX7, 5736-XX6, 5736-XX7
**SH20-1043	CUSTOMER INFORMATION CONTROL SYSTEM (CICS) SYSTEM
	PROGRAMMER'S REFERENCE MANUAL PROGRAM NUMBERS
	DOS-ENTRY 5736-XX6, DOS-STANDARD 5736-XX7,
	OS-STANDARD V2 5734-XX7
**SH20-1047	CUSTOMER INFORMATION CONTROL SYSTEM (CICS) APPLICATION PROG-
	RAMMER'S REFERENCE MANUAL PROGRAM NUMBERS 5736-XX6
	(DOS-ENTRY) 5736-XX7 (DOS-STANDARD; 5734-XX7
	(OS-STANDARD V2)
**SH 20-1048	CUSTOMER INFORMATION CONTROL SYSTEM (CICS) OPERATING SYSTEM
++31120-1040	
	STANDARD VERSION 2 OPERATIONS GUIDE
	PROGRAM NUMBER 5734-XX7
**SH20-1034	CUSTOMER INFORMATION CONTROL SYSTEM (CICS) OPERATIONS
	GUIDE - PROGRAM NUMBERS DOS-ENTRY 5736-XX6 DOS-STANDARD
	5736-XX7
++CH20 1000	
**SH20-1044	CUSTOMER INFORMATION CONTROL SYSTEM (CICS) TERMINAL
	OPERATOR'S GUIDE - PROGRAM NUMBERS DOS-ENTRY 5736-XX6,
	DOS-STANDARD 5736-XX7, OS-STANDARD V2 5734-XX7
**LY 20-0714	CUSTOMER INFORMATION CONTROL SYSTEM (CICS) OPERATING SYSTEM
	STANDARD VERSION 2 - FEATURE NUMBER 8142 - LOGIC MANUAL
	PROGRAM NUMBER 5734-XX7
**LYB0-0781	CUSTOMER INFORMATION CONTROL SYSTEM/OPERATING SYSTEM
	STANDARD (CICS/OS-STANDARD) VERSION 2 PROGRAM LISTINGS
	MICROFICHE – PROGRAM NUMBER 5734-XX7
**LY20-0712	CUSTOMER INFORMATION CONTROL SYSTEM FEATURE NUMBER 8030
4+L120-0712	
	(DOS-ENTRY) LOGIC MANUAL - PROGRAM NUMBER 5736-XX6
**LYB0-0724	CUSTOMER INFORMATION CONTROL SYSTEM/DOS - ENTRY (CICS/DOS-
	ENTRY) LISTINGS, PROG. PROD. 5736-XX6
**LY20-0713	CUSTOMER INFORMATION CONTROL SYSTEM (CICS) LOGIC MANUAL
	PROGRAM NUMBER 5736-XX7 (DOS-STANDARD) FEATURE NUMBER 8031
++T V DO -0 725	
**LY B0-0735	CUSTOMER INFORMATION CONTROL SYSTEM/DOS STANDARD (CICS/DOS-
	STANDARD) LISTINGS, PROG. PROD. 5736-XX7
**GH 20-4354	CUSTOMER INFORMATION CONTROL SYSTEM OS/VS PROGRAM PRODUCT
	(5740-XX1) SPECIFICATIONS (VERSION 1, MODIFICATION LEVEL 0)
**SH20-9011	CUSTOMER INFORMATION CONTROL SYSTEM/VIRTUAL STORAGE
SHEC SCAL	(OS) CICS/VS) OPERATIONS GUIDE, PROG. NO. 5740-XX1
++- × - 0 0 0 0 0	
**LYB0-8008	CUSTOMER INFORMATION CONTROL SYSTEM/VIRTUAL STORAGE
	(CICS/VS) LISTINGS (OS) PROG. PROD. 5740-XX1
**LY 20 -8006	CICS/OS/VS PROGRAM LOGIC MANUAL, PROG. PROD. 5740-XX1
**GH 20-1280	CUSTOMER INFORMATION CONTROL SYSTEM (CICS/VS)
	GENERAL INFORMATION MANUAL
	PROGRAM NUNBERS CICS/OS/VS 5740-XX1 AND CICS/DOS/VS 5746-XX3
**GH20-9001	PROGRAM NUMBERS CICS/OS/VS 5740-XX1 AND CICS/DOS/VS 5746-XX3 CICS/VS CONVERSION PLANNING GUIDE PROG. NOS. 5740-XX1,
**GH 20-9001	PROGRAM NUNBERS CICS/OS/VS 5740-XX1 AND CICS/DOS/VS 5746-XX3
**GH 20-9001 **SH 20-9002	PROGRAM NUMBERS CICS/OS/VS 5740-XX1 AND CICS/DOS/VS 5746-XX3 CICS/VS CONVERSION PLANNING GUIDE PROG. NOS. 5740-XX1, 5746-XX3
	PROGRAM NUMBERS CICS/OS/VS 5740-XX1 AND CICS/DOS/VS 5746-XX3 CICS/VS CONVERSION PLANNING GUIDE PROG. NOS. 5740-XX1, 5746-XX3 CUSTOMER INFORMATION CONTROL SYSTEM (CICS/VS)
	PROGRAM NUMBERS CICS/OS/VS 5740-XX1 AND CICS/DOS/VS 5746-XX3 CICS/VS CONVERSION PLANNING GUIDE PROG. NOS. 5740-XX1, 5746-XX3 CUSTOMER INFORMATION CONTROL SYSTEM (CICS/VS) SYSTEM/APPLICATION DESIGN GUIDE PROG. NO.
**SH20-9002	PROGRAM NUMBERS CICS/OS/VS 5740-XX1 AND CICS/DOS/VS 5746-XX3 CICS/VS CONVERSION PLANNING GUIDE PROG. NOS. 5740-XX1, 5746-XX3 CUSTOMER INFORMATION CONTROL SYSTEM (CICS/VS) SYSTEM/APPLICATION DESIGN GUIDE PROG. NO. CICS/OS/VS 5740-XX1, CICS/DOS/VS 5746-XX3
	PROGRAM NUMBERS CICS/OS/VS 5740-XX1 AND CICS/DOS/VS 5746-XX3 CICS/VS CONVERSION PLANNING GUIDE PROG. NOS. 5740-XX1, 5746-XX3 CUSTOMER INFORMATION CONTROL SYSTEM (CICS/VS) SYSTEM/APPLICATION DESIGN GUIDE PROG. NO. CICS/OS/VS 5740-XX1, CICS/DOS/VS 5746-XX3 CUSTOMER INFORMATION CONTROL SYSTEM/VIRTUAL STORAGE
**SH20-9002	PROGRAM NUMBERS CICS/OS/VS 5740-XX1 AND CICS/DOS/VS 5746-XX3 CICS/VS CONVERSION PLANNING GUIDE PROG. NOS. 5740-XX1, 5746-XX3 CUSTOMER INFORMATION CONTROL SYSTEM (CICS/VS) SYSTEM/APPLICATION DESIGN GUIDE PROG. NO. CICS/OS/VS 5740-XX1, CICS/DOS/VS 5746-XX3 CUSTOMER INFORMATION CONTROL SYSTEM/VIRTUAL STORAGE (CICS/VS APPLICATION PROGRAMMER'S REFERENCE MANUAL
**SH20-9002	PROGRAM NUMBERS CICS/OS/VS 5740-XX1 AND CICS/DOS/VS 5746-XX3 CICS/VS CONVERSION PLANNING GUIDE PROG. NOS. 5740-XX1, 5746-XX3 CUSTOMER INFORMATION CONTROL SYSTEM (CICS/VS) SYSTEM/APPLICATION DESIGN GUIDE PROG. NO. CICS/OS/VS 5740-XX1, CICS/DOS/VS 5746-XX3 CUSTOMER INFORMATION CONTROL SYSTEM/VIRTUAL STORAGE (CICS/VS APPLICATION PROGRAMMER'S REFERENCE MANUAL PROG. NOS. 5740-XX1,5746-XX3
**SH20-9002	PROGRAM NUMBERS CICS/OS/VS 5740-XX1 AND CICS/DOS/VS 5746-XX3 CICS/VS CONVERSION PLANNING GUIDE PROG. NOS. 5740-XX1, 5746-XX3 CUSTOMER INFORMATION CONTROL SYSTEM (CICS/VS) SYSTEM/APPLICATION DESIGN GUIDE PROG. NO. CICS/OS/VS 5740-XX1, CICS/DOS/VS 5746-XX3 CUSTOMER INFORMATION CONTROL SYSTEM/VIRTUAL STORAGE (CICS/VS APPLICATION PROGRAMMER'S REFERENCE MANUAL
**SH 20-9002 **SH 20-9003	PROGRAM NUMBERS CICS/OS/VS 5740-XX1 AND CICS/DOS/VS 5746-XX3 CICS/VS CONVERSION PLANNING GUIDE PROG. NOS. 5740-XX1, 5746-XX3 CUSTOMER INFORMATION CONTROL SYSTEM (CICS/VS) SYSTEM/APPLICATION DESIGN GUIDE PROG. NO. CICS/OS/VS 5740-XX1, CICS/DOS/VS 5746-XX3 CUSTOMER INFORMATION CONTROL SYSTEM/VIRTUAL STORAGE (CICS/VS APPLICATION PROGRAMMEP'S REFERENCE MANUAL PROG. NOS. 5740-XX1,5746-XX3 CUSTOMER INFORMATION CONTROL SYSTEM/VIRTUAL STORAGE
**SH 20-9002 **SH 20-9003	PROGRAM NUMBERS CICS/OS/VS 5740-XX1 AND CICS/DOS/VS 5746-XX3 CICS/VS CONVERSION PLANNING GUIDE PROG. NOS. 5740-XX1, 5746-XX3 CUSTOMER INFORMATION CONTROL SYSTEM (CICS/VS) SYSTEM/APPLICATION DESIGN GUIDE PROG. NO. CICS/OS/VS 5740-XX1, CICS/DOS/VS 5746-XX3 CUSTOMER INFORMATION CONTROL SYSTEM/VIRTUAL STORAGE (CICS/VS APPLICATION PROGRAMMER'S REFERENCE MANUAL PROG. NOS. 5740-XX1,5746-XX3 CUSTOMER INFORMATION CONTROL SYSTEM/VIRTUAL STORAGE (CICS/VS) SYSTEM PROGRAMMER'S REFERENCE MANUAL -
**SH 20-9002 **SH 20-9003 **SH 20-9004	PROGRAM NUMBERS CICS/OS/VS 5740-XX1 AND CICS/DOS/VS 5746-XX3 CICS/VS CONVERSION PLANNING GUIDE PROG. NOS. 5740-XX1, 5746-XX3 CUSTOMER INFORMATION CONTROL SYSTEM (CICS/VS) SYSTEM/APPLICATION DESIGN GUIDE PROG. NO. CICS/OS/VS 5740-XX1, CICS/DOS/VS 5746-XX3 CUSTOMER INFORMATION CONTROL SYSTEM/VIRTUAL STORAGE (CICS/VS APPLICATION PROGRAMMEP'S REFERENCE MANUAL PROG. NOS. 5740-XX1,5746-XX3 CUSTOMER INFORMATION CONTROL SYSTEM/VIRTUAL STORAGE (CICS/VS) SYSTEM PROGRAMMER'S REFERENCE MANUAL - PROGRAM NUMBERS 5740-XX1, 5746-XX3
**SH 20-9002 **SH 20-9003	PROGRAM NUMBERS CICS/OS/VS 5740-XX1 AND CICS/DOS/VS 5746-XX3 CICS/VS CONVERSION PLANNING GUIDE PROG. NOS. 5740-XX1, 5746-XX3 CUSTOMER INFORMATION CONTROL SYSTEM (CICS/VS) SYSTEM/APPLICATION DESIGN GUIDE PROG. NO. CICS/OS/VS 5740-XX1, CICS/DOS/VS 5746-XX3 CUSTOMER INFORMATION CONTROL SYSTEM/VIRTUAL STORAGE (CICS/VS APPLICATION PROGRAMMER'S REFERENCE MANUAL PROG. NOS. 5740-XX1,5746-XX3 CUSTOMER INFORMATION CONTROL SYSTEM/VIRTUAL STORAGE (CICS/VS) SYSTEM PROGRAMMER'S REFERENCE MANUAL - PROGRAM NUMBERS 5740-XX1, 5746-XX3 CUSTOMER INFORMATION CONTROL SYSTEM/VIRTUAL STORAGE (CICS/VS) SYSTEM PROGRAMMER'S REFERENCE MANUAL - PROGRAM NUMBERS 5740-XX1, 5746-XX3 CUSTOMER INFORMATION CONTROL SYSTEM/VIRTUAL STORAGE
**SH 20-9002 **SH 20-9003 **SH 20-9004	PROGRAM NUMBERS CICS/OS/VS 5740-XX1 AND CICS/DOS/VS 5746-XX3 CICS/VS CONVERSION PLANNING GUIDE PROG. NOS. 5740-XX1, 5746-XX3 CUSTOMER INFORMATION CONTROL SYSTEM (CICS/VS) SYSTEM/APPLICATION DESIGN GUIDE PROG. NO. CICS/OS/VS 5740-XX1, CICS/DOS/VS 5746-XX3 CUSTOMER INFORMATION CONTROL SYSTEM/VIRTUAL STORAGE (CICS/VS APPLICATION PROGRAMMEP'S REFERENCE MANUAL PROG. NOS. 5740-XX1,5746-XX3 CUSTOMER INFORMATION CONTROL SYSTEM/VIRTUAL STORAGE (CICS/VS) SYSTEM PROGRAMMER'S REFERENCE MANUAL - PROGRAM NUMBERS 5740-XX1, 5746-XX3
**SH 20-9002 **SH 20-9003 **SH 20-9004	PROGRAM NUMBERS CICS/OS/VS 5740-XX1 AND CICS/DOS/VS 5746-XX3 CICS/VS CONVERSION PLANNING GUIDE PROG. NOS. 5740-XX1, 5746-XX3 CUSTOMER INFORMATION CONTROL SYSTEM (CICS/VS) SYSTEM/APPLICATION DESIGN GUIDE PROG. NO. CICS/OS/VS 5740-XX1, CICS/DOS/VS 5746-XX3 CUSTOMER INFORMATION CONTROL SYSTEM/VIRTUAL STORAGE (CICS/VS APPLICATION PROGRAMMER'S REFERENCE MANUAL PROG. NOS. 5740-XX1,5746-XX3 CUSTOMER INFORMATION CONTROL SYSTEM/VIRTUAL STORAGE (CICS/VS) SYSTEM PROGRAMMER'S REFERENCE MANUAL - PROGRAM NUMBERS 5740-XX1, 5746-XX3 CUSTOMER INFORMATION CONTROL SYSTEM/VIRTUAL STORAGE (CICS/VS) SYSTEM PROGRAMMER'S REFERENCE MANUAL - PROGRAM NUMBERS 5740-XX1, 5746-XX3 CUSTOMER INFORMATION CONTROL SYSTEM/VIRTUAL STORAGE
**SH 20-9002 **SH 20-9003 **SH 20-9004 **SH 20-9005	PROGRAM NUMBERS CICS/OS/VS 5740-XX1 AND CICS/DOS/VS 5746-XX3 CICS/VS CONVERSION PLANNING GUIDE PROG. NOS. 5740-XX1, 5746-XX3 CUSTOMER INFORMATION CONTROL SYSTEM (CICS/VS) SYSTEM/APPLICATION DESIGN GUIDE PROG. NO. CICS/OS/VS 5740-XX1, CICS/DOS/VS 5746-XX3 CUSTOMER INFORMATION CONTROL SYSTEM/VIRTUAL STORAGE (CICS/VS APPLICATION PROGRAMMER'S REFERENCE MANUAL PROG. NOS. 5740-XX1,5746-XX3 CUSTOMER INFORMATION CONTROL SYSTEM/VIRTUAL STORAGE (CICS/VS) SYSTEM PROGRAMMER'S REFERENCE MANUAL - PROGRAM NUMBERS 5740-XX1, 5746-XX3 CUSTOMER INFORMATION CONTROL SYSTEM/VIRTUAL STORAGE (CICS/VS) SYSTEM PROGRAMMER'S REFERENCE MANUAL - PROGRAM NUMBERS 5740-XX1, 5746-XX3 CUSTOMER INFORMATION CONTROL SYSTEM/VIRTUAL STORAGE (CICS/VS) TERMINAL OPERATOR'S GUIDE PROGRAM NUMBERS (5740-XX1) AND (5746-XX3)
**SH 20-9002 **SH 20-9003 **SH 20-9004	PROGRAM NUMBERS CICS/OS/VS 5740-XX1 AND CICS/DOS/VS 5746-XX3 CICS/VS CONVERSION PLANNING GUIDE PROG. NOS. 5740-XX1, 5746-XX3 CUSTOMER INFORMATION CONTROL SYSTEM (CICS/VS) SYSTEM/APPLICATION DESIGN GUIDE PROG. NO. CICS/OS/VS 5740-XX1, CICS/DOS/VS 5746-XX3 CUSTOMER INFORMATION CONTROL SYSTEM/VIRTUAL STORAGE (CICS/VS APPLICATION PROGRAMMEP'S REFERENCE MANUAL PROG. NOS. 5740-XX1,5746-XX3 CUSTOMER INFORMATION CONTROL SYSTEM/VIRTUAL STORAGE (CICS/VS) SYSTEM PROGRAMMER'S REFERENCE MANUAL - PROGRAM NUMBERS 5740-XX1, 5746-XX3 CUSTOMER INFORMATION CONTROL SYSTEM/VIRTUAL STORAGE (CICS/VS) TERM PROGRAMMER'S REFERENCE MANUAL - PROGRAM NUMBERS 5740-XX1, 5746-XX3 CUSTOMER INFORMATION CONTROL SYSTEM/VIRTUAL STORAGE (CICS/VS) TERMINAL OPERATOR'S GUIDE PROGRAM NUMBERS (5740-XX1) AND (5746-XX3) CUSTOMER INFORMATION CONTROL SYSTEM/VIRTUAL STORAGE
**SH 20-9002 **SH 20-9003 **SH 20-9004 **SH 20-9005	PROGRAM NUMBERS CICS/OS/VS 5740-XX1 AND CICS/DOS/VS 5746-XX3 CICS/VS CONVERSION PLANNING GUIDE PROG. NOS. 5740-XX1, 5746-XX3 CUSTOMER INFORMATION CONTROL SYSTEM (CICS/VS) SYSTEM/APPLICATION DESIGN GUIDE PROG. NO. CICS/OS/VS 5740-XX1, CICS/DOS/VS 5746-XX3 CUSTOMER INFORMATION CONTROL SYSTEM/VIRTUAL STORAGE (CICS/VS APPLICATION PROGRAMMEP'S REFERENCE MANUAL PROG. NOS. 5740-XX1,5746-XX3 CUSTOMER INFORMATION CONTROL SYSTEM/VIRTUAL STORAGE (CICS/VS) SYSTEM PROGRAMMER'S REFERENCE MANUAL - PROGRAM NUMBERS 5740-XX1, 5746-XX3 CUSTOMER INFORMATION CONTROL SYSTEM/VIRTUAL STORAGE (CICS/VS) SYSTEM PROGRAMMER'S REFERENCE MANUAL - PROGRAM NUMBERS 5740-XX1, 5746-XX3 CUSTOMER INFORMATION CONTROL SYSTEM/VIRTUAL STORAGE (CICS/VS) TERMINAL OPERATOR'S GUIDE PROGRAM NUMBERS (5740-XX1) AND (5746-XX3) CUSTOMER INFORMATION CONTROL SYSTEM/VIRTUAL STORAGE (CICS/VS) SYSTEM ADMINISTRATOR'S GUIDE PROG. NO.'S 5740-XX1,
**SH 20-9002 **SH 20-9003 **SH 20-9004 **SH 20-9005 **SH 20-9006	PROGRAM NUMBERS CICS/OS/VS 5740-XX1 AND CICS/DOS/VS 5746-XX3 CICS/VS CONVERSION PLANNING GUIDE PROG. NOS. 5740-XX1, 5746-XX3 CUSTOMER INFORMATION CONTROL SYSTEM (CICS/VS) SYSTEM/APPLICATION DESIGN GUIDE PROG. NO. CICS/OS/VS 5740-XX1, CICS/DOS/VS 5746-XX3 CUSTOMER INFORMATION CONTROL SYSTEM/VIRTUAL STORAGE (CICS/VS APPLICATION PROGRAMMEP'S REFERENCE MANUAL PROG. NOS. 5740-XX1,5746-XX3 CUSTOMER INFORMATION CONTROL SYSTEM/VIRTUAL STORAGE (CICS/VS) SYSTEM PROGRAMMER'S REFERENCE MANUAL - PROGRAM NUMBERS 5740-XX1, 5746-XX3 CUSTOMER INFORMATION CONTROL SYSTEM/VIRTUAL STORAGE (CICS/VS) SYSTEM PROGRAMMER'S REFERENCE MANUAL - PROGRAM NUMBERS 5740-XX1, 5746-XX3 CUSTOMER INFORMATION CONTROL SYSTEM/VIRTUAL STORAGE (CICS/VS) TERMINAL OPERATOR'S GUIDE PROGRAM NUMBERS (5740-XX1) AND (5746-XX3) CUSTOMER INFORMATION CONTROL SYSTEM/VIRTUAL STORAGE (CICS/VS) SYSTEM ADMINISTRATOR'S GUIDE PROG. NO.'S 5740-XX1, 5746-XX3
**SH 20-9002 **SH 20-9003 **SH 20-9004 **SH 20-9005	PROGRAM NUMBERS CICS/OS/VS 5740-XX1 AND CICS/DOS/VS 5746-XX3 CICS/VS CONVERSION PLANNING GUIDE PROG. NOS. 5740-XX1, 5746-XX3 CUSTOMER INFORMATION CONTROL SYSTEM (CICS/VS) SYSTEM/APPLICATION DESIGN GUIDE PROG. NO. CICS/OS/VS 5740-XX1, CICS/DOS/VS 5746-XX3 CUSTOMER INFORMATION CONTROL SYSTEM/VIRTUAL STORAGE (CICS/VS APPLICATION PROGRAMMER'S REFERENCE MANUAL PROG. NOS. 5740-XX1,5746-XX3 CUSTOMER INFORMATION CONTROL SYSTEM/VIRTUAL STORAGE (CICS/VS) SYSTEM PROGRAMMER'S REFERENCE MANUAL - PROGRAM NUMBERS 5740-XX1, 5746-XX3 CUSTOMER INFORMATION CONTROL SYSTEM/VIRTUAL STORAGE (CICS/VS) SYSTEM PROGRAMMER'S REFERENCE MANUAL - PROGRAM NUMBERS 5740-XX1, 5746-XX3 CUSTOMER INFORMATION CONTROL SYSTEM/VIRTUAL STORAGE (CICS/VS) TERMINAL OPERAFOR'S GUIDE PROGRAM NUMBERS (5740-XX1) AND (5746-XX3) CUSTOMER INFORMATION CONTROL SYSTEM/VIRTUAL STORAGE (CICS/VS) SYSTEM ADMINISTRATOR'S GUIDE PROG. NO.'S 5740-XX1, 5746-XX3 CUSTOMER INFORMATION CONTROL SYSTEM/VIRTUAL STORAGE
**SH 20-9002 **SH 20-9003 **SH 20-9004 **SH 20-9005 **SH 20-9006	PROGRAM NUMBERS CICS/OS/VS 5740-XX1 AND CICS/DOS/VS 5746-XX3 CICS/VS CONVERSION PLANNING GUIDE PROG. NOS. 5740-XX1, 5746-XX3 CUSTOMER INFORMATION CONTROL SYSTEM (CICS/VS) SYSTEM/APPLICATION DESIGN GUIDE PROG. NO. CICS/OS/VS 5740-XX1, CICS/DOS/VS 5746-XX3 CUSTOMER INFORMATION CONTROL SYSTEM/VIRTUAL STORAGE (CICS/VS APPLICATION PROGRAMMEP'S REFERENCE MANUAL PROG. NOS. 5740-XX1,5746-XX3 CUSTOMER INFORMATION CONTROL SYSTEM/VIRTUAL STORAGE (CICS/VS) SYSTEM PROGRAMMER'S REFERENCE MANUAL - PROGRAM NUMBERS 5740-XX1, 5746-XX3 CUSTOMER INFORMATION CONTROL SYSTEM/VIRTUAL STORAGE (CICS/VS) SYSTEM PROGRAMMER'S REFERENCE MANUAL - PROGRAM NUMBERS 5740-XX1, 5746-XX3 CUSTOMER INFORMATION CONTROL SYSTEM/VIRTUAL STORAGE (CICS/VS) TERMINAL OPERATOR'S GUIDE PROGRAM NUMBERS (5740-XX1) AND (5746-XX3) CUSTOMER INFORMATION CONTROL SYSTEM/VIRTUAL STORAGE (CICS/VS) SYSTEM ADMINISTRATOR'S GUIDE PROG. NO.'S 5740-XX1, 5746-XX3
**SH 20-9002 **SH 20-9003 **SH 20-9004 **SH 20-9005 **SH 20-9006	PROGRAM NUMBERS CICS/OS/VS 5740-XX1 AND CICS/DOS/VS 5746-XX3 CICS/VS CONVERSION PLANNING GUIDE PROG. NOS. 5740-XX1, 5746-XX3 CUSTOMER INFORMATION CONTROL SYSTEM (CICS/VS) SYSTEM/APPLICATION DESIGN GUIDE PROG. NO. CICS/OS/VS 5740-XX1, CICS/DOS/VS 5746-XX3 CUSTOMER INFORMATION CONTROL SYSTEM/VIRTUAL STORAGE (CICS/VS APPLICATION PROGRAMMER'S REFERENCE MANUAL PROG. NOS. 5740-XX1,5746-XX3 CUSTOMER INFORMATION CONTROL SYSTEM/VIRTUAL STORAGE (CICS/VS) SYSTEM PROGRAMMER'S REFERENCE MANUAL - PROGRAM NUMBERS 5740-XX1, 5746-XX3 CUSTOMER INFORMATION CONTROL SYSTEM/VIRTUAL STORAGE (CICS/VS) TERMINAL OPERATOR'S GUIDE PROGRAM NUMBERS (5740-XX1) AND (5746-XX3) CUSTOMER INFORMATION CONTROL SYSTEM/VIRTUAL STORAGE (CICS/VS) TERMINAL OPERATOR'S GUIDE PROGRAM NUMBERS (5740-XX1) AND (5746-XX3) CUSTOMER INFORMATION CONTROL SYSTEM/VIRTUAL STORAGE (CICS/VS) SYSTEM ADMINISTRATOR'S GUIDE PROG. NO.'S 5740-XX1, 5746-XX3 CUSTOMER INFORMATION CONTROL SYSTEM/VIRTUAL STORAGE (CICS/VS) MESSAGES AND CODES MANUAL
**SH 20-9002 **SH 20-9003 **SH 20-9004 **SH 20-9005 **SH 20-9006 **SH 20-9008	PROGRAM NUMBERS CICS/OS/VS 5740-XX1 AND CICS/DOS/VS 5746-XX3 CICS/VS CONVERSION PLANNING GUIDE PROG. NOS. 5740-XX1, 5746-XX3 CUSTOMER INFORMATION CONTROL SYSTEM (CICS/VS) SYSTEM/APPLICATION DESIGN GUIDE PROG. NO. CICS/OS/VS 5740-XX1, CICS/DOS/VS 5746-XX3 CUSTOMER INFORMATION CONTROL SYSTEM/VIRTUAL STORAGE (CICS/VS APPLICATION PROGRAMMER'S REFERENCE MANUAL PROG. NOS. 5740-XX1,5746-XX3 CUSTOMER INFORMATION CONTROL SYSTEM/VIRTUAL STORAGE (CICS/VS) SYSTEM PROGRAMMER'S REFERENCE MANUAL - PROGRAM NUMBERS 5740-XX1, 5746-XX3 CUSTOMER INFORMATION CONTROL SYSTEM/VIRTUAL STORAGE (CICS/VS) SYSTEM PROGRAMMER'S REFERENCE MANUAL - PROGRAM NUMBERS 5740-XX1, 5746-XX3 CUSTOMER INFORMATION CONTROL SYSTEM/VIRTUAL STORAGE (CICS/VS) TERMINAL OPERATOR'S GUIDE PROGRAM NUMBERS (5740-XX1) AND (5746-XX3) CUSTOMER INFORMATION CONTROL SYSTEM/VIRTUAL STORAGE (CICS/VS) SYSTEM ADMINISTRATOR'S GUIDE PROG. NO.'S 5740-XX1, 5746-XX3 CUSTOMER INFORMATION CONTROL SYSTEM/VIRTUAL STORAGE (CICS/VS) MESSAGES AND CODES MANUAL PROG. NOS. 5740-XX1, 5746-XX3
**SH 20-9002 **SH 20-9003 **SH 20-9004 **SH 20-9005 **SH 20-9006 **SH 20-9008 **SH 20-9008	PROGRAM NUMBERS CICS/OS/VS 5740-XX1 AND CICS/DOS/VS 5746-XX3 CICS/VS CONVERSION PLANNING GUIDE PROG. NOS. 5740-XX1, 5746-XX3 CUSTOMER INFORMATION CONTROL SYSTEM (CICS/VS) SYSTEM/APPLICATION DESIGN GUIDE PROG. NO. CICS/OS/VS 5740-XX1, CICS/DOS/VS 5746-XX3 CUSTOMER INFORMATION CONTROL SYSTEM/VIRTUAL STORAGE (CICS/VS APPLICATION PROGRAMMEP'S REFERENCE MANUAL PROG. NOS. 5740-XX1,5746-XX3 CUSTOMER INFORMATION CONTROL SYSTEM/VIRTUAL STORAGE (CICS/VS) SYSTEM PROGRAMMER'S REFERENCE MANUAL - PROGRAM NUMBERS 5740-XX1, 5746-XX3 CUSTOMER INFORMATION CONTROL SYSTEM/VIRTUAL STORAGE (CICS/VS) SYSTEM PROGRAMMER'S GUIDE PROGRAM NUMBERS (5740-XX1) AND (5746-XX3) CUSTOMER INFORMATION CONTROL SYSTEM/VIRTUAL STORAGE (CICS/VS) SYSTEM ADMINISTRATOR'S GUIDE PROG. NO.'S 5740-XX1, 5746-XX3 CUSTOMER INFORMATION CONTROL SYSTEM/VIRTUAL STORAGE (CICS/VS) MESSAGES AND CODES MANUAL PROG. NOS. 5740-XX1, 5746-XX3 CUSTOMER INFORMATION CONTROL SYSTEM/VIRTUAL STORAGE (CICS/VS) MESSAGES AND CODES MANUAL PROG. NOS. 5740-XX1, 5746-XX3 CUSTOMER INFORMATION CONTROL SYSTEM/VIRTUAL STORAGE (CICS/VS) MESSAGES AND CODES MANUAL PROG. NOS. 5740-XX1, 5746-XX3 CUSTOMER INFORMATION CONTROL SYSTEM/VIRTUAL STORAGE (CICS/VS) MESSAGES AND CODES MANUAL PROG. NOS. 5740-XX1, 5746-XX3 CICS/VS REFERENCE SUMMARY: MASTER TERMINAL OPERATOR
**SH 20-9002 **SH 20-9003 **SH 20-9004 **SH 20-9005 **SH 20-9006 **SH 20-9008	PROGRAM NUMBERS CICS/OS/VS 5740-XX1 AND CICS/DOS/VS 5746-XX3 CICS/VS CONVERSION PLANNING GUIDE PROG. NOS. 5740-XX1, 5746-XX3 CUSTOMER INFORMATION CONTROL SYSTEM (CICS/VS) SYSTEM/APPLICATION DESIGN GUIDE PROG. NO. CICS/OS/VS 5740-XX1, CICS/DOS/VS 5746-XX3 CUSTOMER INFORMATION CONTROL SYSTEM/VIRTUAL STORAGE (CICS/VS APPLICATION PROGRAMMEP'S REFERENCE MANUAL PROG. NOS. 5740-XX1, 5746-XX3 CUSTOMER INFORMATION CONTROL SYSTEM/VIRTUAL STORAGE (CICS/VS) SYSTEM PROGRAMMER'S REFERENCE MANUAL - PROGRAM NUMBERS 5740-XX1, 5746-XX3 CUSTOMER INFORMATION CONTROL SYSTEM/VIRTUAL STORAGE (CICS/VS) SYSTEM PROGRAMMER'S REFERENCE MANUAL - PROGRAM NUMBERS 5740-XX1, 5746-XX3 CUSTOMER INFORMATION CONTROL SYSTEM/VIRTUAL STORAGE (CICS/VS) TERMINAL OPERATOR'S GUIDE PROGRAM NUMBERS (5740-XX1) AND (5746-XX3) CUSTOMER INFORMATION CONTROL SYSTEM/VIRTUAL STORAGE (CICS/VS) SYSTEM ADMINISTRATOR'S GUIDE PROG. NO.'S 5740-XX1, 5746-XX3 CUSTOMER INFORMATION CONTROL SYSTEM/VIRTUAL STORAGE (CICS/VS) MESSAGES AND CODES MANUAL PROG. NOS. 5740-XX1, 5746-XX3 CUSTOMER INFORMATION CONTROL SYSTEM/VIRTUAL STORAGE (CICS/VS) MESSAGES AND CODES MANUAL PROG. NOS. 5740-XX1, 5746-XX3 CICS/VS REFERENCE SUMMARY: MASTER TERMINAL OPERATOR CUSTOMER INFORMATION CONTROL SYSTEM/VIRTUAL STORAGE
**SH 20-9002 **SH 20-9003 **SH 20-9004 **SH 20-9005 **SH 20-9006 **SH 20-9008 **SH 20-9008	PROGRAM NUMBERS CICS/OS/VS 5740-XX1 AND CICS/DOS/VS 5746-XX3 CICS/VS CONVERSION PLANNING GUIDE PROG. NOS. 5740-XX1, 5746-XX3 CUSTOMER INFORMATION CONTROL SYSTEM (CICS/VS) SYSTEM/APPLICATION DESIGN GUIDE PROG. NO. CICS/OS/VS 5740-XX1, CICS/DOS/VS 5746-XX3 CUSTOMER INFORMATION CONTROL SYSTEM/VIRTUAL STORAGE (CICS/VS APPLICATION PROGRAMMEP'S REFERENCE MANUAL PROG. NOS. 5740-XX1,5746-XX3 CUSTOMER INFORMATION CONTROL SYSTEM/VIRTUAL STORAGE (CICS/VS) SYSTEM PROGRAMMER'S REFERENCE MANUAL - PROGRAM NUMBERS 5740-XX1, 5746-XX3 CUSTOMER INFORMATION CONTROL SYSTEM/VIRTUAL STORAGE (CICS/VS) SYSTEM PROGRAMMER'S REFERENCE MANUAL - PROGRAM NUMBERS 5740-XX1, 5746-XX3 CUSTOMER INFORMATION CONTROL SYSTEM/VIRTUAL STORAGE (CICS/VS) TERMINAL OPERATOR'S GUIDE PROGRAM NUMBERS (5740-XX1) AND (5746-XX3) CUSTOMER INFORMATION CONTROL SYSTEM/VIRTUAL STORAGE (CICS/VS) SYSTEM ADMINISTRATOR'S GUIDE PROG. NO.'S 5740-XX1, 5746-XX3 CUSTOMER INFORMATION CONTROL SYSTEM/VIRTUAL STORAGE (CICS/VS) MESSAGES AND CODES MANUAL PROG. NOS. 5740-XX1, 5746-XX3 CISS/VS REFERENCE SUMMARY: MASTER TERMINAL OPERATOR CUSTOMER INFORMATION CONTROL SYSTEM/VIRTUAL STORAGE (CICS/VS) ADVANCED COMMUNICATION GUIDE, PROG. PRODS.
**SH 20-9002 **SH 20-9003 **SH 20-9004 **SH 20-9005 **SH 20-9006 **SH 20-9008 **SH 20-9008	PROGRAM NUMBERS CICS/OS/VS 5740-XX1 AND CICS/DOS/VS 5746-XX3 CICS/VS CONVERSION PLANNING GUIDE PROG. NOS. 5740-XX1, 5746-XX3 CUSTOMER INFORMATION CONTROL SYSTEM (CICS/VS) SYSTEM/APPLICATION DESIGN GUIDE PROG. NO. CICS/OS/VS 5740-XX1, CICS/DOS/VS 5746-XX3 CUSTOMER INFORMATION CONTROL SYSTEM/VIRTUAL STORAGE (CICS/VS APPLICATION PROGRAMMER'S REFERENCE MANUAL PROG. NOS. 5740-XX1,5746-XX3 CUSTOMER INFORMATION CONTROL SYSTEM/VIRTUAL STORAGE (CICS/VS) SYSTEM PROGRAMMER'S REFERENCE MANUAL - PROGRAM NUMBERS 5740-XX1, 5746-XX3 CUSTOMER INFORMATION CONTROL SYSTEM/VIRTUAL STORAGE (CICS/VS) TERMINAL OPERATOR'S GUIDE PROGRAM NUMBERS (5740-XX1) AND (5746-XX3) CUSTOMER INFORMATION CONTROL SYSTEM/VIRTUAL STORAGE (CICS/VS) SYSTEM ADMINISTRATOR'S GUIDE PROG. NO.'S 5740-XX1, 5746-XX3 CUSTOMER INFORMATION CONTROL SYSTEM/VIRTUAL STORAGE (CICS/VS) MESSAGES AND CODES MANUAL PROG. NOS. 5740-XX1, 5746-XX3 CUSTOMER INFORMATION CONTROL SYSTEM/VIRTUAL STORAGE (CICS/VS) MESSAGES AND CODES MANUAL PROG. NOS. 5740-XX1, 5746-XX3 CUSTOMER INFORMATION CONTROL SYSTEM/VIRTUAL STORAGE (CICS/VS) MESSAGES AND CODES MANUAL PROG. NOS. 5740-XX1, 5746-XX3 CICS/VS REFERENCE SUMMARY: MASTER TERMINAL OPERATOR CUSTOMER INFORMATION CONTROL SYSTEM/VIRTUAL STORAGE (CICS/VS) ADVANCED COMMUNICATION GUIDE, PROG. PRODS. 5740-XX1, 5746-XX3
**SH 20-9002 **SH 20-9003 **SH 20-9004 **SH 20-9005 **SH 20-9006 **SH 20-9008 **SH 20-9008	PROGRAM NUMBERS CICS/OS/VS 5740-XX1 AND CICS/DOS/VS 5746-XX3 CICS/VS CONVERSION PLANNING GUIDE PROG. NOS. 5740-XX1, 5746-XX3 CUSTOMER INFORMATION CONTROL SYSTEM (CICS/VS) SYSTEM/APPLICATION DESIGN GUIDE PROG. NO. CICS/OS/VS 5740-XX1, CICS/DOS/VS 5746-XX3 CUSTOMER INFORMATION CONTROL SYSTEM/VIRTUAL STORAGE (CICS/VS APPLICATION PROGRAMMER'S REFERENCE MANUAL PROG. NOS. 5740-XX1,5746-XX3 CUSTOMER INFORMATION CONTROL SYSTEM/VIRTUAL STORAGE (CICS/VS) SYSTEM PROGRAMMER'S REFERENCE MANUAL - PROGRAM NUMBERS 5740-XX1, 5746-XX3 CUSTOMER INFORMATION CONTROL SYSTEM/VIRTUAL STORAGE (CICS/VS) TERMINAL OPERATOR'S GUIDE PROGRAM NUMBERS (5740-XX1) AND (5746-XX3) CUSTOMER INFORMATION CONTROL SYSTEM/VIRTUAL STORAGE (CICS/VS) SYSTEM ADMINISTRATOR'S GUIDE PROG. NO.'S 5740-XX1, 5746-XX3 CUSTOMER INFORMATION CONTROL SYSTEM/VIRTUAL STORAGE (CICS/VS) MESSAGES AND CODES MANUAL PROG. NOS. 5740-XX1, 5746-XX3 CUSTOMER INFORMATION CONTROL SYSTEM/VIRTUAL STORAGE (CICS/VS) MESSAGES AND CODES MANUAL PROG. NOS. 5740-XX1, 5746-XX3 CUSTOMER INFORMATION CONTROL SYSTEM/VIRTUAL STORAGE (CICS/VS) MESSAGES AND CODES MANUAL PROG. NOS. 5740-XX1, 5746-XX3 CICS/VS REFERENCE SUMMARY: MASTER TERMINAL OPERATOR CUSTOMER INFORMATION CONTROL SYSTEM/VIRTUAL STORAGE (CICS/VS) ADVANCED COMMUNICATION GUIDE, PROG. PRODS. 5740-XX1, 5746-XX3
**SH 20-9002 **SH 20-9003 **SH 20-9004 **SH 20-9005 **SH 20-9006 **SH 20-9008 **SH 20-9008 **SH 20-9008	PROGRAM NUMBERS CICS/OS/VS 5740-XX1 AND CICS/DOS/VS 5746-XX3 CICS/VS CONVERSION PLANNING GUIDE PROG. NOS. 5740-XX1, 5746-XX3 CUSTOMER INFORMATION CONTROL SYSTEM (CICS/VS) SYSTEM/APPLICATION DESIGN GUIDE PROG. NO. CICS/OS/VS 5740-XX1, CICS/DOS/VS 5746-XX3 CUSTOMER INFORMATION CONTROL SYSTEM/VIRTUAL STORAGE (CICS/VS APPLICATION PROGRAMMER'S REFERENCE MANUAL PROG. NOS. 5740-XX1,5746-XX3 CUSTOMER INFORMATION CONTROL SYSTEM/VIRTUAL STORAGE (CICS/VS) SYSTEM PROGRAMMER'S REFERENCE MANUAL - PROGRAM NUMBERS 5740-XX1, 5746-XX3 CUSTOMER INFORMATION CONTROL SYSTEM/VIRTUAL STORAGE (CICS/VS) TERMINAL OPERAFOR'S GUIDE PROGRAM NUMBERS (5740-XX1) AND (5746-XX3) CUSTOMER INFORMATION CONTROL SYSTEM/VIRTUAL STORAGE (CICS/VS) SYSTEM ADMINISTRATOR'S GUIDE PROG. NO.'S 5740-XX1, 5746-XX3 CUSTOMER INFORMATION CONTROL SYSTEM/VIRTUAL STORAGE (CICS/VS) MESSAGES AND CODES MANUAL PROG. NOS. 5740-XX1, 5746-XX3 CUSTOMER INFORMATION CONTROL SYSTEM/VIRTUAL STORAGE (CICS/VS) MESSAGES AND CODES MANUAL PROG. NOS. 5740-XX1, 5746-XX3 CUSTOMER INFORMATION CONTROL SYSTEM/VIRTUAL STORAGE (CICS/VS) MESSAGES AND CODES MANUAL PROG. NOS. 5740-XX1, 5746-XX3 CUSTOMER INFORMATION CONTROL SYSTEM/VIRTUAL STORAGE (CICS/VS) MESSAGES AND CODES MANUAL PROG. NOS. 5740-XX1, 5746-XX3 CUSTOMER INFORMATION CONTROL SYSTEM/VIRTUAL STORAGE (CICS/VS) ADVANCED COMMUNICATION GUIDE, PROG. PRODS. 5740-XX1, 5746-XX3 CUSTOMER INFORMATION CONTROL SYSTEM/VIRTUAL STORAGE (CICS/VS) ADVANCED COMMUNICATION GUIDE, PROG. PRODS. 5740-XX1, 5746-XX3
**SH 20-9002 **SH 20-9003 **SH 20-9004 **SH 20-9005 **SH 20-9006 **SH 20-9008 **SH 20-9008 **SH 20-9008	PROGRAM NUMBERS CICS/OS/VS 5740-XX1 AND CICS/DOS/VS 5746-XX3 CICS/VS CONVERSION PLANNING GUIDE PROG. NOS. 5740-XX1, 5746-XX3 CUSTOMER INFORMATION CONTROL SYSTEM (CICS/VS) SYSTEM/APPLICATION DESIGN GUIDE PROG. NO. CICS/OS/VS 5740-XX1, CICS/DOS/VS 5746-XX3 CUSTOMER INFORMATION CONTROL SYSTEM/VIRTUAL STORAGE (CICS/VS APPLICATION PROGRAMMEP'S REFERENCE MANUAL PROG. NOS. 5740-XX1,5746-XX3 CUSTOMER INFORMATION CONTROL SYSTEM/VIRTUAL STORAGE (CICS/VS) SYSTEM PROGRAMMER'S REFERENCE MANUAL - PROGRAM NUMBERS 5740-XX1, 5746-XX3 CUSTOMER INFORMATION CONTROL SYSTEM/VIRTUAL STORAGE (CICS/VS) TERMINAL OPERATOR'S GUIDE PROGRAM NUMBERS (5740-XX1) AND (5746-XX3) CUSTOMER INFORMATION CONTROL SYSTEM/VIRTUAL STORAGE (CICS/VS) SYSTEM ADMINISTRATOR'S GUIDE PROG. NO.'S 5740-XX1, 5746-XX3 CUSTOMER INFORMATION CONTROL SYSTEM/VIRTUAL STORAGE (CICS/VS) MESSAGES AND CODES MANUAL PROG. NOS. 5740-XX1, 5746-XX3 CUSTOMER INFORMATION CONTROL SYSTEM/VIRTUAL STORAGE (CICS/VS) MESSAGES AND CODES MANUAL PROG. NOS. 5740-XX1, 5746-XX3 CICS/VS REFERENCE SUMMARY: MASTER TERMINAL OPERATOR CUSTOMER INFORMATION CONTROL SYSTEM/VIRTUAL STORAGE (CICS/VS) ADVANCED COMMUNICATION GUIDE, PROG. PRODS. 5740-XX1, 5746-XX3 CICS/VS ADVANCED COMMUNICATION GUIDE, PROG. PRODS. 5740-XX1, 5746-XX3 CUSTOMER INFORMATION CONTROL SYSTEM/VIRTUAL STORAGE (CICS/VS) ADVANCED COMMUNICATION SUIDE, PROG. PRODS. 5740-XX1, 5746-XX3 CUSTOMER INFORMATION CONTROL SYSTEM/VIRTUAL STORAGE (CICS/VS) ADVANCED COMMUNICATION GUIDE, PROG. PRODS. 5740-XX1, 5746-XX3 CUSTOMER INFORMATION CONTROL SYSTEM/VIRTUAL STORAGE (CICS/VS) ADVANCED COMMUNICATION SUIDE, PROG. PRODS. 5740-XX1, 5746-XX3 CUSTOMER INFORMATION CONTROL SYSTEM/DOS/VS VERSION 1, MODIFICATION LEVEL 0, SPECIFICATIONS
**SH 20-9002 **SH 20-9003 **SH 20-9004 **SH 20-9005 **SH 20-9006 **SH 20-9008 **SH 20-9008 **SH 20-9049 **GH 20-4359	PROGRAM NUMBERS CICS/OS/VS 5740-XX1 AND CICS/DOS/VS 5746-XX3 CICS/VS CONVERSION PLANNING GUIDE PROG. NOS. 5740-XX1, 5746-XX3 CUSTOMER INFORMATION CONTROL SYSTEM (CICS/VS) SYSTEM/APPLICATION DESIGN GUIDE PROG. NO. CICS/OS/VS 5740-XX1, CICS/DOS/VS 5746-XX3 CUSTOMER INFORMATION CONTROL SYSTEM/VIRTUAL STORAGE (CICS/VS APPLICATION PROGRAMMEP'S REFERENCE MANUAL PROG. NOS. 5740-XX1, 5746-XX3 CUSTOMER INFORMATION CONTROL SYSTEM/VIRTUAL STORAGE (CICS/VS) SYSTEM PROGRAMMER'S REFERENCE MANUAL - PROGRAM NUMBERS 5740-XX1, 5746-XX3 CUSTOMER INFORMATION CONTROL SYSTEM/VIRTUAL STORAGE (CICS/VS) TERMINAL OPERATOR'S GUIDE PROGRAM NUMBERS (5740-XX1) AND (5746-XX3) CUSTOMER INFORMATION CONTROL SYSTEM/VIRTUAL STORAGE (CICS/VS) SYSTEM ADMINISTRATOR'S GUIDE PROG. NO.'S 5740-XX1, 5746-XX3 CUSTOMER INFORMATION CONTROL SYSTEM/VIRTUAL STORAGE (CICS/VS) MESSAGES AND CODES MANUAL PROG. NOS. 5740-XX1, 5746-XX3 CUSTOMER INFORMATION CONTROL SYSTEM/VIRTUAL STORAGE (CICS/VS) MESSAGES AND CODES MANUAL PROG. NOS. 5740-XX1, 5746-XX3 CUSTOMER INFORMATION CONTROL SYSTEM/VIRTUAL STORAGE (CICS/VS) MESSAGES CAND CODES MANUAL PROG. NOS. 5740-XX1, 5746-XX3 CUSTOMER INFORMATION CONTROL SYSTEM/VIRTUAL STORAGE (CICS/VS) ADVANCED COMMUNICATION GUIDE, PROG. PRODS. 5740-XX1, 5746-XX3 CUSTOMER INFORMATION CONTROL SYSTEM/VIRTUAL STORAGE (CICS/VS) ADVANCED COMMUNICATION GUIDE, PROG. PRODS. 5740-XX1, 5746-XX3 CUSTOMER INFORMATION CONTROL SYSTEM/DOS/VS VERSION 1, MODIFICATION LEVEL 0, SPECIFICATIONS PROGRAM PRODUCT 5746-XX3
**SH 20-9002 **SH 20-9003 **SH 20-9004 **SH 20-9005 **SH 20-9006 **SH 20-9008 **SH 20-9008 **SH 20-9008	PROGRAM NUMBERS CICS/OS/VS 5740-XX1 AND CICS/DOS/VS 5746-XX3 CICS/VS CONVERSION PLANNING GUIDE PROG. NOS. 5740-XX1, 5746-XX3 CUSTOMER INFORMATION CONTROL SYSTEM (CICS/VS) SYSTEM/APPLICATION DESIGN GUIDE PROG. NO. CICS/OS/VS 5740-XX1, CICS/DOS/VS 5746-XX3 CUSTOMER INFORMATION CONTROL SYSTEM/VIRTUAL STORAGE (CICS/VS APPLICATION PROGRAMMEP'S REFERENCE MANUAL PROG. NOS. 5740-XX1, 5746-XX3 CUSTOMER INFORMATION CONTROL SYSTEM/VIRTUAL STORAGE (CICS/VS) SYSTEM PROGRAMMER'S REFERENCE MANUAL - PROGRAM NUMBERS 5740-XX1, 5746-XX3 CUSTOMER INFORMATION CONTROL SYSTEM/VIRTUAL STORAGE (CICS/VS) TERMINAL OPERATOR'S GUIDE PROGRAM NUMBERS (5740-XX1) AND (5746-XX3) CUSTOMER INFORMATION CONTROL SYSTEM/VIRTUAL STORAGE (CICS/VS) SYSTEM ADMINISTRATOR'S GUIDE PROGRAM NUMBERS (5740-XX1) AND (5746-XX3) CUSTOMER INFORMATION CONTROL SYSTEM/VIRTUAL STORAGE (CICS/VS) MESSAGES AND CODES MANUAL PROG. NOS. 5740-XX1, 5746-XX3 CUSTOMER INFORMATION CONTROL SYSTEM/VIRTUAL STORAGE (CICS/VS) MESSAGES AND CODES MANUAL PROG. NOS. 5740-XX1, 5746-XX3 CUSTOMER INFORMATION CONTROL SYSTEM/VIRTUAL STORAGE (CICS/VS) MESSAGES AND CODES MANUAL PROG. NOS. 5740-XX1, 5746-XX3 CUSTOMER INFORMATION CONTROL SYSTEM/VIRTUAL STORAGE (CICS/VS) ADVANCED COMMUNICATION GUIDE, PROG. PRODS. 5740-XX1, 5746-XX3 CUSTOMER INFORMATION CONTROL SYSTEM/VIRTUAL STORAGE (CICS/VS) ADVANCED COMMUNICATION GUIDE, PROG. PRODS. 5740-XX1, 5746-XX3 CUSTOMER INFORMATION CONTROL SYSTEM/VIRTUAL STORAGE (CICS/VS) ADVANCED COMMUNICATION GUIDE, PROG. PRODS. 5740-XX1, 5746-XX3 CUSTOMER INFORMATION CONTROL SYSTEM/DOS/VS VERSION 1, MODIFICATION LEVEL 0, SPECIFICATIONS PROGRAM PRODUCT 5746-XX3 CUSTOMER INFORMATION CONTROL SYSTEM/DOS/VS
**SH 20-9002 **SH 20-9003 **SH 20-9004 **SH 20-9005 **SH 20-9006 **SH 20-9008 **SH 20-9008 **SH 20-9049 **GH 20-4359	PROGRAM NUMBERS CICS/OS/VS 5740-XX1 AND CICS/DOS/VS 5746-XX3 CICS/VS CONVERSION PLANNING GUIDE PROG. NOS. 5740-XX1, 5746-XX3 CUSTOMER INFORMATION CONTROL SYSTEM (CICS/VS) SYSTEM/APPLICATION DESIGN GUIDE PROG. NO. CICS/OS/VS 5740-XX1, CICS/DOS/VS 5746-XX3 CUSTOMER INFORMATION CONTROL SYSTEM/VIRTUAL STORAGE (CICS/VS APPLICATION PROGRAMMER'S REFERENCE MANUAL PROG. NOS. 5740-XX1, 5746-XX3 CUSTOMER INFORMATION CONTROL SYSTEM/VIRTUAL STORAGE (CICS/VS) SYSTEM PROGRAMMER'S REFERENCE MANUAL - PROGRAM NUMBERS 5740-XX1, 5746-XX3 CUSTOMER INFORMATION CONTROL SYSTEM/VIRTUAL STORAGE (CICS/VS) TERMINAL OPERATOR'S GUIDE PROGRAM NUMBERS (5740-XX1) AND (5746-XX3) CUSTOMER INFORMATION CONTROL SYSTEM/VIRTUAL STORAGE (CICS/VS) TERMINAL OPERATOR'S GUIDE PROG. NO.'S 5740-XX1, 5746-XX3 CUSTOMER INFORMATION CONTROL SYSTEM/VIRTUAL STORAGE (CICS/VS) SYSTEM ADMINISTRATOR'S GUIDE PROG. NO.'S 5740-XX1, 5746-XX3 CUSTOMER INFORMATION CONTROL SYSTEM/VIRTUAL STORAGE (CICS/VS) MESSAGES AND CODES MANUAL PROG. NOS. 5740-XX1, 5746-XX3 CICS/VS REFERENCE SUMMARY: MASTER TERMINAL OPERATOR CUSTOMER INFORMATION CONTROL SYSTEM/VIRTUAL STORAGE (CICS/VS) ADVANCED COMMUNICATION GUIDE, PROG. PRODS. 5740-XX1, 5746-XX3 CUSTOMER INFORMATION CONTROL SYSTEM/VIRTUAL STORAGE (CICS/VS) ADVANCED COMMUNICATION GUIDE, PROG. PRODS. 5740-XX1, 5746-XX3 CUSTOMER INFORMATION CONTROL SYSTEM/VIRTUAL STORAGE (CICS/VS) ADVANCED COMMUNICATION GUIDE, PROG. PRODS. 5740-XX1, 5746-XX3 CUSTOMER INFORMATION CONTROL SYSTEM/VIRTUAL STORAGE (CICS/VS) ADVANCED COMMUNICATION GUIDE, PROG. PRODS. 5740-XX1, 5746-XX3 CUSTOMER INFORMATION CONTROL SYSTEM/VIRTUAL STORAGE (CICS/VS) ADVANCED COMMUNICATION SUBJECTIONS PROGRAM PRODUCT 5746-XX3 CUSTOMER INFORMATION CONTROL SYSTEM/VIRTUAL STORAGE (CICS/VS) OPERATIONS GUIDE (DOS) PROG. NO. CICS/DOS/VS
**SH 20-9002 **SH 20-9003 **SH 20-9004 **SH 20-9005 **SH 20-9006 **SH 20-9008 **SH 20-9008 **SH 20-9049 **GH 20-4359	PROGRAM NUMBERS CICS/OS/VS 5740-XX1 AND CICS/DOS/VS 5746-XX3 CICS/VS CONVERSION PLANNING GUIDE PROG. NOS. 5740-XX1, 5746-XX3 CUSTOMER INFORMATION CONTROL SYSTEM (CICS/VS) SYSTEM/APPLICATION DESIGN GUIDE PROG. NO. CICS/OS/VS 5740-XX1, CICS/DOS/VS 5746-XX3 CUSTOMER INFORMATION CONTROL SYSTEM/VIRTUAL STORAGE (CICS/VS APPLICATION PROGRAMMEP'S REFERENCE MANUAL PROG. NOS. 5740-XX1, 5746-XX3 CUSTOMER INFORMATION CONTROL SYSTEM/VIRTUAL STORAGE (CICS/VS) SYSTEM PROGRAMMER'S REFERENCE MANUAL - PROGRAM NUMBERS 5740-XX1, 5746-XX3 CUSTOMER INFORMATION CONTROL SYSTEM/VIRTUAL STORAGE (CICS/VS) TERMINAL OPERATOR'S GUIDE PROGRAM NUMBERS (5740-XX1) AND (5746-XX3) CUSTOMER INFORMATION CONTROL SYSTEM/VIRTUAL STORAGE (CICS/VS) SYSTEM ADMINISTRATOR'S GUIDE PROGRAM NUMBERS (5740-XX1) AND (5746-XX3) CUSTOMER INFORMATION CONTROL SYSTEM/VIRTUAL STORAGE (CICS/VS) MESSAGES AND CODES MANUAL PROG. NOS. 5740-XX1, 5746-XX3 CUSTOMER INFORMATION CONTROL SYSTEM/VIRTUAL STORAGE (CICS/VS) MESSAGES AND CODES MANUAL PROG. NOS. 5740-XX1, 5746-XX3 CUSTOMER INFORMATION CONTROL SYSTEM/VIRTUAL STORAGE (CICS/VS) MESSAGES AND CODES MANUAL PROG. NOS. 5740-XX1, 5746-XX3 CUSTOMER INFORMATION CONTROL SYSTEM/VIRTUAL STORAGE (CICS/VS) ADVANCED COMMUNICATION GUIDE, PROG. PRODS. 5740-XX1, 5746-XX3 CUSTOMER INFORMATION CONTROL SYSTEM/VIRTUAL STORAGE (CICS/VS) ADVANCED COMMUNICATION GUIDE, PROG. PRODS. 5740-XX1, 5746-XX3 CUSTOMER INFORMATION CONTROL SYSTEM/VIRTUAL STORAGE (CICS/VS) ADVANCED COMMUNICATION GUIDE, PROG. PRODS. 5740-XX1, 5746-XX3 CUSTOMER INFORMATION CONTROL SYSTEM/DOS/VS VERSION 1, MODIFICATION LEVEL 0, SPECIFICATIONS PROGRAM PRODUCT 5746-XX3 CUSTOMER INFORMATION CONTROL SYSTEM/DOS/VS

**SH20-9051	CUSTOMER INFORMATION CONTROL SYSTEM/VIRTUAL STORAGE
**LY B0-8009	(CICS/VS) INSTALLATION GUIDE (DOS) - PROG. PROD. 5746-XX3 CUSTOMER INFORMATION CONTROL SYSTEM/VIRTUAL STORAGE
**LY20-8007	(CICS/VS) LISTINGS (DOS) PROG. PROD. 5746-XX3 CUSTOMER INFORMATION CONTROL SYSTEM/VIRTUAL STORAGE
**SH20-1359	(CICS DOS/VS) PROGRAM LOGIC MANUAL - PROG. NO. 5746-XX3 S/370 CICS/COBOL CALL INTERFACE NATIONAL BANK OF DETROIT
**G320-80 89	5796-AEG DESCRIPTION/OPERATIONS CICS/COBOL CALL INTERFACE FOR CICS/OSS CICS/DOSS & CICS/DOSE: NATIONAL BANK OF DETROIT, IUP 5796-AEG NOTICE
**GB21-1035	CICS/3270 SIMULATOR (5798-AXC), CICS DYNAMIC MAP (5798-AXR), AND CICS PERFORMANCE ANALYZER (5798-AZN): 3 FDP'S NOFICE
**SB21-1075	CICS DYNAMIC MAP - FDP 5798-AXR DESCRIPTION /OPERATIONS
**SB21-1181	CICS PERFORMANCE ANALYZER - FDP 5798-AZN DESCRIPTION/OPERATIONS
**SB21-1036	CICS/3270 SIMULATOR - FDP 5798-AXC DESCRIPTION/OPERATIONS
**GB21-1492	CICS/ENTRY SYSTEM STATISTICS - FDP 5798-CBZ, NOTICE
**SB21-1493	CICS/ENTRY SYSTEM STATISTICS FDP 5798-CBZ DESCRIPTION/OPERATIONS
**GH20-1597	EXTENDED TELECOMMUNICATIONS MODULES FOR CICS/DOS/VS: GENERAL INFORMATION MANUAL, PROG. PROD. 5746-XXB
**GH20-4285	EXTENDED TELECOMMUNICATION MODULES FEATURES OF CICS/DOS/VS - PROG. NO. 5746-XXB, DESIGN OBJECTIVES
**GH 20 - 1514	FASTER TO CICS/VS MIGRATION TECHNIQUES GUIDE
**SH20-1296	FASTER LANGUAGE FACILITY PROGRAM REFERENCE MANUAL AND OPERATIONS GUIDE PROG. NOS. 5740-XX1 (CICS/OS/VS), 5746-XX3
**GH 20-1502	(CICS/DOS/VS) FASTER LANGUAGE FACILITY FOR THE CUSTOMER INFORMATION
0	CONTROL SYSTEM (CICS/VS) GENERAL INFORMATION MANUAL,
**GH20-4256	PROG. PROD. 5740-XX1 & 5746-XX3 FASTER LANGUAGE FACILITY FOR CICS/DOS/VS 5746-XX3) AND FOR
**Gn20=4250	CICS/OS/VS (5740-XX1): PROG. PROD. DESIGN OBJECTIVES
**GH 20 - 4373	FASTER LANGUAGE FACILITY SPECIFICATIONS: FOR CICS/DOS/VS PROG. NO. 5746-XX3; FOR CICS/OS/VS PROG. NO. 5740-XX1
**LYB0-2046	FASTER LANGUAGE FACILITY VERSION 1.0 (FLF/CICS/VS): LISTINGS PROG. NOS. 5740-XX1 (OS), 5746-XX3 (DOS)
**LY 20-2045	FASTER LANGUAGE FACILITY FOR THE CUSTOMER INFORMATION CONTROL SYSTEM (CICS/VS), LOGIC PROG. NOS. 5746-XX3 (CICS/DOS/VS), 5740-XX1 (CICS/OS/VS); FEATURES 6019, 6020,6021,6022,6023,6024
**GB21-1441	CICS/M.T.C.S. 3270 SCREEN FORMAT UTILITY - FDP 5798-CBH, NOTICE
**SB21-1442	CICS/M.T.C.S. 3270 SCREEN FORMAT UTILITY - FDP 5798-CBH, DESCRIPTION/OPERATIONS
**LB21-1443	CICS/M.T.C.S. 3270 SCREEN FORMAT UTILITY - FDP 5798-CBH, SYSTEMS GUIDE
**GB 21-1504	CICS NETWORK ACTIVITY SIMULATOR - FDP 5798-CCH, NOTICE
**SB21-1505	CICS NETWORK ACTIVITY SIMULATOR - FDP 5798-CCH, DESCRIPTION/ OPERATIONS
**5H20-1358	S/370 CICS ON LINE TEST/DEBUG CON EDISON - IUP 5796-AEF DESCRIPTION/OPERATIONS
**G320-8088	CICS ON-LINE TEST/DEBUG FOR CICS/OSS, CICS/DOSS & CICS/DOSE: CON EDISON, IUP 5796-AEP NOTICE
**GB21-1507	CICS PLOT-FDP 5798-CCG, NOTICE
**SB21-1508	CICS PLOT - FDP 5798-CCG, DESCRIPTION/OPERATIONS
**GB21-1373	CICS SOURCE PROGRAM MAINTENANCE ON-LINE - FDP 5798-BDT, NOTICE
**SB21-1374	CICS SOURCE PROGRAM MAINTENANCE ON-LINE FDP 5798-BDT DESCRIPTION/OPERATIONS
**GB21-1498	CICS/VOLUME TEST FACILITY - FDP 5798-CDJ, NOTICE
**SB21-1499	CICS/VOLUME TEST FACILITY - FDP 5798-CDJ DESCRIPTION/ OPERATIONS
DL/I and VANDL-1	

**SH12-5411	DL/1 DOS/VS APPLICATION PROGRAMMING REFERENCE MANUAL PROGRAM PRODUCT 5746-XX1
**SH12-5412	DL/1 DOS/VS UTILITIES AND GUIDE FOR THE SYSTEM PROGRAMMER PROGRAM PRODUCT 5746-XX1
**SH12-5413	DL/I DOS/VS SYSTEM/APPLICATION DESIGN GUIDE PROG. NO. 5746-XX1
**SH12-5414	DL/I DOS/VS OPERATOR'S REFERENCE MANUAL & MESSAGES AND CODES, PROG. PROD. 5746-XX1
**GH 20 - 1 2 4 6	DATA LANGUAGE/I DISK OPERATING SYSTEM/VIRTUAL STORAGE (DL/I DOS/VS) GENERAL INFORMATION MANUAL - PROGRAM NUMBER 5746-XX1

**GH 20-4350 **SH20-9046	DL/I DOS/VS, PROG. PROD. 5746-XX1 SPECIFICATIONS, VERSION 1 MOD 1 IBM SYSTEM/370 LOW-LEVEL CODE/CONTINUITY CHECK IN DATA LANGUAGE/I DOS/VS PROGRAM REPERENCE AND OPERATIONS MANUAL PROGRAM NUMBER 5746-XX1
**LYB0-0839	DATA LANGUAGE/I DOS/VS LISTING - PROG. NO. 5746-XX1
**LY 12-50 16	DATA LANGUAGE/1 DISK OPERATING SYSTEM/VIRTUAL STORAGE (DL/1 DOS/VS) LOGIC, PROG. PROD. 5746-XX1
**GH12-5115	DATA LANGUAGE/I-ENTRY DOS/VS (DL/I-ENTRY DOS/VS) GENERAL INFORMATION MANUAL, PROG. PROD. 5746-XX7
**SH12-5415	DATA LANGUAGE/I-ENTRY DOS/VS (DL/I-ENTRY DOS/VS) APPLICATION PROGRAMMING REFERENCE MANUAL PROG. PROD. 5746-XX7
**GH 20-4270	IBM SYSTEM/370 DATA LANGUAGE/I ENTRY DOS/VS (DL/I ENTRY DOS/VS), PROG. PROD. 5746-XX7 DESIGN OBJECTIVES
**GH20-4380	IBM SYSTEM/370 DATA LANGUAGE/I ENTRY DOS/VS (DL/I-ENTRY DOS/VS), SPECIFICATIONS - PROG. PROD. 5746-XX7
**SH20-1542	DOSMAP - DL/I DATA BASE MAPPING PROGRAMS 5796-PCW, DESCRIPTION/OPERATIONS DOSMAP - DL/I DATA BASE MAPPING PROGRAMS SYSTEMS GUIDE PROG. NO. 5796-PCW
**LY20-2053 **5C09-0007	VANDL-1 PRPQ DESCRIPTION AND OPERATION MANUAL (VANCOUVER DATA LANGUAGE ONE) - PROGRAM NUMBER 5799-AEY
**GH20-4320 **LY09-0012	VANCOUVER DATA LANGUAGE-ONE (VANDL-1) SPECIFICATIONS - PROG. NO. 5799-AEY VANDL-1 LOGIC MANUAL - PROG. NO. 5799-AEY
**GB21-1510 **SB21-1511	VANDL-1 - DL-I DATABASE UTILITY - FDP 5798-CDH, NOTICE VANDL-1 - DL/I DATABASE UTILITY - FDP 5798-CDH, DESCRIPTION/OPERATIONS
**LB21-1512	VANDL-1 - DL/I DATA BASE UTILITY, FDP 5798-CDH SYSTEMS GUIDE
DMS II	
**GH 20 - 1 25 1	DISPLAY MANAGEMENT SYSTEM II (DMS II) GENERAL INFORMATION MANUAL - PROGRAM PRODUCTS 5734-XC4 AND 5736-XC4
**SH20-1456	DISPLAY MANAGEMENT SYSTEM II (DMS II) OS/VS OPERATIONS GUIDE PROGRAM NUMBER 5734-XC4
**SH20-1457	DISPLAY MANAGEMENT SYSTEM II (DMS II) OS/VS PROGRAM REFERENCE MANUAL - PROGRAM NUMBER 5734-XC4
**GH 20-4344	DISPLAY MANAGEMENT SYSTEM II (DMS II OS/VS) SPECIFICATIONS PROGRAM PRODUCT 5734-XC4 DISPLAY MANAGEMENT SYSTEM II (DMS II) OS (US LOCIC MANUAL
**LY20-0870 **SH 20-1572	DISPLAY MANAGEMENT SYSTEM II (DMS II) OS/VS LOGIC MANUAL PROGRAM NUMBER 5734-XC4 DISPLAY MANAGEMENT SYSTEM II DOS/VS (DMS II)
**SH 20-1573	OPERATIONS GUIDE, PROG. NO. 5736-XC4 DISPLAY MANAGEMENT SYSTEM II DOS/VS (DMS II)
**GH 20 - 4 3 6 6	PROGRAM REFERENCE MANUAL, PROG. PROD. 5736-XC4 DISPLAY MANAGEMENT SYSTEM II (DMS II DOS/VS)
**LY 20-2043	PROGRAM PRODUCT 5736-XC4 SPECIFICATIONS DISPLAY MANAGEMENT SYSTEM II DOS/VS (DMS II) LOGIC
	MANUAL, PROG. PROD. 5736-XC4
GISZ2, GISZYS	
**GH 20- 0892	IBM GENERALIZED INFORMATION SYSTEM VERSION 2 (GIS/2) APPLICATION DESCRIPTION, PROG. NO. 5734-XX1
**SH20-1030	IBM GENERALIZED INFORMATION SYSTEM VERSION 2 (GIS/2) PROGRAM DESCRIPTION MANUAL, VOLUME 1: SYSTEM OVERVIEW AND CONTROL, PROG. PROD. 5734-XX1
**SH 20-1032	IBM GENERALIZED INFORMATION SYSTEM, VERSION 2 (GIS/2) OPERATIONS MANUAL - PROGRAM NUMBER 5734-XX1
**SH20-1033	GENERALIZED INFORMATION SYSTEM VERSION 2 (GIS/2) VOLUME 3, PROCEDURAL LANGUAGE - PROGRAM DESCRIPTION MANUAL PROGRAM NUMBER 5734-XX1
**SH20-1040	GENERALIZED INFORMATION SYSTEM VERSION 2 (GIS/2) VOLUME 2: DATA DESCRIPTION LANGUAGE - PROGRAM DESCRIPTION MANUAL PROGRAM NUMBER 5734-XX1
**SH20-1177	PLANNING GUIDE FOR THE PL/1 QUERY SUPPORT FEATURE OF GENERALIZED INFORMATION SYSTEM VERSION 2 (GIS/2), PROG. NO. 5734-XX1
**GH 20 - 4 1 2 4	GENERALIZED INFORMATION SYSTEM, VERSION 2 (GIS/2) SPECIFICATIONS SHEET PROGRAM NUMBER 5734-XX1
**GH 20-4170	GENERALIZED INFORMATION SYSTEM, VERSION 2 (GIS/2) DESIGN OBJECTIVES - PROGRAM NUMBER 5734-XX1
**GH20-9033	GENERALIZED INFORMATION SYSTEM, VERSION 2 (GIS/2) EXECUTIVE QUERY REFERENCE (BASIC INTRODUCTION), PROG. NO. 5734-XX1
**LYB0-0864	GENERALIZED INFORMATION SYSTEM VERSION 2 (GIS/2) BASIC RETRIEVAL SYSTEM MICROFICHE - PROGRAM NUMBER 5734-XX1
**LY B0-0 865	GENERALIZED INFORMATION SYSTEM VERSION 2 (GIS/2) ARITHMETIC STATEMENT FEATURE MICROFICHE - PROGRAM NUMBER 5734-XX1
**LY B0 -0 866 **LY B0 -0 867	GÉNERALIZED INFORMATION SYSTEM VERSION 2 (GIS/2) TELEPROCESSING SUPPORT FEATURE MICROFICHE - PROG. NO. 5734-XX1 GENERALIZED INFORMATION SYSTEM VERSION 2 (GIS/2) CONTROL
• • 11 10 -0 00 1	STATEMENT FEATURE NICROFICHE - PROGRAM NUMBER 5734-XX1

**LY B0-0868	GENERALIZED INFORMATION SYSTEM VERSION 2 (GIS/2) PROCESSING STATEMENT FEATURE MICROFICHE - PROGRAM NUMBER 5734-XX1
**LYB0-0869	GENERALIZED INFORMATION SYSTEM VERSION 2 (GIS/2) FORMAL REPORT FEATURE MICROFICHE - PROGRAM NUMBER 5734-XX1
**LYB0-0870	GENERALIZED INFORMATION SYSTEM VERSION 2 (GIS/2) HIERARCHICAL FILE SUPPORT FEATURE MICROFICHE - PROGRAM
**LY B0-0871	NUMBER 5734-XX1 GENERALIZED INFORMATION SYSTEM VERSION 2 (GIS/2) UPDATE AND CREATE FEATURE MICROFICHE - PROGRAM NUMBER 5734-XX1
**LY B0-0872	GENERALIZED INFORMATION SYSTEM VERSION 2 (GIS/2) UTILITY
**LYB0-0873	FEATURE MICROFICHE - PROGRAM NUMBER 5734-XX1 GENERALIZED INFORMATION SYSTEM VERSION 2 (GIS/2) EDIT AND
**LYB0-0874	ENCODE FEATURE MICROFICHE - PROGRAM NUMBER 5734-XX1 GENERALIZED INFORMATION SYSTEM VERSION 2 (GIS/2) FILE MODIPY
**LY B0-0875	FEATURE MICROFICHE - PROGRAM NUMBER 5734-XX1 GENERALIZED INFORMATION SYSTEM VERSION 2 (GIS/2) DATA LANGUAGE/1 QUERY SUPPORT FEATURE MICROFICHE - PROGRAM
**LYBO-0876	NUMBER 5734-XX1 GENERALIZED INFORMATION SYSTEM VERSION 2 (GIS/2) EXTENDED MULTI-FILE SUPPORT FEATURE MICROFICHE - PROGRAM NUMBER 5734-XX1
**LY 20 -0.696	GENERALIZED INFORMATION SYSTEM VERSION 2 (GIS/2) SYSTEM MANUAL VOLUME 1 - PROGRAM NUMBER 5734-XX1 FEATURE NUMBER 8115
**LY20-0697	GENERALIZED INFORMATION SYSTEM VERSION 2 (GIS/2) SYSTEM MANUAL VOLUME 2 - PROGRAM NUMBER 5734-XX1 FEATURE NUMBER 8116
**LY20-0698	GENERALIZED INFORMATION SYSTEM VERSION 2 (GIS/2) SYSTEM MANUAL VOLUME 3 - PROGRAM NUMBER 5734-XX1 FEATURE NUMBER 8117
**LY20-0699	IBM GENERALIZED INFORMATION SYSTEM VERSION 2 (GIS/2) SYSTEM MANUAL SUPPLEMENT FOR THE ARITHMETIC STATEMENT FEATURE PROGRAM NUMBER 5734-XX1 FEATURE NUMBER 8125
**LY 20-0 700	IBM GENERALIZED INFORMATION SYSTEM VERSION 2(GIS/2) SYSTEM MANUAL SUPPLEMENT FOR THE TELEPROCESSING SUPPORT FEATURE PROGRAM NUMBER 5734-XX1 FEATURE NUMBER 8123
**LY 20-0 70 1	IBM GENERALIZED INFORMATION SYSTEM VERSION 2 (GIS/2) SYSTEM MANUAL SUPPLEMENT FOR THE CONTROL STATEMENT FEATURE PROGRAM NUMBER 5734-XX1 FEATURE NUMBER 8124
**LY20-0702	IBM. GENERALIZED INFORMATION SYSTEM VERSION 2 (GIS/2) SYSTEM MANUAL SUPPLEMENT FOR THE PROCESSING STATEMENT FEATURE PROGRAM NUMBER 5734-XX1 FEATURE NUMBER 8126
**L¥20-0703	IBM GENERALIZED INFORMATION SYSTEM VERSION 2 (GIS/2) SYSTEM MANUAL SUPPLEMENT FOR THE FORMAL REPORT FEATURE PROGRAM NUMBER 5734-XX1 FEATURE NUMBER 8119
**LY20-0704	IBM GENERALIZED INFORMATION SYSTEM VOLUME 2 (GIS/2) SYSTEM MANUAL SUPPLEMENT FOR THE HIERACHIC FILE SUPPORT FEATURE PROGRAM NUMBER 5734-XX1 FEATURE NUMBER 8120
**LY 20-0705	IBM GENERALIZED INFORMATION SYSTEM VOLUME 2 (GIS/2) SYSTEM MANUAL SUPPLEMENT FOR THE FILE UPDATE AND CREATE FEATURE PROGRAM NUMBER 5734-XX1 FEATURE NUMBER 8118
**L¥20-0706	IBM GENERALIZED INFORMATION SYSTEM VERSION 2 (GIS/2) SYSTEM MANUAL SUPPLEMENT FOR THE UTILITY FEATURE PROGRAM NUMBER 5734-XX1 FEATURE NUMBER 8121
**LY20-0707	IBM GENERALIZED INFORMATION SYSTEM VOLUME 2 (GIS/2) SYSTEM MANUAL SUPPLEMENT FOR THE EDIT AND ENCODE FEATURE PROGRAM NUMBER 5734-XX1 FEATURE NUMBER 8122
**LY 20-0708	IBM GENERALIZED INFORMATION SYSTEM VOLUME 2 (GIS/2) SYSTEM MANUAL SUPPLEMENT FOR THE FILE MODIFY FEATURE PROGRAM NUMBER 5734-XX1 FEATURE NUMBER 8127
**LY20-0809	GENERALIZED INFORMATION SYSTEM VERSION 2 (GIS/2) SYSTEM MANUAL SUPPLEMENT FOR THE PL/I QUERY SUPPORT FEATURE PROGRAM NUMBER 5734-XX1
**GH20-4367	GENERALIZED INFORMATION SYSTEM/VIRTUAL STORAGE (GIS/VS) PROG. PROD. 5740-XX7 SPECIFICATIONS
**GH20-9035	GENERALIZED INFORMATION SYSTEM VIRTUAL STORAGE (GIS/VS)
**SH20-9036	GENERAL INFORMATION MANUAL - PROGRAM NUMBER 5740-XX7 GENERALIZED INFORMATION SYSTEM/VIRTUAL STORAGE (GIS/VS)
**SH20-9037	USER'S GUIDE, PROG. PROD. 5740-XX7 GENERALIZED INFORMATION SYSTEM/VIRTUAL STORAGE (GIS/VS)
**SH20-9038	SYSTEM PROGRAMMER'S REFERENCE MANUAL 5740-XX7 GENERALIZED INFORMATION SYSTEM/VIRTUAL STORAGE (GIS/VS)
**SH20-9039	LANGUAGE REFERENCE MANUAL - 5740-XX7 GENERALIZED INFORMATION SYSTEM/VIRTUAL STORAGE (GIS/VS)
**SH20-9040	MESSAGES AND CODES, PROG. PROD. 5740-XX7 GENERALIZED INFORMATION SYSTEM/VIRTUAL STORAGE (GIS/VS) PLANNING AND OPERATION GUIDE FOR THE ADVANCED QUERY FEATURE PROC. PROD. 5740-XY7
	PROG. PROD. 5740-XX7

**GH20-9043	GENERALIZED INFORMATION SYSTEM/VIRTUAL STORAGE (GIS/VS)
**LYB0-8023	EXECUTIVE QUERY REFERENCE MANUAL, PROG. NO. 5740-XX7 Generalized information system/virtual storage (GIS/VS)
	LISTINGS FOR BASIC QUERY PEATURE PROG. PROD. 5740-XX7
**LY B0-8024	GENERALIZED INFORMATION SYSTEM/VIRTUAL STORAGE (GIS/VS) LISTINGS FOR ADVANCED QUERY FEATURE PROG. PROD. 5740-XX7
**LYB0-8025	GENERALIZED INFORMATION SYSTEM/VIRTUAL STORAGE (GIS/VS) LISTINGS FOR MODIFY FEATURE PROG. PROD. 5740-XX7
**LY B0-8026	GENERALIZED INFORMATION SYSTEM/VIRTUAL STORAGE (GIS/VS)
**LY20-8010	LISTINGS FOR THE UPDATE/CREATE FEATURE PROG. NO. 5740-XX7 GENERALIZED INFORMATION SYSTEM/VIRTUAL STORAGE (GIS/VS)
**L¥ 20-8011	PROGRAM LOGIC MANUAL VOLUME 1 - PROG. PROD. 5740-XX7 GENERALIZED INFORMATION SYSTEM/VIRTUAL STORAGE (GIS/VS)
**LY 20-8012	PROGRAM LOGIC MANUAL VOLUME 2 - PROG. NO. 5740-XX7 GENERALIZED INFORMATION SYSTEM/VIRTUAL STORAGE (GIS/VS)
++1 #00 0040	PROGRAM LOGIC MANUAL VOLUME 3 - PROG. NO. 5740-XX7
**L¥20-8013	GENERALIZED INFORMATION SYSTEM/VIRTUAL STORAGE (GIS/VS) PROGRAM LOGIC MANUAL SUPPLEMENT FOR THE ADVANCED QUERY FEATURE PROG. NO. 5740-XX7
**LY 20-8014	GENERALIZED INFORMATION SYSTEM/VIRTUAL STORAGE (GIS/VS) PROGRAM LOGIC MANUAL SUPPLEMENT FOR THE MODIFY FEATURE
*****	PROG. NO. 5740-XX7
**LY20-8015	GENERALIZED INFORMATION SYSTEM/VIRTUAL STORAGE (GIS/VS) PROGRAM LOGIC MANUAL SUPPLEMENT FOR THE UPDATE/CREATE FEATURE - PROG. NO. 5740-XX7
**GH 19-0082	GENERALIZED INFORMATION SYSTEM DOS/VS, GENERAL INFORMATION PROG. NO. 5799-ALX, PRPQ 8T0139
**GH19-0084	GENERALIZED INFORMATION SYSTEM DOS/VS EXECUTIVE QUERY, REFERENCE - PROG. NO. 5799-ALX, PRPQ 8T0139
MS/2, IMS/VS	
**G320-1523	DBPROTOTYPE (5796-PBB), IMSMAP (5796-PBC), PLIMS (5796-PBP),
	BTS (5796-PBD), TEST IMS UTILITIES (5796-PBE) ARE NOW READY
**SH 20-1306	FOR SHIPMENT AVAILABILITY NOTICE BTS (BATCH TERMINAL SIMULATOR) PROGRAM
	DESCRIPTION/OPERATIONS MANUAL - IUP NUMBER 5796-PBD
**SH20-1360	3270 FORMATTING FEATURE FOR BATCH TERMINAL SIMULATOR (BTS) IUP 5796-PBD DESCRIPTION/OPERATIONS
**L¥ 20-0774	BTS (BATCH TERMINAL SIMULATOR) SYSTEMS GUIDE - LUP NUMBER 5796-PBD
**LY 20-0931	3270 FORMATTING FEATURE FOR BTS, IUP 5796-PBD, SYSTEM GUIDE (FEATURE 8073)
**G320-1529	3270 FORMATTING FEATURE FOR BATCH TERMINAL SIMULATOR IUP 5796-PBD - NOTICE
**SH 20-1540	BTS/VS - IUP 5796-PCZ, DESCRIPTION/OPERATIONS
**LY20-2051	BTS/VS - IUP 5796-PCZ, SYSTEM GUIDE
**G320-1539	BTS/VS - IUP 5796-PCZ, RELEASE NOTICE
**GB21-1104	COBIMS - FDP 5798-AYK - AVAILABILITY NOTICE
**SB21-1105	COBIMS - FDP 5798-AYK - DESCRIPTION/OPERATIONS
**LB21-1106	COBINS - FDP 5798-AYK - SYSTEMS GUIDE
**GH20-1272	DATA BASE DESIGN EVALUATION (DBPROTOTYPE) GENERAL
	INFORMATION MANUAL - IUP NUMBER 5796-PBB
**SH 20-1303	DBPROTOTYPE PROGRAM DESCRIPTION/OPERATIONS MANUAL - IUP NUMBER 5796-PBB
**LY 20 -0 77 1	DATA BASE DESIGN EVALUATION (DBPROTOTYPE) PROGRAM SYSTEM GUIDE - IUP NUMBER 5796-PBB
**L¥ 20-0947	DB PROTOTYPE/VS - IUP 5796-PCX, SYSTEM GUIDE
**G320-1535	DB PROTOTYPE/VS - IUP 5796-PCX, RELEASE NOTICE
** SH20-1368	DATA COMMUNICATION ANALYZER (DCANALYZER) IUP 5796-PCA DESCRIPTION/OPERATIONS
**LY 20-0937	DATA COMMUNICATIONS ANALYZER (DCANALYZER) PROGRAM NUMBER 5796-PCA
**G320-1532	DATA COMMUNICATION ANALYZER FOR IMS DB/DC (DCANALYZER): IUP 5796-PCA NOTICE
**GB21-127 9	GIS/DDT TRANSLATION FROM IMS/DBD - FDP 5798-BBN, NOTICE
**SB21-1280	GIS/DDT TRANSLATION FROM IMS/DED - FDP 5798-BBN, DESCRIPTION/OPERATIONS
**LB 21-1281	GIS/DDT TRANSLATION FROM IMS/DBD - FDP 5798-BBN, SYSTEM GUIDE
**GH20-0765	INFORMATION MANAGEMENT SYSTEM/360, VERSION 2, GENERAL INFORMATION MANUAL: PROG. PROD. 5734-XX6

**SH20-0910/	INFORMATION MANAGEMENT SYSTEM/360, VERSION 2
	SYSTEM/APPLICATION DESIGN GUIDE PROG. NO. 5734-XX6
**SH20-0911	INFORMATION MANAGEMENT SYSTEM/360, VERSION 2
	SYSTEM PROGRAMMING REFERENCE MANUAL
	PROGRAM NUMBER 5734-XX6
**SH20-0912	INFORMATION MANAGEMENT SYSTEM/360, VERSION 2
	APPLICATION PROGRAMMING REFERENCE MANUAL
	PROGRAM NUMBER 5734-XX6
**5H20-0913	INFORMATION MANAGEMENT SYSTEM/360, VERSION 2,
	OPERATOR'S REFERENCE MANUAL PROG. NO. 5734-XX6
**SH20-0914	INFORMATION MANAGEMENT SYSTEM/360, VERSION 2,
	MESSAGES AND CODES REFERENCE MANUAL,
	PROGRAM NUMBER 5734-XX6
**SH20-0915	INFORMATION MANAGEMENT SYSTEM/360 VERSION 2
	UTILITIES REFERENCE MANUAL, PROG. NO. 5734-XX6
**SH 20-1007	INFORMATION MANAGEMENT SYSTEM/360 VERSION 2 MASTER INDEX
2020	PROGRAM NUMBER 5734-XX6
**GH20-4106	INFORMATION MANAGEMENT SYSTEM/360 (IMS/360) VERSION 2
	SPECIFICATIONS - PROGRAM PRODUCT 5734-XX6
**LY B0-0631	INFORMATION MANAGEMENT SYSTEM (IMS/360) VERS. 2
2120 0031	DATA BASE LISTINGS, VOL. 3, PROG. PROD. 5734-XX6
**LY B0-0632	INFORMATION MANAGEMENT SYSTEM/360, VERSION 2, VOLUME 4,
2120 0052	DATA COMMUNICATION LISTINGS, MICROFICHE
	PROG. PROD. 5734-XX6, FEATURE CODE 8083
**LY 20-06 29	INFORMATION MANAGEMENT SYSTEM/360, VERSION 2
1120 0025	PROGRAM NUMBER 5734-XX6
	SYSTEM MANUAL - LOGIC VOLUME I, FEATURE CODE 8080
**LY20-0630	IMS/360, VERSION 2, SYSTEM MANUAL VOL. 2 - PLOWCHARTS,
- BI 20 - 003 0	PROG. PROD. $5734-XX6$
**GB 21-1336	INS DC MONITOR FDP 5798-BDF, NOTICE
**SB21-1337	INS DC MONITOR - FDP 5798-BDF, DESCRIPTION/OPERATIONS
**LB21-1338	INS DC MONITOR-FDP 5798-BDF SYSTEMS GUIDE
**GB21-1255	INS DICTIONARY SYSTEM - FDP 5798-BBA - NOTICE
**SB21-1256	INS DICTIONARY SISTEM - FDP 5798-BBA DESCRIPTION/OPERATIONS
**LB21-1257	INS DICTIONARY SYSTEM - FDP 5798-BBA - SYSTEMS GUIDE
**GB21-1586	IMS DICTIONARY SYSTEM ENHANCEMENTS - FDP 5798-CEE, NOTICE
**SB21-1587	INS DICTIONARY SYSTEM ENHANCEMENTS - FDP 5798-CEE,
0021 1907	DESCRIPTION /OPERATIONS
**GB21-1092	IMS LOW-LEVEL CODING & CONTINUITY CHECKING SUBPROGRAM:
	FDP 5798-AYN NOTICE
**G3 20-152 3	DBPROTOTYPE (5796-PBB), INSMAP (5796-PBC), PLIMS (5796-PBF),
	BTS (5796-PBD), TEST INS UTILITIES (5796-PBE) ARE NOW READY
	FOR SHIPMENT AVAILABILITY NOTICE
**SH20-1305	IMSMAP - DATA BASE MAPPING PROGRAMS - PROGRAM DESCRIPTION/
*******	OPERATIONS MANUAL - IUP NUMBER 5796-PBC
**LY20-0773	IMSMAP - DATA BASE MAPPING PROGRAMS SYSTEM GUIDE - IUP
*************	NUMBER 5796-PBC
**SH 20-1539 **LY 20-2050	IMSMAP/VS - IUP 5796-PCY, DESCRIPTION/OPERATIONS
**G320-1538	IMSMAP/VS - IUP 5796-PCY, SYSTEM GUIDE IMSMAP/VS - IUP 5796-PCY, RELEASE NOTICE
**GH 20-1260	INFORMATION MANAGEMENT SYSTEM VIRTUAL STORAGE (IMS/VS)
- Gn 20 1200	GENERAL INFORMATION MANUAL PROG. NO. 5740-XX2
**GH20-4267	INFORMATION MANAGEMENT SYSTEM/VIRTUAL STORAGE (INS/VS
01120 4207	VERSION 1 MODIFICATION LEVEL 1 DESIGN OBJECTIVES
	PROG. NO. 5740-XX2
**GH 20-4355	INFORMATION MANAGEMENT SYSTEM VIRTUAL STORAGE (IMS/VS)
	SPECIFICATIONS VERSION 1 MODIFICATION LEVEL O
	PROG. NO. 5740-XX2
**SH20-9025	INFORMATION MANAGEMENT SYSTEM/VIRTUAL STORAGE (IMS/VS)
	SYSTEM/APPLICATION DESIGN GUIDE, PROG. PROD. 5740-XX2
**SH20-9026	INFORMATION MANAGEMENT SYSTEM/VIRTUAL STORAGE (INS/VS)
	APPLICATION PROGRAMMING REFERENCE MANUAL PROG. NO. 5740-XX2
**SH20-9027	INFORMATION MANAGEMENT SYSTEM/VIRTUAL STORAGE (INS/VS)
	SYSTEM PROGRAMMING REFERENCE - PROG, NO. 5740-XX2
**SH20-9028	INFORMATION MANAGEMENT SYSTEM/VIRTUAL STORAGE (IMS/VS)
	OPERATOR'S REFERENCE - PROG. NO. 5740-XX2
**SH20-9029	INFORMATION MANAGEMENT SYSTEM/VIRTUAL STORAGE (INS/VS)
	UTILITIES REFERENCE MANUAL - PROG. NO. 5740-XX2
**SH20-9030	INFORMATION MANAGEMENT SYSTEM (IMS/VS) MESSAGES AND CODES
*******	REFERENCE MANUAL - PROG. NO. 5740-XX2
**GH20-9034	INFORMATION MANAGEMENT SYSTEM/VIRTUAL STORAGE (IMS/VS)
*******	CONVERSION PLANNING GUIDE - PROGRAM NUMBER 5740-XX2
**SH20-9050	INFORMATION MANAGEMENT SYSTEM/VIRTUAL STORAGE (IMS/VS)
	PLANNING FOR THE IBM 3600 FINANCIAL COMMUNICATION SYSTEM -
**LY B0-8016	PROG. PROD. 5740-XX2 INFORMATION MANAGEMENT SYSTEM (VIDTURE CHORDER (INC.)
·· bi bo - 00 (0	INFORMATION MANAGEMENT SYSTEM/VIRTUAL STORAGE (IMS/VS) DATA BASE LISTINGS - SYSTEM MANUAL VOL III
	PROG. PROD. 5740-XX2

**LY B0-8017	INFORMATION MANAGEMENT SYSTEM/VS (IMS/VS) DATA COMMUNICATION LISTINGS FEATURE SYSTEM MANUAL VOL. IV PROG. PROD. 5740-XX2
**LY 20-8004	INFORMATION MANAGEMENT SYSTEM/VIRTUAL STORAGE (IMS/VS)
**L¥20-8005	SYSTEM MANUAL - VOLUME I - NARRATIVE - PROG. NO. 5740-XX2 INFORMATION MANAGEMENT SYSTEM/VIRTUAL STORAGE (IMS/VS) SYSTEM MANUAL VOLUME II - FLOWCHARTS PROG. NO. 5740-XX2
**GH 20-1074	INTERACTIVE QUERY FACILITY (IQF) FOR IMS/360 VERSION 2 PROGRAM NUMBER 5734-XX6 - GENERAL INFORMATION MANUAL
**GH20-1222	INTERACTIVE QUERY FACILITY (IQF) INTRODUCTION LANGUAGE GUIDE PROGRAM NUMBER 5734-XX6
**GH 20-1223	IQF TERMINAL USERS REFERENCE GUIDE (INTERACTIVE QUERY FACILITY) (IMS/360) - PROGRAM NUMBER 5734-XX6
**GH 20 -4 316	INTERACTIVE QUERY FACILITY (IQF) FOR IMS (5734-XX6) AND IMS/VS (5740-XX2): PROG. PROD. SPECIFICATIONS
**LY B0-0834	INTERACTIVE QUERY PEATURE (IQF) TO IMS/360: MICROFICHE LISTINGS - PROGRAM NUMBER 5734-XX6
**LYB0-8018	INFORMATION MANAGEMENT SYSTEM/VS (IMS/VS) INTERACTIVE QUERY FACILITY (IQF) SYSTEM MANUAL VOL. VI - PROG. PROD. 5740-XX2
**LY 20-0829	INTERACTIVE QUERY FACILITY (IQF) FOR IMS/360 VERSION 2 SYSTEM MANUAL VOLUME V, PROG. PROD. 5734-XX6
**GB21-1401	IMS LOG TAPE ANALYSIS - FDP 5798-CAQ, NOTICE
**SB21-1402	IMS LOG TAPE ANALYSIS - FDP 5798-CAQ, DESCRIPTION/OPERATIONS
**LB21-1403	IMS LOG TAPE ANALYSIS - FDP 5798-CAQ, SYSTEMS GUIDE
**GB21-1581	IMS MONITOR SUMMARY AND SYSTEMS ANALYSIS PROGRAMS - FDP
**5B21-1582	5798-CDT, NOTICE IMS MONITOR SUMMARY AND SYSTEMS ANALYSIS PROGRAMS - FDP 5798-CDT, DESCRIPTION/OPERATIONS
** GH 20 - 1273	PROGRAMMING LANGUAGE FOR IMS-PLIMS GENERAL INFORMATION MANUAL - IUP NUMBER 5796-PBF
**SH20-1304	PROGRAMMING LANGUAGE FOR IMS - PLIMS PROGRAM DESCRIPTION/OPERATIONS MANUAL - IUP NUMBER 5796-PBF
**LY 20-0772	PROGRAMMING LANGUAGE FOR IMS-PLIMS SYSTEM GUIDE - IUP NUMBER 5796-PBF
**SH20-1307	TEST IMS UTILITIES PROGRAM DESCRIPTION/OPERATIONS MANUAL IUP NUMBER 5796-PBE
**LY 20-0 775	TEST IMS UTILITIES PROGRAM SYSTEMS GUIDE - IUP NUMBER 5796-PBE
**G320-1540	TEST IMS/VS UTILITIES - IUP 5796-PDA, RELEASE NOTICE
**SH20-1541	TEST IMS/VS UTILITIES - IUP 5796-PDA, DESCRIPTION/OPERATIONS
**LY20-2052	TEST INS/VS UTILITIES PROGRAM DESCRIPTION/OPERATIONS MANUAL PROG. NO. 5796-PDA
**GB21-1425	IMS/VS 2260-3270 CONVERSION AID - FDP 5798-CBB, NOTICE
** SB2 1- 1426	IMS/VS 2260-3270 CONVERSION AID - FDP 5798-CBB, DESCRIPTION/OPERATIONS
**LB21-1427	IMS/VS 2260-3270 CONVERSION AID - FDP 5798-CBB, SYSTEMS GUIDE
**SH 20-1390	3270 SCREEN IMAGE PROCESSOR FOR IMS AND IMS/VS - IUP 5796-AFC, DESCRIPTION/OPERATIONS
**LY20-0946	3270 SCREEN IMAGE PROCESSOR FOR IMS AND IMS/VS - IUP 5796-AFC, SYSTEM GUIDE
**G320-8099	3270 SCREEN IMAGE PROCESSOR FOR IMS AND IMS/VS - IUP 5796-AFC, RELEASE NOTICE
VIDEO/370	
**GC27-6967	PROGRAM PRODUCT SPECIFICATIONS VIDEO/370 OS - PROGRAM NUMBER 5734-RC5
**GC27-6969	PROGRAM PRODUCT SPECIFICATIONS VIDEO/370 DOS - PROGRAM NUMBER 5736-RC3
**SC27-6955	VIDEO/370 USERS GUIDE - PROGRAM PRODUCTS 5734-RC5, 5736-RC3
**SC27-6960	VIDEO/370 SYSTEM INFORMATION MANUAL - PROG. NOS.
**GC28-8313	5736-RC3 AND 5734-RC5 VIDEO/370 INCLUDING THE CICS FEATURE GENERAL INFORMATION
	PROGRAM NUMBERS 5734-RC5 AND 5736-RC3
**LY27-7230	VIDEO/370 LOGIC MANUAL - PROGRAM NUMBERS 5734-RC5, 5736-RC3
**LYC7-5048	OS VIDEO/370 LISTINGS, PROG. PROD. 5734-RC5
**LYC7-5049	DOS VIDEO/370 LISTINGS - PROGRAM PRODUCT 5736-RC3
**GB 21-1210	ON-LINE PREPARATION OF VIDEO/370 FORMATS
	FDP 5798-BAC, NOTICE
**SB21-1211	ON-LINE PREPARATION OF VIDEO/370 FORMATS
**** D 01_1010	FDP 5798-BAC, DESCRIPTION/OPERATIONS
**LB21-1212	ON-LINE PREPARATION OF VIDEO/370 FORMATS FDP 5798-BAC - SYSTEMS GUIDE

Other DB/DC

**GB21-1441	CICS/M.T.C.S. 3270 SCREEN FORMAT UTILITY - FDP 5798-CBH, NOTICE
**SB21-1442	CICS/M.T.C.S. 3270 SCREEN FORMAT UTILITY - FDP 5798-CBH,
	DESCRIPTION/OPERATIONS
**LB21-1443	CICS/M.T.C.S. 3270 SCREEN FORMAT UTILITY - FDP 5798-CBH,
	SYSTEMS GUIDE
**GB21-0683	MINIMUM TELE-COMMUNICATION SYSTEM FOR S/370 AVAILABILITY
	NOTICE - FDP NUMBER 5798-ALN
**SB21-0684	MINIMUM TELE-COMMUNICATION SYSTEM FOR S/370 PROGRAM
	DESCRIPTION/OPERATIONS MANUAL - FDP NUMBER 5798-ALN
**LB21-0685	MINIMUM TELE-COMMUNICATION SYSTEM FOR S/370 SYSTEMS GUIDE
	FDP NUMBER 5798-ALN

OTHER LICENSED PROGRAMS (20-40)

20 General Information

**GC28-8200	SYSTEM/370 PROGRAM PRODUCTS: LANGUAGE AND SORT PROCESSORS -OS, DOS, VM/370-CMS (CATALOG)
21 Assembler	
**GC 26-3735	OS ASSEMBLER H, PROG. PROD. 5734-AS1 DESIGN OBJECTIVES
**GC26-3743	OS ASSEMBLER H, PROG. PROD. 5734-AS1 SPECIFICATIONS
**GC 26-3758	OS ASSEMBLER H GENERAL INFORMATION MANUAL, PROG. #5734-AS1
**SC26-3759	OS ASSEMBLER H PROGRAMMER'S GUIDE, PROG. NO. 5734-AS1
**5026-3768	OS ASSEMBLER H SYSTEM INFORMATION PROC. NO 5734-AS1

	os Rosdadda a Fassaranda S corphy races act 5154 ast
**SC26-3768	OS ASSEMBLER H SYSTEM INFORMATION, PROG. NO. 5734-AS1
**SC26-3770	OS ASSEMBLER H MESSAGES, PROG. NO. 5734-AS1
**GC 26-3771	OS ASSEMBLER H LANGUAGE, PROG. NO. 5734-AS1
**LY26-3760	OS ASSEMBLER H LOGIC PROG. NO. 5734-AS1
**LCB6-3772	IBM SYSTEM/360 OS ASSEMBLER H - PROGRAM NUMBER 5734-AS1
**GB 21-1008	DOS/VS ASSEMBLER TESTING AID - FDP NUMBER 5798-AWJ NOTICE
**SB21-1009	DOS/VS ASSEMBLER TESTING AID - FDP NUMBER 5798-AWJ
	DESCRIPTION/OPERATIONS
**LB21-1010	DOS/VS ASSEMBLER TESTING AID - FDP NUMBER 5798-AWJ SYSTEMS GUIDE
**GÇ26-3734	IBM SYSTEM/360 OPERATING SYSTEM TIME SHARING OPTION: TSO ASSEMBLER PROMPTER DESIGN OBJECTIVES, PROGRAM 5734-CP2
**SC26-3740	OS TSO ASSEMBLER PROMPTER USER'S GUIDE, PROG. NO. 5734-CP2
**GC 26-3782	IBM SYSTEM/360 OPERATING SYSTEM TIME SUARING OPTION ASSEMBLER PROMPTER PROGRAM PRODUCT SPECIFICATIONS PROGRAM NUMBER 5734-CP2
**SC 33-4029	OS TSO ASSEMBLER PROMPTER INSTALLATION REFERENCE MANUAL PROGRAM NUMBER 5734-CP2
**LYC7-5037	ASSEMBLER F PROMPTER MICROFICHE LISTING, PROG PROD 5734-CP2
**LY26-3737	IBM SYSTEM/360 OPERATING SYSTEM TIME SHARING OPTION
-	ASSEMBLER PROMPTER PROGRAM LOGIC MANUAL PROG. NO. 5734-CP2
22 APL	
**GH20-0689	APL/360 PRIMER, STUDENT TEXT
**SC20-1845	APL/CMS INSTALLATION MANUAL, PRPO MF2608 - PROG. NO. 5799-ALK
**SC20-1846	APL/CMS USER'S MANUAL, PRPQ MF2608 - PROG. NO. 5799-ALK
**GC26-3847	APL LANGUAGE (PRPQS WE1191 & MF2608) REFERENCE PROG. NOS. 5799-ALK, 5799-AJF
**GH20-4370	APL/CMS SPECIFICATIONS - PROG. NO. 5799-ALK, PRPQ MF2608
**GH20-404	APL/360 OS SPECIFICATIONS - PROGRAM PRODUCT 5734-XM6
**GH 20-4046	APL/360 DOS: SPECIFICATIONS, PROG. NO. 5736-XM6
**GH 20 -0 850	APL/360 - OS (5734-XM6) AND APL/360 - DOS (5736-XM6) General information manual
**SH20-0938	APL/360 - DOS OPERATIONS AND INSTALLATION MANUAL, PROGRAM NUMBER 5736-XM6
**GH20-0906	APL/360-OS (5734-XM6), APL/360-DOS (5736-XM6), USER'S MANUAL
**LY20-0678	APL/360-OS AND APL/360-DOS SYSTEM MANUAL FEATURE NOS. 8091, 8034 PROG. NOS. 5734-XM6, 5736-XM6
**LYB0-0626	APL/360 - DOS ASSEMBLY LISTINGS, PROGRAM NUMBER 5736-XM6, FEATURE CODE 8065, FE SERVICE NUMBER 200157
**GB21-0414	GRAPHS AND HISTOGRAMS IN APL AVAILABILITY NOTICE - FDP NUMBER 5798-AGL
**SB21-0415	GRAPHS AND HISTOGRAMS IN APL PROGRAM DESCRIPTION/OPERATIONS MANUAL - FDP NUMBER 5798-AGL
**LB21-0416	GRAPHS AND HISTOGRAMS IN APL SYSTEMS GUIDE - FDP NUMBER 5798-AGL
**SH20-1460	APL SHARED VARIABLES (APLSV) USER'S GUIDE (PRPQ WE1191)

**GH20-4347	APL SHARED VARIABLES (APLSV) - PROGRAM NO. 5799-AJF (PRPQ NUMBER WE1191) - SPECIFICATIONS SHEET DECEMBER OF A DECIDE OF A DECEMBER OF THE STATE
**LYB0-2010	A PROGRAMMING LANGUAGE SHARED VARIABLE LISTINGS (APLSV) PRPQ 5799-AJF
23 BASIC	
**GC 28-8302	IBM SYSTEM/370 VS BASIC GENERAL INFORMATION - PROGRAM NUMBER 5748-XX1
**GC 28-8 30 3 **SC 28-8308	SYSTEM/370 VS BASIC LÄNGUAGE SYSTEM/370 VS BASIC DOS/VS AND OS/VS PROGRAMMER'S GUIDE PROG. NO. 5748-XX1
**SC 28-8309	SYSTEM/370 VS BASIC INSTALLATION REFERENCE MATERIAL PROGRAM NUMBER 5748-XX1
**GC28-8311	SYSTEM/370 VS BASIC, PROG. PROD. 5748-XX1 SPECIFICATIONS
**LY28-6422 **SC28-8306	SYSTEM/370 VS BASIC: PROGRAM LOGIC, PROG. PROD. 5748-XX1 System/370 VS BASIC CMS TERMINAL USER'S GUIDE
**5C28-8310	PROG. NO. 5748-XX1 B IS FOR BASIC AN INTRODUCTION TO VS BASIC UNDER CHS
**SC28-8300	PROG. NO. 5748-XX1 B IS FOR BASIC AN INTRODUCTION TO VS BASIC UNDER TSO
**SC28-8304	PROG. NO. 5748-XX1 SYSTEM/370 VS BASIC TSO TERMINAL USER'S GUIDE PROGRAM
**SX 28-6385	NUMBER 5748-XX1 SYSTEM/370 VS BASIC (TSO REFERENCE SUMMARY) PROG. NO. 5748-XX1
24 COBOL	
**GX28-8195	IBM GUIDE TO AMERICAN NATIONAL STANDARD COBOL REFERENCE CARD
**GC 28-6436	IBM SYSTEM/360 OS FULL AMERICAN NATIONAL STANDARD COBOL COMPILER AND LIBRARY, VERSION 3, PROGRAM PRODUCT SPECIFICATIONS (PPS) - PROGRAM NUMBER 5734-CB1
**GC 28-6407	IBM OS FULL AMERICAN NATIONAL STANDARD COBOL COMPILER AND
**5C 28-6437	LIBRARY, VERSION 3: GENERAL INFORMATION, PROG. NO. 5734-CB1 IBM SYSTEM/360 OPERATING SYSTEM FULL AMERICAN NATIONAL STANDARD COBOL COMPILER AND LIBRARY, VERSION 3, PROGRAMMER'S GUIDE - PROGRAM NUMBER 5734-CB1
**SC 28-6432	IBM SYSTEM/360 OPERATING SYSTEM FULL AMERICAN NATIONAL STANDARD COBOL COMPILER AND LIBRARY, VERSION 3, INSTALLATION REFERENCE MANUAL, PROGRAM NUMBER 5734-CB1
**L¥28-6407	IBM SYSTEM/360 OPERATING SYSTEM Full AMERICAN NATIONAL STANDARD COBOL COMPILER AND LIBRARY, VERSION 3 PROGRAM LOGIC MANUAL, PROGRAM NUMBER 5734-CB1
**LYC7-5023	SYSTEM/360 OPERATING SYSTEM AMERICAN NATIONAL STANDARD (ANS) COBOL VERSION 3 LISTINGS - PROGRAM NUMBER 5734-CB1
**LYC7-5038	IBM SYSTEM/360/370 OS FULL ANS COBOL VERSION 3 Compiler and Library - Listings, prog. prod. 5734-CB1
**LYC7-5039	OS FULL COBOL COMPILER VERSION 3 AND TSO COBOL PROMPTER: PROGRAM LISTINGS, PROG. NOS. 5734-CP1, 5734-CB3
**GC28-6396	IBM OS FULL ANS COBOL, PROG. NOS. 3605-CB-545 (V2), 5734- CB1 (V3), 5734-CB2 (V4 COMP & LIB), 5734-LM2 (V4 LIB ONLY), 5740-CB1 (OS/VS COMP & LIB), 5740-LM1 (OS/VS LIB ONLY)
**GC 28-6464	IBM OS FULL AMERICAN NATIONAL STANDARD COBOL COMPILER AND LIBRARY, VERSION 4 - PROGRAM PRODUCT SPECIFICATIONS -
**GC28-6431	PROGRAM NUMBERS 5734-CB2, 5734-LM2 OS FULL AMERICAN NATIONAL STANDARD COBOL COMPILER AND LIBRARY, VERSION 4, PLANNING GUIDE - PROGRAM
**SC28-6456	NOS. 5734-CB2, -LM2 IBM OS FULL AMERICAN NATIONAL STANDARD COBOL COMPILER AND LIBRARY VERSION 4, PROGRAMMERS GUIDE - PROGRAM PRODUCTS 5734-CB2 AND 5734-LM2
**SC 28-6458	IBM OS PULL AMERICAN NATIONAL STANDARD COBOL COMPILER AND LIBRARY, VERSION 4, INSTALLATION REFERENCE MATERIAL, PROG. NOS. 5734-CB2, LM2
**SC28-6457	IBM OS FULL AMERICAN NATIONAL STANDARD COBOL COMPILER AND
**L¥28-6420	LIBRARY, VERSION 4, MESSAGES, PROG. NOS. 5734-CB2, LN2 IBM S/360 OPERATING SYSTEM: FULL AMERICAN NATIONAL STANDARD COBOL COMPILER V4 - PROGRAM LOGIC MANUAL - PROGRAM PRODUCT 5734-CB2
**L¥28-6419	IBM \$/360 OPERATING SYSTEM: FULL AMERICAN NATIONAL STANDARD COBOL SUBROUTINE LIBRARY V4 PLM - PROGRAM PRODUCTS 5734-CB2, 5734-LM2

**LY C7 -50 45	OS ANS COBOL COMPILER & LIBRARY LISTINGS, PROG. 5734-CB2
**GC 28-6443	IBM DOS FULL ANS COBOL COMPILER VERSION 3, PROG. PROD. 5736-CB2 SPECIFICATIONS
**GC 28-6444	IBM SYSTEM/360 DISK OPERATING SYSTEM: FULL AMERICAN NATIONAL
	STANDARD COBOL OBJECT TIME SUBROUTINE LIBRARY
******	PROGRAM PRODUCT SPECIFICATIONS - PROGRAM NUMBER 5736-LM2
**GC28-6421	IBM DOS FULL AMERICAN NATIONAL STANDARD COBOL COMPILER AND LIBRARY, VERSION 3, RELEASE 2, GENERAL INFORMATION MANUAL
· · ·	PROG. NOS. 5736-CB2 (CONPILER), 5736-LM2 (LIBRARY)
**SC28-6441	IBM SYSTEM/360 DISK OPERATING SYSTEM: FULL AMERICAN
	NATIONAL STANDARD COBOL COMPILER AND LIBRARY, VERSION 3
	SYSTEM REFERENCE LIBRARY PROGRAMMER'S GUIDE
**GC 28-6 394	PROGRAM NUMBERS 5736-CB2, 5736-LM2 DOS FULL ANS COBOL, PROG. NOS. 360N-CB-482 (V1 & V2),
0010 0004	5736-CB2, LN2 (V3), 5746-CB1, LM4 (DOS/VS)
**SC28-6442	IBM DOS FULL AMERICAN NATIONAL STANDARD COBOL COMPILER
	AND LIBRARY, VERSION 3 INSTALLATION REFERENCE MATERIAL
**LY28-6412	PROG. NOS. 5736-CB2, 5736-LH2 IBM SYSTEM/360 DISK OPERATING SYSTEM FULL AMERICAN NATIONAL
++1120-0412	STANDARD COBOL COMPILER VERSION 3, PROGRAM LOGIC MANUAL
	PROGRAM PRODUCT 5736-CB2
**L¥28-6413	IBM SYSTEM/360 DISK OPERATING SYSTEM FULL AMERICAN NATIONAL
	STANDARD COBOL SUBROUTINE LIBRARY, VERSION 3
**LYC7-5030	PROGRAM LOGIC MANUAL - PROGRAM NUMBER 5736-LM2 DOS ANS COBOL COMPILER V3 LISTINGS - PROG. NO. 5736-CB2
**LY C7-5031	DOS FULL ANS COBOL LIBRARY V3, LISTINGS, PROG. NO. 5736-LM2
**GC 28-6450	IBM SYSTEM/360 DISK OPERATING SYSTEM SUBSET AMERICAN
	NATIONAL STANDARD COBOL COMPILER AND LIBARY (PROGRAM
**GC 28-6402	PRODUCT SPECIFICATIONS) PROGRAM NUMBER 5736-CB1 IBM SYSTEM/360 DISK OPERATING SYSTEM:
++GC 20-04V2	AMERICAN NATIONAL STANDARD SUBSET COBOL COMPILER
	GENERAL INFORMATION MANUAL
**SC28-6439	IBM SYSTEM/360 DISK OPERATING SYSTEM SUBSET AMERICAN
	NATIONAL STANDARD COBOL COMPILER AND LIBRARY
**GC 28-6403	PROGRAMMER'S GUIDE - PROGRAM NUMBER 5736-CB1 IBM SYSTEM/360 DISK OPERATING SYSTEM:
0020 0405	AMERICAN NATIONAL STANDARD SUBSET COBOL
	MANUAL, PROG. NO. 5736-CB1
**SC28-6438	IBM SYSTEM/360 DISK OPERATING SYSTEM SUBSET AMERICAN
	NATIONAL STANDARD COBOL COMPILER AND LIBRARY INSTALLATION REFERENCE MATERIAL - PROGRAM NUMBER 5736-CB1
**LY28-6414	IBN SYSTEM/360 DISK OPERATING SYSTEM SUBSET AMERICAN
	NATIONAL STANDARD COBOL COMPILER AND LIBRARY PROGRAM LOGIC
	MANUAL - PROGRAM NUMBER 5736-CB1
**LYC7-5041 **GB21-0836	DOS SUBSET COMPILER & LIBRARY LISTINGS - PROG. NO. 5736-CB1 BURROUGHS 2500 SERIES COBOL TO IBM ANS COBOL CONVERSION AID
00021 0000	AVAILABILITY NOTICE - FDP NUMBER 5798-APH
**SB21-0837	BURROUGHS 2500 SERIES COBOL TO IBM ANS COBOL CONVERSION AID
++* 001 0020	PROGRAM DESCRIPTION/OPERATIONS MANUAL - FDP NUMBER 5798-APH
**LB21-0838	BURROUGHS 2500 SERIES COBOL TO IBM ANS COBOL CONVERSION AID Systems guide - FDP Number 5798-APH
**GB21-1447	CONVERSION AID: IBM DOS/VS ANS COBOL FROM BURROUGHS
\$	B5500 COBOL - FDP 5798-CBP, NOTICE
**5B21-1448	CONVERSION AID: IBN DOS/VS ANS COBOL FROM BURROUGHS B5500
**GB21-0999	COBOL - FDP 5798-CBP, DESCRIPTION/OPERATIONS DOS SOURCE STATEMENT LIBRARY MAINTENANCE FOR ANS COBOL ON
0021 0555	SYSTEM/370 AVAILABILITY NOTICE - FDP NUMBER 5798-AWD
**SB21-1000	DOS SOURCE STATEMENT LIBRARY MAINTENANCE FOR ANS COBOL ON
	SYSTEM/370 PROGRAM DESCRIPTION/OPERATIONS MANUAL - FDP
**LB 21-1001	NUMBER 5798-AWD Dos source statement library maintenance for ans cobol on
3021 (001	SISTEM/370 SYSTEMS GUIDE - FDP NUMBER 5798-AWD
**GC 28-6473	IBM DOS/VS COBOL COMPILER AND LIBRARY GENERAL INFORMATION
++0000 (#70	PROGRAM NUMBERS 5746-CB1 AND 5746-LM4
**SC 28- 6479	IBM DOS/VS COBOL COMPILER AND LIBRARY INSTALLATION REFERENCE MATERIAL - PROGRAM NUMBERS 5746-CB1 AND 5746-LM4
**SC 28-6478	IBM DOS/VS COBOL COMPILER AND LIBRARY PROGRAMMER'S GUIDE
**GC28-6487	DOS/VS COBOL COMPILER AND LIBRARY
	PROG. NOS. 5746-CB1 (COMPILER AND LIBRARY)
*******	5746-LM4 (LIBRARY ONLY)
**LYC7-5050	DOS/VS COBOL COMPILER LIBRARY LISTINGS PROG PROD 5746-CB1, 5746-LM4
**LY 28-6423	IBM DOS/VS COBOL COMPILER PROGRAM LOGIC - PROGRAM NUMBER
	5746-CB1
**LY28-6424	IBM DOS/VS COBOL SUBROUTINE LIBRARY PROGRAM LOGIC - PROGRAM
	NUMBER 5746-LM4

**GB21-0914	IBM ANS COBOL FROM GE-415 COBOL CONVERSION AID FDP 5798-ASY, NOTICE
**SB21-0915	IBM ANS COBOL FROM GE-415 COBOL CONVERSION AID FDP 5798-ASY
**LB21-0916	DESCRIPTION/OPERATIONS IBM ANS COBOL FROM GE-415 COBOL CONVERSION AID
**GC 28-6454	FDP 5798-ASY SYSTEMS GUIDE IBM OS COBOL INTERACTIVE DEBUG AND (TSO) COBOL PROMPTER GENERAL INFORMATION MANUAL - PROGRAM PRODUCTS 5734-CB4,
**SC28-6465	5734-CP1 IBM OS COBOL INTERACTIVE DEBUG TERMINAL USER'S GUIDE AND REFERENCE - PROGRAM NUMBER 5734-CB4
**SC28-6468	IBM OS COBOL INTERACTIVE DEBUG: INSTALLATION REFERENCE MATERIAL - PROGRAM NUMBER 5734-CB4
**GC28-6485 **SX28-8194	IBM OS COBOL INTERACTIVE DEBUG, PROG. PROD. 5734-CB4 SPEC'S IBM OS COBOL INTERACTIVE DEBUG REFERENCE CARD - PROGRAM PRODUCT 5734-CB4
**GB21-0839	NCR CENTURY COBOL TO IBM ANS COBOL: CONVERSION AID FOR SYSTEM/360/370, FDP 5798-APG NOTICE
**SB21-0840	IBM ANS COBOL CONVERSION AID FOR NCR CENTURY COBOL FOR SYSTEM/360/370 PROGRAM DESCRIPTION/OPERATIONS MANUAL - FDP NUMBER 5798-APG
**LB2 1- 0841	IBM ANS COBOL CONVERSION AID FOR NCR CENTURY COBOL FOR SYSTEM/360/370 SYSTEMS GUIDE - FDP NUMBER 5798-APG
**GC 28-6470	IBM OS/VS COBOL COMPILER AND LIBRARY GENERAL INFORMATION PROGRAM PRODUCTS 5740-CB1: 5740-LM1
**GC 28-6472	OS/VS COBOL COMPILER AND LIBRARY, SPECIFICATIONS - PROG. NOS. 5740-CB1 (COMPILER & LIBRARY) 5740-LM1 (LIBRARY)NLY)
**SC28-6481	IBM OS/VS COBOL COMPILER AND LEBRARY INSTALLATION REFERENCE MATERIAL PROG. NOS. 5740-CB1; 5740-LM1
**LYC7-5052	OS/VS COBOL COMPILER & LIBRARY LISTINGS - PROG. NOS. 5740-CB1,LM1
**LY28-6425	IBM OS/VS COBOL SUBROUTINE LIBRARY PROGRAM LOGIC
**LY28-6486	IBM OS/VS COBOL COMPILER PROGRAM LOGIC PROGRAM NUMBERS:
**SC 28-6433	5740-CB1 IBM SYSTEM/360 OPERATING SYSTEM TIME SHARING OPTION COBDL PROMPTER TERMINAL USER'S GUIDE AND REFERENCE INFORMATION
**SC28-6434	PROGRAM NUMBER 5734-CP1 IBM SYSTEM/360 OPERATING SYSTEM (TIME SHARING OPTION) COBOL PROMPTER INSTALLATION REFERENCE NATERIAL 5734-CP1
**GC 28-6435	IBM SYSTEM/360 OPERATING SYSTEM (TIME SHARING OPTION) COBOL PROMPTER PROGRAM PRODUCT SPECIFICATIONS PROGRAM NUMBER 5734-CP1
**LYC7-5039	OS FULL COBOL COMPILER VERSION 3 AND TSO COBOL PROMPTER: PROGRAM LISTINGS, PROG. NOS. 5734-CP1, 5734-CB3
**LYC7-5040	IBM SYSTEM/360 OPERATING SYSTEM - TIME SHARING OPTION COBOL PROMPTER - PROGRAM NUMBERS 5734-CP1, 5734-CB3
**LY28-6406	SYSTEM/360 OPERATING SYSTEM TIME SHARING OPTION COBOL PROMPTER PROGRAM LOGIC MANUAL, PROGRAM NUMBER 5734-CP1
**SC28-6469	IBM VM/370 CMS USER'S GUIDE FOR COBOL, PROG. NOS. 5734-CB2, 5734-LM2
25 FORTRAN	
**GC28-6884	IBM FORTRAN PROGRAM PRODUCTS FOR OS AND THE CMS COMPONENT OF VM/370: GENERAL INFORMATION, PROG. NOS. 5734-F01,2,3,5
**SC28-6859	-LM 1, 3, -CP 3 CODE AND GO FORTRAN PROCESSOR FOR OS & VM/370 (CMS):
**LY28-6846	INSTALLATION REFERENCE MATERIAL, PROG. NO. 5734-F01 CODE AND GO FORTRAN PROCESSOR FOR OS & VM/370 (CMS):
**5C28-6853	PROGRAM LOGIC, PROG. NO. 5734-F01 IBM OS CODE AND GO FORTRAN AND FORTRAN IV (G1) PROGRAMMER'S
**GC28-6893	GUIDE, PROG. NOS. 5734-F01, 2, -LM1 CODE AND GO FORTRAN FOR OS AND VM/370 (CMS) DECRAM NUMBER 5724-F01 - RUNCTIONAL DESCRIPTION
**LYC7-5036	PROGRAM NUMBER 5734-F01 - FUNCTIONAL DESCRIPTION IBM SYSTEM/360/370 CODE AND GO FORTRAN COMPILER - LISTINGS, PROG. PROD. 5734-F01
**GC28-6854	FORTRAN IV (G1) PROCESSOR FOR OS & VM/370 (CMS): PROG. PROD. 5734-FO2 SPECIFICATIONS
**SC28-6856	FORTRAN IV (G1) PROCESSOR AND TSO FORTRAN PROMPTER FOR OS AND VM/370 (CMS): INSTALLATION REFERENCE MATERIAL, PROG. NOS. 5734-F02, 5734-CP3
**LYC7-5021	SYSTEM/360 OPERATING SYSTEM FORTRAN IV (G1) COMPILER MICROFICHE LISTINGS, PROG. PROD. 5734-F02
**LY 28-6856	FORTRAN IV (G1) COMPILER FOR OS & VM/370 (CMS): PROGRAM LOGIC, PROG. NO. 5734-FO2

**GC 28-6862	IBM SYSTEM/360 OPERATING SYSTEM: FORTRAN IV (H EXTENDED) COMPILER PROGRAM PRODUCT SPECIFICATIONS
**GC28-6847	PROGRAM NUMBER 5734-F03 IBM SYSTEM/360 OPERATING SYSTEM FORTRAN IV LIBRARY (MOD II) PROGRAM NUMBER 5734-LM3
**GC28-6863	OS FORTRAN IV LIBRARY (MOD II) - PPS - PROG. NO. 5734-LM3
**SC 28-6852	IBM SYSTEM/360 OPERATING SYSTEM: FORTRAN IV (H EXTENDED) COMPILER, PROGRAMMER'S GUIDE - PROGRAM NUMBER 5734-FD3 5734-LM3
**SC 28-6861	FORTRAN IV (H EXTENDED) COMPILER AND FORTRAN LIBRARY (MOD II) FOR OS & VM/370 (CMS): INSTALLATION REFERENCE MATERIAL, PROG. NOS. 5734-F03, 5734-LM3
**SC28-6865	IBM OS FORTRAN IV (H EXTENDED) COMPILER AND LIBRARY (NOD II) MESSAGES, PROG. NOS. 5734-F03,LM3
**LY28-6403	IBM SYSTEM'360 OPERATING SYSTEM: FORTRAN IV (H EXTENDED) COMPILER, PROGRAM LOGIC MANUAL, PROGRAM NUMBER 5734-FD3
**LYC7-5019	IBM SYSTEM/360/370 FORTRAN IV H EXTENDED COMPILER - LISTINGS, PROG. PROD. 5734-F03
**LY28-6409	IBM SYSTEM/360 OPERATING SYSTEM FORTRAN IV LIBRARY MOD II PROGRAM LOGIC MANUAL, PROGRAM NUMBER 5734-LM3
**LYC7-5020	IBM SYSTEM/360/370 FORTRAN IV LIBRARY MOD II - LISTINGS PROG. PROD. 5734-LM3
**SC28-6868	IBM SYSTEM/360 OPERATING SYSTEM FORTRAN IV (H EXTENDED PLUS COMPILER & LIBRARY USER SUPPLEMENT - PROGRAM NUMBER 5799-AAW
**LY28-6415	IBM SYSTEM/360 OPERATING SYSTEM FORTRAN IV (H EXTENDED PLUS) COMPILER AND LIBRARY PROGRAM LOGIC SUPPLEMENT (PROGRAMMING REQUEST FOR PRICE QUOTATION)
	PROGRAM NUMBER 5799-AAW
**LYC7-5042	SYSTEM/360 OPERATING SYSTEM FORTRAN H EXTENDED PLUS MICROFICHE - PROGRAM NUMBER 5799-AAW
**GC28-6881	FORTRAN INTERACTIVE DEBUG FOR OS(TSO) AND VM/370(CMS) PROGRAM PRODUCT DESIGN OBJECTIVES, PROG. NO. 5734-F05
**SC28-6885	FORTRAN INTERACTIVE DEBUG FOR OS (TSO) & VM/370 (CHS): TERMINAL USER'S GUIDE, PROG. NO. 5734-FO5
**SC28-6886	FORTRAN INTERACTIVE DEBUG FOR OS (TSO) & VM/370 (CMS): INSTALLATION REFERENCE MATERIAL, PROG. NO. 5734-F05
**GC28-6888	FORTRAN INTERACTIVE DEBUG FOR OS (TSO) & VM/370 (CMS): PROG. PROD. 5734-FO5 SPECIFICATIONS
**SX28-8193	IBM FORTRAN INTERACTIVE DEBUG FOR OS (TSO) AND VM/370 (CMS) Reference Card - program number 5734-605
**GC28-6844	IBM SYSTEM/360 OPERATING SYSTEM FORTRAN IV LIBRARY MOD 1 DESIGN OBJECTIVES - PROGRAM NUMBER 5734-LM1
**SC28-6858	FORTRAN IV LIBRARY (MOD I) FOR OS & VM/370 (CMS): INSTALLATION REFERENCE MATERIAL, PROGRAM NUMBER 5734-LM1
**SC28-6864	FORTRAN IV MATHEMATICAL AND SERVICE SUBPROGRANS: SUPPLEMENT FOR MOD I & MOD II LIBRARIES, PROG. NOS. 5734-LM1, 5734-LM3
**GC28-6894	FORTRAN IV LIBRARY (MOD I) FOR OS & VM/370 (CMS), PROG. PROD. 5734-LM1 FUNCTIONAL DESCRIPTION
**LYC7-5022 **LY28-6408	OS 360/370 FORTRAN IV LIBR. MOD I LISTING, P.P. NO. 5734-LM1 FORTRAN IV LIBRARY (MOD I) FOR OS & VM/370 (CMS): PROGRAM LOGIC MANUAL, PROGRAM NUMBER 5734-LM1
**GC28-6872	SYSTEM/360 DISK OPERATING SYSTEM FORTRAN IV LIBRARY, OPTION 1 - PROGRAM PRODUCT DESIGN OBJECTIVE PROGRAM NUMBER 5746-LM3
**GC28-6882	DISK OPERATING SYSTEM FORTRAN IV LIBRARY OPTION 1 - PROGRAM PRODUCT SPECIFICATIONS - PROGRAM NUMBER 5746-LM3
**SC28-6883	DOS FORTRAN IV LIBRARY OPTION/PROGRAMMERS'S GUIDE SUPPLEMENT - PROGRAM PRODUCT 5746-LM3
**LYC7-5044 **SC28-6842	DOS FORTRAN IV LIBRARY OPT 1, LISTINGS - PROG. NO. 5746-LM3 IBM SYSTEM/360 OPERATING SYSTEM (TIME SHARING OPTION)
	CODE AND GO FORTRAN PROCESSOR-TERMINAL USER'S GUIDE PROGRAM NUMBERS 5734-F01, 5734-LM1
**SC28-6855	OS (TSO) TERMINAL USER'S SUPPLEMENT FOR FORTRAN IV (G1) PROCESSOR AND TSO FORTRAN PROMPTER, 5734-F02,- CP3, -LM1
**SC28-6856	FORTRAN IV (G1) PROCESSOR AND TSO FORTRAN PROMPTER FOR OS AND VM/370 (CMS): INSTALLATION REFERENCE MATERIAL, PROG. NOS. 5734-F02, 5734-CP3
**SC 28-6891	IBM VM/370 (CMS) TERMINAL USER'S GUIDE FOR FORTRAN IV PROGRAM PRODUCTS 5734-F01, -F02, -F03, -LM1, & -LM3
28 RPG, RPG II	
**GB21-1566	S/370 RPG II ANALYSIS AND DOCUMENTATION AID - 5798-CDL, NOTICE
**SB21-1567	S/370 RPG II ANALYSIS AND DOCUMENTATION AID - FDP 5798-CDL, DESCRIPTION/OPERATIONS

.

**LB21-1568	S/370 RPG II ANALYSIS AND DOCUMENTATION AID - FDP 5798-CDL, SYSTEMS GUIDE
**GB21-1386	DBOMP INTERFACE FOR RPG II - SYSTEM/370 DOS/VS - FDP 5798-BDZ, NOTICE
**SB21-1387	DBOMP INTERFACE FOR RPG II - SYSTEM/370 DOS/VS (5798-BDZ) FDP 5798-BDZ DESCRIPTION/OPERATIONS
**LB21-1388	DBOMP INTERFACE FOR RPG II - SYSTEM/370 DOS/VS (5798-BDZ) FDP SYSTEMS GUIDE
**GC21-5028	IBM DISK OPERATING SYSTEM RPG II PROGRAM PRODUCT SPECIFICATIONS PROGRAM NUMBER 5736-RG1
**GC 21-5021	IBM DOS RPG II GENERAL INFORMATION MANUAL PROGRAM NUMBER 5736-RG1
**SC 21-5005 **LY 21-0014	IBM DOS RPG II LANGUAGE, PROG. NO. 5736-RG1 IBM DOS RPG II LANGUAGE PROGRAM LOGIC MANUAL
**LYB1-0450 **GC21-5052	PROGRAM NUMBER 5736-RG1 S/360 DOS RPG II COMPILER, LISTINGS, PROG. PROD. 5736-RG1 IBM DISK OPERATING SYSTEM RPG II AUTO REPORT FEATURE GENERAL INFORMATION MANUAL - PROGRAM NUMBER 5736-RG1
**SC21-5056	IBM DOS RPG II AUTO REPORT FEATURE - REFERENCE MANUAL PROGRAM NUMBER 5736-RG1
**SC28-6486	IBM DOS RPG II COMPILER & AUTO REPORT FEATURE INSTALLATION REFERENCE MATERIAL - PROGRAM NUMBER 5736-RG1
**LYC7-1317	IBM DISK OPERATING SYSTEM REPORT PROGRAM GENERATOR II AUTO REPORT FEATURE - PROGRAM LISTINGS - PROGRAM NUMBER 5736-RG1
<u>29 PL/I</u>	
**GC 33-0041	OS/ PL/I CHECKOUT COMPILER, VERSION 1 RELEASE 2: PROGRAM PRODUCT 5734-PL2 DESIGN OBJECTIVES
**GC33-0048	OS PL/I CHECKOUT COMPILER, VERSION 1 RELEASE 2 MODIFICATION 1: PROGRAM PRODUCT 5734-PL2 DESIGN OBJECTIVES
**GC 33-0030	OS PL/I CHECKOUT COMPILER - PROGRAM PRODUCT SPECIFICATIONS PROGRAM NUMBER 5734-PL2
**GC 33-0003	OS PL/I CHECKOUT COMPILER: GENERAL INFORMATION PROG. NOS. 5734-PL2, 5734-LM5
**SC33-0007	SYSTEM/360 OPERATING SYSTEM PL/I CHECKOUT COMPILER PROGRAMMER'S GUIDE - PROGRAM NUMBERS 5734-PL2, 5734-LN5
**SC33-0031	OS PL/I CHECKOUT COMPILER: INSTALLATION - PROGRAM PRODUCTS 5734-PL2 AND 5734-LM5
**SC33-0032	SYSTEM/360 OPERATING SYSTEM PL/I CHECKOUT COMPILER EXECUTION LOGIC MANUAL - PROGRAM NUMBERS 5734-PL2
**SC33-0034	5734-LM5 SYSTEM/360 OPERATING SYSTEM PL/I CHECKOUT COMPILER: MESSAGES MANUAL - PROGRAM NUMBERS 5734-PL2, 5734-LM5
**SC33-0047	OS PL/I CHECKOUT COMPILER: CMS USER'S GUIDE - PROGRAM NUMBERS: 5734-PL2,5734-LM5
**SC33-0033	OS PL/I CHECKOUT COMPILER: TSO USER'S GUIDE - PROGRAM NUMBER 5734-PL2, 5734-LN5
**LY33-6013	OS PL/I CHECKOUT COMPILER: PROGRAM LOGIC VOLUME 1 OF 2, PROGRAM NUMBER 5734-PL2
**LY33-6014	SYSTEM/360 OPERATING SYSTEM PL/I CHECKOUT COMPILER PROGRAM LOGIC, VOLUME 2 OF 2 - PROGRAM NUMBER 5734-PL2
**LYC7-2500	SYSTEM/360 OPERATING SYSTEM PL/I CHECKOUT COMPILER PROGRAM LISTING - PROGRAM NUMBER 5734-PL2
**5X33-6002	OS PL/I CHECKOUT AND OPTIMIZING COMPILERS: KEYWORDS REFERENCE SUMMARY, PROG. NOS. 5734-PL1, -PL2, -PL3
**SX33-6005	OS PL/I CHECKOUT AND OPTIMIZING COMPILERS: TERMINAL COMMANDS AND COMPILER OPTIONS REFERENCE SUMMARY-PROG. NOS. 5734-PL1, PL2, PL3
**GC33-0009	OS PL/I CHECKOUT AND OPTIMIZING COMPILERS: LANGUAGE REFER- ENCE MANUAL, PROG. NOS. 5734-PL1-2, LM4-5 (ALL - 5734-PL3)
**GC 33-0001	OS PL/I OPTIMIZING COMPILER: GENERAL INFORMATION MANUAL PROGRAM NUMBER 5734-PL1
**GC 33-0022	SYSTEM/360 OS PL/I OPTIMIZING COMPILER PROGRAM PRODUCT SPECIFICATIONS - PROGRAM NUMBER 5734-PL1
**SC 33-0006	OS PL/I OPTIMIZING COMPILER - PROGRAMMER'S GUIDE PROGRAM NUMBERS 5734-PL1, 5734-LN4, 5734-LM5
**SC33-0025	OS PL/I OPTIMIZING COMPILER: EXECUTION LOGIC PROGRAM NOS. 5734-PL1, 5734-LM4 AND 5734-LM5
**SC33-0027	OPERATING SYSTEM PL/I OPTIMIZING COMPILER: MESSAGES PROG. NOS. 5734-PL1, 5734-LM5
•**SC33-0026	OS PL/I OPTINIZING COMPILER: INSTALLATION - PROGRAM NUMBERS 5734-PL1, 5734-LM4, AND 5734-LM5 NOTE: THESE PRODUCTS ARE ALSO DISTRIBUTED AS COMPLETE PACKAGE 5734-PL3
	WTO DIDITION AD COULDIN LUCUWED DIDALED

** SC 33-0037	OS PL/I OPTIMIZING COMPILER: CMS USERS GUIDE - PROGRAM
**SC 33-0029	NUMBER 5734-PL1 OS PL/I OPTIMIZING COMPILER: TSO USER'S GUIDE
*******	PROG. NOS. $5734-PL1$, $-LM4$, $-LM5$ (ALL = $5734-PL3$)
**LYC7-2506	SYSTEM/360 OPERATING SYSTEM PL/I OPTIMIZING COMPILER MICROFICHE LISTINGS - PROGRAM NUMBER 5734-PL1
**LY33-6007	OS PL/I OPTIMIZING COMPILER: PROGRAM LOGIC MANUAL PROGRAM NUMBER 5734-PL1
**GC33-0023	OS PL/I RESIDENT LIBRARY - PROGRAM PRODUCT SPECIFICATIONS PROGRAM NUMBER 5734-LM4
**LYC7-2504	SYSTEM/360 OPERATING SYSTEM PL/I RESIDENT LIBRARY
**LY33-6008	MICROFICHE - PROGRAM NUMBER 5734-LM4 SYSTEM/360 OPERATING, SYSTEM PL/I RESIDENT LIBRARY:
**GC 33-0024	PROGRAM LOGIC MANUAL - PROGRAM NUMBER 5734-LM4 OS PL/I TRANSIENT LIBRARY - PROGRAM PRODUCT SPECIFICATIONS
**LYC7-2505	PROGRAM NUMBER 5734-LM5
**LY33-6009	OS PL/I TRANSIENT LIBRARY - MICROFICHE, PROG. NO. 5734-LN5 OS PL/I TRANSIENT LIBRARY: PROGRAM LOGIC MANUAL
**GC33-0036	PROGRAM NUMBER 5734-LM5 PL/I UNDER CMS - PROGRAM PRODUCT DESIGN OBJECTIVES:
	PL/I OPTIMIZING COMPILER, PROG. NO. 5734-PL1
	PL/I RESIDENT LIBRARY, PROG. NO. 5734-LM4
**GC 33-0046	PL/I TRANSIENT LIBRARY, PROG. NO. 5734-LM5 DOS PL/I OPTIMIZING COMPILER, RESIDENT LIBRARY & TRANSIENT
**GC 33-0004	LIBRARY: PROG. PRODS. 5736-PL1, LM4, LM5, DESIGN OBJECTIVES DOS PL/I OPTIMIZING COMPILER: GENERAL INFORMATION MANUAL -
	PROG. PROD. 5736-PL1
**GC33-0010	DOS PL/I OPTINIZING COMPILER PROGRAM PRODUCT DESIGN OBJECTIVES - PROGRAM NUMBER 5736-PL1
**GC33-0016	DOS PL/I OPTIMIZING COMPILER PROGRAM PRODUCT SPECIFICATIONS
**GC33~0005	PROGRAM NUMBER 5736-PL1 DOS PL/I OPTIMIZING COMPILER: LANGUAGE REFERENCE MANUAL
**5C33-0008	PROGRAM NOS. 5736-PL1, AND 5736-PL3 DOS PL/I OPTIMIZING COMPILER: PROGRAMMER'S GUIDE - PROGRAM
	PRODUCTS 5736-PL1, 5736-LM4 AND 5736-LM5
**SC33-0019	DISK OPERATING SYSTEM/360 PL/I OPTIMIZING COMPILER: EXECUTION LOGIC PROGRAM NUMBERS 5736-PL1, 5736-LN4,
**SC 33-0020	5736-LM5 DOS PL/I OPTIMIZING COMPILER: INSTALLATION
	PROGRAM NOS. 5736-PL1,LM4,LM5
**SC33-0021	DOS PL/I OPTIMIZING COMPILER: MESSAGES MANUAL, PROG. PROD. 5736-PL1, 5736-LM5
**SX33-6001	DISK OPERATING SYSTEM/360 REFERENCE CARD PL/I OPTIMIZING COMPILER KEYWORDS
**LYC7-2503	DISK OPERATING SYSTEM/360 PL/I OPTIMIZING COMPILER
**L¥33-6010	ASSEMBLY LISTING MICROFICHE - PROGRAM NUMBER 5736-PL1 DOS PL/1 OPTIMIZING COMPILER: PROGRAM LOGIC PROGRAM PRODUCT
**GC33-0017	5736-PL1 Dos pl/i resident library program product specifications
**LYC7-2501	PROGRAM PRODUCT 5736-LN4 (5736-PL3) DISK OPERATING SYSTEM/360
	PL/I RESIDENT LIBRARY - ASSEMBLY LISTING MICROFICHE PROGRAM NUMBER 5736-LM4
**LY 33-60 11	DOS PL/1 RESIDENT LIBRARY: PROGRAM LOGIC MANUAL
**GC33-0018	PROGRAM NUMBER 5736-LM4 DOS PL/I TRANSIENT LIBRARY: PROG. PROD. 5736-LM5 (5736-PL3)
**SC 33-0035	SPECIFICATIONS Dos pl/I transient library messages, prog. prod. 5736-lm5
**LYC7-2502	DISK OPERATING SYSTEM/360 PL/I TRANSIENT LIBRARY
**LY 33-60 12	ASSEMBLY LISTING MICROFICHE - PROGRAM NUMBER 5736-LM5 Dos pl/i transient library - program logic manual
	PROGRAM NUMBER 5736-LM5
30 Access Method	s, Data Management, Storage/Communications Control Programs
**GH20-4283	DATA BASE DESIGN AID (DBDA) PPDO - PROG. NO. 5748-XX4
**GB 21-100 2	DOS/VS DASD DEVICE INDEPENDENCE OPEN (DI OPEN)
**SB21-1003	AVAILABILITY NOTICE - FDP # 5798-AWH DOS/VS DASD DEVICE INDEPENDENCE OPEN (DI OPEN) PROGRAM
**LB21-1004	DESCRIPTION/OPERATIONS MANUAL - FDP NUMBER 5798-AWH DOS/VS DASD DEVICE INDEPENDENCE OPEN (DI OPEN) SYSTEMS GUIDE
**GB21-1456	FDP NUMBER 5798-AWH EXTENDING SEQUENTIAL DISK FILES FOR DOS/VS - FDP 5798-CBN,
	NOTICE
**SB21-1457	EXTENDING SEQUENTIAL DISK FILES FOR DOS/VS - FDP 5798-CBN DESCRIPTION/OPERATIONS
**LB21-1458	EXTENDING SEQUENTIAL DISK FILES FOR DOS/VS - FDP 5798-CBN, SYSTEMS GUIDE

**GB21-0411	GRAPHPAK - INTERACTIVE GRAPHICS PACKAGE FOR APL/360
**SB21-0412	PROG. NO. 5798-AGK - FDP AVAILABILITY NOTICE Graphpak - Interactive graphics package for Apl/360
	FIELD DEVELOPED PROGRAM DESCRIPTION/OPERATIONS MANUAL
	PROGRAM NUMBER 5798-AGK
**LB21-0413	GRAPHPAK - INTERACTIVE GRAPHICS PACKAGE FOR APL/360 FIELD DEVELOPED PROGRAM-SYSTEMS GUIDE
	PROGRAM NUMBER 5798-AGK
**GH 20 - 1 20 7	TELECOMMUNICATIONS CONTROL SYSTEM (TCS) CONCEPTS AND
	FACILITIES MANUAL - PROGRAM PRODUCT 5734-F31
** SH20-1208	TELECOMMUNICATIONS CONTROL SYSTEM (TCS) PROGRAMMER'S GUIDE AND REFERENCE MANUAL - PROGRAM PRODUCT 5734-F31
**SH20-1209	TELECOMMUNICATIONS CONTROL SYSTEM (TCS) OPERATIONS GUIDE,
	PROGRAM NUMBER 5734-F31
**GH 20-4324	IBM TELECOMMUNICATIONS CONTROL SYSTEM (TCS) SPECIFICATIONS
**LY20-0842	PROGRAM PRODUCT 5734-F31 TELECOMMUNICATIONS CONTROL SYSTEM (TCS) LOGIC MANUAL FEATURE
1120 0042	NUMBER 8112 - PROGRAM NUMBER 5734-F31
**LY 20-2080	TELECOMMUNICATIONS CONTROL SYSTEM (TCS) PROGRAMMING
	RPQEF0378, - PROG. NO. 5799-AKL, LOGIC
**GB21-1546 **SB21-1547	1400 COMPATABILITY ACCESS ROUTINE - FDP 5798-CDB, NOTICE
++3B21-1347	1400 COMPATABILITY ACCESS ROUTINE - FDP 5798-CDB, DESCRIPTION/OPERATIONS
**GB21-0686	DOS 2311/14/19 - 3330 DASD DEVICE INDEPENDENCE ROUTINES
	AVAILABILITY NOTICE - FDP NUMBER 5798-ALK
**SB21-0687	DOS 2311/14/19-3330 DASD DEVICE INDEPENDENCE ROUTINES
**LB21-0688	PROGRAM DESCRIPTION/OPERATIONS MANUAL - FDP NUMBER 5798-ALK DOS 2311/14/19-3330 DASD DEVICE INDEPENDENCE ROUTINES
	SYSTEMS GUIDE - FDP NUNBER 5798-ALK
**SC 28-6689	USER'S GUIDE FOR THE IBM 2947 MODEL 4 CHECK COLLECTION
	CONTROLLER ASSEMBLY FACILITIES, PROGRAMMING - PRPQ P88003
**GB21-0761	PROGRAM NUMBER 5799-AAH STREAM - A 3270 INFORMATION DISPLAY SYSTEM PROGRAMMING AID
***GD21**0701	FOR SYSTEM/360, 370: FDP 5798-ANE, NOTICE
**SB21-0762	STREAM - A3270 INFORMATION DISPLAY SYSTEM PROGRAMMING AID
	FOR SYSTEM/360, 370 PROGRAM DESCRIPTION/OPERATIONS MANUAL
**LB21-0763	FDP NUMBER 5798-ANE STREAM - A3270 INFORMATION DISPLAY SYSTEM PROGRAMMING AID
DET UTOS	FOR SYSTEM/360,370 SYSTEMS GUIDE - FDP NUMBER 5798-ANE
**GB21-0740	DOS 3330 DATA SET CONVERSION AID AVAILABILITY NOTICE - FDP
**SB21-0741	NUMBER 5798-AMN DOS 3330 DATA SET CONVERSION AID PROGRAM
	DESCRIPTION/OPERATIONS MANUAL - FDP NUMBER 5798-AMN
**LB21-0742	DOS 3330 DATA SET CONVERSION AID SYSTEMS GUIDE - FDP NUMBER
**GB21-1291	5798-AMN 3330 DEVICE SUPPORT EXTENDED-S/370 OS/MFT/MVT
	FDP 5798-BCE NOTICE
**SB21-1292	3330 DEVICE SUPPORT EXTENDED S/370 OS/MFT/MVT
**GH 20-4376	FDP 5798-BCE DESCRIPTION/OPERATIONS 3333/3330 DISK STORAGE SERIES MODEL 11 SUPPORT FOR DOS/VS
······································	PROGRAM NUMBER 5799-WHZ PRPQ EF4346
**GB21-1134	AUTOMATIC LINE SPEED SELECTION FOR IBM 3704/3705
**0001-1105	FDP 5798-AYR, NOTICE
**SB21-1135	AUTOMATIC LINE SPEED SELECTION FOR 3704/3705 FDP 5798-AYR DESCRIPTION/OPERATIONS
**LB21-1136	AUTOMATIC LINE SPEED SELECTION FOR IBM 3704/3705
	FDP 5798-AYR SYSTEMS GUIDE
**LJD2-4106	3704/5 EMULATOR PRPO P85004 SIX BIT TRANSCODE - PROGRAM NUMBER 5799-AGA
**LY30-3004	GENERATION AND LOGIC MANUAL FOR PROGRAMMING RPQ P85007
	SPECIAL START-STOP LINE CONTROL FOR IBM 3704 & 3705
**LY30-3005	EMULATION PROGRAM, PROG. NO. 5799-AGK
** 11 30-3003	GENERATION AND LOGIC MANUAL FOR PROGRAMMING RPQ P85004, SIX BIT TRANSCODE FOR IBM 3705 EMULATION PROGRAM
	PROGRAM NO. 5799-AGA
**LJ D2-4107	3705/4 EP PRPQ P85007 SPECIAL START-STOP - PROGRAM NUMBER
**LY 30 - 30 23	5799-AGK IBM 3704 AND 3705 EMULATION PROGRAM GENERATION AND LOGIC
··J0723	MANUAL FOR PROGRAMMING RPQ P85010, TELEGRAPH FULL - DUPLEX
	LINE CONTROL - PROG. NO. 5799-AGN
**GJD2-4112	3705 USASCII TRNASPARENCY (PRPQ P85003) MICROFICHE,
**LY 30-3010	PROG. NO. 5799-AFZ 3704 & 3705 EMULATION PROGRAM GENERATION & LOGIC MANUAL FOR
	PROGRAMMING RPQ P85003 USASCII TRANSPARENCY BSC LINE CONTROL
	PROGRAM NUMBER 5799-AFZ
**LY30-3009	IBM 3705 EMULATION PROGRAM GENERATION AND LOGIC MANUAL FOR
	PROGRAMMING RPQ P85005, SPECIAL SYNCHRONOUS LINE CONTROL PROGRAM NO. 5799-AFY

**L¥30-3016	IBM 3705 EMULATION PROGRAM GENERATION AND LOGIC MANUAL FOR PROGRAMMING RPQ P85015, VIRTUAL 50 LINE SUPPORT - PROG. NO. 5799-AKC
**GB21-1342	3890 DOS/VS APPLICATION/INSTALLATION SUPPORT (5798-BDC)
**SB21-1343	FDP AVAILABILITY NOTICE 3890 DOS/VS APPLICATION/INSTALLATION SUPPORT - FDP 5798-BDC,
	DESCRIPTION/OPERATIONS
21 CIIDDODM DDO	CDANC

31 SUPPORT PROGRAMS

**SH20-1568	AUDIT	SOURCE	CODE	COMPARE	OS/VS	-	IUP	5796-PDH,	PDOM
-------------	-------	--------	------	---------	-------	---	-----	-----------	------

<u>32 Utilities</u>

**GC 28- 675 8	IBM SYSTEM/360 OPERATING SYSTEM DATA SET UTILITIES SUPPORT FOR ASC II (PPDO) PROG. NO. 5734-UT2
**GC 2 8-6759	OS/MFT, OS/MVT, AND OS/VS DATA SET UTILITIES SUPPORT FOR ASCII - PPS - PROG. NO. 5734-UT2
**SC28-6760	OS/MFT, OS/MVT, AND OS/VS DATA SET UTILITIES SUPPORT FOR ASCII: USER'S GUIDE, PROG. NO. 5734-UT2
**LYC7-2301	SYSTEM/360 OPERATING SYSTEM ASCII UTILITIES ASSEMBLY LISTING MICROFICHE - PROGRAM PRODUCT - PROGRAM NUMBER 5734-UT2
**LY 28-6761	OS/MFT, OS/MVT, AND OS/VS DATA SET UTILITIES SUPPORT FOR ASCII: LOGIC MANUAL, PROG. NO. 5734-UT2
**SH 20-1558	DOS DBDUMP UTILITY PROGRAM FOR VANDL/I AND DL/I - PROG. NO. 5796-AFY DESCRIPTION/OPERATIONS
**G320-8107	DOS DEDUMP UTILITY PROGRAM PRODUCTIVITY AID FOR DOS DATA BASE APPLICATION PROGRAM TESTING (VANDL/I OR DL/I) INSTALLED AT SAGNER INC., FREDERICK, MD.
**GB21-0857	OS/DITTO AVAILABILITY NOTICE - FDP NUMBER 5798-ARD
**SB21-0858	OS/DITTO PROGRAM DESCRIPTION/OPERATIONS MANUAL - FDP NUMBER 5798-ARD
**LB21-0859	OS/DITTO SYSTEMS GUIDE - FDP NUMBER 5798-ARD
**GB21-0875	DOS/DITTO FOR SYSTEM/360, 370 AVAILABILITY NOTICE - PDP NUMBER 5798-ARN
**SB21-0876	DOS/DITTO FOR SYSTEM/360, 370 PROGRAM DESCRIPTION/OPERATIONS MANUAL - FDP NUMBER 5798-ARN
**LB21-0877	DOS/DITTO FOR SYSTEM/360, 370 SYSTEMS GUIDE - FDP NUMBER 5798-ARN
**GB21-0890	DOS FILE GENERATION UTILITY AVAILABILITY NOTICE - FDP NUMBER 5798-ARX
**SB21-0891	DOS FILE GENERATION UTILITY PDOM - FDP NUMBER 5798-ARX
**LB21-0892	DOS FILE GENERATION UTILITY SYSTEMS GUIDE - FDP NUMBER 5798-ARX
**SC28-6765	OS/MVT AND OS/VS2 TSO DATA UTILITIES: COPY, FORMAT, LIST & MERGE: USER'S GUIDE AND REFERENCE, PROG. NO. 5734-UT1
**SC28-6767	OS/MVT AND OS/VS2 TSO DATA UTILITIES: COPY, FORMAT, LIST, MERGE SYSTEM INFORMATION PROGRAM PRODUCT - PROGRAM NUMBER 5734-UT1
**GC 28-6768	OS/MVT AND OS/VS2 TSO DATA UTILITIES: COPY, FORMAT, LIST, & MERGE - PPS - PROG. NO. 5734-UT1
**LYC7-2300	ASSEMBLY LISTING MICROFICHE FOR TSO DATA UTILITIES - PROGRAM PRODUCT 5734-UT1
**LY28-6766	OS/MVT AND OS/VS2 DATA UTILITIES: COPY, FORMAT, LIST, MERGE: LOGIC MANUAL, PROG. NO. 5734-UT1
**GB21-1195	UTILITY DATA REDUCTION SUBROUTINES FOR S/360-370 FDP 5798-AZW, NOTICE
**SB21-1196	UTILITY DATA REDUCTION SUBROUTINES FOR S/360-370 FDP 5798-AZW DESCRIPTIONS/OPERATIONS
**LB21-1197	UTILITY DATA REDUCTION SUBROUTINES FOR S/360-370 FDP 5798-AZW, SYSTEMS GUIDE
**SC21-5014	OS IBM 1288 BASIC UNFORMATTED READ SYSTEM: A DATA CAPTURE UTILITY PROGRAM, PROG. NO. 5734-UT3
**GC21-5068	PROGRAM PRODUCT FUNCTIONAL DESCRIPTION FOR IBM 1288 BASIC UNFORMATTED READ SYSTEM (NFT/MVT/VS1/VS2) PROG. NO. 5734-UT3
**LY21-0022	IBM 1288 BASIC UNFORMATTED READ SYSTEM (MFT/MVT/VS1/VS2): LOGIC MANUAL, PROG. NO. 5734-UT3
**sc21-5013	DOS IBM 1288 BASIC UNFORMATTED READ SYSTEM: A DATA CAPTURE UTILITY PROGRAM, PROG. NO. 5736-UT1
**GC21-50.67	PROGRAM PRODUCT FUNCTIONAL DESCRIPTION FOR IBM DOS 1288 BASIC UNFORMATTED READ SYSTEM - PROGRAM PRODUCT NUMBER 5736-UT1
**LY21-0021	IBM SYSTEM/360 IBM 1288 BASIC UNFORMATTED READ SYSTEM PROGRAM LOGIC MANUAL PROGRAM NUMBER 5736-UT1
**G320-8106	2927 DUAL PRINTER UTILITY PROGRAM - IUP 5796-AFK, RELEASE Notice
**SH20-1564	3525 GENERAL PURPOSE UTILITIES -IUP 5796-AGE, PDOM

33 Sort/Merge

**GC 33-40 31	OS/VS SORT/MERGE PROGRAM PRODUCT 5740-SM1 DESIGN OBJECTIVES
**GC 33-4032	OS/VS SORT/MERGE: PROG. PROD. 5740-SM1 SPECIFICATIONS
**GC 33-4033	OS/VS SORT/MERGE GENERAL INFORMATION - PROGRAM PRODUCT
κ.	5740-SM1
**SC33-4034	OS/VS SORT/MERGE INSTALLATION REFERENCE MANUAL - PROG. PROD.
	5740-SM1
**SC 33-4035	OS/VS SORT/MERGE PROGRAMMER'S GUIDE
	PROGRAM PRODUCT 5740-SM1
**SX33-8001	OS/VS SORT/MERGE REFERENCE SUMMARY PROG. PROD. 5740-SM1
**LYC7-0904	OS/VS SORT/MERGE, LISTING - PROG. PROD. 5740-SM1
**LY33-8042	OS/VS SORT/MERGE LOGIC - PROG. PROD. 5740-SM1
**GC33-4017	IBM SYSTEM/360 DOS SORT MERGE DESIGN OBJECTIVES
	PROG. NO. 5743-SM1
**SC33-4018	DOS SORT/MERGE PROGRAMMER'S GUIDE - PROGRAM NUMBER 5743-SM1
**GC 33-4019	DOS SORT/MERGE SPECIFICATIONS - PROGRAM NUMBER 5743-SM1
**GC33-4020	IBM SYSTEM/360 DISK OPERATING SYSTEM SORT/MERGE
	GENERAL INFORMATION, PROGRAM NUMBER 5743-SM1
**SC33-4023	DOS SORT/MERGE INSTALLATION REFERENCE MANUAL
-	PROGRAM NUMBER 5743-SM1
**LYC7-0901	DOS\01-0 SORT/MERGE LISTINGS - PROGRAM PRODUCT 5743-SM1
**LY33-8039	DOS SORT/MERGE PROGRAM LOGIC MANUAL
	PROGRAM NUMBER 5743-SM1
**GC 33-4025	DOS/VS SORT/MERGE SPECIFICATIONS - PROGRAM NUMBER 5746-SM1
**SC33-4026	DOS/VS SORT/MERGE INSTALLATION REFERENCE MANUAL
	PROG. PROD. 5746-SM1
**GC33-4027	DOS/VS SORT/MERGE DESIGN OBJECTIVES - PROGRAM PRODUCT
	5746-SM1
**SC33-4028	DOS/VS SORT/MERGE PROGRAMMER'S GUIDE - PROGRAM PRODUCT
	5746-SM1
**GC33-4030	DOS/VS SORT/MERGE GENERAL INFORMATION - PROGRAM NUMBER
	5746-SM1
**LYC7-0903	DOS/VS SORT/MERGE 1.0 LISTING - PROGRAM PRODUCT 5746-SM1
**LY33-8038	DOS/VS SORT/MERGE LOGIC - PROGRAM NUMBER 5746-SM1
**GB21-1361	DOS/VS SORT FOR 1400 FILES FDP 5798-BDH, NOTICE
**5B21-1362	DOS/VS SORT FOR 1400 FILES FDP 5798-BDH,
	DESCRIPTION/OPERATIONS
**LB21-1363	DOS/VS SORT FOR 1400 FILES FDP 5798-BDH SYSTEMS GUIDE
**GB21-1376	CMS SORT FOR VM/370 FDP 5798-BDW, NOTICE
**SB21-1377	CMS SORT FOR VM/370 FDP 5798-BDW DESCRIPTION/OPERATIONS
**LB21-1378	CMS SORT FOR VM/370 FDP 5798-BDW SYSTEMS GUIDE
34 System Plant	ning, Generation, Installation, and SMF

<u>34 System Planning, Generation, Installation, and SMF</u>

**GB21-1513	POWER/VS AND PERFORMANCE ANALYZER FDP 5798-CDG, NOTICE
**SB21-1514	POWER/VS COST AND PERFORMANCE ANALYZER - FDP 5798-CDG,
	DESCRIPTION/OPERATIONS
**LB21-1515	POWER/VS COST AND PERFORMANCE ANALYZER
i.	FDP 5798-CDG, SYSTEMS GUIDE
**SH 20-1618	PEOPLES GAS LIGHT AND COKE COMPANY SMF GRAPHICAL ANALYSIS
	IUP 5796-AFP, DESCRIPTION/OPERATIONS
**G320-8127	SMF - GRAPHICAL ANALYSIS PROGRAM FOR SYSTEM/370 - IUP
	5796-AFP, NOTICE
**GB21-9893	VM/SGP STATISTICS GENERATING PACKAGE, REPORT BROCHURE, IUP 5796-PDD
**GB21-1404	VS/1 UTILIZATION MONITOR - FDP 5798-CAK, NOTICE

35 Emulation, Simulation

**GA 24-3595	IBM EMULATOR FOR HONEYWELL SERIES 200 ON SYSTEM/370 USING DOS AND DOS/VS (PRPQ): PLANNING GUIDE, PROG. NO. 5799-ADT
**GA 24-3604	EMULATOR FOR HONEYWELL SERIES 200 ON SYSTEM/370 USING DOS
**GH20-1153	AND DOS/VS (PRPQ), PROG. NO. 5799-ADT HONEYWELL SERIES 200 EMULATOR ON SYSTEM/370 USING DOS AND
**GJD1-4602	DOS/VS (PRPQ) - TRANSITION GUIDE, PROG. NO. 5799-ADT S/370 USING DOS/VS IBM EMULATOR POR HW S200, LISTINGS
**LY24-3606	PROG. NO. 5799-ADT IBM EMULATOR FOR HONEYWELL SERIES 200 ON SYSTEM/370 USING
**GA 24-3594	DOS & DOS/VS: LOGIC, PROG. NO. 5799-ADT IBM EMULATOR FOR RCA 301 ON SYSTEM/370 USING DOS AND DOS/VS
**GA24-3605	PLANNING GUIDE - PROGRAM NUMBER 5799-ADR IBM EMULATOR MANUAL FOR RCA 301 ON SYSTEM/370
**GH20-1152	USING DOS & DOS/VS, PROG. NO. 5799-ADR
	RCA 301 EMULATOR ON SYSTEM/370 USING DOS AND DOS/VS (PRPQ) - TRANSITION GUIDE, PROG. NO. 5799-ADR
**GJD1-4603	S/370 USING DOS/VS IBM EMULATOR FOR RCA 301, LISTINGS PROG. NO. 5799-ADR

10 CONTROL PROGRAM 14 CONTROL PROGRAM 15 CONTROL PROGRAM 15 CONTROL PROGRAM 15 CONTROL LANGUAGE 15 CONTROL CONTROL 15 CONTROL </th <th>**LY24-3607</th> <th>EMULATOR FOR RCA 301 ON SYSTEM/370 USING DOS & DOS/VS: LOGIC, PROG. NO. 5799-ADR</th>	**LY24-3607	EMULATOR FOR RCA 301 ON SYSTEM/370 USING DOS & DOS/VS: LOGIC, PROG. NO. 5799-ADR
 NOTICE ST98-CAG, NOTICE ST98-CAG, NOTICE NOTICE ST98-CAG, NOTICE NOTICE ST98-CAG, NOTICE NOTICE ST98-CAG, NOTICE NOTICE ST98-CAG, NOTICE NOTICE NOTICE ST98-CAG, NOTICE NOTICE ST98-CAG, NOTICE NOTICE ST98-CAG, NOTICE NOTICE ST98-CAG, NOTICE NOTICE ST98-CAG, NOTICE NOTICE ST98-CAG, NOTICE NOTICE ST98-CAG, NOTICE NOTICE ST98-CAG, NOTICE NOTICE ST98-CAG, NOTICE NOTICE ST98-CAG, NOTICE ST98-CAG, NOTICE ST98-CAG, NOTICE ST98-CAG, NOTICE ST98-CAG, NOTICE NOTICE ST98-CAG, NOTICE ST98-CAG, NOTICE ST99-CAG, NOTICE ST98-CAG, NOTICE ST99-CAG, NOTICE ST99-CA	<u>36 Control Progr</u>	
 **SS21-1414 DOS/NS FILE/DEFATIONS CONTROL LANGUAGE - PDP 5798-CAG, DESCRIPTION/OPERATIONS **SH20-1552 JOB CONTROL LANGUAGE BEDTOR - JUP 5796-PDC, UB CONTROL LANGUAGE BEDTOR - JUP 5796-PDC, NOTICE 27 BAS **G320-1542 JOB CONTROL LANGUAGE BEDTOR - JUP 5796-PDC, NOTICE 27 BAS **GH20-1639 DS/DC PRIVEP SYSTEM GENERAL/INFORMATION MANUAL, PROG. PROD. 5740-XXA **GH20-1639 DS/DC PRIVEP SYSTEM GENERAL/INFORMATION MANUAL, PROG. PROD. 5740-XXA **GH20-1631 THES DATA BASE/DATA CONTUNICATION DESCRIPTION/OPERATIONS **GH20-1631 THES DATA BASE/DATA CONTUNICATION DESCRIPTION/OPERATIONS **GH20-1631 TEST DATA GENERATORS INF STOLED DESCRIPTION/OPERATIONS **GH20-1531 TEST DATA GENERATORS INFORMATION NANUAL, PROG. PROD. 5740-XXA **GH20-1534 DOS/NS PENOTE JOB ENTER YORKSTATION PROGRAM NO. 5799-WIX **GH20-1574 DOS/NS PENOTE JOB ENTER YORKSTATION PROGRAM (PROGRAMMING PROVE DOS/NS PENOTE JOB ENTER YORKSTATION PROGRAM (PROGRAMMING ST99-WIX **SH20-1590 DOS/NS PENOTE JOB ENTER YORKSTATION PROGRAM (PROGRAMMING PROSSO PROSSO DEBATION & INSTALLATION GUIDE, PROG. NO. 5799-WIX **SH20-1590 DOS/NS PENOTE JOB ENTER YORKSTATION PROGRAM (PROGRAMMING RPOWFOSSO PENERATION SUPPORT PROF. THE IBM 2922 PDD F5798-BBY FERENCE - PROG. NO. 5799-WIX **SH20-1592 DOS/NS PENOTE JOB ENTER YORKSTATION SUPCORM (PROGRAMMING RPO PROSSO PENDER JOB ENTER YORKSTATION SUPCORM (PROGRAMMING RPO PROSSO PENDER JOB ENTER YORKSTATION SUPCORM (PROGRAMMING RPO PROF PENDER YORKSTATION SUPCORM (PROGRAMMING RPO PROF PROSSO PENDER JOB ENTER YORKSTATION SUPCORM (PROGRAMMING RPO PROF PENDER YORKSTATION SUPPORT PRO THE IBM 2922 PDD 5798-BBY 22 TIME SEMERICAL UNIVERSITY SYSTEM POR INTERACTIVE COMPUTING MUNDER 5796-AAT **SH20-1103 S/370 MCGILL UNIVERSITY SYSTEM POR INTERACTIVE COMPUTING M	**GB21-1413	NOTICE
 **SE20-152 JOB CONTROL LANGUAGE EDITOR - JUP 5796-PDC, DESCRIPTION/OPERATIONS **LV20-2664 JOB CONTROL LANGUAGE EDITOR: JUP 5796-PDC, NOTICE 22 BAS **G320-1539 DE/DC DEIVEP SYSTEM GENERAL/INFORMATION MANUAL, PROG. PROD. 5740-XXA **G420-1639 DE/DC DEIVEP SYSTEM GENERAL/INFORMATION MANUAL, PROG. PROD. 5740-XXA **G420-1631 THES DATA BASE/DATA COMMUNICATION DEIVER SYSTEM PROG. PROD. 5740-XXA **G420-1361 THEST DATA GENERATOR: JUP 5796-PDP DESCRIPTION/OPERATIONS **G420-1361 TEST DATA GENERATOR: JUP 5796-PDP DESCRIPTION/OPERATIONS **G420-1361 TEST DATA GENERATOR TOP SYSTEM/SOLO - JUP 5796-PDP P- NOTICE 23 Beneig JOB ENTLY **G420-1574 DOS/VS REMOTE JOB ENTEY WORKSTATION PROGRAM NO. 5796-PBP - NOTICE 24 Beneig JOB ENTLY **G420-1574 DOS/VS REMOTE JOB ENTEY WORKSTATION PROGRAM (PROGRAMING RPO PROSING OPERATIONS A RUNCE, PROG. NO. 5799-WIX **G420-1574 DOS/VS REMOTE JOB ENTEY WORKSTATION PROGRAM (PROGRAMING RPO PROSING OPERATIONS 6 INSTALLATION GUIDE, PROG. NO. 5799-WIX **G420-1592 DOS/VS REMOTE JOB ENTEY WORKSTATION PROGRAM (PROGRAMING RPO PROFINE) COMPARIANCE PROS NO. 5799-WIX **G420-1592 DOS/VS REMOTE JOB ENTEY WORKSTATION PROGRAM (PROGRAMING RPO POSTON POST PROT POST PROT POST PROT POST PROT POST POST POST POST POST POST POST PO	**SB21-1414	DOS/VS FILE/OPERATIONS CONTROL LANGUAGE - FDP 5798-CAG,
 **LT20-2064 **G320-1542 JOB CONTROL LANGUAGE EDITOR: LUP 5796-PDC, NOTICE 32 BAS **G320-1539 DB/CC PETURE SISTEM GENERAL JINFORMATION MANUAL, PROG. PROD. 5740-XXA **G120-4201 THE DATA BASE/DATA COMMUNICATION DRIVER SISTEM FROM. PROD. **S120-1311 TEST DATA GENERATOR: LUP 5796-PDD SECIRFICION/DEPENTIONS **L20-032 TEST DATA GENERATOR TOP SISTEM SECIRFICION/DEPENTIONS **L20-0331 TEST DATA GENERATOR FOR SYSTEM SUDE PROGRAM NO. 5796-PDP FROM NO. 5796-PDP FROM NO. 5796-PDP FROM NO. 5795-REM SUDE PROGRAM NO. 5796-PDP FROM NO. 5795-REM SUDE PROGRAM NO. 5796-PDP FROM NO. 5795-REM SUDE PROGRAM PROGRAMMING PRO PO1550 GENERAL INFORMATION PROGRAM (PROGRAMING PRO PO1550 GENERAL INFORMATION PROGRAM (PROGRAMING PRO PO1560 GENERAL DOB SUDE PROGRAM (PROGRAMING PRO PO1560 GENERAL DOB SUDE PROGRAM (PROGRAMING PRO PO1560 DEPERTION 6 INSTALLATION PROGRAM (PROGRAMING PO1600550 DOS/VS PROM DOS/VS PROM NO. 5799-WHX **SH20-1503 DOS/VS PENDTE JOB ENTRY WORKSTATION PROGRAM (PROGRAMING PO160 DOS/VS PROM PRO PO1560 DEPERTION 6 INSTALLATION CULL, PROG. NO. 5799-WHX **SH20-1503 DOS/VS PROTE JOB ENTRY WORKSTATION PROGRAM (PROGRAMING R00 MO156) DOS/VS PROM PRO WO1550 PROG. NO. 5799-WHX **SH20-1502 DOS/VS PROTE JOB ENTRY WORKSTATION PROGRAM (PROGRAMING R00 MO156) DOS/VS PO167 MOR THE TIM 2922 PD 5798-BT **SH20-1503 S/JOB NO MONSTOR SUPPORT FOR THE IBM 2922 PD 5798-BT **SH20-1103 S/JOB NO MONSTOR SUPPORT FOR THE IBM 2922 PD 5798-BT S/JOB NCILL UNIVERSITY SYSTEM FOR INTERACTIVE COMPUTING MUSIC RELEARE II USERF	**SH20-1552	
 **GH 20-1639 DB/DC DEIVEP SYSTEM GENERAL/INFORMATION MANUAL, PROG. PROD. 5740-XXA **GH 20-4281 THE DATA BASE/DATA COMMUNICATION DFUVE SYSTEM PROG. PROD. 5740-XXA, DESIGN 0542CTIVES **L720-0321 TEST DATA GENERATOR SYSTEMS GUIDE PROGRAM NO. 5796-PBP PEATURE NUMBER 0064 **G320-1530 TEST DATA GENERATOR FOR SYSTEM/370 - IUP 5796-PBP - NOTICE 38 BENDES JOD EDITY **GH 20-1574 DOS/VS REMOTE JOB ENTRY WORKSTATION PROGRAM (PROGRAMMING PEOWED SYS REMOTE JOB ENTRY WORKSTATION PROGRAM (PROGRAMMING PEOWED SYS REMOTE JOB ENTRY WORKSTATION PROGRAM (PROGRAMMING PEOWED SYS REMOTE JOB ENTRY WORKSTATION PROGRAM, COST, PEOWED SYS GENERAL INFORMATION FOR SYSTEM/STON PROGRAM, LOGIC, PROW 70356 OPERATION 5 INSTALLATION GUIDE, PROG. NO. 5799-WHX **SH 20-1590 DOS/VS REMOTE JOB ENTRY WORKSTATION PROGRAM, LOGIC, PROW 70356 OPERATION 5 INSTALLATION FROGRAM, LOGIC, PROW 70350 NEPERENCE - PROG. NO. 5799-WHX **SH 20-1592 DOS/VS REMOTE JOB ENTRY WORKSTATION PROGRAM, LOGIC, PROGRAMMING RPO WF0356 PROG. NO. 5799-WHX **SH 20-1592 DOS/VS REMOTE JOB ENTRY WORKSTATION PROGRAM, LOGIC, PROGRAMMING RPO WF0356 PROG. NO. 5799-WHX **SH 20-1592 DOS/VS PROGRAM NUMBER 5794-WHX, SPECIFICATIONS **SH20-1592 DOS/VS PROFEN JOB ENTRY WORKSTATION PROGRAM (PROGRAMMING RPO WF0356) - PROGRAM NUMBER 5794-WHX, SPECIFICATIONS **SB21-1250 DOS/VS PROFEN JOB ENTRY WORKSTATION SUPPORT POR THE IBM 2922 FDP 5798-BBY - SOUTCON SUPPORT FOR THE IBM 2922 FDP 5798-BBY - SOUTCON SUPPORT FOR THE IBM 2922 FDP 5798-BBY - DESCHTPION/OPERATIONS **LB21-1123 S/370 MCGILL UNIVERSITY SYSTEM FOR INTERACTIVE COMPUTING MUSIC RELEASE II URDAYS GUIDE - IUM WINDER 5766-AAT **SH20-1104 S/370 MCGILL UNIVERSITY SYSTEM FOR INTERACTIVE COMPUTING MUSIC RELEASE II URDAYS GUIDE - IUM WINDER 5766-AAT **G20-1238 S/370 MCGILL UNIVERSITY SYSTEM FOR INTERACTIVE COMPUTING MUSIC RELEASE II URDAYS GUIDE - IUM WINDER 5766-AAT **G20-1238 S/370 MCGILL UNIVERSITY SYSTEM FOR INTERACTIVE COMPUTING MUSIC RELEASE II URDAYS GUIDE - IUM WINDER 5766-AAT **G20-1238 S/370 MCGIL		JOB CONTROL LANGUAGE EDITOR: IUP 5796-PDC SYSTEMS GUIDE
 **RE 20-4281 THE DATA BASE/DATA COMMUNICATION DRIVER SYSTEM PROG. PROD. 5740-XXA, DESIGN OBJECTIVES **RE20-1361 TEST DATA GENERATOR: IUP 5796-PED DESCRIPTION/OPERATIONS **LY20-032 TEST DATA GENERATOR: STSTEMS GUIDE PROGRAM NO. 5796-PEP PEATURE NUMBER 8064 **G20-1530 TEST DATA GENERATOR FOR SYSTEM/370 - IUP 5796-PEP - NOTICE 33 Bencie job Entry **G420-1574 DOS/YS REMOTE JOB ENTRY WORKSTATION PROGRAM (PROGRAMMING PEQ W0356) GENERAL INFORMATION MANUAL PROG. NO. 5799-WHX **SH20-1589 DOS/YS REMOTE JOB ENTRY WORKSTATION PROGRAM - PROGRAMMING NPO W0356 OPENATION & INSTALLATION GUIDE, PROG. NO. 5799-WHX **SH20-1590 DOS/YS REMOTE JOB ENTRY WORKSTATION PROGRAM - PROGRAMMING NPO W0356 OPENATION & INSTALLATION GUIDE, PROG. NO. 5799-WHX **SH20-1592 DOS/YS REMOTE JOB ENTRY WORKSTATION PROGRAM (PROGRAMMING NPO W0356) REPERENCE - PROG. NO. 5799-WHX **SH20-1592 DOS/YS PEMOTE JOB ENTRY WORKSTATION PROGRAM, LOGIC, PROGRAMMING NPO W0358 PROG. NO. 5799-WHX **SH20-1592 DOS/YS PROME NOT SUPPORT FOR THE IBM 2922 PDP 5798-BBY - NOTICE **SB21-1250 DOS/YS POWEN WORKSTATION SUPPORT FOR THE IBM 2922 PDP 5798-BBY - DESCRIPTION/OPERATIONS **LB21-1251 DOS/YS POWEN WORKSTATION SUPPORT FOR THE IBM 2922 PDP 5798-BBY - DESCRIPTION/OPERATIONS **LB21-1251 DOS/YS POWEN WORKSTATION SUPPORT FOR THE IBM 2922 PDP 5798-BBY 29 TIME Shariad **SR20-1103 \$/370 MCGILL UNIVERSITY SYSTEM FOR INTERACTIVE COMPUTING MUSIC RELEASE II PROGRAM DESCRIPTION OPERATIONS MANUAL - IUP WUMBER 5796-AAT **SR20-1104 \$/370 MCGILL UNIVERSITY SYSTEM FOR INTERACTIVE COMPUTING MUSIC RELEASE II PROGRAM DESCRIPTION OPERATIONS **SR20-1103 \$/370 MCGILL UNIVERSITY SYSTEM FOR INTERACTIVE COMPUTING MUSIC RELEASE II DYSTEM GUIDE - IUP NUMBER 5796-AAT **SR20-1104 \$/370 MCGILL UNIVERSITY SYSTEM FOR INTERACTIVE COMPUTING MUSIC RELEASE II SYSTEM GUIDE - IUP NUMB	<u>37 RAS</u>	
 **SH20-1361 TEST DATA GENERATOR: IUP 5796-PEP DESCRIPTION/OPERATIONS **LY20-032 TEST DATA GENERATOR STOTEMS GUIDE PROGRAM NO. 5796-PEP PEATURE NUMBER 8064 **G220-1530 TEST DATA GENERATOR FOR SYSTEM/370 - IUP 5796-PEP - NOTICE 33 Bencie job Entry **GH20-1574 DOS/YS REMOTE JOB ENTRY WORKSTATION PROGRAM (PROGRAMMING PRO W0356) GENERAL INFORMATION MANUAL PROG. NO. 5799-WHX **SH20-1589 DOS/YS REMOTE JOB ENTRY WORKSTATION PROGRAM - PROGRAMMING PO W0356 OPENATION GO BENTRY WORKSTATION PROGRAM - PROGRAMMING PO W0356 OPENATION GO BENTRY WORKSTATION PROGRAM - PROGRAMMING PO W0358 OPENATION GO S/799-WHX **SH20-1590 DOS/YS REMOTE JOB ENTRY WORKSTATION PROGRAM, LOGIC, PROGRAMMING RPO W0356) REPERENCE - PROC. NO. 5799-WHX **SH20-1592 DOS/YS PENOTE JOB ENTRY WORKSTATION PROGRAM, LOGIC, PROGRAMMING RPO W0358 PROC NO. 5799-WHX **SH20-1592 DOS/YS PENOTE JOB ENTRY WORKSTATION PROGRAMMING RPO W0358 PROC NO. 5799-WHX **SH20-1592 DOS/YS PENOTE JOB ENTRY WORKSTATION PROGRAMMING RPO W0358 PROC NO. 5799-WHX **SH20-1592 DOS/YS POWEN PORT THE WORKSTATION PROGRAMMING RPO W0358 PROC NO. 5799-WHX **SH20-1522 POP 5798-BBY - NOTICE **SH20-1520 DOS/YS POWEN WORKSTATION SUPPORT FOR THE IBM 2922 FOP 5798-BBY - DESCREPTION/OPERATIONS **LB21-1251 DOS/YS POWEN WORKSTATION SUPPORT FOR THE IBM 2922 FOP 5798-BBY - DESCREPTION OPERATIONS **LB21-1251 DOS/YS POWEN WORKSTATION SUPPORT FOR THE IBM 2922 FOP 5798-BBY - DESCREPTION OPERATIONS **LB20-1103 S/370 MCGLL UNIVERSITY SYSTEM FOR INTERACTIVE COMPUTING MUSIC RELEASE II PROGRAM DESCRIPTION OPERATIONS MANUAL - IUP NUMBER 5796-AAT **LB20-1104 S/370 MCGLL UNIVERSITY SYSTEM FOR INTERACTIVE COMPUTING MUSIC RELEASE II SYSTEM GUIDE - IUP NUMBER 5796-AAT **LS20-1408 S/370 MCGLL UNIVERSITY SYSTEM FOR INTERACTIVE COMPUTING MUSIC RELEASE II SYSTEM GUIDE - SUPERATIONS **LS		THE DATA BASE/DATA COMMUNICATION DRIVER SYSTEM PROG. PROD.
 **G320-1530 TEST DATA GENERATOR FOR SYSTEM/370 - JUP 5796-PBP - NOTICE 38 Besots job Entry **G820-1574 DOS/VS REMOTE JOB ENTRY WORKSTATION PROGRAM (PROGRAMMING RCQ W70356) GENERAL INFORMATION NANUAL PROG. NO. 5799-WIX **SH 20-1589 DOS/VS REMOTE JOB ENTRY WORKSTATION PROGRAM - PROGRAMMING RCQ W70356 OPERATION & INSTALATION GUDE, PROG. NO. 5799-WIX **SH 20-1590 DOS/VS REMOTE JOB ENTRY WORKSTATION PROGRAM (PROGRAMMING RCQ W70356) OPERATION & INSTALATION GUDE, PROG. NO. 5799-WIX **SH 20-1592 DOS/VS REMOTE JOB ENTRY WORKSTATION PROGRAM (PROGRAMMING RCQ W70356) REPERENCE - PROG. NO. 5799-WIX **SH 20-1592 DOS/VS REMOTE JOB ENTRY WORKSTATION PROGRAM (PROGRAMMING RCQ W70356) - PROGRAM WONBER 5799-WIX **G821-1249 DOS/VS REMOTE JOB ENTRY WORKSTATION PROGRAM (PROGRAMMING RPO W70356) - PROGRAM NOMBER 5799-WIX, SECIFICATIONS **SB21-1250 DOS/VS POMER WORKSTATION SUPPORT FOR THE IBM 2922 FOP 5798-BBY - NOTICE **SS21-1250 DOS/VS POMER WORKSTATION SUPPORT FOR THE IBM 2922 FOP 5798-BBY - DESCRIPTION/OPERATIONS **SH20-1103 S/370 MCGILL UNIVERSITY SYSTEM FOR INTERACTIVE COMPUTING MUSIC RELEASE II PROGRAM DESCRIPTION OPERATIONS MANUAL - IUP WOMBER 5796-ART **SH20-1104 S/370 MCGILL UNIVERSITY SYSTEM FOR INTERACTIVE COMPUTING MUSIC RELEASE II PROGRAM DESCRIPTION OPERATIONS MANUAL - IUP WOMBER 5796-ART **G320-1408 S/370 MCGILL UNIVERSITY SYSTEM FOR INTERACTIVE COMPUTING (MISIC) RELEASE II PROGRAM DESCRIPTION OPERATIONS **G320-1408 S/370 MCGILL UNIVERSITY SYSTEM FOR INTERACTIVE COMPUTING (MISIC) RELEASE II PROFRATION ANNUAL - PROGRAM NUMBER 5796-AAT **G320-1408 S/370 MCGILL UNIVERSITY SYSTEM FOR INTERACTIVE COMPUTING GENERAL INFORMATION MANUAL - PROGRAM NUMBER 5796-AAT **G320-1408 S/370 MCGILL UNIVERSITY SYSTEM FOR INTERACTIVE COMPUTING PROCESSOR - PDP 5798-AVF DESCRIPTION/OPERATIONS **LB21-1123 TSO/VSZ PROGRAMMING CONT		TEST DATA GENERATOR: IUP 5796-PBP DESCRIPTION/OPERATIONS TEST DATA GENERATOR SYSTEMS GUIDE PROGRAM NO. 5796-PBP
 **GR 20-1574 DOS/VS PENDTE JOB ENTRY WORKSTATION PROGRAM (PROGRAMHING PPO WRO359, GENERAL INFORMATION ANUGAL PROGRAMING PPO WRO359, OEDERATION & INSTALLATION GUIDE, PROG. NO. 5799-WIX **SR 20-1590 DOS/VS REMOTE JOB ENTRY WORKSTATION PROGRAM - PROGRAMHING PPO WRO359, PEPERNEROE - PROG. NO. 5799-WIX **SH 20-1592 DOS/VS REMOTE JOB ENTRY WORKSTATION PROGRAM (PROGRAMHING PPOWRO350) REFERENCE - PROG. NO. 5799-WIX **SH 20-1592 DOS/VS REMOTE JOB ENTRY WORKSTATION PROGRAM (PROGRAMHING PPOWRO350) REFERENCE - PROG. NO. 5799-WIX **SH 20-1592 DOS/VS REMOTE JOB ENTRY WORKSTATION PROGRAM (PROGRAMHING RPO WRO358) - PROGRAM NUMBER 5799-WIX, SPECIFICATIONS **GB21-1249 DOS/VS REMOTE JOB ENTRY WORKSTATION SUPPORT FOR THE IBM 2922 PDP 5798-BBT - NOTICE **SB21-1250 DOS/VS ROWER WORKSTATION SUPPORT FOR THE IBM 2922 PDP 5798-BBT - DESCRIPTION/OPERATIONS **LB21-1251 DOS/VS ROWER WORKSTATION SUPPORT FOR THE IBM 2922 PDP 5798-BBT 32 Time Sharing **SH 20-1103 S/370 MCGILL UNIVERSITY SYSTEM FOR INTERACTIVE COMPUTING MUSIC RELEASE II PROGRAM DESCRIPTION OPERATIONS MANUAL - IUP WUMBER 5796-AAT **SH 20-1104 S/370 MCGILL UNIVERSITY SYSTEM FOR INTERACTIVE COMPUTING MUSIC RELEASE II SYSTEM SUBLE - IUP NUMBER 5796-AAT **SH 20-1103 S/370 MCGILL UNIVERSITY SYSTEM FOR INTERACTIVE COMPUTING MUSIC RELEASE II SYSTEM GUIDE - IUP NUMBER 5796-AAT **G320-1238 S/370 MCGILL UNIVERSITY SYSTEM FOR INTERACTIVE COMPUTING MUSIC RELEASE II SYSTEM GUIDE - IUP NUMBER 5796-AAT **G320-1238 S/370 MCGILL UNIVERSITY SYSTEM POR INTERACTIVE COMPUTING MUSIC RELEASE II SYSTEM SOG INFERCIVE STORESTITE SYSTEMS GUIDE **SH 40-017 SO COMMAND PROCESSOG - PDP 5798-AAF SYSTEMS GUIDE **SE2	**G320-1530	
REQPROFPROGRAMPROGRAMMING**SH20-1589DOS/YSREMOTE JOB ENTRY WORKSTATION PROGRAM (PROGRAMMING REQ WF0356 OPERATION & INSTALLATION GUIDE, PROG. NO. 5739-HUX**SH20-1590DOS/YSPEMOTE JOB ENTRY WORKSTATION PROGRAM (PROGRAMMING REQWF0356) REPERENCE - PROG. NO. 5799-HUX**SH20-1592DOS/YSREMOTE JOB ENTRY WORKSTATION PROGRAM, LOGIC, PROGRAMING RPO WF0356 PROG. NO. 5799-HUX**SH20-1592DOS/YSREMOTE JOB ENTRY WORKSTATION PROGRAM, LOGIC, PROGRAMING RPO WF0356) REPERENCE - PROG. NO. 5799-HUX**G21-1249DOS/YSREMOTE JOB ENTRY WORKSTATION PROGRAM, LOGIC, WF0356) - PROGRAM NUMBER 5739-HHX, SPECIFICATIONS**G821-1249DOS/YSPENER WORKSTATION SUPPORT FOR THE IBM 2922 FDP 5798-BBY - DESCRIPTION/OPERATIONS**SH21-1250DOS/YSPENER WORKSTATION SUPPORT FOR THE IBM 2922 FDP 5798-BBY**LB21-1251DOS/YSPENER WORKSTATION SUPPORT FOR THE IBM 2922 FDP 5798-BBY**LB21-104S/370 MCGILL UNIVERSITY SYSTEM FOR INTERACTIVE COMPUTING MUSIC RELEASE II PROGRAM DESCRIPTION OPERATIONS MANUAL - IUP NUMBER 5796-AAT**SH20-1104S/370 MCGILL UNIVERSITY SYSTEM FOR INTERACTIVE COMPUTING MUSIC RELEASE II SYSTEM GOI INTERACTIVE COMPUTING MUSIC RELEASE II SYSTEM SUIDE - IUP NUMBER 5796-AAT**G320-1238S/360 - S/370 MCGILL UNIVERSITY SYSTEM FOR INTERACTIVE COMPUTING (MUSIC RELEASE II SYSTEM GOI NUTRER CTIVE COMPUTING MUSIC RELEASE II SYSTEM SOR INTERACTIVE COMPUTING (MUSIC RELEASE II SYSTEM FOR INTERACTIVE COMPUTING MUSIC RELEASE II SYSTEM FOR INTERACTIVE COMPUTING (MUSIC RELEASE II SYSTEM FOR INTERACTIVE COMPUTING (MUSIC RELEASE II SYSTEM FOR INTERACTIVE COMPUTING MUSIC RELEASE II UNIVERSITY SYST	<u>38 Remote Job En</u>	Atry .
SH 20-1589DOS/VS REMOTE JOB ENTRY WORKSTATION PROGRAM - PROGRAMING RPO WOSS0 OPERATION & INSTALLATION GUIDE, PROG. NO. 579-WHXSH 20-1590DOS/VS REMOTE JOB ENTRY WORKSTATION PROGRAM (PROGRAMMING RPOWF0358) REFERENCE - PROG. NO. 5799-WHX**SH 20-1592DOS/VS REMOTE JOB ENTRY WORKSTATION PROGRAM (DGIC, REGRAMING RPO WORSSTATION PROGRAM, LOGIC, WR03S8) - PROGRAM WOMBER 5799-WHX, UGIC, WR03S8) - PROGRAM WOMBER 5799-WHX, SPECIFICATIONS**GB21-1249DOS/VS REMOTE JOB ENTRY WORKSTATION PROGRAM (PROGRAMMING RPO WR03S8) - PROGRAM WOMBER 5799-WHX, SPECIFICATIONS**GB21-1249DOS/VS REMOTE JOB ENTRY WORKSTATION SUPPORT PRO THE IBM 2922 FPD 5798-BBY - DOS/VS POWER WORKSTATION SUPPORT FOR THE IBM 2922 FPD 5798-BBY - DOS/VS POWER WORKSTATION SUPPORT FOR THE IBM 2922 FDP 5798-BBY - DOS/VS POWER WORKSTATION SUPPORT FOR THE IBM 2922 FDP 5798-BBY - DOS/VS POWER WORKSTATION SUPPORT FOR THE IBM 2922 FDP 5798-BBY - DOS/VS POWER WORKSTATION SUPPORT FOR THE IBM 2922 FDP 5798-BBY - DOS/VS POWER WORKSTATION SUPPORT FOR THE IBM 2922 FDP 5798-BBY - DOS/VS POWER WORKSTATION SUPPORT FOR THE IBM 2922 FDP 5798-BBY - DOS/VS POWER WORKSTATION SUPPORT FOR THE IBM 2922 FDP 5798-BBY - DOS/VS POWER WORKSTATION SUPPORT FOR THE IBM 2922 FDP 5798-BBY - DOS/VS POWER WORKSTATION SUPPORT FOR INTERACTIVE COMPUTING MUNEER 5796-AAT**SH20-1103\$/370 MCGILL UNIVERSITY SYSTEM FOR INTERACTIVE COMPUTING MUNEER 5796-AAT**SH20-1104\$/370 MCGILL UNIVERSITY SYSTEM FOR INTERACTIVE COMPUTING MUNEER 5796-AAT**SG20-1236\$/370 MCGILL UNIVERSITY SYSTEM FOR INTERACTIVE COMPUTING MUNEER 5796-AAT**G220-1406\$/370 MCGILL UNIVERSITY SYSTEM FOR INTERACTIVE COMPUTING (MUSIC RELEASE II SYSTEM SOIN FOR INTERACTIVE COMPUTING MUNEER 5796-AAT**G220-	**GH 20-1574	
 **SH 20-1590 DOS/VS PEMOTE JOB ENTRY WORKSTATION PROGRAM (PROGRAMING RPQ#F0350) REPERCE - PEOG. NO. 5799-WHX **SH20-1592 DOS/VS PEMOTE JOB ENTRY WORKSTATION PROGRAM (PROGRAMING RPQ WR0358) - PROGRAM NUMBER 5799-WHX, SPECIFICATIONS **GB21-1249 DOS/VS POWER WORKSTATION SUPPORT POR THE IBM 2922 PDD 5798-BBY - NOTICE **SB21-1250 DOS/VS POWER WORKSTATION SUPPORT POR THE IBM 2922 PDD 5798-BBY - DESCRIPTION/OPERATIONS **LB21-1251 DOS/VS POWER WORKSTATION SUPPORT FOR THE IBM 2922 PDD 5798-BBY - DESCRIPTION/OPERATIONS **SH20-1103 S/370 MCGILL UNIVERSITY SYSTEM POR INTERACTIVE COMPUTING MUSIC RELEASE II PROGRAM DESCRIPTION OPERATIONS MANUAL - IUP NUMBER 5796-AAT **SH20-1104 S/370 MCGILL UNIVERSITY SYSTEM POR INTERACTIVE COMPUTING MUSIC RELEASE II PROGRAM DESCRIPTION OPERATIONS MANUAL - IUP NUMBER 5796-AAT **SH20-1104 S/370 MCGILL UNIVERSITY SYSTEM POR INTERACTIVE COMPUTING MUSIC RELEASE II SYSTEM UNIVERSITY SYSTEM POR INTERACTIVE COMPUTING MUSIC RELEASE II SYSTEM FOR INTERACTIVE COMPUTING MUSIC RELEASE II SYSTEM FOR INTERACTIVE COMPUTING S/370 MCGILL UNIVERSITY SYSTEM POR INTERACTIVE COMPUTING MUSIC RELEASE II SYSTEM FOR INTERACTIVE COMPUTING MUSIC RELEASE II SYSTEM FOR INTERACTIVE COMPUTING MUSIC RELEASE II SYSTEM FOR INTERACTIVE COMPUTING MUSIC RELEASE 2: IUP 5796-AAT **G320-1408 S/370 MCGILL UNIVERSITY SYSTEM FOR INTERACTIVE COMPUTING (MUSIC) RELEASE 2: IUP 5796-AAT NOTICE **GE21-1123 TSO COMMAND PROCESSOR - PDP 5798-AYF DESCRIPTION/OPERATIONS **LE21-1274 TSO/VS2 PROGRAMMING CONTROL FACILITY - FDP 5798-BJ - NOTICE **SE321-1274 TSO/VS2 PROGRAMMING CONTROL FACILITY - FDP 5798-BJ - NOTICE **SE321-1274 TSO/VS2 PROGRAMMING CONTROL FACILITY - FDP 5798-BJ SYSTEMS GUIDE **SH18-0007 TSO 3270 PRINTER SUPPORT PROGRAMMING RPQ U94866 SYSTEMS AND LOGIC MANDAL PROCESSOR - FDP 5798-ALF FATURE NUMBER 5799-ALB **SUFION AND DERCENCE ONTROL PACIL	**SH 20-1589	DOS/VS REMOTE JOB ENTRY WORKSTATION PROGRAM - PROGRAMMING RPQ WF0358 OPERATION & INSTALLATION GUIDE, PROG. NO.
 **SH20-1592 DOS/VS FEMOTE JOB ENTRY WORKSTATION PROGRAM, LOGIC, PROGRAMMING RPO WF0358 PROG. NO. 5799-WHX **GB21-1249 DOS/VS REMOTE JOB ENTRY WORKSTATION PROGRAM (PROGRAMMING RPO W70358) - PROGRAM NUMBER 5799-WHX, SPECIFICATIONS **GB21-1249 DOS/VS POWER WORKSTATION SUPPORT FOR THE IBM 2922 PDP 5798-BBY - NOTICE **SB21-1250 DOS/VS POWER WORKSTATION SUPPORT FOR THE IBM 2922 PDP 5798-BBY - DESCRIPTION/OPERATIONS **LB21-1251 DOS/VS POWER WORKSTATION SUPPORT FOR THE IBM 2922 PDP 5798-BBY - DESCRIPTION/OPERATIONS **LB21-1251 DOS/VS POWER WORKSTATION SUPPORT FOR THE IBM 2922 PDP 5798-BBY YIERSTAND **SH20-1103 S/370 MCGILL UNIVERSITY SYSTEM POR INTERACTIVE COMPUTING MUSIC RELEASE II PROGRAM DESCRIPTION OPERATIONS MANUAL - IUP NUMBER 5796-AAT **SH20-1104 S/370 MCGILL UNIVERSITY SYSTEM FOR INTERACTIVE COMPUTING MUSIC RELEASE II USER'S GUIDE - IUP NUMBER 5796-AAT **LY20-0757 S/370 MCGILL UNIVERSITY SYSTEM FOR INTERACTIVE COMPUTING MUSIC RELEASE II SYSTEM GUIDE - IUP NUMBER 5796-AAT **G320-1238 S/360 - S/370 MCGILL UNIVERSITY SYSTEM FOR INTERACTIVE COMPUTING MUSIC RELEASE II SYSTEM SOF INTERACTIVE COMPUTING (MUSIC) RELEASE 2: UIP 5796-AIT NOTICE **G821-1123 TSO COMMAND PROCESSOR - FDP 5798-AIT NOTICE **G821-1124 TSO COMMAND PROCESSOR - FDP 5798-AIT NOTICE **G821-1274 TSO/VS2 PROGRAMMING CONTROL FACILITY - FDP 5798-BBJ - NOTICE **G821-1275 TSO/VS2 PROGRAMING CONTROL FACILITY - FDP 5798-BBJ **LB21-1274 TSO/VS2 PROGRAMING CONTROL FACILITY - FDP 5798-BBJ **LB21-1275 TSO/VS2 PROGRAMING CONTROL PACILITY - FDP 5798-BBJ **SH18-0007 TSO 3270 PRINTER SUPPORT PROGRAMING RPOLUTERS	**SH 20-1590	DOS/VS REMOTE JOB ENTRY WORKSTATION PROGRAM (PROGRAMMING
 **GH20-4374 DOS/VS FEMOTE JOË ENTRY WORKSTATION PROGRAM (PROGRAMMING RPQ WF0358) - PROGRAM NUMBER 5799-WHX, SPECIFICATIONS **GB21-1249 DOS/VS POWER WORKSTATION SUPPORT FOR THE IBM 2922 PDP 5798-BBY - NOTICE **SB21-1250 DOS/VS POWER WORKSTATION SUPPORT FOR THE IBM 2922 FDP 5798-BBY - DESCRIPTION/OPERATIONS **LB21-1251 DOS/VS POWER WORKSTATION SUPPORT FOR THE IBM 2922 FDP 5798-BBY - DESCRIPTION/OPERATIONS **LB21-1251 DOS/VS POWER WORKSTATION SUPPORT FOR THE IBM 2922 FDP 5798-BBY PD 5798-BBY PD 5798-BBY PD 5798-BBY S/370 MCGILL UNIVERSITY SYSTEM FOR INTERACTIVE COMPUTING MUSIC RELEASE II PROGRAM DESCRIPTION OPERATIONS MANUAL - IUP NUMBER 5796-AAT **SH20-1104 S/370 MCGILL UNIVERSITY SYSTEM FOR INTERACTIVE COMPUTING MUSIC RELEASE II STETM GUIDE - IUP NUMBER 5796-AAT **LY20-0757 S/370 MCGILL UNIVERSITY SYSTEM FOR INTERACTIVE COMPUTING MUSIC RELEASE II SYSTEM GOIDE - IUP NUMBER 5796-AAT **G320-1238 S/360 - S/370 MCGILL UNIVERSITY SYSTEM FOR INTERACTIVE COMPUTING MUSIC RELEASE II SYSTEM FOR INTERACTIVE COMPUTING (MUSIC) RELEASE 2: UIP 5796-AAT NOTICE **G320-1408 S/370 MCGILL UNIVERSITY SYSTEM FOR INTERACTIVE COMPUTING (MUSIC) RELEASE 2: UIP 5796-AAT NOTICE **G821-1123 TSO COMMAND PROCESSOR - FDP 5798-AYF SYSTEMS GUIDE **G821-1274 TSO/VS2 PROGRAMING CONTROL FACILITY - FDP 5798-BBJ - NOTICE **G821-1274 TSO/VS2 PROGRAMING CONTROL FACILITY - FDP 5798-BBJ **LB21-1275 TSO/VS2 PROGRAMING CONTROL FACILITY - FDP 5798-BBJ **LB21-1274 TSO/VS2 PROGRAMING CONTROL FACILITY - FDP 5798-BBJ **LB21-1275 TSO/VS2 PROGRAMING CONTROL FACILITY - FDP 5798-BBJ **LB21-1275 S270 PRINTER	**SH20-1592	DOS/VS REMOTE JOB ENTRY WORKSTATION PROGRAM, LOGIC,
 **GB21-1249 DOS/VS PÓVER KORKSTATION SUPPORT FOR THE IBM 2922 PD 5798-BBY - NOTICE **SB21-1250 DOS/VS POVER WORKSTATION SUPPORT FOR THE IBM 2922 FDP 5798-BBY - DESCRIPTION/OPERATIONS **LB21-1251 DOS/VS POWER WORKSTATION SUPPORT FOR THE IBM 2922 PDP 5798-BBY 39 Time Sharing **SH20-1103 S/370 MCGILL UNIVERSITY SYSTEM POR INTERACTIVE COMPUTING MUSIC RELEASE II PROGRAM DESCRIPTION OPERATIONS MANUAL - IUP NUMBER 5796-AAT **SH20-1104 S/370 MCGILL UNIVERSITY SYSTEM POR INTERACTIVE COMPUTING MUSIC RELEASE II USER'S GUIDE - IUP NUMBER 5796-AAT **LY20-0757 S/370 MCGILL UNIVERSITY SYSTEM FOR INTERACTIVE COMPUTING MUSIC RELEASE II USER'S GUIDE - IUP NUMBER 5796-AAT **G320-1238 S/360 - S/370 MCGILL UNIVERSITY SYSTEM FOR INTERACTIVE COMPUTING MUSIC RELEASE II SYSTEM GUIDE - IUP NUMBER 5796-AAT **G320-1408 S/370 MCGILL UNIVERSITY SYSTEM FOR INTERACTIVE COMPUTING (MUSIC) RELEASE 2: IUP 5796-AYF NOTICE **G821-1122 TSO COMMAND PROCESSOR - PDP 5796-AYF NOTICE **G821-1123 TSO COMMAND PROCESSOR - PDP 5796-AYF NOTICE **G821-1274 TSO/VS2 PROGRAMING CONTROL FACILITY - FDP 5798-BBJ SYSTEMS GUIDE **G821-1275 TSO/VS2 PROGRAMING CONTROL FACILITY - FDP 5798-BJ **LB21-1275 TSO/VS2 PROGRAMING CONTROL FACILITY - FDP 5798-BJ SYSTEMS GUIDE **LB21-1275 TSO/VS2 PROGRAMING CONTROL FACILITY - FDP 5798-BJ SYSTEMS GUIDE **LB21-1275 TSO/VS2 PROGRAMING CONTROL FACILITY - FDP 5798-BJ SYSTEMS GUIDE **LB21-1275 TSO/VS2 PROGRAMING CONTROL FACILITY - FDP 5798-BJ SYSTEMS GUIDE **LB21-1275 TSO/VS2 PROGRAMING CONTROL FACILITY - FDP 5798-ALB **LB21-1275 TSO/VS2 PROGRAMING CONTROL FACILITY - FDP	**GH 20-4374	DOS/VS REMOTE JOB ENTRY WORKSTATION PROGRAM (PROGRAMMING RPQ
 **SB21-1250 DOS/VS POWER WORKSTATION SUPPORT FOR THE IBM 2922 FDP 5798-BBY DOS/VS POWER WORKSTATION SUPPORT FOR THE IBM 2922 FDP 5798-BBY 39 Time Sharing **SH20-1103 S/370 MCGILL UNIVERSITY SYSTEM FOR INTERACTIVE COMPUTING MUSIC RELEASE II PROGRAM DESCRIPTION OPERATIONS MANUAL - IUP NUMBER 5796-AAT **SH20-1104 S/370 MCGILL UNIVERSITY SYSTEM FOR INTERACTIVE COMPUTING MUSIC RELEASE II USER'S GUIDE - IUP NUMBER 5796-AAT **LY20-0757 S/370 MCGILL UNIVERSITY SYSTEM FOR INTERACTIVE COMPUTING MUSIC RELEASE II USER'S GUIDE - IUP NUMBER 5796-AAT **G320-1238 S/360 - S/370 MCGILL UNIVERSITY SYSTEM FOR INTERACTIVE COMPUTING MUSIC RELEASE II SYSTEM GUIDE - IUP NUMBER 5796-AAT **G320-1408 S/360 - S/370 MCGILL UNIVERSITY SYSTEM FOR INTERACTIVE COMPUTING COMPUTING GENERAL INFORMATION MANUAL - PROGRAM NUMBER 5796-AAT **G320-1408 S/370 MCGILL UNIVERSITY SYSTEM FOR INTERACTIVE COMPUTING (MUSIC) RELEASE 2: IUP 5796-AAT MOTICE **G821-1122 TSO COMMAND PROCESSOR - FDP 5798-AYF DESCRIPTION/OPERATIONS **G821-1123 TSO COMMAND PROCESSOR - FDP 5798-AYF DESCRIPTION/OPERATIONS **G821-1273 TSO/VS2 PROGRAMMING CONTROL FACILITY - FDP 5798-BBJ - NOTICE **S821-1274 TSO/VS2 PROGRAMMING CONTROL FACILITY - FDP 5798-BBJ - NOTICE **S821-1274 TSO/VS2 PROGRAMMING CONTROL FACILITY - FDP 5798-BBJ DESCRIPTION/OPERATIONS **LE21-1275 TSO/YS2 PROGRAMMING CONTROL FACILITY - FDP 5798-BBJ SISTEMS GUIDE **SH18-0007 TSO 3270 PRINTER SUPPORT PROGRAMMING RPO U946866 DESCRIPTION AND OPERATION ANUAL PROGRAM NUMBER 5799-ALB **LE21-1275 TSO/YS2 PROGRAMMING CONTROL FACILITY - FDP 5798-BBJ **LE21-1275 TSO/S270 STRUCTURED PROGRAMMING RPO U946866 SYSTEMS AND LOGIC MANUAL PROGRAM NUMBER 5799-ALB FATURE NUMBER 6831 **GH20-1638 TSO - 3270 STRUCTURED PROGRAMMING FACILITY (SPF), GENERAL INFORMATION - PROGRAMMING FACILITY (SPF), GENERAL INFORMATION -	**GB21-1249	DOS/VS POWER WORKSTATION SUPPORT FOR THE IBM 2922
 **LB21-1251 DOS/VS POWER WORKSTATION SUPPORT FOR THE IBM 2922 PDP 5798-BBY 32 Time Sharing **SH20-1103 S/370 MCGILL UNIVERSITY SYSTEM FOR INTERACTIVE COMPUTING MUSIC RELEASE II PROGRAM DESCRIPTION OPERATIONS MANUAL - IUP NUMBER 5796-AAT **SH20-1104 S/370 MCGILL UNIVERSITY SYSTEM FOR INTERACTIVE COMPUTING MUSIC RELEASE II USER'S GUIDE - IUP NUMBER 5796-AAT **LY20-0757 S/370 MCGILL UNIVERSITY SYSTEM FOR INTERACTIVE COMPUTING MUSIC RELEASE II SYSTEM GUIDE - IUP NUMBER 5796-AAT **G320-1238 S/360 - S/370 MCGILL UNIVERSITY SYSTEM FOR INTERACTIVE COMPUTING MUSIC RELEASE II SYSTEM GUIDE - IUP NUMBER 5796-AAT **G320-1408 S/370 MCGILL UNIVERSITY SYSTEM FOR INTERACTIVE COMPUTING (MUSIC) RELEASE 2: IUP 5796-AAT PNOTICE **G821-1122 TSO COMMAND PROCESSOR - FDP 5798-AYF NOTICE **G821-1123 TSO COMMAND PROCESSOR - FDP 5798-AYF SYSTEMS GUIDE **SB21-1124 TSO COMMAND PROCESSOR - FDP 5798-AYF SYSTEMS GUIDE **SB21-1273 TSO/VS2 PROGRAMMING CONTROL FACILITY - FDP 5798-BLJ - NOTICE **SB21-1274 TSO/VS2 PROGRAMMING CONTROL FACILITY - FDP 5798-BLJ - NOTICE **SB21-1274 TSO/VS2 PROGRAMMING CONTROL FACILITY - FDP 5798-BLJ DESCRIPTION/OPERATIONS **LB21-1275 TSO/VS2 PROGRAMMING CONTROL FACILITY - FDP 5798-BLJ SYSTEMS GUIDE **SH18-0007 TSO 3270 PRINTER SUPPORT PROGRAMMING RPQ U946666 DESCRIPTION AND OPERATION MANUAL PROGRAM NUMBER 5799-ALB **LB116-1101 TSO 3270 FRINTER SUPPORT PROGRAMMING RPQ U94666 SYSTEMS AND LOGIC MANUAL PROGRAM MUMER 5799-ALB FEATURE NUMBER 6831 **GH20-1638 TSO - 3270 STRUCTURED PROGRAMMING FACILITY (SPF), GENERAL INFORMATION - PROGRAM NO, 5740-TZ2 **GH20-4279 TSO-3270 STRUCTURED PROGRAMMING FACILITY - PROG. NO. 	**SB21-1250	DOS/VS POWER WORKSTATION SUPPORT FOR THE IBM 2922
 **SH 20-1103 \$/370 MCGILL UNIVERSITY SYSTEM FOR INTERACTIVE COMPUTING MUSIC RELEASE II PROGRAM DESCRIPTION OPERATIONS MANUAL - IUP NUMBER 5796-AAT **SH 20-1104 \$/370 MCGILL UNIVERSITY SYSTEM FOR INTERACTIVE COMPUTING MUSIC RELEASE II USER'S GUIDE - IUP NUMBER 5796-AAT **LY20-0757 \$/370 MCGILL UNIVERSITY SYSTEM FOR INTERACTIVE COMPUTING MUSIC RELEASE II USER'S GUIDE - IUP NUMBER 5796-AAT **G320-1238 \$/360 - \$/370 MCGILL UNIVERSITY SYSTEM FOR INTERACTIVE COMPUTING MUSIC RELEASE II SYSTEM GUIDE - IUP NUMBER 5796-AAT **G320-1408 \$/370 MCGILL UNIVERSITY SYSTEM FOR INTERACTIVE COMPUTING (MUSIC) RELEASE 2: IUP 5796-AAT NOTICE **G320-1408 \$/370 MCGILL UNIVERSITY SYSTEM FOR INTERACTIVE COMPUTING (MUSIC) RELEASE 2: IUP 5796-AAT NOTICE **G821-1122 TSO COMMAND PROCESSOR - FDP 5798-AYF DESCRIPTION/OPERATIONS **LB21-1124 TSO COMMAND PROCESSOR - FDP 5798-AYF DESCRIPTION/OPERATIONS **LB21-1273 TSO/VS2 PROGRAMMING CONTROL FACILITY - FDP 5798-BBJ DESCRIPTION/OPERATIONS **LB21-1274 TSO/VS2 PROGRAMMING CONTROL FACILITY - FDP 5798-BBJ DESCRIPTION/OPERATIONS **LB21-1275 TSO/VS2 PROGRAMMING CONTROL FACILITY - FDP 5798-BBJ SYSTEMS GUIDE **SH 18-0007 TSO 3270 PRINTER SUPPORT PROGRAMMING RPQ U946866 DESCRIPTION AND OPERATION MANUAL PROGRAM NUMBER 5799-ALB **LY 18-1101 TSO 3270 PRINTER SUPPORT PROGRAMMING RPQ U94666 TSO - 3270 STRUCTURED PROGRAMMING RPC U94666 TSO - 3270 STRUCTURED PROGRAMMING RACILITY (SPF), GENERAL INFORMATION - PROGRAMMING FACILITY (SPF), GENERAL INFORMATION - PROGRAMMING FACILITY - FROG. NO. 	**LB21-1251	DOS/VS POWER WORKSTATION SUPPORT FOR THE IBM 2922
HUSIC RELEASE II PROGRAM DESCRIPTION OPERATIONS MANUAL - IUP NUMBER 5796-AAT**SH20-1104S/370 MCGILL UNIVERSITY SYSTEM POR INTERACTIVE COMPUTING MUSIC RELEASE II USER'S GUIDE - IUP NUMBER 5796-AAT**LY20-0757S/370 MCGILL UNIVERSITY SYSTEM FOR INTERACTIVE COMPUTING MUSIC RELEASE II SYSTEM GUIDE - IUP NUMBER 5796-AAT**G320-1238S/360 - S/370 MCGILL UNIVERSITY SYSTEM FOR INTERACTIVE COMPUTING GENERAL INFORMATION MANUAL - PROGRAM NUMBER 5796-AAT**G320-1408S/370 MCGILL UNIVERSITY SYSTEM FOR INTERACTIVE COMPUTING (MUSIC) RELEASE 2: IUP 5796-AAT NOTICE**G821-1122TSO COMMAND PROCESSOR - FDP 5798-AYF NOTICE**SB2L-1123TSO COMMAND PROCESSOR - FDP 5798-AYF DESCRIPTION/OPERATIONS**LB21-1124TSO COMMAND PROCESSOR - FDP 5798-AYF DESCRIPTION/OPERATIONS**LB21-1273TSO/VS2 PROGRAMMING CONTROL FACILITY - PDP 5798-BBJ DESCRIPTION/OPERATIONS**LB21-1274TSO/VS2 PROGRAMING CONTROL FACILITY - FDP 5798-BBJ DESCRIPTION/OPERATIONS**LB21-1275TSO/VS2 PROGRAMMING CONTROL FACILITY - FDP 5798-BBJ DESCRIPTION AND OPERATION ANUAL PROGRAMMING RPQ U946866 DESCRIPTION AND OPERATION ANUAL PROGRAMMING RPQ U946866 DESCRIPTION AND OPERATION PROGRAMMING RPO U946866 DESCRIPTION AND OPERATION PROGRAMMING RPO U946866 DESCRIPTION AND OPERATION PROGRAMMING RPO U946866 DESCRIPTION AND OPERATION PROGRAM NUMBER 5799-ALB FEATURE NUMBER 6731**G	<u>39 Time Sharing</u>	
 **SH 20-1104 \$/370 MCGILL UNIVERSITY SYSTEM FOR INTERACTIVE COMPUTING MUSIC RELEASE II USER'S GUIDE - JUP NUMBER 5796-AAT **LY 20-0757 \$/370 MCGILL UNIVERSITY SYSTEM FOR INTERACTIVE COMPUTING MUSIC RELEASE II SYSTEM GUIDE - JUP NUMBER 5796-AAT **G3 20-1238 \$/360 - \$/370 MCGILL UNIVERSITY SYSTEM FOR INTERACTIVE COMPUTING GENERAL INFORMATION MANUAL - PROGRAM NUMBER 5796-AAT **G3 20-1408 \$/370 MCGILL UNIVERSITY SYSTEM FOR INTERACTIVE COMPUTING (MUSIC) RELEASE 2: JUP 5796-AAT NOTICE **G82 1-1122 TSO COMMAND PROCESSOR - FDP 5798-AYF NOTICE **SB21-1124 TSO COMMAND PROCESSOR - FDP 5798-AYF DESCRIPTION/OPERATIONS **LB21-1124 TSO COMMAND PROCESSOR - FDP 5798-AYF DESCRIPTION/OPERATIONS **SB21-1273 TSO/VS2 PROGRAMMING CONTROL FACILITY - FDP 5798-BJ - NOTICE **SB21-1274 TSO/VS2 PROGRAMMING CONTROL FACILITY - FDP 5798-BJ **LB21-125 TSO/VS2 PROGRAMMING CONTROL FACILITY - FDP 5798-BJ SYSTEMS GUIDE **SH 18-0007 TSO 3270 PRINTER SUPPORT PROGRAMMING RPQ U946866 DESCRIPTION AND OPERATION MANUAL PROGRAM NUMBER 5799-ALB **LY 18-1101 TSO 3270 PRINTER SUPPORT PROGRAMMING RPQ U94866 SYSTEMS AND LOGIC MANUAL PROGRAM NUMBER 5799-ALB FEATURE NUMBER 6831 **GH 20-1638 **GH 20-1638 TSO-3270 STRUCTURED PROGRAMMING FACILITY (SPF), GENERAL INFORMATION - PROGRAM NO. 5740-XZ2 **GH 20-4279 TSO-3270 STRUCTURED PROGRAMMING FACILITY - PROG. NO. 	**SH 20-110 3	MUSIC RELEASE II PROGRAM DESCRIPTION OPERATIONS MANUAL - IUP
 **LY20-0757 \$/370 MCGILL UNIVERSITY SYSTEM FOR INTERACTIVE COMPUTING MUSIC RELEASE II SYSTEM GUIDE - IUP NUMBER 5796-AAT **G320-1238 \$/360 - \$/370 MCGILL UNIVERSITY SYSTEM FOR INTERACTIVE COMPUTING GENERAL INFORMATION MANUAL - PROGRAM NUMBER 5796-AAT **G320-1408 \$/370 MCGILL UNIVERSITY SYSTEM FOR INTERACTIVE COMPUTING (MUSIC) RELEASE 2: IUP 5796-AAT NOTICE **G821-1123 TSO COMMAND PROCESSOR - FDP 5798-AYF NOTICE **SB21-1124 TSO COMMAND PROCESSOR - FDP 5798-AYF DESCRIPTION/OPERATIONS **LB21-1124 TSO COMMAND PROCESSOR - FDP 5798-AYF SYSTEMS GUIDE **SB21-1273 TSO/VS2 PROGRAMMING CONTROL FACILITY - FDP 5798-BBJ - NOTICE **SB21-1274 TSO/VS2 PROGRAMMING CONTROL FACILITY - FDP 5798-BBJ DESCRIPTION/OPERATIONS **LB21-1275 TSO/VS2 PROGRAMMING CONTROL FACILITY - FDP 5798-BBJ SYSTEMS GUIDE **SH 18-0007 TSO 3270 PRINTER SUPPORT PROGRAMMING RPQ U946866 DESCRIPTION AND OPERATION MANUAL PROGRAM NUMBER 5799-ALB **LY 18-1101 TSO 3270 PRINTER SUPPORT PROGRAMMING RPQ U94866 SYSTEMS AND LOGIC MANUAL PROGRAM NUMBER 5799-ALB FEATURE NUMBER 6831 **GH 20-1638 TSO- 3270 STRUCTURED PROGRAMING FACILITY - PROG. NO. 	**SH20-1104	S/370 MCGILL UNIVERSITY SYSTEM FOR INTERACTIVE COMPUTING
 **G320-1238 \$/360 - \$/370 MCGILL UNIVERSITY SYSTEM FOR INTERACTIVE COMPUTING GENERAL INFORMATION MANUAL - PROGRAM NUMBER 5796-AAT **G320-1408 \$/370 MCGILL UNIVERSITY SYSTEM FOR INTERACTIVE COMPUTING (MUSIC) RELEASE 2: IUP 5796-AAT NOTICE **G821-1122 TS0 COMMAND PROCESSOR - FDP 5798-AYF NOTICE **SB21-1123 TS0 COMMAND PROCESSOR - FDP 5798-AYF DESCRIPTION/OPERATIONS **LB21-1124 TS0 COMMAND PROCESSOR - FDP 5798-AYF SYSTEMS GUIDE **GB21-1273 TS0/VS2 PROGRAMMING CONTROL FACILITY - FDP 5798-BBJ - NOTICE **SB21-1274 TS0/VS2 PROGRAMMING CONTROL FACILITY - FDP 5798-BBJ DESCRIPTION/OPERATIONS **LB21-1275 TS0/VS2 PROGRAMMING CONTROL FACILITY - FDP 5798-BBJ SYSTEMS GUIDE **SH 18-0007 TS0 3270 PRINTER SUPPORT PROGRAMMING RPQ U946866 DESCRIPTION AND OPERATION MANUAL PROGRAM NUMBER 5799-ALB **LY 18-1101 TS0 3270 PRINTER SUPPORT PROGRAMMING RPQ U94866 SYSTEMS AND LOGIC MANUAL PROGRAM NUMBER 5799-ALB FEATURE NUMBER 8'831 **GH 20-1638 TS0 - 3270 STRUCTURED PROGRAMMING FACILITY - PROG. NO. 	* *LY 20 -0 757	S/370 MCGILL UNIVERSITY SYSTEM FOR INTERACTIVE COMPUTING
 **G320-1408 \$/370 MCGILL UNIVERSITY SYSTEM FOR INTERACTIVE COMPUTING (MUSIC) RELEASE 2: IUP 5796-AAT NOTICE **GB21-1122 TSO COMMAND PROCESSOR - FDP 5798-AYF NOTICE **SB21-1124 TSO COMMAND PROCESSOR - FDP 5798-AYF DESCRIPTION/OPERATIONS **LB21-1124 TSO/VS2 PROGRAMMING CONTROL FACILITY - FDP 5798-BBJ - NOTICE **SB21-1274 TSO/VS2 PROGRAMMING CONTROL FACILITY - FDP 5798-BBJ DESCRIPTION/OPERATIONS **LB21-1275 **SUPPOR AMMING CONTROL FACILITY - FDP 5798-BBJ DESCRIPTION/OPERATIONS **SH18-0007 TSO 3270 PRINTER SUPPORT PROGRAMMING RPQ U946866 DESCRIPTION AND OPERATION MANUAL PROGRAM NUMBER 5799-ALB **SH18-1101 TSO 3270 PRINTER SUPPORT PROGRAMMING RPQ U94866 SYSTEMS AND LOGIC MANUAL PROGRAM NUMBER 5799-ALB FEATURE NUMBER 8'831 **GH20-1638 **GH20-1638 TSO-3270 STRUCTURED PROGRAMMING FACILITY - PROG. NO. 	**G320-123 8	S/360 - S/370 MCGILL UNIVERSITY SYSTEM FOR INTERACTIVE Computing general information manual - program number
 **GB21-1122 TSO COMMAND PROCESSOR - FDP 5798-AYF NOTICE **SB21-1123 TSO COMMAND PROCESSOR - FDP 5798-AYF DESCRIPTION/OPERATIONS **LB21-1124 TSO COMMAND PROCESSOR - FDP 5798-AYF SYSTEMS GUIDE **GB21-1273 TSO/VS2 PROGRAMMING CONTROL FACILITY - FDP 5798-BBJ - NOTICE **SB21-1274 TSO/VS2 PROGRAMMING CONTROL FACILITY - FDP 5798-BBJ - NOTICE **LB21-1275 TSO/VS2 PROGRAMMING CONTROL FACILITY - FDP 5798-BBJ DESCRIPTION/OPERATIONS **LB21-1275 TSO/VS2 PROGRAMMING CONTROL FACILITY - FDP 5798-BBJ SYSTEMS GUIDE **SH18-0007 TSO 3270 PRINTER SUPPORT PROGRAMMING RPQ U946866 DESCRIPTION AND OPERATION MANU AL PROGRAM NUMBER 5799-ALB **LY 18-1101 TSO 3270 PRINTER SUPPORT PROGRAMMING RPQ U946866 SYSTEMS AND LOGIC MANUAL PROGRAM NUMBER 5799-ALB **GH20-1638 **GH20-1638 **GH20-4279 TSO-3270 STRUCTURED PROGRAMMING FACILITY - PROG. NO. 	**G320-1408	S/370 MCGILL UNIVERSITY SYSTEM FOR INTERACTIVE COMPUTING
 **LB21-1124 TSO COMMAND PROCESSOR - FDP 5798-AYF SYSTEMS GUIDE **GB21-1273 TSO/VS2 PROGRAMMING CONTROL FACILITY - FDP 5798-BBJ - NOTICE TSO/VS2 PROGRAMMING CONTROL FACILITY - FDP 5798-BBJ DESCRIPTION/OPERATIONS **LB21-1275 TSO/VS2 PROGRAMMING CONTROL FACILITY - FDP 5798-BBJ SYSTEMS GUIDE **SH18-0007 TSO 3270 PRINTER SUPPORT PROGRAMMING RPQ U946866 DESCRIPTION AND OPERATION MANUAL PROGRAM NUMBER 5799-ALB **LY 18-1101 TSO 3270 PRINTER SUPPORT PROGRAMMING RPQ U94866 SYSTEMS AND LOGIC MANUAL PROGRAM NUMBER 5799-ALB FEATURE NUMBER 8831 **GH20-1638 TSO - 3270 STRUCTURED PROGRAMMING FACILITY (SPF), GENE RAL INFORMATION - PROGRAM NO. 5740-XT2 **GH20-4279 TSO-3270 STRUCTURED PROGRAMMING FACILITY - PROG. NO. 		TSO COMMAND PROCESSOR - FDP 5798-AYF NOTICE
GB 21-1273TSO/VS2 PROGRAMMING CONTROL FACILITY - FDP 5798-BBJ - NOTICESB21-1274TSO/VS2 PROGRAMMING CONTROL FACILITY - FDP 5798-BBJ DESCRIPTION/OPERATIONS**LB21-1275TSO/VS2 PROGRAMMING CONTROL FACILITY - FDP 5798-BBJ SYSTEMS GUIDE**SH18-0007TSO 3270 PRINTER SUPPORT PROGRAMMING RPQ U946866 DESCRIPTION AND OPERATION MANUAL PROGRAM NUMBER 5799-ALB**LY 18-1101TSO 3270 PRINTER SUPPORT PROGRAMMING RPQ U948666 SYSTEMS AND LOGIC MANUAL PROGRAM NUMBER 5799-ALB FEATURE NUMBER 8'831**GH 20-1638TSO - 3270 STRUCTURED PROGRAMMING FACILITY (SPF), GENE RAL INFORMATION - PROGRAM NO. 5740-XT2**GH 20-4279TSO-3270 STRUCTURED PROGRAMMING FACILITY - PROG. NO.		
SB21-1274TSO/VS2 PROGRAMMING CONTROL FACILITY - FDP 5798-BBJ DESCRIPTION/OPERATIONSLB21-1275TSO/VS2 PROGRAMMING CONTROL FACILITY - FDP 5798-BBJ SYSTEMS GUIDE**SH18-0007TSO 3270 PRINTER SUPPORT PROGRAMMING RPO U946866 DESCRIPTION AND OPERATION MANUAL PROGRAM NUMBER 5799-ALB**LY18-1101TSO 3270 PRINTER SUPPORT PROGRAMMING RPO U94866 SYSTEMS AND LOGIC MANUAL PROGRAM NUMBER 5799-ALB FEATURE NUMBER 8831**GH20-1638TSO - 3270 STRUCTURED PROGRAMMING FACILITY (SPF), GENERAL INFORMATION - PROGRAM NO. 5740-XT2**GH20-4279TSO-3270 STRUCTURED PROGRAMMING FACILITY - PROG. NO.		
DESCRIPTION/OPERATIONS**LB21-1275TSO/VS2 PROGRAMMING CONTROL FACILITY - FDP 5798-BBJ SYSTEMS GUIDE**SH18-0007TSO 3270 PRINTER SUPPORT PROGRAMMING RPO U946866 DESCRIPTION AND OPERATION MANUAL PROGRAM NUMBER 5799-ALB**LY18-1101TSO 3270 PRINTER SUPPORT PROGRAMMING RPO U94866 SYSTEMS AND LOGIC MANUAL PROGRAM NUMBER 5799-ALB FEATURE NUMBER 8'831**GH20-1638TSO - 3270 STRUCTURED PROGRAMMING FACILITY (SPF), GENERAL INFORMATION - PROGRAM NO. 5740-XT2**GH20-4279TSO-3270 STRUCTURED PROGRAMMING FACILITY - PROG. NO.		
SYSTEMS GUIDE**SH18-0007TSO 3270 PRINTER SUPPORT PROGRAMMING RPQ U946866 DESCRIPTION AND OPERATION MANUAL PROGRAM NUMBER 5799-ALB**LY18-1101TSO 3270 PRINTER SUPPORT PROGRAMMING RPQ U94866 SYSTEMS AND LOGIC MANUAL PROGRAM NUMBER 5799-ALB FEATURE NUMBER 8'831**GH20-1638TSO - 3270 STRUCTURED PROGRAMMING FACILITY (SPF), GENERAL INFORMATION - PROGRAM NO. 5740-XT2**GH20-4279TSO-3270 STRUCTURED PROGRAMMING FACILITY - PROG. NO.		DESCRIPTION/OPERATIONS
DESCRIPTION AND OPERATION MANUAL PROGRAM NUMBER 5799-ALB**LY18-1101TSO 3270 PRINTER SUPPORT PROGRAMMING RPQ U94866 SYSTEMS AND LOGIC MANUAL PROGRAM NUMBER 5799-ALB FEATURE NUMBER 8'831**GH20-1638TSO - 3270 STRUCTURED PROGRAMMING FACILITY (SPF), GENERAL INFORMATION - PROGRAM NO. 5740-XT2**GH20-4279TSO-3270 STRUCTURED PROGRAMMING FACILITY - PROG. NO.		SYSTEMS GUIDE
AND LOGIC MANUAL PROGRAM NUMBER 5799-ALB PEATURE NUMBER 8831 **GH20-1638 TSO - 3270 STRUCTURED PROGRAMMING FACILITY (SPF), GENERAL INFORMATION - PROGRAM NO. 5740-XT2 **GH20-4279 TSO-3270 STRUCTURED PROGRAMMING FACILITY - PROG. NO.		DESCRIPTION AND OPERATION MANUAL PROGRAM NUMBER 5799-ALB
GENERAL INFORMATION - PROGRAM NO. 5740-XT2 **GH20-4279 TSO-3270 STRUCTURED PROGRAMMING FACILITY - PROG. NO.	**LY 18-1101	
**GH 20-4279 TSO-3270 STRUCTURED PROGRAMMING FACILITY - PROG. NO.	**GH 20-1638	
	**GH 20-4279	TSO-3270 STRUCTURED PROGRAMMING FACILITY - PROG. NO.

40 System Operation **GB 21-1294 OS/VS2 RELEASE 1 STORAGE UTILIZATION DISPLAY PROGRAM FDP 5798-BCL, NOTICE OS/VS2 RELEASE 1 STORAGE UTILIZATION DISPLAY PROGRAM **SB21-1295 FDP 5798-BCL DESCRIPTION/OPERATIONS **LB21-1296 OS/VS2 RELEASE 1 STORAGE UTILIZATION DISPLAY PROGRAM FDP 5798-BCI. - SYSTEMS GUIDE VM/370 SYSTEM FOR ONLINE TAPE AND DISK LIBRARIES - IUP **SH20-1606 5796-AGN, DESCRIPTION/OPERATIONS VM/370 SYSTEM FOR ONLINE TAPE AND DISK LIBRARIES - IUP 5796-AGN **LY20-2094 SYSTEM GUIDE ITE (Interactive Terminal Pacility) - Program Product (20-83) 20 General Information **LY28-6840 INDEX FOR THE OS/DOS ITF PLM, PROG. NOS. 5734-RC1 AND 3, 5736-RC1 AND 2 23 BASIC (see also 29 for PL/I and BASIC or 39 for TSO-ITF PL/I and BASIC) **5028-6835 IBM SYSTEM/360 OS/DOS ITF: BASIC TERMINAL USER'S GUIDE PROGRAM NUMBERS 5736-RC2, 5734-RC3 IBM SYSTEM/360 OS/DOS ITF: BASIC, REFERENCE CARD, PROG. NOS. **SX28-6814 5734-RC3 AND 5736-RC2 IBM SYSTEM/360 OS/DOS ITF PROGRAM LOGIC LANGUAGE COMPONENT: BASIC ROUTINES **LY28-6836 PROGRAM NUMBERS 5736-RC2, 5734-RC3 SYSTEM/360 OPERATING SYSTEM INTERACTIVE TERMINAL FACILITY -**LYC7-5018 BASIC MODULES - MICROFICHE LISTINGS - PROGRAM NUMBER 5734-BC3 **LYC7-5015 DOS ITF RELEASE II - BASIC ASSEMBLY LISTINGS - MICROFICHE PROG. PROD. 5736-RC2 29 PL/I **GC 28-6821 IBM SYSTEM/360 DISK OPERATING SYSTEM INTERACTIVE TERMINAL FACILITY PL/I AND BASIC (PROGRAM PRODUCT DESIGN OBJECTIVES) PROGRAM NUMBERS 5736-RC1, 5736-RC2 **GC 28-6897 OS INTERACTIVE TERMINAL FACILITY: PL/I AND BASIC - PROG. NOS. 5734-RC1, 5734-RC3, - FUNCTIONAL DESCRIPTION IBM SYSTEM/360 DISK OPERATING SYSTEM INTERACTIVE TERMINAL FACILITY: PL/I AND BASIC - PPS **GC 28-6830 PROGRAM NUMBERS: 5736-RC1 5736-RC2 **SC 28-6833 IBM SYSTEM/360 OS/DOS ITF: PL/I INTRODUCTION PROGRAM NUMBERS 5734-RC1, 5736-RC1 IBM SYSTEM/360 OS/DOS AND OS (TSO) ITF: PL/1 AND BASIC GENERAL INFORMATION, PROG. NOS. 5734-RC1/2/3/4, 5736-RC1/2 IBM SYSTEM/360 OS/DOS ITF: PL/I TERMINAL USER'S GUIDE **GC 28-6825 **SC 28-6834 PROGRAM NUMBERS 5734-RC1, 5736-RC1 IBM SYSTEM/360 OS/DOS ITF: PLI REFERENCE CARD **SX 28-6813 PROGRAM NUMBERS 5734-RC1, 5736-RC1 IBM SYSTEM/360 OS/DOS ITF PL/I PROGRAM LOGIC **LY28-6835 LANGUAGE COMPONENT: PL/I ROUTINES PROGRAM NUMBERS 5734-RC1, 5736-RC1 **LYC7-5016 IBM OS/360 ITF PL/I LISTINGS, PROG. PROD. 5734-RC1 **LYC7-5013 IBM DOS/360 ITF PL/I, LISTINGS - PROG. PROD. 5736-RC1 34 System Planning, Generation, Installation, SMF **SC 28-6836 IBM SYSTEM/360 OS/DOS ITF INSTALLATION REFERENCE MATERIAL PROGRAM NUMBERS 5734-RC1, 3; 5736-RC1, 2 <u>36 Control Program</u> **I.Y 28-6832 IBM SYSTEM/360 OS/DOS ITF PROGRAM LOGIC INTRODUCTION AND METHOD OF OPERATION PROGRAM NUMBERS 5734-RC1, 5734-RC3, 5736-RC1, 5736-RC2 IBM SYSTEM/360 OS/DOS ITF PROGRAM LOGIC INITIALIZATION SYSTEM CONTROL, AND SYSTEM SUPPORT PROGRAM LOGIC MANUAL - PROGRAM NUMBERS 5734-RC1, **LY28-6833 5734-RC3, 5736-RC1, 5736-RC2 IBM SYSTEM/360 OS/DOS ITF PROGRAM LOGIC **LY28-6834 LANGUAGE COMPONENT CONTROLLER PROGRAM LOGIC MANUAL PROGRAM NUMBERS 5734-RC1, 5734-RC3, 5736-RC1, 5736-RC2 **LY 28-6837 IBM SYSTEM/360 OS/DOS ITF PROGRAM LOGIC LANGUAGE COMPONENT: COMMON ROUTINES AND REFERENCE DATA PROGRAM NUMBERS 5734-RC1, RC3, 5736-RC1, RC2 124

**LY C7-5014	DOS ITF RELEASE II - SHARED ASSEMBLY LISTINGS - MICROFICHE
**LYC7-5017	IBM OS/360 ITF SHARED - PROG. PROD. 5734-RC1/RC3
<u>39 Time Sharing</u>	
**SC28-6838	IBM SYSTEM/360 OPERATING SYSTEM (TIME SHARING OPTION) INTERACTIVE TERMINAL FACILITY: PL/1 INTRODUCTION PROGRAM NUMBER 5734-RC2
**GC28-6895	OS (TSO) IN TERACTIVE TERMINAL FACILITY: PL/I AND BASIC, FUNCTIONAL DESCRIPTION - PROG NOS. 5734-RC2; 5734-RC4
**5C 28-6839	IBM SYSTEM/360 OPERATING SYSTEM (TIME SHARING OPTION)
	INTERACTIVE TERMINAL FACILITY: PL/1 TERMINAL USER'S GUIDE PROGRAM NUMBER 5734-RC2
**SC 28-6840	IBM SYSTEM/360 OPERATING SYSTEM (TIME SHARING OPTION)
	INTERACTIVE TERMINAL FACILITY: BASIC TERMINAL USER'S GUIDE PROGRAM NUMBER 5734-RC4
**SC28-6841	IBM SYSTEM/360 OPERATING SYSTEM (TIME SHARING OPTION)
	INTERACTIVE TERMINAL FACILITY INSTALLATION REFERENCE MANUAL
**LY28-6845	PROGRAM NUMBERS 5734-RC2, 5734-RC4 IBM SYSTEM/360 OPERATING SYSTEM (TIME SHARING OPTION)
++1120-0045	INTERACTIVE TERMINAL FACILITY PROGRAM LOGIC INDEX
*******	PROGRAM NUMBERS 5734-RC2, 5734-RC4
**LY28-6842	IBM SYSTEM/360 OPERATING SYSTEM (TIME SHARING OPTION) INTERACTIVE TERMINAL FACILITY PROGRAM LOGIC INITIALIZATION.
	SYSTEM CONTROL, AND SYSTEM SUPPORT
	PROGRAM NUMBERS 5734-RC2, 5734-RC4
**LYC7-5033	TSO ITF (PL/I) LISTINGS, PROG. NOS. 5734-RC2, RC4
**LYC7-5034	SYSTEM/360 OPERATING SYSTEM TIME SHARING OPTION
	INTERACTIVE TERMINAL FACILITY (BASIC ONLY)
**LYC7-5035	PROGRAM PRODUCT LISTING MICROFICHE - PROGRAM NUMBER 5734-RC4 TSO ITF (SHARED) LISTINGS, PROG. NOS. 5734-RC2, RC4
1107 3033	100 11 (DRARDD) 1101 1805 1800, 805 5754 802, 804
79 Cross-Indust	ry (see also 82)
**GH20-1027	STAT/BASIC FOR SYSTEM/3 MODEL 6, ITF, AND VM/370-CMS:
	GENERAL INFORMATION, PROG. NOS. 5703-XA1, 5734-XA3
**SH20-1069	STAT/BASIC FOR SYSTEM/3 MODEL 6, ITF, AND VM/370-CMS: PROGRAM REFERENCE - PROGRAM NUMBERS 5703-XA1, 5734-XA3
**SH20-1070	STAT/BASIC FOR ITF AND VM/370-CMS: OPERATIONS GUIDE,
**GH20-4139	PROGRAM NUMBER 5734-XA3
**LY 20-0728	STAT/BASIC, PROG. PROD. 5734-XA3 SPECIFICATIONS STAT/BASIC FOR ATF AND VM/370 - CMS: LOGIC MANUAL,
	FEATURE NUMBER 8100 - PROGRAM NUMBER 5734-XA3
82 Cross-Indust	<u>ry - Mathematics and Science</u>
78 08990_149303	
**GH20-1175	BUSINESS ANALYSIS/BASIC GENERAL INFORMATION MANUAL, PROG.
	NOS. 5703-XM3 (SYSTEM/3 MODEL 6) AND 5734-XMB (ITF-OS/DOS/
**SH20-1262	TSO AND VM/370-CMS) BUSINESS ANALYSIS/BASIC FOR ITF AND VM/370-CMS OPERATIONS
++5120-1202	GUIDE, PROG. NO. 5734-XMB
**SH20-1264	BUSINESS ANALYSIS/BASIC PROGRAM REFERENCE MANUAL, PROG. NOS.
**GH 20-4,326	5703-XM4 (S/3 MOD 6), 5734-XMB (ITF-OS/DOS/TSO & VM/370-CMS) BUSINESS ANALYSIS/BASIC FOR SYSTEM/3 MODEL 6, ITF (OS, DOS,
	TSO), AND VM/370-CMS: SPECIFICATIONS, PROG. NOS. 5703-XM3
	AND 5734-XMB
**LY20-0840	BUSINESS ANALYSIS/BASIC LOGIC MANUAL, PROG. NOS. 5703-XM3
**GH20-1128	(SYSTEM/3 MODEL 6) AND 5734-XMB (ITF-OS/DOS/TSO, VM/370-CMS) MATH/BASIC FOR SYSTEM/3 MODEL 6, ITF, AND VM/370-CMS GENERAL
0120 1120	INFORMATION MANUAL, PROG. NOS. 5703-XM2 (SYSTEM/3) AND
	5734-XM8 (ITF AND VM/370-CMS)
**SH20-1157	MATH/BASIC FOR ITF AND VM/370-CMS: OPERATIONS GUIDE, PROGRAM NUMBER 5734-XM8
**SH20-1158	MATH/BASIC FOR SYSTEM/3 MODEL 6. ITF AND VM/370-CMS PROGRAM
	REFERENCE MANUAL, PROG. NOS. 5703-XM2 (S/3) AND 5734-XM8
*******	(ITF-OS/DOS/TSO AND VM/370-CMS)
**GH 20-4308	MATH/BASIC FOR SYSTEM/3 MODEL 6, ITF (OS, DOS, TSO), AND VM/370-CMS: SPECIFICATIONS, PROG. NOS. 5703-XM2 AND 5734-XM8
**LY 20-0804	MATH/BASIC FOR SYSTEM/3 MODEL 6, ITF, AND VM/370-CMS: LOGIC
	MANUAL, PROG. NOS. 5703-XM2 (SYSTEM/3) AND 5734-XM8 (ITF AND
	VM/370-CMS); FEATURE NOS. 8017, 8153

OTHER SUPPLEMENTARY INFORMATION (85-99)

85 Data Processing - Introductory Manuals and Texts

**SR 20-4438	CMS FOR PROGRAMMERS A PRIMER: (VM/370) TERMINAL-ORIENTED SELF-STUDY TEXT
**GC20-1668	DATA COMMUNICATIONS PRIMER: STUDENT TEXT
**SR 20-4461	INTRODUCTION TO DATA COMMUNICATIONS SYSTEMS STUDENT TEXT
**GC20-8096	INTRODUCTION TO DATA MANAGEMENT STUDENT TEXT
**GC 20-1684	INTRODUCTION TO IBM DATA PROCESSING SYSTEMS: STUDENT TEXT
**GC 20-1699	DATA PROCESSING GLOSSARY
**GC 20-1649	INTRODUCTION TO IBM DIRECT-ACCESS STORAGE DEVICES AND
0020 1019	ORGANIZATION METHODS: STUDENT TEXT
**GB 21-994 9	IBM CUSTOMER INFORMATION FDP/IUP REFERENCE SUMMARY
**G320-1621	IBM MARKETING PUBLICATIONS KHIC INDEX
**G310-0012	IBM WORLD TRADE MARKETING PUBLICATIONS KWIC INDEX
**GC20-1618	NUMBER SYSTEMS - STUDENT TEXT
**GC 20-1663	OS (6 OS/VS) DEVELOPMENT SUPPORT LIBRARIES; INSTALLATION MANAGEMENT TEXT
**SC 20-1651	A GUIDE TO PL/I FOR COMMERCIAL PROGRAMMERS (STUDENT TEXT)
**SC20-1637	A GUIDE TO PL/I FOR FORTRAN USERS: STUDENT TEXT
**SC28-6808	A PL/I PRIMER: STUDENT TEXT
**GE20-0312	PREFACE TO PL/I PROGRAMMING IN SCIENTIFIC COMPUTING
**GC28-6794	GUIDE TO PL/S II
**GH 20-1628	A GUIDE TO TESTING IN A COMPLEX SYSTEM ENVIRONMENT
**SR 20 - 4193	TSO COMMAND LANGUAGE FOR APPLICATION PROGRAMMERS - A PRIMER
++3K20-4193	
**SR20-4194	TERMINAL-ORIENTED SELF-STUDY TEXT
**SK20=4194	TSO COMMAND LANGUAGE FOR ADMINISTRATIVE APPLICATIONS
++0000 4000	A PRIMER: TERMINAL-ORIENTED SELF-STUDY TEXT
**GR 20 -4260	INTRODUCTION TO VIRTUAL STORAGE IN SYSTEM/370 STUDENT TEXT
**GA 32-0023	IBM 3803/3420 CUSTOMER CONVERSION GUIDE
87 Education =	<u>Course Catalogs</u>
**G320-1244	CUSTOMER EDUCATION COURSE CATALOG
**G520-2467	COURSE SELECTION GUIDE - DP EDUCATION FOR MANAGERS
<u>89 Installation</u>	Porms and Supplies
**GX28-6509	IBM SYSTEM/360 ASSEMBLER CODING FORM
**GX 28-6506	IBM SYSTEM/360 BASIC ASSEMBLER SHORT CODING FORM
**GX28-6507	IBM SYSTEM/360 BASIC ASSEMBLER LONG CODING FORM
**GX28-1464	COBOL CODING FORM
**GX 20-80 20	FLOWCHARTING TEMPLATE
**GX28-7327	FORTRAN CODING FORM
**GX 20-1701	GENERAL PURPOSE SYSTEMS SIMULATOR CODING FORM
	PROG. NOS. 5734-XS1, XS2, 5736-XS1, XS3, 360A-CS-17X, 19X
**GX 20-176 1	MATHEMATICAL PROGRAMMING INPUT FORM SYSTEM/360 - 1130
**GX20-1702	PROPORTIONAL RECORD LAYOUT FORM
**GX 20 - 1711	IBM SYSTEM/360 RECORD LAYOUT WORKSHEET
**GX21-9093	RPG CALCULATION SPECIFICATIONS SHEET
**GX 21-9092	RPG CONTROL CARD AND FILE DESCRIPTION SPECIFICATIONS FORM
**GX21-9129	RPG DEBUGGING TEMPLATE
**GX 21-9091	RPG EXTENSIONS AND LINE COUNTER SPECIFICATIONS SHEET
**GX 21-9094	RPG INPUT SPECIFICATIONS FORM
**GX 21-9090	RPG OUTPUT-FORMAT SPECIFICATIONS (FORM)
**GX24-3285	IBM 1030 DATA COLLECTION SYSTEM, IBM 1031 PROGRAM CHART
**GX 24-3092	IBM 1050 DATA COMMUNICATIONS SYSTEM
	TRANSMISSION - LIMITED MAXIMUM-MESSAGE-RATE GRAPH
**GX24-3124	PLANNING CHART, IBM 1050 DATA COMMUNICATION SYSTEM
**GX 24-3139	IBM 1050 DATA COMMUNICATION SYSTEM, OPERATOR INSTRUCTION SHEET.
**GX21-9011	IBM 1062 PROGRAM TAPE LAYOUT SHEET
**GX21-9017	IBM 1062 TERMINAL RECORD TAPE, DOCUMENT FEED, PRINTER PLANNING CHART
**GX27-2950	2250 DISPLAY LAYOUT SHEET
**GX 20-1751	IBM 2260 DISPLAY FORMAT
**GX 27-2901	IMAGE PLANNING CHART - 2760 OPTICAL IMAGE UNIT, REGISTRATION PUNCHING ACME
**GX 27-2902	IMAGE PLANNING CHART 2760 OPTICAL IMAGE UNIT REGISTRATION
	PUNCHING OXBERY
**GX 27-2903	2760 LAYOUT GUIDE (REGISTRATION PUNCHING-ACME)
**GX 27-2904	2760 LAYOUT GUIDE (OXBERRY)
**GX 27-2904	IBM 2760 OPTICAL IMAGE LINIT AUXILIARY SCREEN OVERLAY GUIDE
**GX 27-2951	IBM 2700 OFFICAL INAGE LINIT ACAILIANT SCREEN OVERLAT GOIDE
**GX 21-9186	IBM 3270 INFORMATION DISPLAY SISTER LATOUT SHEET
**GX21-9187	IBM 3740 JOB INSTRUCTIONS FORM
**GX 21-9185	IBM 3740 SISIAM PRINT CHART IBM 3747 DATA CONVERTER RUN SHEET
	The state bark contracts for SHEP.
95 EWS (EARLY W	
NOTE: EWS, publ	ished on microfiche, contains information useful in program
current and pro	hlem determination Automatic undating is available through

NOTE: EWS, published on microfiche, contains information useful in program support and problem determination. Automatic updating is available through SLSS (order-number subscription only).

**S2C0-0021	DOS/VS EARLY WARNING MICROFICHE
**S2C0-0031	EARLY WARNING MICROFICHE - OS/VIRTUAL SYSTEM
**S2C0-0051	MICROFICHE - EARLY WARNING 2025 AND LARGER FILE CARD
**S2C0-0301	MICROFICHE EARLY WARNING - PROGRAM PRODUCTS, CSP AND SCP

NOTE: PTF Listi	Temporary Fix) Listings ngs are available under SLSS. To order, specify ms number corresponding to the program of interest.
**SBOF-2250 **SBOF-6375	PTF FOR OS/VS2 PTF PROGRAM NUMBER 370N-AS 465 ASSEMBLER BASIC MODULES FOR 370 DOS
**SBOF-6376	PTF PROGRAM NUMBER 370N-CL-453 SYS. CONT. AND BASIC IOCS FOR 370 DOS
**SBOF-6377	PTF PROGRAM NUMBER 370N-CQ-469 BTAM FOR 370 DOS
**SBOF-6378	PTF PROGRAM NUMBER 370N-CQ-470 OTAM FOR 370 DOS
**SBOF-6379	PTF PROGRAM NUMBER 370N-DN-481 ON LINE TEST EXEC. PROG. FOR 370 DOS
**SBOF-6380	PTF PROGRAM NUMBER 370N-EU-490 EMULATOR FOR 370 DOS
**SBOF-6381	PTF PROGRAM NUMBER 370N-IO-454 DIRECT ACCESS METHOD FOR 370 DOS
**SBOF-6382	PTF PROGRAM NUMBER 370N-IO-455 CONSECUTIVE DISK IOCS FOR 370 DOS
**SBOF-6383	PTF PROGRAM NUMBER 370N-IO-456 CONSECUTIVE TAPE IOCS FOR 370 DOS
**SBOF-6384	PTF PROGRAM NUMBER 370N-IO-457 ISPNS FOR 370 DOS
** SBOF-6385	PTF PROGRAM NUMBER 370N-IO-458 CONSECUTIVE PT IOCS FOR 370 DOS
**SBOF-6386	PTF PROGRAM NUMBER 370N-IO-476, COMPILER I/O MODULES FOR 370 DOS
**SBOF-6387	PTF PROGRAM NUNBER 370N-IO-477 1259/1412/1419 MICR IOCS FOR 370 DOS
**SBOF-6388	PTF PROGRAM NUMBER 370N-IO-478 OPTICAL CHARACTER READER FOR 370 DOS
**SBOF-6389	PTF PROGRAM NUMBER $370N-CQ-493$ 3735 TERMINAL SUPPORT FOR 370 DOS
**SBOF-6390	PTF PROGRAM NUMBER 370N-UT-491 SYSTEM UTILITY PROGRAM FOR 370 DOS
**SBOF-6391	PTF PROGRAM NUMBER 370N-UT-492 EREP FOR 370 DOS
**SBOF-6392	PTF PROGRAM NUMBER 370N-SV-495 2311/2314/3330 SUPERVISOR FOR 370 DOS
**SBOF-6393	M20 EMULATOR (VERSION 4) PTF'S - PROG. NO. 370N-IC-002
**SBOF-6400	PTF LISTINGS FOR OS/VS1
**SBOF-6401	DOS PTF - PROGRAM NUMBER 5744-AS1
**SBOF-6402	155, 158/7074 EMUL PTF PROGRAM NUMBER 5744-AJ1
**SBOF-6403	165, 168/7080 EMULATOR - PTF PROGRAM NUMBER 5744-AL1
**SBOF-6404	165, 168/7094 EMULATOR - PTF PROGRAM NUMBER 5744-AM1
**SBOF-64Q5	165, 168/7074 EMULATOR PTF LISTINGS FOR PROGRAM NO. 5744-AK1
**SBOF-6407	EMULATOR PTF PROGRAM 5744-AH1
**SBOF-6440	PTF'S FOR DOS/VS ASSEMBLER COMPONENT NO. 5745-SC-ASM

99 Type I Program Listings (microfiche)

.

**GJD1-0001	SYSTEM/370 MODELS 158/168 SYSGEN ICR OS RELEASE 21.6
	PROGRAM NO. 3605-05-609
**GJD1-1480	IBM OPERATING SYSTEM/360 DOS EMULATOR PROGRAM FOR
	SYSTEM/370 MODELS 145 AND 155 - PROGRAM NUMBER 360C-EU-738
**GJD1-1640	OPERATING SYSTEM 370/165 OS-7094 INTEGRATED EMULATOR
	MICROFICHE LISTINGS - PROGRAM NUMBER 360C-EU-740
**GJD1-1641	<u>QS/360/370 OS/360 M16X/7074 EMULATOR LISTINGS -</u>
	PROG. NO. 360C-EU-739
**GJD1-1642	7080 EMULATOR FOR SYSTEM/370 MODEL 165 UNDER OPERATING
	SYSTEM/360 - MICROFICHE LISTING - PROGRAM NUMBER 360C-EU-737
**GJD1-1643	EMULATOR FOR 7074 ON S/370 MODEL 155 UNDER OS
	MICROFICHE – PROGRAM NUMBER 360C-EU-741
**GJD1-2063	DISK OPERATING SYTEM MODEL 155 EMULATOR
	MICROFICHE LISTINGS - PROGRAM NUMBER 360N-EU-490
**GJD1-2100	EMULATOR FOR 1401/1440/1460 ON THE SYSTEM/370 MODEL 155
	UNDER OS MICROFICHE LISTING - PROG. NO. 360C-EU-735
**GJD1-2150	EMULATOR FOR THE IBM 1410/7010 ON THE SYSTEM/370 MODEL 155
	UNDER OS - PROG. 360C-EU-736, LISTINGS
**GY B0-0854	IBM S/360, 370 ASYMMETRIC MULTIPROCESSING SYSTEM
	(ASP VERSION 3): LISTINGS MICROFICHE
	PROGRAM NUMBER 360 A-CK-15X
**GY B0-0856	S/370 HASP II VERSION 4 MICROFICHE - PROGRAM NUMBER
	370H-TX-001

**GYB0-8501	MICROFICHE FOR IBM SYSTEM/370 DISTRIBUTED SYSTEM - PROGRAM NUMBER 360A-TX-032
**SYC7-1117	SYSTEM/370 OS MULTIFONT PREPROCESSOR SUPPORT LISTINGS PROGRAM NUMBER 360A-TX-031
**SYC7-1119	SYSTEM/370 DOS NULTIFONT PREPROCESSOR SUPPORT LISTINGS PROGRAM NUMBER 360 A-TX-031
Type I DOS	(Version 4) for System/370 only
,**GJD1-4601	MODEL 20 EMULATOR ON S/370 USING DOS (V4) - PROGRAM NUMBER 370N-IC-002
**GJD2-4002 **GYC7-1900	370 DOS BTAM, MICROPICHE LISTING, PROG. NO. 370 N-CQ-469 S/370 DISK OPERATING SYSTEM ASSEMBLER D ASSEMBLY LISTINGS
**GYC7-1901	PROGRAM NUMBER 370N-AS-465 SYSTEM/370 DISK OPERATING SYSTEM MICROPICHE ASSEMBLY LISTINGS - SYSTEM CONTROL/BASIC IOCS - PROGRAM
**GYC7-1902	NUMBER 370N-CL-453 DOS 27.1 DIRECT ACCESS METHOD, ASSEMBLY LISTINGS, DDOC NO. 270N-10-450
**GYC7-1903	PROG. NO. 370N-IO-454 DOS 27 SEQUENTIAL DISK IOCS MICROFICHE LISTINGS - PROGRAM NUMBER 370N-IO-455
**GY C7-19 04	DOS 27 NAGNETIC TAPE IOCS MICROFICHE LISTINGS - PROGRAM NUMBER 370N-IO-456
**GY C7-1905 **GYC 7-1906	DOS 27 ISFMS MICROFICHE LISTING - PROGRAM NUMBER 370N-IO-457 DOS-27 PAPER TAPE IOCS - MICROFICHE LISTINGS
**GY C7-1907	PROGRAM NUMBER 360N-IO-458 Dos 27 System utility programs, 370N-ut-491 microfiche
**GYC7-1908	LISTING S/370 DISK OPERATING SYSTEM ENVIRONMENTAL RECORDING AND EDITING PROGRAM 370N-UT-492
**GYC7-1909	S/370 DISK OPERATING SYSTEM BASIC TELECOMMUNICATIONS ACCESS METHOD ASSEMBLY LISTINGS, PROGRAM NUMBER 370N-CQ-469
**GYC7-1910	S/370 DISK OPERATING SYSTEM QUEUED TELECOMMUNICATIONS ACCESS METHOD ASSEMBLY LISTINGS, PROGRAM NUMBER 370N-CQ-470
**G¥C7-1911	SYSTEM/370 DISK OPERATING SYSTEM MICROFICHE ASSEMBLY LISTINGS 3735 TERMINAL SUPPORT - PROGRAM NUMBER 370N-CQ-493
**GYC7-1912	SYSTEM/370 DISK OPERATING SYSTEM MICROFICHE ASSEMBLY LISTINGS OLTEP - PROGRAM NUMBER 370N-DN-481
**GYC7-1913	S/370 DISK OPERATING SYSTEM SYSTEM/370 EMULATOR ASSEMBLY LISTINGS - PROGRAM NUMBER 370N-EU-490
**GYC7-1914	SYSTEM/370 DISK OPERATING SYSTEM MICROFICHE ASSEMBLY LISTINGS COMPILER I/O MODULES - PROGRAM NUMBER 370N-I)-476
** GY C7-1915	S/370 DISK OPERATING SYSTEM MAGNETIC CHARACTER READER IOCS 370N-IO-477
**GY C7 - 1916	S/370 DISK OPERATING SYSTEM OPTICAL CHARACTER READER IOCS Assembly listings - program number 370n-10-478
**GY C7-1917	SYSTEM/370 DISK OPERATING SYSTEM MICROFICHE ASSEMBLY LISTINGS MICROFICHE INDEX
**GYC7-1918	DOS 27 ASSEMBLER F - MICROFICHE LISTING PROGRAM NUMBER 360N-AS-466
** GY C7 - 19 19	DOS 27 COBOL D - MICROPICHE LISTING program number 360n-cb-452
**G¥C7-1920	DOS 27 ANS COBOL - MICROFICHE LISTING PROGRAM NUMBER 360N-CB-482
**GY C7 - 1921	S/370 DISK OPERATING SYSTEM LANGUAGE CONVERSION PROGRAM ASSEMBLY LISTINGS, PROGRAM NUMBER 360N-CV-489
**GYC7-1922	S/370 DISK OPERATING SYSTEM FORTRAN IV Assembly listings - program no. 360n-f0-479
**GY C7-1923	DOS 27 FORTRAN LIBRARY SUB PROGRAM MICROFICHE LISTINGS PROGRAM NUMBER 360N-LH-480
** G Y C7 - 19 24	S/370 DISK OPERATING SYSTEM PL/1 ASSEMBLY LISTINGS, PROGRAM NUMBER 360N-PL-464
**GYC7-1925	NUMBER 360N-SM-450
**G¥C7-1926	S/370 DISK OPERATING SYSTEM MODULAR SORT/MERGE ASSEMBLY LISTINGS PROGRAM NUMBER 360N-SM-483
**GYC7-1927	DOS 27 UTILITIES GROUP I - MICROFICHE LISTINGS - PROGRAM NUMBER 360N-UT-461
**G¥C7-1928	S/370 DISK OPERATING SYSTEM GROUP 2 UTILITIES TAPE 360N-UT-462
**GY C7-1930	DOS 27.1 UTILITIES GROUP 3 MICROFICHE LISTING - PROGRAM NUMBER 360N-UT-463
**G¥C7-1931	S/370 DISK OPERATING SYSTEM MPS UTILITY MACROS MICROFICHE Assembly listings, prog. no. 360n-ut-471

Part 2. Abstracts

GA09-1600

-1600 <u>IBM 3270 INFORMATION DISPLAY SYSTEM CUSTOM FEATURE</u> <u>DESCRIPTION: 129-3270 ATTACHMENT (RPO 870093)</u> This Custom Feature Description manual, GA09-1600, is a component description of the 129 3270 attachment with programming considerations and source for operator's reference. It is for use of executives, programmers and operators; also IBM FE and Marketing personnel. Manual Manual //14//3270,3271,3272,3275,3277,3284,3286,0129/

GA18-2000

-2000 <u>IBM 3767 COMMUNICATION TERMINAL OPERATOR'S GUIDE</u> This manual contains operating procedures for the IBM 3767 Communication Terminal. A brief introduction presents general information that is of interest to the operator. Following chapters describe how to prepare the machine for operation (power-on, select mode, and so forth), how to handle the printer (replace ribbon, insert paper, adjust printing, and so forth), how to operate online (to host sys-tem), how to correct or edit data (stored in the buffer), and how to operate offline (as a keyboard-printer). A separate chapter is devoted to Problem Determination Pro-cedures (PDP); this chapter contains error recovery proced-ures and instructions for those cases where the error recurs or is not recoverable. Appendixes contain operating instructions for the Calculate-Scientific feature, and descriptions of 3767 lights, switches, and keys. Manual, 104 pages Manual, 104 pages 370//09//3767/

GA19-0034

IBM 1275 OPTICAL READER SORTER FOR SYSTEM/360 AND

SYSTEM/370 This publication describes the functional characteristics of the IBM 1275 Optical Reader Sorter and contains recommended programming techniques and complete operating instructions. The manual is intended primarily for systems analysts, programmers, and operators who are working in an OCR environment. The 1275 Optical Reader Sorter reads either of two

The 1275 Optical Reader Sorter reads either of two common types of optical character recognition (OCR) printing and sorts intermixed paper documents. Models 1 and 3 operate off-line; Models 2 and 4 can operate either on-line with an IBM System/360 Model 25, 30,40, or 50, or with an IBM System/370 Model 135, 145, 155, or 165, or off-line. For understanding the on-line operation of the 1275, the reader should be familiar with the Systems Reference Library, IBM System/310 Principles of Operation (GA22-6821). Systems Library, 116 pages SLSS - ORDER NO. SUBSCRIPTION ONLY

GA19-0036

-0036 PAPER AND PRINT QUALITY REQUIREMENTS FOR IBM 1270 AND 1275 <u>OPTICAL READER SORTERS</u> This publication describes the quality of paper and print required for documents that are to be read by the IBM 1270 and 1275 Optical Reader Sorters. The manual is intended for those responsible for providing the documents and for those who plan and maintain the optical character recognition system. The following topics are dealt with: 1. The mechanical and optical characteristics desired of the paper.

- The mechanical and optical characteristics desired of the paper. The sizes and conditions of documents. The quality of the printing, and the printing devices that can be used to obtain this quality. The procedures for manual, as well as machine, handling of the documents.

of the documents. For information on the 1270 and 1275 Optical Reader Sorters, refer to Systems Reference Library (SRL) IBM SYSTEM/360 COMPONENT DESCRIPTION - IBM 1270 OPTICAL READER Sorter, order no. GA19-0035 and component description - IBM 1275 OPTICAL READER SORTER, Order NO. GA19-0034. For information on the design of documents, refer to SRL FORM-DESIGN CONSIDERATIONS - SYSTEM PRINTERS, Order NO. GA24-3488. For information on the IBM printing devices dealt with in the manual, refer to SRL IBM 1403 PRINTER COMPONENT DESCRIPTION, Order NO. GA24-3073 and to the booklet IBM TYPING INSTRUCTIONS FO OPTICAL CHARACTER RECOGNITION. Systems Reference Library Manual, 34 pages SLSS - ORDER NO. SUBSCRIPTION ONLY

GA19-0049

1009 IBM SYSTEM/360 AND SYSTEM/370 COMPONENT DESCRIPTION AND OPERATING PROCEDURES: IBM 1288 OPTICAL PASE READER, MODEL 1 IBM prepared this publication as an aid for IBM System/360 and System/370 programmers, systems analysts, supervisors, and operators. Sections of the manual also include

and system/370 programmers, systems analysts, supervisors, and operators. Sections of the manual also include information of interest to forms designers, maufacturers and input document printers. Programmers, systems analysts, and supervisors should be familiar with the system to which the 1288 is attached. For order numbers and names of other publications describing the IBM System/360 and System/370, see the IBM System/360 and System/370 Bibliography, GA22-6822.

GA21

See Handwriting Numbers and symbols for the IBM Optical Reader, SR29-1280, and the Handwriting Practice Sheet, SR29-1281, for proper handwriting for 1288 input. For information about document design and input quality control, see the OCR Input Preparation Guide for the IBM 1287/1288 Character Readers, GC20-1686. Ready reference information for 1288 operators is provided by the Operator Guide, G229-4078 Document Gage for Machine Setup, GX21-9106. Manual, 104 pages SLSS - ORDER NO. SUBSCRIPTION ONLY

GA21-9001

JUGI <u>CONFIGURATOR</u> <u>Sheet lists units that can be used in a 1060 System</u> <u>Configuration</u> <u>Configurator Sheet, 8 1/2 x 11, 2 sides</u> //00//1060,1061,1062/

GA21-9010 -9010 IBM 1060 DATA COMMUNICATIONS SYSTEM INSTALLATION MANUAL -PHYSICAL PLANNING This publication contains detailed information on physical planning for the IBM 1060 Data Communication System. Dimensions, weights, cable specifications, service clearances, physical information for each unit, and electrical and environmental requirements are included. Systems Reference Library Manual, 18 pages //15//1060,1061,1062/

GA21-9025

-9025 <u>IBM 1442-N1 AND N2 COMPONENT DESCRIPTION AND OPERAFING</u> <u>PROCEDURES - SRL MANUAL</u> This publication describes the operating principles, machine features, and operating procedures of the IBM 1442-N1 Card Read-Punch and the IBM 1442-N2 Card Punch. Also, it discusses in general the operation of these devices with IBM System/360. Manual. 20 pages Manual, 20 pages 360,370//02//1442/

GA21-9026

-9026 IBM 2501 MODELS BI AND B2 COMPONENT DESCRIPTION AND OPERATING PROCEDURES This publication describes the operation of the IBM 2501 Card Reader Models B1 and B2 with IBM System/360 Models 30 and higher. Operating principles, system communication, and operating procedures are presented. This manual assumes that the reader is familiar with the operation of the IBM System/360, as described in the SRL publication, IBM SYSTEM/360 PRINCIPLES OF OPERATION, Order Number GA22-6821. Manual 16 pages Manual, 16 pages 360,370//02//2501/

GA21-9027

JEM 2520-B1, B2, AND B3, COMPONENT DESCRIPTION AND OPERATING PROCEDURES - SRL MANUAL. This publication describes the IBM 2520 Card Read Punch Model B1 and the IBM 2520 Card Punch Models B2 and B3 with IBM System/360 Models 30 and above. Included are discussions of machine features and operating principles discussions of machine features and operating principles and procedures. For information about attaching the 2520 to System/360 channels, see the publication IBM SYSTEM/360 CHANNEL characteristics and functional evaluation, (GA24-3411). Manual, 36 pages 360,370//02//2520/

GA21-9028

-9028 <u>IBM 357/1030/2790</u> <u>BADGE SPECIFICATIONS</u> This publication provides the specifications for the manufacture of laminated and embossed badges for the IBM 357 and IBM 1030 Data Collection Systems and the IBM 2790 Data Communication System. Included in this publication are: dimensions, a material listing, suggested laminating procedures, quality control measures, and punched-hole registration-checking procedures. Individual differences in manufacturing equipment may require some modification to time, temperature, and pressure specification; test badges should be manufactured and checked to provide a basis for possible modifications. SRL, 16 pages //09//1030,1031,1032,0357,2790,2791/

GA21-9033

IBM SYSTEM/360 COMPONENT DESCRIPTION AND OPERATING PROCEDURES, IBM 2540 CARD READ PUNCH - SRL MANUAL This publication explains the operating principles, procedures, and controls of the IBM 2540 Card Read Punch. Special features for the 2540 are also discussed. refer to the IBM 2821 Control Unit SRL (GA24-3312), refer to the IBM 2821 Control Unit SRL (GA24-3312), for information concerning the commands, status and sense indicators, and other programming considerations that affect the 2540. For similar information about an IBM 2540 attached to an IBM System/360 through the integrated 2540 attachent feature, refer to IBM SYSTEM/360 MODEL 25 functional characteristics, (GA24-3510). Manual, 16 pages 360,370//02//2540/ 9041 <u>IBM 1035 COMPONENT DESCRIPTION AND OPERATING PROCEDURES</u> This publication describes the IBM 1035 Badge Reader and its operation with other units of the IBM 1030 Data Collection System. Included are descriptions of the special features available for units of a 1030 system in which 1035's are used, and an explanation of system timings for badge-only operations. Systems Reference Library Manual, 28 pages (1035) //09//1035/

GA21-9064

-9064 IBM SYSTEM/360 COMPONENT DESCRIPTION AND OPERATING <u>PROCEDURES IEM 1287 OPTICAL READER</u> This publication describes the IEM 1287 Optical Reader and its features, operating principles and procedures, and operations with IBM System/360. The manual also contains detailed specifications for input documents and tapes, and for input data quality. Systems Reference Library Manual, 92 pages 360,370//04//1287/

GA21-9078

-9078 <u>IBM 5486 CARD SORTER OPERATOR'S GUIDE</u> This manual describes the use of the IBM 5486 Card Sorter. The 96-Column Card, card coding, and carl handling and the operation of the sorter are explained. Examples of the various types of sorting are presented. These examples are designed to help you fully understand what to do and how to do it. Therefore, it is not necessary to have previous knowledge of sorting to use this manual. Keys, lights, switches, and special features are discussed in appropriate sections. Product Manual, 42 pages //10//5486/

GA21-9081

9081 IBM SYSTEM/360 COMPONENT DESCRIPTION IBM 1288 OPTICAL PAGE READER MODEL 1 This publication is a reference manual for the IBM 1288 Optical Page Reader, which serves as an input device for the IBM System/360 Models 25, 30, 40, and 50. This manual, which is organized by function, discusses: Interconnection between the 1288 and the processing unit unit.

Interconnection between the 1288 and the processing unit.
Characters read by the 1288 and their data codes.
Data transfer between the 1288 and the system.
Programming information about 1288 control, status signals, and sense indications.
Optical Mark data recording and reading.
Operator controls for the 1288.
Operating procedures for the 1288 that are not application dependent.
Input document design and printing.
Special features for the 1288.
The principle audience for this publication will be IBM System/360 programmers, system analysts, supervisors, and operators. Others who will use the manual are forms designers, forms manufacturers, and ispervisors using this manual will need to be familiar with the system to which the 1288 is attached.
Systems Reference Library Manual, 54 pages 360,370//04//1288/

GA21-9124

mode. The manual contains information about instructions and The manual contains conditions, and recovery commands error indications, conditions, and recovery procedures, a description of the devices, data about operator procedures and controls, and application hints. Manual, 136 pages 370//02//3504,3505,3525/

GA21-9131

374<u>1</u> DATA <u>STATION OPERATOR'S GUIDE</u> This book gives a 3741 operator procedures for doing normal key entry operations. It is for people who are, or will be doing key entry jobs with a 3741. The operator's guide is to be used as a reference to find the necessary steps to perform a job. Manual, 128 pages //08//3741/

GA21

GA21-9136

3742 DUAL DATA STATION OPERATOR'S GUIDE This book gives a 3742 operator procedures for doing normal key entry operations. It is for people who are, or will be doing key entry jobs with a 3742. The operator's guide is to be used as a reference to find the necessary steps to perform a job. Manual, 120 pages //08//3742/

GA21-9139

-9139 <u>IBM 1287 OPTICAL READER MODEL 5: GENERAL INFORMATION</u> This manual contains introductory information about the 1287 Optical Reader Model 5 for programmers, system analysts, supervisors, and machine operators. To fully understand the content of this manual, readers should be familiar with other 1287 models. References to the 1287 SRL 6A21-9064 are made throughout the manual where basic 1287 operations information is necessary to understand Model 5 functions. General Information Manual, 16 pages 360,370//04//1287/

GA21-9143 IBM 3881 OPTICAL MARK READER MODELS 1 AND 2 REFERENCE MANUAL AND OPERATOR'S GUIDE This manual describes the use of the 3881 Model 1 as an on-line reader, and the use of the 3881 as a reader that reads marks onto magnetic tape via an IBM Model 2 3410. The manual provides customer management, analysts, and programmers with flexible information about the functions and capabilities of the 3881. It describes the format of 3881 forms, explains forms layout, and printing and ink specifications. It contains sections on marking the forms with pencil, preprinted marks, and IBM line printers. The manual describes how to control 3881 by means of the IBM 3881 Format Control Sheets and how to control on-line 3881s by System/370 commands (assembler level programming). An operator's guide section provides detailed information about lights, keys, error stops, and operating procedures. Manual, 100 pages 370,5410,5415//04//3881/

GA21-9144

-9144 IBM 2596 CARD READ PUNCH PROGRAMMER'S REFERENCE MANUAL AND OPERATOR'S GUIDE - SYSTEMS REFERENCE LIBRARY This manual describes the IBM 2596 Card Read Punch. The manual is intended for IBM System/360 or IBM System/370 systems analysts, programmers experienced in assembler language, and operators. This manual describes the following: o General hardware characteristics of the 2596. o Commands, status bytes, sense bytes and timing considerations. o Keys, lights, and operating procedures.

- o Keys, lights, and operating procedures. Manual. 41 pages 360,370//02//2596/

GA21-9147 -9147 <u>IBM 3886 OPTICAL CHARACTER READER MODEL I REFERENCE MANUAL</u> The IBM 3886 Optical Character Reader Reference Manual (MODEL I) contains operational capabilities and programming requirements for the 3886 Model I. The manual is written for customer management, systems analysts, and data processing equipment operators, familiar with data processing operations, but not necessarily with OCR devices or techniques. Manual, 70 pages 370//04//3886/

GA21-9148

-9148 <u>IBM 3886 OPTICAL CHARACTER READER INPUT DOCUMENT DESIGN</u> <u>GUIDE AND SPECIFICATIONS</u> The 3886 Document Design Guide contains detailed instructions and specifications for the preparation of acceptable input documents for the IBM 3886. The manual is written for systems analysts, forms design personnel, and forms manufacturers. Manual, 45 pages 370//04//3886/

GA21-9150

-9150 IBM SYSTEM/360 AND SYSTEM/370 COMPONENT DESCRIPTION AND OP ERATING PROCEDURES: IEM 1287 OPTICAL READER, MODEL 5 This publication is a reference manual for the IEM 1287 Optical Reader, Model 5, which serves as an input device for the IBM System/360 Models 22, 25, 30, 40, 50, 65, 65MP, 75, and when in 65 mode, 67; and IBM System/370 Models 135, 145, 155, and 165. This manual, which is organized by function, discusses: 0 Interconnection between the 1227 and the serve 0

- Interconnection between the 1287 and the processing
- o
- n
- Interconnection between the 1287 and the processing unit. Characters read by the 1287 and their data codes. Special features for the 1287. Data transfer between the 1287 and the system. Programming information about 1287 control, status signals, and sense indications. Operator controls for the 1287. Operating procedures for the 1287 that are not application dependent. Input document design and printing. Input data printing. 0
- 0
- 0
- o

GA21

The principle audience for this publication will be IBM System/360 and IBM System/370 programmers, system analysts, supervisors, and operators. Others who will use the manual are forms designers, forms manufacturers, and input document printers. Programmers, systems analysts, and supervisors using this manual will need to be familiar with the system to which the 1287 is attached. Manual, 92 pages 360,370//04//1287/

GA21-9152 IBM 3740 DATA ENTRY SYSTEM - SYSTEM SUMMARY AND INSTALLATION PHYSICAL PLANNING This manual is intended for customer executives, customer DP managers, key entry spervisors, and installation planning consultants. It should be used where general information about the system is required. The manual contains descriptive information about the system and each unit. Discussions of available functions and features, information on the media, probable programming changes, and suggested operating procedures are included. Installation planning information is also part of this publication. In addition, a bibliography of applicable teleprocessing section. Manual, 64 pages //08//3740,3741,3742,3747,3713,3540/ Manual

GA21-9154

IBM <u>3886 OPTICAL CHARACTER READER MODEL 2 COMPONENT</u> REFERENCE MANUAL The IBM 3886 OCR Model 1 Component Reference Manual contains component description and operational capabilities of the 3886 Model 1. The manual is written for 3886 Mod 1 users, systems analysts, supervisors, and operators. Sections of the manual also contain information of interest to programmers. Manual, 92 pages //04//3886/

GA21-9167

-9167 <u>IEM SYSTEM/370: 5425 MULTI-FUNCTION CARD UNIT PROGRAMMER'S</u> <u>REFERENCE MANUAL AND OPERATOR'S GUIDE</u> This manual describes the IBM 5425 Multi-Function Card Unit, Models Al and A2, which is a natively-attached 96-column card reader for IBM System/370. The manual will be of interest to IBM System/370 systems analysts, programmers experienced in assembler language, and operators. Besides describing the devices, the manual describes the commands, status bytes, sense bytes, and timing considerations for the 5425, and describes keys, lights, and operating procedures. operating procedures. Manual, 52 pages 3115,3125//02//5425/

GA21-9170

19170 JEBM 3747 DATA CONVERTER REFERENCE MANUAL & OPERATOR'S GUIDE This guide gives operating instructions for the 3747 Data Converter. Also contains explanatory material needed for new operators. All message codes, their meanings, and required actions are also given. Guide, 44 pages //08//3747/

GA21-9182

-9182 <u>THE IBM DISKETTE FOR STANDARD DATA INTERCHANGE</u> The manual provides information about the IBM diskette (IBM Part Number 2305830) that is used by the IBM 3540, IBM 3741, IBM 3742, and IBM 3747. Because it contains information about the general description, terminology, handling, shipping, and data format of the diskette, the manual will be of interest to most people being introduced to the diskette media for the first time. Much of the information presented in this manual is not

Much of the information presented in this manual is not available in other publications. Therefore, the manual is a co-requisite to IBM 3540, 3741, 3742, and 3747 manuals. Manual, 20 pages //08//3540,3741,3742,3747/

GA21-9183

 -9183
 Manual

 IBM 3741
 DATA STATION REFERENCE MANUAL
 370/2

 This publication is a reference manual intended for
 370/2

 installation supervisors, application personnel, system
 370/2

 analysts, and system engineers who wish specific information GA21-9221
 GA21-9221

 on program coding, modes of operation, and operational
 IBM 37

 considerations for the IBM 3741 Data Station.
 REFER

 The publication assumes that the reader is familiar
 This

 with data entry techniques and is also familiar with the
 (Func

 contents of the following manuals:
 FCF i

 o
 IBM 3740 Data Entry System Summary and
 T

 Installation Planning, GA21-9152
 opera

 o
 IBM 3741 Data Station Operator's Guide, GA21-9131
 the I
 Manual, 108 pages //08//3741/

3A21-9184

This publication is a reference manual intended for installation supervisors, application personnel, system

Manual, 64 pages //08//3742/

<u>IBM 3741 MODELS 3 AND 4 PROGRAMMABLE WORK STATION</u> <u>PROGRAMMING REFERENCE MANUAL</u> This manaul contains detailed reference material about Application Control Language (ACL) programming for the IBM 3741 Models 3-4. Information in the manual is intended to satisfy the requirements of ACL programmers and 3741 Model 3-4 operators. Manual, 136 pages //08//3741/

GA21-9195 <u>A PROGRAMMER'S INTRODUCTION TO THE APPLICATION CONTROL</u> <u>LANSUMAGE (FOR 3741 MODELS 3 & 4 PROGRAMMING WORKSTATION)</u> This publication is intended for persons who want to learn how to write programs using ACL (Application Control Lan-guage). ACL is the programming language used on the IBM 3741 Models 3 and 4 Programmable Work Station. The publication is an educational tool for programmers who either already know a computer language, or have just learned programming by attending the IBM class in ACL. The reader should be familiar with the data processing concepts and the operation of the IBM 3741 Models 1 and 2 Data Station.

Station. This publication is divided into two chapters. The first chapter is an introduction to ACL. It briefly describes ACL control statements and instructions and gives a procedure to code an ACL program. The second chapter describes the ACL control statements and instructions that a programmer must use. The information in this chapter is arranged so that you learn the functions and structure of the language first and then the operations. After reading this publication, you should have enough knowledge about ACL to write a program. The Order Entry program is used as an example throughout the chapter. Manual, 244 pages SLSS - ORDER NO. SUBSCRIPTION ONLY

GA21-9196

-9196 <u>IBM 3741 MODELS 3 AND 4 PROGRAMMABLE WORK STATION</u> <u>GENERAL INFORMATION</u> This publication provides general information about the IBM 3741 Programmable Work Station. It describes the new functions of the work station and the Application Control Language which is used to control the work station. Examples of applications that can be used on the work station are also provided also provided. This publication is for company executives, system

Analysts, data processing managers, programmers, and installation managers who wish general information about the IBM 3741 Programmable Work Station. Manual, 25 pages //08//3741/

GA 21-9197

-9197 IBM 3540 DISKETTE INPUT/OUTPUT UNIT OPERATOR'S GUIDE AND <u>PROGRAMMER'S REFERENCE MANUAL</u> This manual provides experienced assembler language and machine level programmers, systems analysts, and machine operators with reference information about the IBM 3540. The manual contains descriptions of IBM S/370 instructions and commands used to control the 3540. It provides them with error indications, conditions, and recovery procedures. It provides systems analysts and machine operators with a description of the 3540, its operator controls, and operator procedures. Programmers using this manual should be familiar with the system to which the 3540 will be attached, and should understand the system interface characteristics. Manual, 56 pages 370//08//3540/

-9221 IBM 3742 DUAL DATA STATION FUNCTION CONTROL FEATURE REFERENCE MANUAL SUPPORTING RPO 843866 This manual describes the operation and use of the FCF (Function Control Feature) of the IBM Dual Data Station The FCF is made available by RPQ 843866. This manual is written with the assumption that you can operate the IBM 3742 Dual Data Station and are familiar with the IBM 3742 Dual Data Station Operator's Guide, GA21-9136, and the IBM 3742 Dual Data Station Reference Manual, GA21-9184. This manual does not contain any information covered in these publications. You should have an understanding of general programming concepts to make full use of this manual. You should also read the general description of the FCF and its operation with the 3742 programs before going on to the following sections. to the following sections. Several examples illustrate functions for which the RPQ

131

was intended. There is considerable flexibility in the FCF functions that can be performed. You can also implement functions not addressed in this manual. However, no programming support or assistance is provided beyond that contained in the manual. Manual, 44 pages //14//3742/

GA21-9224

- -9224 IEM 3740 DATA ENTRY SYSTEM ASCII RPQ REFERENCE MANUAL SUPPORTING RPQS S40064, S40075, and S40081 This publication is intended for customer programmers, sys-tem analysts, operators, and IBM system engineers who need specific information about the 3740 Data Entry System RPQs. This publication describes only the differences between the ASCII RPQ and the standard EBCDLC machine operations. This publication assumes the reader understands the contents of the following muyelo:

- publication assumes the reader understands the contents of the following manuals:
 IBM 3740 Data Entry System, System Summary and Installation Manual -- Physical Planning, GA21-9152.
 IBM 3741 Data Station Operator's Guide, GA21-9131.
 IBM 3742 Dual Data Station Operator's Guide, GA21-9136.
 IBM 3742 Dual Data Station Reference Manual, GA21-9183.
 IBM 3742 Dual Data Station Reference Manual, GA21-9184.
 The IBM Diskette for Standard Data Interchange, CAD4-0480.
- IBM 3747 Data Convertor Reference Manual and Operator's
- о IBM 3740 Data Entry System Programmer's Guide,
- GA21-5071.
- Manual, 22 pages //14//3741,3742,3747/
- GA22-6822

IBM SYSTEM/360 AND SYSTEM/370 BIBLIOGRAPHY This bibliography lists and describes all technical publications on hardware, licensed programs, Types I-III publications on hardware, licensed programs, Types I-III programming, and other supplementary information needed by those who plan for, install, program, or operate the IBM System/370 or the IBM System/360 Model 22 and above. Titles, abstracts, order nos., current status, subject codes, and graphic library charts are included. Publications supporting OS/VS1, OS/VS2, DOS/VS and VM/370 are in virtual storage supplement (GC20-0001). System/360 Model 20 publications are in GA26-3565. Bibliography, 432 pages 360,370/////

- GA22-6846

 - IBM <u>SYSTEM/360 COMPONENT DESCRIPTION</u> <u>IBM 2702 TRANSMISSION CONTROL</u> Information concerning the operation of an IBM 2702 in a System/360 based Teleprocessing operation is provided in this publication. It contains the following information:
 - A generalized description and advantages of the 2702 within a System/360-Teleprocessing activity A functional description of the various sections and features of the 2702 Operational functions of the 2702

 - IBM 2702 commads-both channel based and terminal control based
 - Individual sections on 2702 Terminal Controls

Terminal Controls

- IBM Terminal Control Type I IBM Terminal Control Type II IBM Terminal Control Type II World Trade Telegraph Terminal Control IBM Telegraph Terminal Control Type II IBM Telegraph Terminal Control Type II

Related literature is referenced by form number and briefly described in the IBM SYSTEM/360 BIBLIOGRAPHY, Form GA22-6822. Manual, 176 pages 360,370//09//2702/

GA22-6864

18M 2701 DATA ADAPTER UNIT COMPONENT DESCRIPTION The IBM 2701 Data Adapter Unit Component Description is a reference manual describing the functions of the IBM 2701. The IBM 2701 permits an IBM System/360 or System/370 to communicate with a variety of remote terminals, devices, and stations.

- This publication is designed to help the 2701 user, operator, and programmer to achieve efficient use of the 2701. Detailed descriptions are presented for: o The 2701 in the IBM System/360 and System/370 environment
 - environment Characteristics of the 2701 (including features) Terminal adapter types: IBM Start/Stop Terminal Adapters, Telegraph Terminal Adapters, Parallel Data Adapter, Synchronous Transmit Receive (STR) Adapter, and Binary Synchronous Communications (BSC) Adapter Programming considerations for the 2701 .0 ο

 - Programming considerations for the 2701 Line control sequences to and from the 2701 and attached terminals 0

attached terminals o Ending status and sense bit descriptions The reader should have a knowledge of teleprocessing and be familiar with the principles of operation for the IBM System/360 or System/370. For detailed information about Binary Synchronous Communication, refer to General Informa-

tion - Binary Synchronous Communications (GA27-3004). For detailed information about a specific terminal, refer to the appropriate publication for that terminal. Systems Reference Library Manual, 204 pages 360,370//09//2701/

GA22-6866

SYSTEM/360 COMPONENT DESCRIPTIONS: 2400-SERIES MAGNETIC TAPE UNITS, 2803/2804 TAPE CONTROLS, AND 2816 SWITCHING UNIT

TAPE UNITS, 2803/2804 TAPE CONTROLS, AND 2816 SWITCHING UNIT MODEL 1 This manual contains a comprehensive presentation of the characteristics, functions, and features of the IBM 2400 Series Magnetic Tape Units, 2803/2804 Tape Controls, and a general description of the IBM 2816 Model 1 Switching Unit. The 2400 series consists of the 2401, 2402, and 2420 Magnetic Tape Units, and 2403, 2404, and 2415 Magnetic Tape Units and Controls.

In most instances, operational descriptions are limited to the channel and command level. Operating functions and procedures common and fundamental to all I/O operations are described in IBM SYSTEM/360 PRINCIPLES OF OPERATION, Order Number GA22-6821.

Subjects covered include magnetic tape unit principles; keys and lights; tape load, unload, and cleaning procedures; status and sense information; magnetic tape handling; tape block and reel organization; and error recovery procedures. Manual, 70 pages 2020,1800,360,370//05//2400,2401,2402,2403,2404,2816,2415,

2803,2804/

GA22-6877

-6877 IBM SYSTEM/360 COMPONENT DESCRIPTIONS AND OPERATING PROCEDURES IBM 1052 PRINTER-KEYBOARD MODEL 7 WITH IBM 2150 CONSOLE This publication describes the functional and operational characteristics of the IBM 1052 Printer-Keyboard Model 7 with the IBM 2150 CONSOLE. Systems Reference Library Manual, 22 pages 360,370//01//1052,2150/

GA22-6895

IBM SYSTEM/360 COMPONENT DESCRIPTIONS - 2820 STORAGE CONTROL AND 2301 DRUM STORAGE This publication contains reference information for the and IBM 2301 Drum Storage. It also contains a brief description of the special features that are available for use with the devices. Systems Reference Library Manual, 44 pages 360,370//07//2301,2820/

GA22-6935

IBM SYSTEM/370 MODEL 165 FUNCTIONAL CHARACTERISTICS

1935 TBM SYSTEM/370 MODEL 165 FUNCTIONAL CHARACTERISTICS This publication describes the organization and the functional characteristics of the IBM System/370 Model 165, an information-processing system designed for very high-speed, large-scale scientific and business applications. The system components are described, and a detailed consideration is given to the functions of processor storage, the central processing unit, the input/output channels, and the operator-control and operator-intervention portions of the system control panel. In addition, certain coding and timing considerations are described. The reader is assumed to have a knowledge of information-processing systems and to have an understanding of the System/360, as that system is described in the IBM SYSTEM/360 PRINCIPLES OF OPERATION, GA22-6821. The IBM SYSTEM/370 PRINCIPLES OF OPERATION, GA22-7000, should be used in conjunction with the IBM SYSTEM/360 PRINCIPLES OF OPERATION. Functional Characteristics Manual, 48 pages 3165//01///

ļ

GA22-6942

-6942 <u>IBM SYSTEM/370 MODEL 155 FUNCTIONAL CHARACTERISTICS</u> This publication describes the organization, functional characteristics, and features of the IBM System/370 Model 155. System components are described, and consideration is given to the central processing unit, main storage, input/output channels, and the operator control and operator intervention portions of the system control panel. Instruction timing information is also given. This publication is intended for users and potential users of the Model 155. The reader is assumed to have a background knowledge of data processing systems. Functional Characteristics Manual, 46 pages 3155//01///

GA 22-6943

-6943 <u>IBM SYSTEM/360 AND SYSTEM/370 MODEL 195 FUNCTIONAL</u> <u>CHARACTERISTICS</u> This publication describes the organization and functional characteristics of the IBM System/360 Model 195, an information-processing system designed for ultrahigh-speed, large-scale scientific applications. System components are described, and detailed consideration is given to the functions of processor storage, central processing unit, input/output channels, and operator-control and operator-intervention portions of the system control panel. Coding and timing

GA22

considerations are discussed. The reader is assumed to have a knowledge of information-processing systems and to have read the IBM System/360 Principles of Operation, Order Number GA22-6821. Systems Reference Library Manual, 40 pages 3195//01///

GA22-6944

JEM SYSTEM/360 AND SYSTEM/370 MODEL 195 CONFIGURATOR Sheet shows all units that can be configured on the System/360, Model 195. Configuration Sheet, 2 pages 3195//00///

GA22-6951

-6951 <u>IBM 50 MAGNETIC DATA INSCRIBER OPERATOR'S GUIDE</u> This manual for the IBM 50 Magnetic Data Inscriber (MDI) has been prepared to satisfy the requirements of the operator. It contains descriptions, in text and illustrations, of all the possible operations. Included are a general description of the machine and its capabilities, procedures for readying the machine, and detailed descriptions of operations, recovery procedures, specific applications, special features, and available accessories. Manual, 129 pages Manual, 129 pages //10//0050/

GA22-6954

IBM SYSTEM/360 AND SYSTEM/370 MODEL 195 OPERATING PROCEDURES Provides procedures relative to operating the S/360 and S/370 Model 195. Manual is directed to those individuals who will be operating the Model 195. Manual 3195//01///

GA22-6955

-6955 <u>IBM SYSTEM/370 SPECIAL FEATURE DESCRIPTION:</u> <u>709/7090/7094/7094 II</u> <u>COMPATIBILITY FEATURE FOR IBM SYSTEM/370 MODEL 165</u> This publication contains information about the IBM 7094 compatibility feature (#7119), which adds interpretive facilities to System/370 Model 165 for use by the IBM 7094 emulator program. The combination of the feature and the program (referred to as the 7094 emulator) allows execution on IBM System/370 Model 165 of programs #ritten for the IBM 709, 7090, 7094, and 7094 II Data Processing Systems. Systems Reference Library Manual, 52 pages 3165,3168//13//7090,7094,0709/

GA22-6956

IBM SYSTEM/370 MODEL 165 CONFIGURATOR Diagram of 3165 Processing Unit and attachable channels (no I/O units) showing capacities and all standard and units) showing capacities and all standard and special features. Configurator Sheet, 1 page 3165//00///

GA22-6957

-6957 <u>IBM SYSTEM/370 MODEL 155 CONFIGURATOR</u> This sheet shows standard and optional features, main storage sizes by model, channel and sub-channel availability by model, and adapters required for console I/O units on the System/370 Model 155. System Configurator, 1 sheet 3155//00///

GA 22-6958

-6958 7070/7074 COMPATIBILITY FEATURE FOR IBM SYSTEM/370 MODELS 165, 165 II, and 168 This publication contains inforamtion about the IBM 7070/7074 compatibility feature, which adds interpretive facilities to System/370 Model 165 for use by the IBM 7074 emulator program. The combination of the feature and the program (referred to as the 7074 emulator) allows execution on IBM System/370 Model 165 of programs written for the IBM 7070 and 7074 Data Processing Systems. Systems Reference Library Manual, 36 pages 3165,3168//13//7070,7072,7074/

-6962 <u>IBM SYSTEM/370 MODEL 155 CHANNEL CHARACTERISTICS</u> This publication describes methods used to calculate System/370 Model 155 data handling capabilities that are dependent upon I/O-channel configurations and operations. Considerations of methods are also presented for priority attachment of I/O devices for maximum throughput. Information related to specific I/O devices is contained in separate Systems Reference Library publications. These publications are listed by order number and briefly described in IBM System/360 Bibliography, GA22-6622. This manual is intended for users at the system programmer level; it assumes a thorough background in I/O programming techniques.

programming techniques. Systems Reference Library Manual, 52 pages 3155//01///

GA22-6963 -6963 7080 COMPATIBILITY FEATURE FOR IBM SYSTEM/370 MODELS 165, 165 II, and 168 This publication contains information about the IBM 7080 compatibility feature, which adds interpretive facilities to System/370 Model A65 for use by the IBM 7080 emulator program. The combination of the feature and the program (referred to as the 7080 emulator) allows execution on IBM System/370 Model 165 of programs written for the IBM 7080 Data Processing System. Data Processing System. Systems Library Manual, 48 pages 3165,3168//13//7080/

GA22-6966

-6966 <u>IBM SYSTEM/370 MODEL 155 OPERATING PROCEDURES</u> This manual describes operator procedures for an IBM System/370 Model 155. Machine coverage includes console indicators, switches, and keys; printer-keyboard; and operating procedures. The manual is intended for the Model 155 system operator. The reader is assumed to have a knowledge of information-processing systems and to have read the IBM SYSTEM/360 OPERATING SYSTEM: OPERATOR'S PROCEDURES, 6020-6642 Systems Library Manual, 40 pages 3155//01///

GA22-6969

-6969 <u>IBM SYSTEM/370 MODEL 165 OPERATING PROCEDURES</u> This manual describes the manual operator procedures for an IBM System/370 Model 165. This material provides a guide to performing the procedures which cover the bulk of the operator's job in operating the Model 165. This publication is written for the working operator who has already received training in general computer operation. This book is prepared specifically for the Model 165 system operator; other models have their own manuals. Covering the overall daily manual operation, this information includes System Procedures, Operator Intervention Procedures, How the System Works (control panels), and supplementary appendixes useful for operating this model. The reader is assumed to have read the IBM SYSTEM/360 OPERATING SYSTEM: OPERATOR'S PROCEDURES, GC28-6692. System Library Manual, 80 pages 3165//01///

GA22-6983

-6983 <u>SYSTEM/370 SPECIAL FEATURE: CHANNEL-TO-CHANNEL ADAPTER</u> This publication provides a functional description of the <u>SYSTEM/370 Channel-to-Channel Adapter</u>. The System/370 and System/360 channel-to-channel adapters are alike in function and similar in operation. This manual describes all the functions of the System/360 adapter as provided in IBM System/360 Special Feature Channel-to-Channel Adapter, plus unique System/370 extensions. Reference information is included which pertains to the adapter's use, operation, and commands, and status data required for the assembly language programming.

commands, and status data required for the assembly language programming. The reader should possess a basic knowledge of data processing systems and, specifically, the IBM System/370. Such information can be found, for example, in the Introduction to IBM Data Processing Systems, GC20-1684, and in the IBM System/370 System Summary, GA22-7001. This manual is directed to the user who needs a description of the adapter's function and operation, as well as to the systems programmer, systems engineer, or maintenance personnel who need reference information in the writing and maintenance of assembly language programs for the channel-to-channel adapter. Manual, 20 pages Manual, 20 pages 370//13///

GA22-7000

-7000 <u>IBM SYSTEM/370 PRINCIPLES OF OPERATION</u> This publication provides, for reference purposes, a detailed definition of the machine functions performed by System/370. System/370, like System/360, consists of many models of general purpose computers, each of which can process both commercial and scientific data. The manual describes each function to the level of detail that must be understood in order to prepare an assembly language program that relies on that function. It does not, however, describe the notation and conventions that must be employed in preparing such a program, for which the user must instead refer to the appropriate assembly language manual.

The information in this manual is provided principally for use by assembly language programmers, although anyone concerned with the functional details of System/370 will find it useful.

find it useful. Because this manual is written as a reference document, it should not be considered to be an introduction or a textbook for System/370. It assumes the user has a basic knowledge of data processing systems, and specifically, the System/370, such as can be derived from the Introduction to IBM Data Processing Systems, GC20-1684, and the IBM System/370 System Summary, GA22-7001. The information presented in this manual is grouped into 14 chapters and several appendixes. The major topics presented include: Control, Dynamic Address Translation, Interruptions, Multiprocessing, System Control Instructions, General Instructions, Decimal Instructions, Floating Point Instructions, Machine-Check Handling, Input/Output Operations, and System Console. Operations, and System Console.

GA22-6962

GA22-7001

-7001 <u>IBM SYSTEM/370 SYSTEM SUMMARY</u> This publication is intended to provide basic information about IBM System/370, the data processing system based on IBM System/360 but extending beyond the capabilities of that system. The objective of this publication is to help readers achieve a general understanding of this data processing system and of the interrelationships of its components. Briefly discussed are the system concepts, features, individual models, programming systems, and attachable input/output devices of System/370. A basic knowledge of data processing systems, such as that given in the INTRODUCTION TO IBM DATA PROCESSING SYSTEMS, GC20-1684, is assumed. More detailed information about System/370 is available in IBM System/370 PRINCIPLES OF OFERATION, GA22-7000, and the associated publication, IBM SYSTEM/360 PRINCIPLES OF OPERATION, GA22-6821. For more information about any individual System/370 model, see the functional characteristics manual for the model. System Summary, 121 pages 370//00///

GA22-7002

SYSTEM/370 INPUT/OUTPUT CONFIGURATOR This document highlights all of the Input/Output devices that can be configured on the System/370. Configurator, 8 pages 370//00///

GA22-7010

SUSTEM/370 MODEL 168 FUNCTIONAL CHARACTERISTICS MANUAL This publication provides management, programming, and operations personnel with information on the organization and functional characteristics of the IBM System/370 Model 168.

168. The manual first describes the highlights of the system, configurations, facilities, and features. It then presents a more in-depth description of the central processing unit, storage control unit, storage, channels, functions, controls, indicators, and multiprocessing. Details concerning programming and peripheral equipment are not given in this manual. The reader is assumed to have an understanding of data processing systems including fundamental knowledge of IBM System/370 as defined in IBM System/370 Principles of Operation, 6A22-7000. operations personnel with information on the organization and functional characteristics of the IBM System/370 Model 168.

operations personnet the international characteristics of the IBM System/370 Model 168. The manual first describes the highlights of the system, configurations, facilities, and features. It then presents a more in-depth description of the central processing unit, storage control unit, storage channels, functions, controls, indicators, and multiprocessing. Details concerning programming and peripheral equipment are not given in this manual. The reader is assumed to have an understanding of data processing systems including fundamental knowledge of IBM System/370 as defined in IBM System/370 Principles of Operation, GA22-7000. Manual, 46 pages 3168//01///

GA22-7011

-7011 <u>IBM SYSTEM/370 MODEL 158 FUNCTIONAL CHARACTERISTICS</u> This manual describes the characteristics and features of the Model 158. It provides experienced management, programming and operations personnel with a fundamental understanding of this model. Knowledge of System/370 as provided in IBM System/370 Principles of Operation, GA22-7000 is required. Only information of particular concern to Model 158 users is covered in this manual -- which summarizes the processing unit and storage functions, followed by a description of the display console. A feature summary, a glossary and the index completes the manual. Manual, 22 pages 3158//01///

3A22-7012

-7012 IBM SYSTEM/370 MODEL 158 CHANNEL CHARACTERISTICS This publication describes methods used to calculate System/370 Model 158 Data Handling Capabilities that are dependent on I/O channel configurations and operations. In addition, consideration is given to priority attachment of I/O devices for maximum throughput, and to calculating CPU interference caused by channel operations. This manual is intended for users having system programmer experience, and a thorough background in I/O programming techniques. Manual, 70 pages 3158//01///

GA22-7013

SISTEM/370 MODEL 158 CONFIGURATOR This chart is a graphic presentation of the System/370 Model 158 including all models of 3158 CPU, all I/O interface change, main storage capacities, standard facilities and all

GA24

optional features. Chart 31 58//00///

GA22-7014 SYSTEM/370 MODEL 168 CONFIGURATOR This chart is a graphic presentation of the System/370 Moiel 168 including all models of the 3168, main storage capacities, standard facilities and all optional features. Chart 3168//00///

GA22-7016

-7016 <u>IBM SYSTEM/370 MODEL 165 II DYNAMIC ADDRESS TRANSLATION</u> <u>FACILITY</u> This manual is a general description of the field installable Dynamic Address Translation (DAT) facility and also the ancillary functions which implement the feature. Management, computer operators, system engineers, service personnel, programmers, and computer science students should refer to IBM System/370 Model 165 Functional (Daroteristics CA22 605 for an oursel sisters of the Characteristics, GA22-6935, for an overall picture of the system. Manual, 13 pages 3165//13///

GA22-7017

IBM SYSTEM/370 MODEL 155 II DYNAMIC ADDRESS TRANSLATION FACILITY This publication describes the field-installable Dynamic This publication describes the field-installable Dynamic Address Translation facility. It provides experienced management, programming and operations personnel with a fundamental understanding of this facility. For additional information concerning dynamic address translation, refer to IBM System/370 Principles of Operation, GA22-7000. Manual, 9 pages 3155//13///

GA24-1029

-1029 <u>IBM 1001 DATA TRANSMISSION SYSTEM</u> This reference publication describes the operation of the IBM 1001 Data Transmission System when transmitting over a communication line to an IBM 24 or 26 Card Punch, or an IBM 7770 or 7772 Audio Response Unit. A detailed description of the card reader, keyboard, and control keys is included. Operating procedures and applications are discussed. discussed. Product Reference Literature //09//1001/

GA24-1499

-1499 <u>IBM 1219 READER SORTER IBM 1419 MAGNETIC CHARACTER READER</u> This publication describes the operating characteristics, controls, indicators, and features of the IBM 1219 Reader Sorter and the IBM 1419 Magnetic Character Reader. Operating theory and procedures are given for off-line operation of both machines and on-line operation of the IBM 1419 within the 1400 series and System/360. Document handling and data flow are discussed fully, and step-by-step procedures and practical examples are given for each machine. Programming notes and error recovery procedures are also given. Systems Reference Library Manual, 96 pages 360, 370//04//1219,1419/

GA24-3018

-3018 <u>IBM 1030 DATA COLLECTION SYSTEM</u> This reference publication discussed in detail the operating features, controls, and special features for the: IBM 1031 Input Station Card Reader Manual Entry Unit Data Cartridge Reader Badge Reader Badge Reader IBM 1032 Digital Time Unit IBM 1033 Printer IBM 1034 Card Punch IBM 1035 Badge Reader

IBM 1035 Badge Reader These components provide on-line and off-line capabilities for this Tele-processing system. System timing calculations for the transmission line, for the IBM 1034 Card Punch, and for packed-card operation with the IBM 1034 are all fully discussed. Also included is a summary of system checking, and instructions for making wiring charts to be used at installation time. Systems Reference Libray Manual, 72 pages //09//1030,1031,1032/

GA24-3020

-3020 <u>IBM 1050 REFERENCE DIGEST</u> This publication is a summary of the capabilities, operating controls, special features, and physical characteristics of each component in the IBM 1050 Data Communication System. Items are listed alphabetically and a reference is made (by item) to the publication containing more detailed information on the subject. If no publication is referenced, it indicates that all information on the subject is contained within this manual under the heading(s) specified. Refer to the preface in this manual for the titles and form numbers of publications

referenced in the manual and other machine publications available for the 1050 System. Systems Reference Library Manual, 64 pages //09//1050,1051,1052,1053,1054,1055,1056,1058/

GA24-3021 -3021 IEM 1030 DATA COLLECTION SYSTEM INSTALLATION MANUAL -PHYSICAL PLANNING This publication contains pertinent, detailed information concerning installation of the IBM 1030 Data Collection System. Included are physical characteristics and electrical environmental requirements for each unit of the system. Typical system configurations with inter-unit and mainline cabling requirements are presented. Particular attention is devoted to those aspects of installation performed by the customer. performed by the customer. The following IBM publications are recommended for use The following IBM publications are recommended and with the Manual: IBM 1030 CONFIGURATOR, Form A24-3045 PLANNING AND INSTALLATION OF A DATA COMMUNICATIONS SYSTEM, Form A24-3435 Systems Reference Library Manual, 24 pages //15//1030,1031,1032/ -3022 <u>IEM 1050 DATA COMMUNICATIONS SYSTEM INSTALLATION MANUAL,</u> <u>PHYSICAL PLANNING</u> This publication presents detailed information concerning the physical characteristics of the IBM 1050 Data Communications System. Included are environmental and electrical requirements and installation information for each unit of the system. Particular attention is devoted to those aspects of installation performed by the customer. Typical system configurations for the individual terminals and for private communication networks are presented. This information is necessary for preparing the customer's premises for the actual installation of the equipment. Systems Reference Library Manual, 38 pages //15//1050,1051,1052,1053,1054,1055,1056,1058/ GA24-3022 GA24-3034 -3034 detai IBM 1060 <u>DATA COMMUNICATIONS SYSTEM</u> keyma Detailed information about the IBM 1061 Control Unit and Syste the IBM 1061 Teller Terminal is contained in this //09/ publication. Features, functions, operator procedures, data flow, and programming; plus document design, special features, and communication-company equipment are discussed. GA24-3312 Systems Reference Library Manual, 54 pages <u>IBM 2</u> //09//1060,1061,1062/ This GA24-3045 IBM <u>1030 CONFIGURATOR</u> Sheet provides list of units that can be configured in a 1030 system. Sheets used for planning customer system Configuration. Configurator Sheets, 8 1/2 x 11, 8 pages //00//1030,1031,1032/ -3073 <u>IBM 1403 PRINTER COMPONENT DESCRIPTION</u> This reference publication for system planners, programmers, and operators describes the functions and operations of the IBM 1403 Printer. Special features available are described; timing information is presented; and print-quality requirements are set forth. The reader should be familiar, within his field of responsibility, with the system to which this printer is attached. For system and programming information, refer to publications listed in the bibliography for the system. Manual, 8-1/2 x 11 inches, 56 pages 1131,2020,3,360,370//03//1403/ GA24-3073

GA24-3090

-3090 <u>IBM TELEPROCESSING SYSTEMS SUMMARY</u> This manual contains brief introductory lescriptions of IBM teleprocessing units and systems. It provides an overview of these products primarily for executive and supervisory personnel involved in the decision making and planning of data processing systems. Publications providing detailed information on these devices are listed at the end of each device description. They are also listed in the Systems Reference Library manuals, IBM Teleprocessing Bibliography, GA24-3089, and the IBM System/360 Bibliography, GA22-6822. Information on IBM Line Adapters and common-carrier supplied communications facilities is contained in Appendix A. Appendix B is a summary of IBM System/360 programming support available for teleprocessing systems. It is assumed that the reader of this manual has a basic familiarity with data processing systems and data communications concepts. Systems Reference Library /TP/00///

GA24-3120

IBM 1443 PRINTER MODELS 1 THROUGH 4 AND N1, AND 1445 PRINTER MODELS 1 AND N1: COMPONENT DESCRIPTION This reference publication describes the operation of the IBM 1443 and 1445 Printers with the IBM 1240, 1401, 1440, 1450, 1460, 1800, and the IBM System/360 Data Processing 135 System Models 25 through 85. The manual discusses timing information for the printer and the tapecontrolled carriage, as well as their functional and operating characteristics. The speed of the printer using the various character sets is described. Also, included is command, status, and sense information for these printers used with the IBM System/360 Data Processing System. System. Manual, 36 pages 360,370,1800//03//1443,1445/

GA24-3125

This publication is <u>GUIDE</u> This publication is designed specifically for operating personnel using the IBM 1050 Data Communication System. It consits of five individual sections, with each section prepared as a complete stand-alone unit. The sections of prepared as a complete stand-alone unit. Intersections this manual are: Section 1. Introduction--Description of all system components including standard and special features. Section 2. System and Component Controls--Detailed description of all controls and indicators for each component of the system. Section 3. Operator Procedures--Step-by-step instructions covering all setup and operating procedures for the system. instructions covering all setup and operating procedures for the system. Section 4. Basic Applications--Step-by-step instructions covering the various input/output operations possible with the 1050 System for both home-loop and line-loop operations. Section 5. Tips and Techniques--Methods for improving operating efficiency for specific situations. Manual, 144 pages //09//1050,1051,1052,1053,1054,1055,1056,1058/ GA24-3266

-3266 <u>IBM 1092 AND 1093 PROGRAMMED KEYBOARDS</u> This reference publication describes, in detail, the operation of the IBM 1092 and 1093 Programmed Keyboards when attached directly to either an IBM 1050 Data Communications System or a common-carrier data set. A detailed description of the data keys, control puttons, keymats, and special features is also included. Systems Reference Library Manual, 24 pages //09//1092,1093/

-3312 <u>IBM 2821 CONTROL UNIT COMPONENT DESCRIPTION</u> This reference publication presents a description of input/output operations controlled through the IBM 2821 Control Unit. The IBM 2540 Card Read-Punch and the IBM 1403 and 1404 Printers controlled by the IBM 2821 Control Unit are briefly described. Commands, status, and sense information pertaining to the attached input/output is presented. Programming timing considerations for control unit, card reader, card punch, and printers are also presented. Systems Reference Library Manual, 76 pages 360, 370//03//2821/

GA24-3342

-3342 <u>BATCH NUMBERING FEATURE FOR IBM 1241 AND 1419 MAGNETIC INK</u> <u>CHARACTER RECOGNITION READERS</u> This publication describes the functions and features of the Batch Numbering special feature when used with the IBM 1241 Magnetic Ink Character Recognition Reader and the IBM 1419 Magnetic Character Reader. The operation of the keys, lights, and switches, as well as the programming information needed to operate the feature, is covered in detail. Systems Reference Library Manual, 16 pages 360, 370, 2020//13//1241,1419/

GA24-3388

-3388 <u>IBM 2671 PAPER TAPE READER</u>, <u>IBM 2822 PAPER TAPE READER</u>, <u>This publication gives sufficient information to understand</u> the IBM 2671 Paper Tape Reader and IBM 2822 Paper Tape Reader Control and the associated special features. The main purpose of the publication, however, is to assist programmers and operators to operate the machine when it is used as an I/O unit to the IBM System/360 Model 25, 30, 40, 44, 50, or 67, or to System/370. The relevance of the controls and indicators for such a configuration are given, together with points of specific interest to the following: O Programmers: Operational characteristics, including stop conditions, addressing, recovery

Programmers: Operational characteristics, including stop conditions, addressing, recovery procedures, and System/360 commands.
 Operators: Tape loading, unloading, rewinding, and repair procedures.
 System Analysts: Tape specifications. The sections for programmers presuppose a knowledge of System/360 and System/370 operation and of paper tape readers, but no such knowledge is required in understanding the sections for operators.

ASSOCIATED PUBLICATIONS

ASSOCIATED FORDICATIONS Physical Characteristics of the 2671 Paper Tape Reader and 2822 Paper Tape Reader Control and of System/360 operation are given in the following publications: 1. IBM SYSTEM/360 INSTALLATION MANUAL - PHYSICAL PLANNING,

Order No. GC22-6820. 2. IBM SYSTEM/360 INSTALLATION MANUAL - PHYSICAL PLANNING, IBM WORLD TRADE 50-HERTZ REQUIREMENTS, Order No. GC19-0001. Manual, 64 pages 360,370//08//2671,2822/

GA24-3403

-3403 <u>IBM 2740 COMMUNICATION TERMINALS MODEL 1 AND 2</u> <u>COMPONENT DESCRIPTION</u> This publication describes the application areas, principles of operation, line-control signals, and special features of the IBM 2740 Communication Terminal Models 1 and 2. The communication facilities and data sets that can be used with this Tele-processing terminal are also discussed. Included is a glossary of communication terms used in this publication, and the timing formulas necessary to calculate the data-handling capability of the terminal. Systems Reference Library Manual, 60 pages //09//2740,2741/

GA 24-3415

IBM 2741 COMMUNICATION TERMINAL. This manual is written for those interested in the concepts This manual is written for those interested in the concepts and applications of conversational terminals. A general knowledge of computer principles and programming concepts is a prerequisite for complete understanding of the information presented. The publication describes application areas, principles of operation, line-control signals, and special features of the IBM 2741 Communication Terminal. The communications facilities that can be used with this teleprocessing terminal are discussed. Also included are programming considerations, code charts, and keyboard arrangements. Systems Reference Library Manual Systems Reference Library Manual //09//2741/

GA24-3426

-3426 <u>IEM 2712 REMOTE MULTIPLEXOR</u> This reference publication describes the IEM 2712 Remote Multiplexor and its operation. The 2712 is used with IEM 1050, 1060, 2740, and 2741 terminals (134.49 baud) and with telegraph terminals (74.2 baud) connected to IEM System/360 through the IEM 2702 and 2703 Fransmission Control Units. Communication facilities that can be used with the 2712 are specified. Systems Reference Library Manual, 12 pages 360,370//09//2712/

GA24-3435

PLANNING AND INSTALLATION OF A DATA COMMUNICATION SYSTEM USING IBM LINE ADAPTERS This reference publication contains information, for systems This reference publication contains information, for systems engineers and installation planning engineers, on the planning and installation of data communications systems that use IBM Line Adapters (modems). A brief introduction to data communication and to the general purposes and functions of line adapters is presented. Included is technical information applicable to an in-plant user-installed data communications system, and to the local facilities of common carriers. Specifications and requirements are provided for each IBM Line Adapter type, including those intended for limited-distance use only, and for those designed to operate over unlimited-distance common-carrier lines. A Glossary is included as an appendix. appendix.

appendix. Prior knowledge of data communications systems is helpful, but not essential. For a description of the switched network, automatic answering, and automatic call origination features of the IBM 1200 Bit-per-Second Line Adapter, this manual refers to SYSTEMS manual, IBM 3872 Modem User's Guide, GA27-3058. General Information, 74 pages //15//2701,2735/

GA24-3471

-3471 <u>IBM 1050 SYSTEM SUMMARY</u> This publication provides an introduction to the IBM 1050 Data Communication System and its associated components. A general description of each of the system components is provided here, along with a summary of all pertinent features for each. The communication facilities and data sets available for the 1050 System are also provided as a general guide. For a detailed description of the system components and their operation, consult IBM 1050 PRINCIPLES OF OPERATION, Form A24-3474. System Reference Library Manual, 20 pages //09//1050,1051,1052,1053,1054,1055,1056,1058/

GA24-3474

-3474 <u>IBM 1050 DATA COMMUNICATION SYSTEM PRINCIPLES OF OPERATION</u> This reference publication provides a complete description of the operating principles of this IBM Tele-processing system. The functional characteristics of the system and of each component is discussed in detail. Additional information, pertaining to the overall system and World Trade considerations, are provided in the appendix. Systems Reference Library manual, 90 pages //09//1050,1051,1052,1053,1054,1055,1056,1058/

This reference publication contains information about all the features and functions of the IBM 1259 Magnetic Character Reader. On-line and off-line data flow and operating theory are discussed, with detailed programming information and operating instructions for each reader function. Systems Reference Library Manual, 38 pages 360,370//04//1259/

GA24

GA24-3542

GA24-3500

-3542 <u>IBM 1255 MAGNETIC CHARACTER READER MODELS 1, 2, AND 3</u> <u>COMPONENT DESCRIPTION</u> This publication contains information describing the purpose, function, and operation of the reader/sorter for bank management, IBM sales representatives, systems engineers, and customer engineers. For machine operators it contains operating, recovery, and jam removal procedures. procedures. Component Description, 64 pages 3,360,370//04//1255/

GA 24-3543

-3543 IBM 3211 PRINTER 3216 INTERCHANGEABLE TRAIN CARTRIDGE AND. 3811 PRINTER CONTROL UNIT COMPONENT DESCRIPTION AND OPERATOR'S GUIDE The 3211 Printer, 3216 Interchangeable Train Cartridge and 3811 Printer Control Unit consitute a high-speed printer subsystem for attachment to System/360 and System/370 data processing systems via the System/360 standard I/O Interface. This reference publication is intended for:

- System planners who require information about 0
- features, character sets, subsystem performance, forms and ribbons. System programmers who use printer commands, status and sense information, and error-recovery ο
- and sense information, and error-recovery procedures. Operators who perform basic setup, operating, and error-recovery procedures. o

A basic knowledge of System/360/370 is assumed. The manual is organized into three sections:

- Subsystem Components describes the subsystem features, available character sets, and performance characteristics.
- characteristics. Programming Information describes valid subsystem commands and available status and sense bytes, and provides buffer loading and suggested error recovery procedures. a
- operating Information describes the subsystem keys, indicators, and controls, and provides procedures for initial setup, running, and error recovery. 0

Appendixes contain reference information, such as an EBCDIC chart, for all users. The following publications are referenced for additional forms requirements and ribbon recommendation information:

Form Design Reference Guide for Printers, GA24-3488

System/360 and System/370 Component Description and Operating Procedures: IBM 1287 Optical Reader, GA21-9064

System/360 and System/370 Component Description and Operating Procedures: IBM 1288 Optical Page Reader, Model 1, GA21-9081

Paper and Print Quality Requirements for IBM 1270 and 1275 Optical Reader Sorters, GA19-0036

IBM System/360 Component Description: IBM 1270 Optical Reader Sorter, GA19-0035

IBM System/360 Component Description: IBM 1275 Optical Reader Sorter, GA19-0034

The following publications are referenced for additional FCB and UCS buffer loading information:

System/360 Operating System: Data Management for System Programmers, GC28-6550 DOS System Control and Service, GC24-5036 Manual, 70 pages 360,370//03//3211,3216,3811/

GA24-3550

-3550 <u>IBM 3215 CONSOLE PRINTER-KEYBOARD COMPONENT DESCRIPTION</u> This reference publication describes the functions and operation of the IBM 3215 Console Printer-Keyboard. This information is intended for those planning for and operating an IBM System/370 Models 135, 145, and 155. Presented are the printing method, control keys and lights, functional timing, forms controls and specifications, and make-ready procedures.

procedures. For system operation (including programming and operating procedures), refer to the IBM System/360 and System/370 Bibliography (GA22-6822), for the Functional Characteristics and Operating Procedures manuals for the particular system and model. Manual, 8-1/2 x 11 inches, 18 pages 3155,3145,3135//01//3215/

GA24-3552 IBM 3210 CONSOL: PRINTER-KEYBOARDS COMPONENT DESCRIPTION This manual is intended as an introduction to the IBM 3210 (Models 1 and 2) Console Printer-Keyboards. The 3210's are described according to the way in which they operate with described according to the way in which they operate with IBM System/370's. A description of the physical and functional characteristics of the IBM 3210's is contained in this manual. The purpose of all control keys and indicator lights, supplementing the keyboard, is included. Because the 3210 Model 2 is a standalone I/O unit, the assigned functions of the control keys and indicator lights described here may vary according to the particular requirements of another system. A section describing "Operator's Procedures" contains the following: A section describing "Operator's Procedures" contains the following: 1. Forms insertion procedure 2. Platen removal and replacement For additional information on forms specifications refer to "Form Design Reference Guide for Printers", GA24-3488. For additional information on 3210 operating procedures, refer to the IBM System/370 Model 145 Operating Procedures, GC38-0015. Manual 10 pages Manual, 10 pages 3155,3145,3135//01//3210/

GA24-3557

-3557 <u>IBM SYSTEM/370 MODEL 145 FUNCTIONAL CHARACTERISTICS</u> This publication describes the relationship of the Model 145 to other System/370 models and to System/360. Included is information concerning the system features and capabilities, console file, input/output channels, integrated file adapter, OS/DOS compatibility, IBM 1401, 1440, 1460, 1410, and 7010 emulation features, console printer-keyboard, additional instructions, and instruction Included timings.

The following IBM manuals offer information to assist the

The following IBM manuals offer information to assist the reader: SYSTEM/370 MODEL 145 OPERATING PROCEDURES, GA24-3554. SYSTEM/370 PRINCIPLES OF OPERATION, GA22-7000. SYSTEM/370 SYSTEM SUMMARY, GA22-7001. SYSTEM/360 INPUT/OUTPUT CONFIGURATOR, GA22-7002. SYSTEM/360 PRINCIPLES OF OPERATION, GA22-6821. SYSTEM/360 COMPONENT DESCRIPTIONS, IBM 2314 DIRECT ACCESS STORAGE FACILITY AND IBM 2314 DIRECT ACCESS STORAGE FACILITY AND IBM 2844 AUXILIARY STORAGE CONTROL, GA26-3599. SYSTEM/360 DIRECT CONTROL AND EXTERNAL INTERRUPT FEATURE, ORIGINAL EQUIPMENT MANUFACTURERS' INFORMATION, GA22-6845. GA22-6845. SYSTEM/360 OS PROGRAM PLANNING GUIDE FOR THE DOS EMULATOR ON THE SYSTEM/370, GC24-5076.

3210 CONSOLE PRINTER-KEYBOARD MODEL 2 COMPONENT DESCRIPTION, GA24-3552. 3215 CONSOLE PRINTER-KEYBOARD MODEL 1 COMPONENT DESCRIPTION, GA24-3550.

FORMS DESIGN CONSIDERATIONS--SYSTEM PRINTERS, GA24-3488. Manual, 84 pages, 8-1/2 x 11 3145//01///

GA24-3561

-3561 IBM 1925 MODEL 18 INTERFACE SWITCH UNIT RPO 811301 INSTALLATION MANUAL--PHYSICAL PLANNING This publication provides physical planning information for the IBM 1925 Model 18 Interface Switch Unit used with the IBM System/360 and the IBM System/370. Included are physical specifications and cable, electrical, and

physical specifications and cable, electrical, and environmental requirements. For a list of related publications and abstracts, see the IBM SYSTEM/360 AND SYSTEM/370 BIBLIOGRAPHY, GA22-6822. Installation Planning Guide, 8-1/2 x 11 inches, 8 pages //15//1925/

GA24-3562

-3562 IBM 2911 MODEL 14 INTERFACE SWITCH UNIT RPQ 811503 INSTALLATION MANUAL--PHYSICAL PLANNING This publication provides physical planning information for the IBM 1925 Model 14 Interface Switch Unit used with the IBM System/360 and the IBM System/370. Included are physical specifications and cable, electrical, and environmental requirements. For a list of related publications and abstracts, see the IBM SYSTEM/360 AND SYSTEM/370 BIBLIOGRAPHY, GA22-6822. Installation Planning Guide, 8-1/2 x 11 inches, 8 pages //15//2911/

GA24-3566

.

-3566 <u>IBM 1972 MODEL 3 PRODUCTION TERMINAL</u> <u>IBM 1972 MODEL 4 INSTRUCTION CONSOLE INSTALLATION MANUAL</u> <u>PHYSICAL PLANNING COMPONENT DESCRIPTION</u> This manual contains physical planning information and component descriptions for the IBM 1972 Model 3 Production Terminal and the IBM 1972 Model 4 Instruction Console. The specific topics covered include:

- n Power Requirements
- 0
- 0
- Environmental Considerations Interface Considerations Floor Area and Loading Considerations Servicing and Access Requirements 0

- Safety Considerations Transportation Requirements 0
- o Physical Characteristics

The manual is intended to assist users in their work The manual is intended to assist users in thei station production planning and in preparation of installation areas prior to delivery of the units. Physical Planning, Component Description Manual //15//1972/

GA24-3573

-3573 <u>IBM SYSTEM/370 MODEL 145 CHANNEL CHARACTERISTICS</u> This publication describes methods used to calculate System/370 Model 145 data-handling capabilities that are dependent upon L/O-channel configurations and operations. Considerations of methods are also presented for priority attachment of L/O devices for maximum throughput. Information related to specific L/O devices is in separate Systems Reference Library publications. These publications are listed by order number and briefly described in IBM SYSTEM/360 AND SYSTEM/370 BIBLIOGRAPHY (GA22-6822). This manual is intended for users at the system

(GA2-6822). This manual is intended for users at the system programmer level; it assumes a thorough background in I/O programming techniques. Manual, 72 pages 3145//01///

IBM 1972 MODEL 3 PRODUCTION TERMINAL 1972 MODEL 4 INSTRUCTION CONSOLE OPERATOR'S GUIDE This manual contains information for operating the IBM 1972 Model 3 Production Terminal and the IBM 1972 Model 4 Instruction Console. The specific operating information

o Functional description of operating controls

Functional description of operating controls

 Information on preparing, programming, punching, and splicing perforated tapes
 Instructions for loading perforated tape in production terminal and for operating the production terminal.

 This information is presented to aid the user in the operation of the production terminal and the instruction console and in the preparation of perforated tapes for use on the production terminal.
 Operator's Guide 8-1/2 x 11 inches, 34 pages 360, 370//14//1972/

GA24-3594

-3594 <u>IBM EMULATOR FOR RCA 301 ON SYSTEM/370 USING DOS AND DOS/V3</u> <u>PLANNING GUIDE - PROGRAM NUMBER 5799-ADR</u> This publication describes the IBM Emulator for RCA 301, an integrated emulator program, for the IBM System/370 Models 135 and 145. Also provided are introductory and planning information for management and planning personnel. The emulator is a problem program that operates in either a batched-job foreground or the background partition under control of the IBM Disk Operating System (DOS) or the IBM Disk Operating System/Virtual Storage (DOS/VS). The emulator uses the System/370 standard instruction set, the RCA 301 Compatibility feature, and the data management facilities of DOS and DOS/VS to emulate the RCA 301 processor unit, input/output, and console operations. Publications useful as reference material are: IBM System/360 Principles of Operation, Order No. GA22-6821. IBM System/370 Principles of Operation, Order No.

- IBM System/370 Principles of Operation, Order No. GA22-7000.
- States 7000. For information about the Disk Operating System, refer to: System/360 and System/370 Bibliography, Order No. GA22-6822. Manual, 28 pages /////5799-ADR

GA24-3595

-3595 <u>IBM EMULATOR FOR HONEYWELL SERIES 200 ON SYSTEM/370 USING</u> <u>DOS AND DOS/VS (PRPQ): PLANNING GUIDE, PROG. NO. 5799-ADT</u> This publication describes the IBM Emulator for Honeywell Series 200, an integrated emulator progam, for the IBM System/370 Models 135 and 145. This publication also provides introductory and planning information for management and planning personnel. The emulator is a problem program that operates in either a batched-job foreground or the background partition under control of the IBM Disk Operating System (DOS), or the IBM Disk Operating System/Virtual Storage (DOS/VS). The emulator uses the System/370 standard instruction set, a Honeywell Series 200 Compatibility feature, and the data management facilities of DOS or DOS/VS to emulate the Honeywell Series 200 processor unit, input/output, and CONBOLE operations.

Honeywell Series 200 processor unit, input/output, and console operations.
Publications useful as reference material are: IBM System/360 Principles of Operation, Order No. GA22-6821.
IBM System/370 Principles of Operation, Order No. GA22-7000.

GA22-7000. For information about the Disk Operating System, refer to: System/360 and System/370 Bibliography, Order No. GA22-6822. Manual, 28 pages /////5799-ADT

GA24-3590

GA24-3604

-3604 EMULATOR FOR HONEYWELL SERIES 200 ON SYSTEM/370 USING DOS AND DOS/VS (PRPQ), PROG. NO. 5799-ADT This publication describes the IRM Emulator for Honeywell Series 200, an integrated emulator program, for IBM System/370 Models 135 and 145. It provides planning, implementation, and operating information for managers, programmers, and operators. The emulator is a problem program that operates in either a batched-job foreground or the background partition under control of the IBM Disk Operating System (DOS). The emulator uses the System/370 standard instruction set, the Honeywell Series 200 Compatibility Feature, and the data management facilities of DOS to emulate the Honeywell Series 200 processor unit, input/output, and console operations. Manual, 50 pages Manual, 50 pages

GA24-3605

IBM EMULATOR MANUAL FOR RCA 301 ON SYSTEM/370 USING DOS & DOS/VS, PROG. NO. 5799-ADR This manual describes the IBM Emulator for RCA 301, an integrated emulator program, for the IBM System/370 Models 135 and 145. Also provided are planning, implementation, and operating information for management and planning

and operating information for management and planning personnel. The emulator is a problem program that operates in either a batched-job foreground or the background partition under control of the IBM System/370 Disk Operating System (DOS) or the IBM Disk Operating System/Virtual Storage (DOS/VS). In this manual the term "DOS" is used unless it is necessary to distinguish between DOS and DOS/VS. The emulator uses the System/370 standard instruction set, the RCA 301 Compatability Feature, and the data management facilities of the Disk Operating System to emulate the RCA 301 processor unit, input/output, and console operations. Manual, 108 pages /////5799-ADR

GA24-3612 IBM 3890 DOCUMENT PROCESSOR MACHINE AND PROGRAMMING DESCRIPTION Provides a comphrehensive description of the IBM 3890 Document Processor for those persons doing systems analysis and planning, programmers, systems engineers, and customer engineers. The reader is assumed to have an understanding of bank data processing. This publication provides in-depth descriptions of operating principles and procedures, basic and special features, programming support including detailed ex-planations of both data management and SCI macros with examples, sorting techniques with examples, diagnostic aids, the IBM Diskette drive, and all operating controls. Manual, 12 pages 370//04//3890/

GA24-3619

3890 DOCUMENT PROCESSOR OPERATOR'S GUIDE This reference manual contains information necessary to operate the IBM 3890 Document Processor including the following optional features: Item Numbering/Endorsing and following optional features: Item Numbering/Endorsing and Microfilming. The specific operating information includes: a brief description of the standard machine and available optional features, operating controls (key, lights, and switches), machine operation (document loading and unloading, film loading and unloading), error conditions and recovery procedures, and operator maintenance. This publication is intended for machine operators and those persons required to operate and control the IBM 3890. No prior operating experience is necessary, but is helpful. Operating information for related programming is not included. For more detailed information, refer to IBM 3890 Document Processor Machine and Programming Description, GA24-3612.

Manual

370//04//3890/

GA26-1589

-1589
 COMPONENT SUMMARY-2835 STORAGE CONTROL 2305 FIXED HEAD STORAGE

 2305 FIXED HEAD STORAGE
 2305 Fixed Head Storage Module form a large capacity, high speed direct access storage facility for general purpose data storage and system residence. It attaches to the central processing unit through a block multiplexor channel, and operates under direct program control of the CPU.
 For experienced programmers, this manual provides readily-accessible reference material related to channel command words, sense bytes, track format, track capacities, and error recovery.
 Less experienced programmers will find sufficient information to create channel programs to best utilize the standard and special features of the facility.
 A complete description of the switches and indicators is provided for systems installation operators.
 Programmers should be familiar with the information contained in IBM System/360 Principles of Operation Order Number GA22-7000. Operators should be familiar with the material presented in the system summary for the parent system.
 Component Summary, 20 pages 2085, 370//07//2835, 2305/

GA26-1592

-1592 <u>REFERENCE MANUAL FOR IBM 3830 STORAGE CONTROL AND IBM 3330</u> <u>DISK STORAGE</u> For experienced programmers, this manual provides readily accessible reference material related to channel command words, sense bytes, tract format, track capacities, and error recovery. Less experienced programmers will find sufficient information to create channel programs to best utilize the standard and special features of the 3830/3300 facility. A complete description of the switches and indicators, and procedures for loading and unloading disk packs is provided for systems installation operators. Programmers should be familiar with the information contained in IBM System/360 Principles of Operation, Order No. GA22-0621, and IBM System/370 Principles of Operation, Order No. GA22-7000. Operators should be familiar with the material presented in the system summary for the parent system. Order numbers for system summary and other related publications can be found in IBM System/360 and System/370 Bibliography, Order No. GA22-6822. Manual, 100 pages 370//07//3830,3330/

GA26-1599

-1599 <u>IBM 2730 MODEL 1 TRANSACTION VALIDATION TERMINAL, IBM 2968</u> <u>MODEL 9 AND MODEL 12 RECEIVER-TERMINAL CONTROL UNIT</u> The IBM 2730 Model 1 Transaction Validation Terminal, IBM 2968 Model 9 and IBM 2968 Model 12 Receiver-Terminal Control Unit are part of an on-line credit authorization system. This manual describes the function of these devices in the system configuration, and provides typical operating procedures for the 2730 Model 1 and its acoustic coupler. The Appendix contains specifications for magnetic stripe credit cards. A basic knowledge of data processing, including

A basic knowledge of data processing, including teleprocessing, is required to understand the material presented in this manual. Manual, 16 pages 360,370//14//2968,2730/

GA26-1600

-1600 2730 MODEL 1, 2968 MODEL 9, AND 2968 MODEL 12: INSTALLATION MANUAL - PHYSICAL PLANNING This publication provides physical planning information for the IBM 2730-1 Transaction Validation Terminal, IBM 2968-9 Receiver-Terminal Control Unit (RPQ 831624), and IBM 2968-12 Receiver-Terminal Control Unit (RPQ 831654). Included are physical specifications and cable, electrical, and environmental requirements. Manual, 8-1/2 x 11 inches, 12 pages //15//2730,2968/

GA 26-1606

1606 <u>IBM 2319 DISK STORAGE - A-SERIES, COMPONENT DESCRIPTION</u> This manual contains basic information about the IBM 2319 Disk Storage Models A1 and A2. Model A1 is designed for attachment to IBM System/370 via the Integrated File Adapter (TTA) feature attachment to IBM System/370 via the Integrated File Adapte (IFA) feature. The IBM 2319 Models B1 and B2 are described in the publication IBM SYSTEM/360 COMPONENT DESCRIPTIONS--2314 DIRECT ACCESS STORAGE FACILITY AND 2844 AUXILIARY STORAGE CONTROL, Order No. GA26-3599, with which the reader should be familiar. Systems Reference Library Manual, 30 pages 3145,3135//07//2319/

GA26-1615

INTRODUCTION IEM 3330 A-SERIES DISK STORAGE - SYSTEM LIBRARY This manual is intended for readers having prior knowledge of direct access storage devices and concepts. Major topics are: standard and special features, I/O operations, and operators panel. Manual, 14 pages 370//07//3330,3333/

GA 26-1617

REFERENCE MANUAL FOR IBM 3830 STORAGE CONTROL MODEL 2 This manual is intended for readers having prior knowledge of direct access storage devices and concepts. Major topics are: standard and special features, I/O operations, and the operator panel. Manual, 12 pages 370//07//3830/

GA26-1619

-1619 <u>IBM 3340 COMPONENT SUMMARY</u> This manual is intended to familiarize experienced data processing personnel with the characteristics of the IBM 3340 Disk Storage. (The reader should have prior knowledge of direct-access storage devices and concepts.) It lists functional characteristics and discusses record format, capacity, and timing characteristics. It also lists all commands executed by the 3340 and suggested operating instructions. instructions. Manual, 14 pages 370//07//3340/

GA26-1620 The second secon Manual, 90 pages 3145,3158,3168//07//3345,3333,3330,3340/

GA26-1621

-1621 <u>INSTALATION MANUAL PHYSICAL PLANNING IBM 2984 MODEL 1 CASH</u> <u>ISSUING TERMINAL RPQ 834660</u> This manual contains technical information, recommendations, and suggestions to be used in installing the IBM 3984-1 Cash Issuing Terminal. Included are physical specifications, cable, electrical, and environmental requirements. The customer should arrange for professional assistance in planning his installation, if necessary, to ensure that local and national codes are met. It is assumed that the customer has both a system (CPU) and a transmission control unit (2701, 2703, or equivalent) either installed or to be installed. The following publications provide necessary additional information:

- The following publication information: O IBM System/360 Installation Manual Physical Planning, GC22-6820 O IBM System/370 Installation Manual Physical Planning, GA22-7004
- Manual, 8 pages //15//2984/

GA26-1625

-1625 IEM 3348 DATA MODULE HANDLING PROCEDURES This manual is a guide for handling the IBM 3348 Data Module. It is intended for personnel who operate the 3340 Disk Storage. Except for being familiar with the 3340 Disk Storage, operating personnel need no other prerequisites. The following topics are covered: Introduction, General Handling Procedure, Storage, Receiving and Shipping, Labeling, and Operating Instructions. Manual, 16 pages 370//07//3348,3340/

GA26-1630

<u>IBM 3330 SERIES DISK STORAGE MODEL 1 TO MODEL 11 (ELEVEN)</u> <u>CUSTOMER CONVERSION GUIDE</u> This manual is intended to guide the IBM customer in

This manual is intended to guide the IBM customer in planning a field conversion of the 3330 Series Disk Storage Model 1 to a 3330 Series Disk Storage Model II. This manual is organized into two distinct categories: hardware and programming considerations. The hardware considerations cover topics concerning bills of material; power and cabling requirements; configuration requisites; and conversion times. The program considerations define programming support

The program considerations define programming support and lists available programs. Also included are procedures for making programming updates to provide for the 3330 Model 11 (ELEVEN).

Manual, 20 pages 370//07//3330,3333,3830,3340,3345/

GA26-1632

-1632 <u>IBM 3340 DISK/STORAGE - FIXED HEAD FEATURE USERS GUIDE</u> This manual describes the IBM 3340 Disk Storage-Fixed Head Feature. It is intended to provide system and application information to guide systems analysts and experienced programmers in installing and using the fixed-head feature. The material presented in this manual requires that users be familiar with Data Management concepts as they apply in OS and DOS Virtual Storage programming systems and to have a working knowledge of Job Control Language coding. Manual, 16 pages 370//13//3340/

GA26-1633

FORMS DESIGN REFERENCE GUIDE FOR THE IBM 3800 PRINTING

FORMS DESIGN REFERENCE GOIDE FOR THE IBM 3800 PRINTING SUBSYSTEM. This publication contains instructions for preparation of forms overlays for the IBM 3800 Printing Subsystem. Included are paper considerations, printer capability, preprinted forms, paper storage requirements, and photo negative specifications. Print charts and overlay master illustrations are included together with tables showing the print character capacities of all common use and ISO paper sizes.

A companion publication with additional information useful for the forms designer is : Introducing the IBM Printing Subsystem and its Programming, Order No. GC26-3829. Manual, 50 pages 370//03//3800/

GA26-3599

-3599 IEM SYSTEM/360 COMPONENT DESCRIPTIONS - 2314 DIRECT ACCESS STORAGE FACILITY AND 2844 AUXILIARY STORAGE CONTROL This publication describes the IEM 2314 Direct Access storage Facility and the IEM 2844 Auxiliary Storage Control, and presents functional and operating characteristics for these devices. Capacities, timing considerations, commands, operating procedures, and sense and status information are described. The user of this publication should be thoroughly familiar with the I/O programming considerations

described in IBM System/360 Principles of Operation, Order Number GA22-6821. Systems Reference Library Manual, 76 pages 360, 370//07//2314, 2844.

GA26-3633 -3633 <u>DATA CELL HANDLING GUIDE</u> This manual provides suggested operating and handling procedures for the IBM 3021 Data Cell used with the IBM 2321 Data Cell Drive. Systems Reference Library Manual, 20 pages 360,370//07//2321,3021/

GA26-4187 -4187 <u>DISKETTE HANDLING PROCEDURES</u> This publication is a guide for handling, loading, and unloading the IBM Diskette, a flexible magnetic disk cartridge used in the IBM 33FD Disk Storage Unit. Also included are storage and shipping recommendations. It is primarily intended for inexperienced operators of the IBM 33FD Disk Storage Unit. Manual. 10 pages Manual, 10 pages 370//08//3348/

GA26-5756 <u>IBM DISK PACK AND CARTRIDGE HANDLING PROCEDURES</u> This manual is a guide for handling IBM Disk Packs and cartridges. Included are procedures for shipping and receiving, installation and removal, labeling of disks and cartridges and general operating procedures. The information contained in this manual applies to IBM 1316, 2316, and 3336 Disk Packs, and 2315 Disk cartridges. Manual, 16 pages //07//2315,2316,1316,3336/

GA26-5893

-5893 <u>IBM SYSTEM/360 AND SYSTEM/370 COMPONENT DESCRIPTION AND</u> <u>OPERATING PROCEDURES: IBM 2560 MULTI-FUNCTION CARD MACHINE</u> This publication describes the operating principles and fea-tures of the IBM 2560 Multi-Function Card Machine (MFCM). Descriptions of the programmed operations, indicators, and operator's console are included. Since this device is natively attached, you should have a thorough understanding of the using system before using this manual. The book is intended for system engineers, programmers, and operators. The 2560 is compared with conventional card equipment in file-updating operations. In addition to descriptions and flowcharts of these operational steps, card volumes, and running times of the two systems. Restart procedures for a particular type of program (RPG, IOCS, etc.) are covered in the operating procedures manual associated with the particular program and using sys-tem.

tem. Manua1

2020,2025,3115,5415,3125//02//2560/

GA26-5988

-5988 <u>IBM SYSTEM/360 COMPONENT</u> <u>DESCRIPTIONS--2841 AND</u> <u>ASSOCIATED DASD</u> This publication contains reference information for the operation and programming of storage devices which attach to the IBM 2841 Storage Control. These storage devices include the IBM 2311 Disk Storage Drive, Model 1; the IBM 2302 Disk Storage, Models 3 and 4; and IEM 2321 Data Cell Drive; and the IBM 2303 Drum Storage.

Manual, 64 pages 360,370,1800//07//2841,2302,2303,2311,2321/

GA27-2700

-2700 IBM SYSTEM/360 COMPONENT DESCRIPTION: IBM 2260 DISPLAY STATION IBM 2260 DISPLAY STATION IBM 2268 DISPLAY CONTROL This manual describes the functional and operating characteristics of the IBM 2260 Display Station and the IBM 2848 Display Control Unit. The reader needs a general understanding of computers and their applications; however, knowledge of teleprocessing principles and programs is required by those who install communications terminals. Systems Reference Library, 84 pages 360,370//06//2260,2848/ 360, 370//06//2260, 2848/

GA27-2701

IBM SYSTEM/360 COMPONENT DESCRIPTION IBM 2250 DISPLAY UNIT MODEL 1 This publication contains detailed information on programming, operation, and special features of the IBM 2250 Display Unit Model 1. The material is presented with the assumption that the reader has read the IBM SYSTEM/360 Principles of Operation Manual, Order Number GA22-6821. Systems Reference Library Manual, 44 pages 360,370//06//2250/

GA27-2702

2102 SYSTEM/360 COMPONENT DESCRIPTION IBM 2250 DISPLAY UNIT MODEL 2 IBM 2840 DISPLAY CONTROL MODEL 1 This document presents detailed information about IBM 2250 Display Unit Model 2/IBM 2840 Display Control Model 1

programming, operation, and special features. The material is presented with the assumption that the reader has read the IBM System/360 Principles of Operation Manual, Order Number GA22-6821. Systems Reference Library Manual, 52 pages 360,370//06//2250,2840/

3A27-2703

-2703 <u>IBM 2703 TRANSMISSION CONTROL COMPONENT DESCRIPTION</u> This publication provides a detailed description of the capabilities, features, and communication facilities required for the IBM 2703 Transmission Control Unit. The capabilities of the unit are grouped by: start-stop capabilities, and binary-synchronous capabilities. All items of a general nature are discussed in the section, "Detailed Description of Operations". The operator's controls and a detailed description of the communication facilities to which the 2703 can be attached are contained in the Appendix. attached are contained in the Appendix. System Reference Library Manual, 78 pages 360,370//09//2703/

GA27-2704

-2704 <u>IBM SYSTEM/360 COMPONENT DESCRIPTION IBM 2711 LINE</u> <u>ADAPTER UNIT</u> This manual describes the operation of the IBM 2711 Line Adapter Unit. Included is a general description of the 2711, the line adapters that can be contained in a 2711, the communication facilities that can be used with the 2711, and the operator tests that can be performed to isolate equipment malfunctions. Systems Reference Library Manual, 12 pages 360,370//09//2711/

GA27-2712

-2712 <u>COMPONENT DESCRIPTION: IBM 7770 AUDIO RESPONSE UNIT MODEL 3</u> This publication describes the functional and operational characteristics of the IBM 7770 Audio Response Unit (Models 3). Topics discussed include vocabulary selection, communications requirements, system attachment considerations, and programming considerations. Systems Reference Library Manual, 48 pages 360,370//09//7770/

GA27-2721

-2721 <u>IBM SYSTEM/360 COMPONENT DESCRIPTION IBM 2250 DISPLAY UNIT</u> <u>MODEL 3 IBM 2840 DISPLAY CONTROL MODEL 2</u> This document presents detailed information about IBM 2250 Display Unit Model 3/IBM 2840 Display Control Model 2 programming, operation, and special features. The material is presented with the assumption that the reader has read the IBM System/360 Principles of Operation Manual, Order Number GA22-6821. Systems Reference Library Manual, 70 pages 360,370//06//2250,2840/

GA27-2725

-2725 <u>IBM 50 MAGNETIC DATA INSCRIBER COMPONENT DESCRIPTION</u> This manual describes the functional and operating characteristics of the IBM 50 Magnetic Data Inscriber. The IBM 50 Magnetic Data Inscriber is a key-operated device that records data on cartridge-contained magnetic tape. Each IBM 50 generated tape can be used as a data storage medium or as a vehicle for entering data into an IBM System/360, via the IBM 2495 Tape Cartridge Reader. In addition to its data recording capability, the IBM 50 can also be used to verify data stored on tapes generated on the same or other IBM 50's. Systems Reference Library Manual, 28 pages //10//0050/ //10//0050/

GA27-2726

-2726 IBM SYSTEM/360 COMPONENT DESCRIPTION IBM 2495 TAPE <u>CARRRIDGE READER</u> This manual describes the functional and operating characteristics of the IBM 2495 Tape Cartridge Reader (TCR). The IBM 2495 TCR is used to transfer data stored on cartridge-contained 16mm magnetic tape to an IBM System/360. The TCR accepts cartridge tapes containing data generated on either the IBM 50 Magnetic Data Inscriber or the IBM Magnetic ape Selectric Typewriter System. Systems Reference Library Manual, 12 pages 360,370,//05//2495/

GA27-2727

-2727 IBM SYSTEM/360 CUSTOM SYSTEMS UNIT 2909 MODEL 3 -ASYNCHRONOUS DATA CHANNEL RPO F13299 RPO 882045 INSTALLATION BULLETIN-PHYSICAL PLANNING This bulletin contains all the necessary physical planning data required for the installation of the unit described. If the unit is to be installed in conjunction with a computer system, the specifications of the most critical unit must be met. This bulletin utilizes the same format and standardized symbols contained in the IBM SYSTEM/360 Installation Manual - Physical Planning, Order Number SC22-6820 Sc22-6820 Systems Reference Library Manual, 6 pages

//15//2909/

-2730 <u>COMPONENT DESCRIPTION IBM 2285 DISPLAY COPIER</u> This publication presents a functional description of, and operator procedures for, the IBM 2285 Display Copier. Each 2285 attaches directly to an IBM 2250 Display Unit Model 1, 3, or 4 that is equipped with an attachment feature. The 2285 provides an 8-1/2-by-11-inch paper copy output of the associated 2250 display upon initiation by the 2250 operator. The 2285 obtains analog signals and power from the 2250 to which it is attached and requires no programming. The following publications may be of interest to the reader: IBM SYSTEM/360 COMPONENT DESCRIPTION: IBM 2250 DISPLAY Unit Model 1, Order Number GA27-2701 Unit Model 1, Order Number GA27-2701 IBM SYSTEM/360 COMPONENT DESCRIPTION: IBM 2250 DISPLAY UNIT MODEL 3, IBM 2840 DISPLAY CONTROL MODEL 2, Order Number GA27-2721 IBM 1130 SYSTEM COMPONENT DESCRIPTION: IBM 2250 DISPLAY Unit Model 4, Order Number GA27-2723. Systems Reference Library Manual, 8 pages 1131,360,370//06//2285/

GA27-2731

GA27-2730

IBM SYSTEM/360 COMPONENT DESCRIPTION IBM 2265 DISPLAY STATION IBM 2845 DISPLAY CONTROL This manual describes the functional and operating This manual describes the functional and operating characteristics of the IBM 2265 Display Station and the IBM 2845 Display Control. The two units combine to form a display system that provides visual access to data stored in an IBM System/360. Systems Reference Library Manual, 64 pages 360,370//06//2265,2845/

GA27-2737 <u>IBM 2909-3 ASYNCHRONOUS DATA CHANNEL RPQ F13299</u> <u>CUSTOM FEATURE DESCRIPTION</u> This manual describes the functional and operational characteristics of the 2909-3 Asynchronous Data Channel. Main Topics described include: instruction and command execution, programming operation, and subchannel attachment. This publication is a reference manual for the programmer or systems engineer. Knowledge of IBM System/360 operations, particularly storage addressing, data formats, and machine instruction formats as explained in IBM SYSTEM/360 PRINCIPLES OF OPERATION SRL, Form GA22-6821, is a prerequisite to using this publication. Also needed are experience with programming concepts and techniques or completion of basic courses of instruction in these areas. areas. System Reference Library Manual, 38 pages 360,370//14//2909/

GA27-2739

-2739 AN INTRODUCTION TO THE IBM 3270 INFORMATION DISPLAY SYSTEM This publication provides customer executives, installation managers and planners, and IBM marketing representatives with planning information about the IBM 3270 Information Display System, which includes local and remote display stations and printers. The publication: o Describes the 3270 hardware (units, features, functional canabilities) and its programming

- functional capabilities) and its programming Support. Outlines applications for alphameric displays and
- ο
- o outlines applications for alphameric displays and guidelines for conversion.
 o Gives data on human factors, installation planning, reliability, and performance.
 This publication is primarily a planning aid and will be supplemented with reference documentation.

The current major revision incorporates descriptions of the following special features: Dial, IEM 600/1200 bps Line Adapter, IEM 600/1200 bps Line Adapter with auto answer, Switched Network Back capability, and 4800/7200 bps Transmission Speel. Manual, 76 pages //09//3270,3271,3272,3275,3277,3284,3286,3288/

GA27-2740

-2740 IBM 7412 MODEL 1 CONSOLE, CUSTOM SYSTEMS RPO AA2846, CUSTOM FEATURE DESCRIPTION This reference manual describes the functional characteristics and features of the IBM 7412-1 Console with the IBM 3215-1 Console Printer-Keyboard. This publication is intended for System Analysts, Programmers, and Operators. Assumed is a background knowledge of the IBM System/360 and System/370, and of the I/O Interface.

Manual, 26 pages 360,370//14//7412,3215/

GA27-2741

INSTALLATION BULLETIN PHYSICAL PLANNING FOR IEM 7412 CONSOLE MODEL 1 CUSTOM SYSTEMS RPQ AA2846 This publication provides physical planning information for the IBM 7412-1 Console with the IBM 3215-1 Consoel Keyboard. Included are physical specifications and cable, electrical, and environmental requirements. Manual, 2 pages //15//7412,3215/

OPERATOR'S GUIDE FOR IBM 3270 INFORMATION DISPLAY SYSTEMS Operator controls, indicators, and keys for all 3270 displastation and printer models discussed in detail, along with station and printer models discussed in fatail, along with typical operating and error-recovery procedures. Use of the operator identification card reader is also discussed. The manual's organization and layout are intended to aid the reader in learning to operate the display station and printer, and also to improve the retrievability of information for an operator using the guide as a reference source. Readers of this manual need no previous knowledge of computers, display stations, or data processing. Manual, 116 pages //09//3270,3271,3272,3275,3277,3284,3286,3288/

GA27-2749

-2749 <u>IBM 3270 INFORMATION DISPLAY SYSTEM COMPONENT DESCRIPTION</u> This manual includes a description of the following special features: Dial, Line Adapter, Line Adapter with Auto Answer, Switched Network Backup, and 4800/7200 bps Transmission speed. In addition, a discussion of command execution timing considerations has been added, and additional descriptions are provided for the following topics: attribute characters, locked keyboard recovery using the RESET key, Numeric Lock special feature operation and Operator Identification Card Reader character code formats. The new information is useful to programmers, analyst and in The new information is useful to programmers, analyst and in a more general way to management personnel. Manual, 110 pages //09//3270,3271,3272,3275,3277,3284,3286,3288/

GA 27-2750

-2750 <u>IBM 3270 PROBLEM DETERMINATION GUIDE</u> This guide is intended for operators using the IBM 3270 Information Display System. On the basis of yes-or-no answers to logical questions, the operator is enabled to determine whether outside assistance is required to resolve an apparent problem. In these cases, the problem area is identified. In other cases, when apparent problems are the result of procedural errors, this is quickly recognized, and the operator is advised to restart the operation. operation. Manual, approximately 36 pages //09//3270,3271,3272,3275,3277,3284,3286,3288/

GA27-2752

12752 IBM 3284/3286 PRINTER CUSTOM FEATURE DESCRIPTION MARGIN STOP VARIABLE RPQ #EB3995 This document contains information relating to the Margin Stop Variable feature (RPQ EB3995). When implemented in the 3284/3286 Printers (all models), this feature allows for printer platens of varying lengths to be interchanged by the operator.

Operator. The data presented herein is directed solely to a printer operator. It is intended to serve as an instructional guide in the basic rudiments of those platen removal and installation procedures that may be performed by an operator once the custom feature has been installed in the 3284/3286 Printers. Manual, 6 pages 360,370,5410,5415,7//14//3284,3286/

GA27-2753

-2753 IBM 3284/3286 PRINTER CUSTOM FEATURE DESCRIPTION VERTICAL FORMS INDEX CONTROL (RPQ EB4324) This document contains information relating to the Vertical Forms Index Control feature (RPQ EB4342). The data contained herein is directed to a customer, his programmer and computer operator, and is intended to assist them in the application of this feature when used in 3284/3286 Printers. Manual, 12 pages 360,370,5410,5415//14//3284,3286/

GA27-2758

IBM 3270 INFORMATION DISPLAY SYSTEM CUSTOM FEATURE DESCRIPTION, DUAL CASE CHARACTER SET RPO 8K0366 This manual contains a description of the Dual Case Character Set (RPQ 8K0366) intended for customers, planners, marketing representatives, and programmers. Manual, 22 pages //14//3270,3271,3272,3275,3277,3284,3286,3288/

GA27-2770

-2770 <u>A SUIDE TO 60 HERTZ UPS SELECTION</u> The Power Warning Feature provides for an automatic interruption and permits implementation of orderly shutdown and recovery procedures following power-line disturbances on System/370 Models 158 and 168 supported by an Uninterruptible Power Supply (UPS). This manual provides information to guide the customer in the selection of a 60-Hertz UPS. It (1) discusses input and output power characteristics, operating environmental conditions, and other performance requirements and it (2) describes the UPS required. Manual, 16 pages SLSS - ORDER NO. SUBSCRIPTION ONLY

GA27

-2771 <u>A GUIDE TO 50 HERTZ UPS SELECTION</u> The Power Warning Feature provides for an automatic interruption and permits implementation of orderly shutdown and recovery procedures following power-line disturbances on System/370 Models 158 and 168 supported by an Uninterruptible Power Supply (UPS). This manual provides information to guide the customer in the selection of a 50-Hertz UPS. It (1) discusses input and output power characteristics, operating environmental conditions, and other performance requirements and it (2) describes the UP3 required. Manual, 15 baces GA27-2771 Manual, 15 pages SLSS - ORDER NO. SUBSCRIPTION ONLY

GA27-2772

A UPS INSTALLATION PLANNING GUIDE This document is intended to assist the IBM System/370 user in determining UPS requirements for his EDP operations and in determining UPS requirements for his EDP operations and to guide him in planning and implementing the installation of a UPS that will satisfy the requirements. This document is basically a check list that is amplified by descriptive narrative to identify the significant UPS installation planning factors. It is chronologically arranged to cover the period ranging from the earliest planning stage to the final testing and acceptance of the UPS installation at his EDP location EDP location.

Manual, 20 pages SLSS - ORDER NO. SUBSCRIPTION ONLY

GA27-2773

-2773 <u>IBM 3284/3286 PRINTER CUSTOM FEATURE DESCRIPTION: FORMS</u> <u>TRACTOR (RPQ WD 4031)</u> This reference manual provides information about IBM 3284 and 3286 Printers which have the Forms Tractor (RPQ WD 4031) attached. It is intended for use by customers, operators, and service personnel. Information contained herein supplements the printer information found in the 3270 System Component Description, Order No. GA27-2749 and the 3270 System Operator's Guide, Order No. GA27-2742. This manual also supports forms tractor printers which have the Vertical Forms Index Control (RPC EB 4324) installed. System Library Manual, 12 pages 360,370,3//14//3284,3286/

GA27-2774

-2774 <u>A GUIDE TO USING THE TEST REQUEST FEATURE ON IBM 3270</u> <u>INFORMATION DISPLAY SYSTEMS</u> This guide is intended for operators using the IBM 3270 Information Display System. It provides simplified instructions for using the Test Request Feature, commonly known as RFTs (Request for Test procedures). Although the information has appeared in several other publications, its presentation in this self-contained booklet makes it readily accessible and more likely to be used when desirable. System Library, 32 pages System Library, 32 pages //13//3270,3271,3272,3275,3277,3284,3286,3288/

GA27-2775

2775 <u>IBM 3270 INFORMATION DISPLAY SYSTEM CUSTOM FEATURE</u> <u>DESCRIPTION SIGNATURE DISPLAY (RPQS 700010, 8K0438)</u> This document describes the Signature Display Feature, an option for the IBM 3277 Display Station Models 1 and 2. (The 3277 is a unit of the IBM 3270 Information Display System.) In addition to presenting a general description of the feature, the document briefly discusses Signature Display's basic functions, data-handling characteristics, and alphameric display capabilities. System Library Manual, 12 pages //14//3270,3271,3272,3275,3277,3284,3286,3288,0129/ System.)

GA27-3001 -3001 <u>IBM 2740/2741</u> <u>COMMUNICATIONS TERMINAL - OPERATOR'S GUIDE</u> This publication describes the setup and operating procedures for the IBM 2740 and IBM 2741 Communications Terminals when operating in local and communicate mode. The line-control signals and transmission controls are fully described for each terminal. Removal and replacement procedures for the typewriter are also fully described along with recommended typing procedures to ensure the most efficient operation of the terminals. Systems Reference Library Manual, 62 pages //09//2740,2741/ // 09// 2740,2741/

GA 27-3004

GENERAL INFORMATION - BINARY SYNCHRONOUS COMMUNICATIONS This publication describes the Binary Synchronous Communications (BSC) procedures in general terms. The major topics covered are: BSC concepts (including transmission codes and data-link operation), message formats, additional data-link capabilities, and planning considerations. Systems Reference Library Manual, 36 pages

GA27-3005

This Component Description manual describes the principles of operation of the IBM 2780 Data Transmission Terminal.

The data-link control characters, code structures, timeouts, The data-link control characters, code structures, timeouts and throughput rates associated with the Binary Synchronous method of transmission are described. The communications facilities, data sets, and special features available for this Tele-processing terminal are

also discussed.

Systems Reference Library Manual, 78 pages //09//2780/

GA27-3006

-3006 IBM REMOTE MULTIPLEXERS AND COMMUNICATIONS TERMINALS INSTALLATION MANUAL - PHYSICAL PLANNING This publication contains physical planning information for IBM Remote Wultiplexers and Communications Terminals. Included are physical specifications, electrical and environmental requirements, cabling requirements, and available communications facilities. Systems Reference Library Manual, 64 pages (TP(45)/(/) /TP/15///

GA27-3011

-3011 IBM 2760 OFTICAL IMAGE UNIT COMPONENT DESCRIPTION This Component Description Manual describes the principles of operation of the IBM 2760 Optical Image Unit when attached to an IBM 2740 Communications Perminal, Model 1. Line-control signals, message formats, special features, communication facilities, and data sets that can be used with this Tele-processing terminal are also discussed. A major section concerning the preparation of artwork and the photographic procedures involved in creating a filmstrip for use in this unit will be found toward the end of the manual. manual.

Systems Reference Library Manual, 52 pages 360,370//09//2760/

GA27-3013

-3013 <u>SYSTEM COMPONENTS: IBM 2770 DATA COMMUNICATION SYSTEM</u> This System Components manual describes the principles of operation of the component units of the IBM 2770 Data Communication System. The data link control characters, code structures, and timeouts associated with the Binary Synchronous method of transmission used by the 2770 are described. Also described are the operating characteristics of the various input/output devices and the specifications of the input/output media. Special features and specify features for all system units are included. This manual comprises descriptions of individual units within the 2770 Data Communication System. Systems Reference Library Manual //09//2770,2772/

GA 27-3015

-3015 IBM 2790 DATA COMMUNICATION SYSTEM COMPONENT DESCRIPTION The IBM 2790 Data Communication System is a two-way, in-plant communication and production reporting system. This publication describes the units of the 2790 system, along with its capabilities, features, and applications. This publication presumes a telecommunications background and IBM System/360 experience. The purpose of this publication is to assist programmers and systems analysts in designing and operating the 2790 system. This publication describes the 2790 system using the 2715 Transmission Control Unit as the system controller. IBM 2795 Data Entry Unit IBM 2795 Data Entry Unit IBM 2797 Data Entry Unit IBM 2797 Beidance Display Unit IBM 1035 Badge Reader IBM 1035 Printer Systems Reference Library Manual, 78 pages //09//2790,2791,2793/

GA27-3016

-3016 IBM 2790 SYSTEM SUMMARY The IBM 2790 Data Communication System is a two-way, in-plant data communication and production reporting system. This 2790 System Summary is written for those who want an introduction to the IBM 2790 system, its associated components, and its applications. A general description of each of the system components is given, with a summary of all pertinent features of each. System Reference Library Manual, 36 pages //09//2790,2791,2793/

GA27-3017

-3017 IBM 2790 DATA COMMUNICATION SYSTEM INSTALLATION MANUAL PHYSICAL PLANNING This manual provides technical information necessary for planning the physical installation of the IBM 2790 Data Communications System. Included are physical specifications and electrical requirements for each unit of the system. Typical system configurations with interunit cabling requirements are presented. The intended customer audience includes facilities planners such as architects and consultants, contractors, operating management of the system, building superintendents, and communications technical representatives. The intended IBM audience includes Sales

The intended IBM audience includes Sales Representatives, Systems Engineers, Installation Planning

GA27

Representatives, and Customer Engineers. System Reference Library Manual, 66 pages //15//2790,2791,2793/

GA27-3019

-3019 <u>IBM 2770 DATA COMMUNICATION SYSTEM</u> <u>INSTALLATION MANUAL--PHYSICAL PLANNING</u> This publication presents detailed information concerning the physical characteristics of the IBM 2770 Data Communication System. Dimensions, weights, service clearances, phyical information for each unit, and environmental and electrical requirements are included. Particular attention is devoted to information necessary for the customer to prepare his premises for actual installation of equipment. Planning assistance is available from IBM sales and installation planning representatives. Systems Reference Library Manual, 42 pages //15//2770,2772/

GA27-3021 <u>IBM 2790 CONFIGURATOR</u> The IBM 2790 Configurator is written for IBM Salesmen, IBM Systems Engineers, and customer system evaluation management. This manual illustrates configurations for IBM 2790 Data Communications Systems attached to System/7, System/360, System/370, or to an IBM 1800 Data Acquisition and Control System. Diagrams show the relationship of all units in the system. Domestic and World Trade systems are shown in table and chart form to provide standard, special, and specify feature information. System Reference Library Manual, 22 pages //00//2790,2791,2793/

GA27-3029

-3029 <u>2721</u> <u>PORTABLE AUDIO TERMINAL</u> This manual is designed to acquaint the reader with the basic concepts and use of the IBM 2721 Portable Audio Terminal. The publication should be used as a general guideline for useful application of the terminal. Functional and operational characteristics are discussed in detail, and no previous reading is required for an understanding of how the terminal operates as a remote input/output device. The operation of the 2721 terminal in a systems environment depends largely on how the user's program is written; therefore, the operating procedures outlined in this manual are of a general nature. The ultimate operation of the terminal depends upon the programmer's ingenuity and the applications involved. Systems Reference Library Manual, 28 pages 360, 370//09//2721/

GA27-3035

-3035 <u>IBM 2790 DATA COMMUNICATION SYSTEM OPERATOR'S GUIDE</u> The IBM 2790 Data Communication System is a two-way, in-plant communication and production reporting system. This publication is designed as a guide for operating the units of the 2790 system. Operational information about the following units and features is included: IBM 2715 Transmission Control Unit IBM 2792 Remote Communications Controllers IBM 2792 Remote Communications Controllers IBM 2795 Data Entry Unit Systems Reference Library Manual, 80 pages //09//2790,2791,2793,2795,2796,2715/

GA27-3038

-3038 <u>OPERATOR'S GUIDE: IBM 2770 DATA COMMUNICATION SYSTEM</u> This Operator's Guide is designed specifically for personnel operating or implementing the IBM 2770 Data Communication System. Step-by-step operating procedures and flowchart-type error recovery procedures are included for the control unit and for each of the input/output devices. The procedures for initiating, answering and terminating a switched-network communications link with another terminal or processor are discussed. Error message formatting and transmission procedures are also described in detail. Operator's Guide, 150 pages //09//2770,2772/

GA27-3039

-30 39 <u>IBM 2721 PORTABLE AUDIO TERMINAL OPERATOR'S HANDBOOK</u> This manual provides instructions for installing and operating the IBM 2721 Portable Audio Terminal. A section on problem determination is provided to assist the operator in deciding if the terminal requires maintenance. For more detailed information on the functions and operation of the terminal, refer to the Systems Reference Library Manual, Component Description: IBM 2721 Portable Audio Terminal, GA27-3029. Manual, 15 pages Manual, 15 pages 360,370//09//2721/

GA27-3043

142

IBM <u>3735</u> PROGRAMMABLE BUFFERED TERMINAL CONCEPT AND <u>APPLICATION</u> The purpose of this manual is two-fold: first, it introduces the IBM <u>3735</u> Programmable Buffered Terminal; and, second it provides planning information for those who may be involved in installing a 3735. Because of this dual

purpose, not all sections of the manual may be of interest to each reader. Those interested in an overview and in the highlights of the 3735 will find the Introduction of most value; those who need more detailed information on the terminal's operation and functional capabilities will find the sections on Operating Characteristics and Implementation Considerations of most interest; systems and application programmers will find information on Programming Considerations for the 3735 in Appendix B. Jenerally, the prerequisites for this manual are an understanding of the concept and application of the IBM System/360 and the IBM System/370 in a teleprocessing environment. The section on Programming Considerations requires more extensive knowledge of the applicable operating system (OS or DOS). Although not intended as a terminal operator's guide or as a programmer's guide, the manual presents general information concerning these subjects. System Reference Library, 50 pages 360,370//09//3735/ purpose, not all sections of the manual may be of interest

GA27-3044

-3044 <u>IBM 2976 MOBILE TERMINAL SYSTEM CUSTOM SYSTEM DESCRIPTION</u> <u>OPERATOR'S GUIDE - PHYSICAL PLANNING</u> This manual is the primary source of information on the IBM 2976 Mobile Terminal System. The Mobile Terminal System provides high-speed, two-way data communications between a central IBM System/360 or System/370 and mobile terminals. It is comprised of an IBM 2976 Model 3 Transmission Control Unit, an IBM 2976 Model 5 Signal Converter, and a number of IBM 2976 Model 4 Mobile Terminals. The manual contains both introductory and in-depth information about the system components, a discussion of programming requirements for the system, the operator information needed to use the components of the system, diagnostic procedures for rapid problem determination, and the physical planning and installation information required for planning and installing the Mobile Terminal System. Organization of the manual into separate parts allows the expected users to go directly to the information they require. These users include: management, programming, system analyst, and central site operating personnel; mobile terminal operators; and site planning and installation personnel. Users who require the detailed information provided in

personnel.

Users who require the detailed information provided in this publication should have a basic understanding of telecommunications and radio operations and should have IBM System/360 or System/370 programming and operating experience. Manual, 50 pages / TP/15//2976/

GA27-3051

-3051 <u>INTRODUCTION TO THE 3704 & 3705 COMMUNICATIONS CONTROLLERS</u> The IBM 3705 Communications Controller is a compatible transmission control unit designed to assume many teleprocessing control functions formerly assigned to a teleprocessing access method. The 3705 is controlled by a program resident in the controller. This publication contains introductory information on the hardware components of the controller and on the programs provided to support it. Any user or potential user of a 3705, including management, programmers, operators, and maintenance personnel, should be familiar with the contents of this manual. The only prerequisite for this manual is an understanding of basic teleprocessing operations. System Library Manual, 56 pages //09//3704,3705/

GA27-3058

The IBM 3872 MODEM USER'S GUIDE The IBM 3872 Modem can transfer data at rates of 2400 or 1200 bits per second. It operates on delicated (leased or privately owned), voice-grade communications facilities. the USA and Canada, the 3872 also operates on the public Tn switched network.

the USA and Canada, the 38/2 also operates on the public switched network. In this publication, the 38/2 is described as an item of equipment in the medium-speed modem field. The manual is in four main parts: Part 1 describes (in general terms) the IBM 3872 Modem, planning considerations, and equipment and facility considerations; Part 2 presents 3872 operating procedures and offline problem determination procedures; Part 3 describes (in detail) the IBM 3872 Modem: interface specifications, installation specifications, channel specifications, and special features. Considerations in using the 3872 in World Trade countries are included in appropriate places in the manual and are summarized in Part 4, which also contains the glossary. This publication is intended for system planners, systems engineers, installation planners, operators, and supervisory personnel. A knowledge of teleprocessing systems is a prerequisite for Part 3 only. Operator information (Part 3) is separated from general and specific descriptive information, for easier accessibility. System Library User's Guide, 70 pages //09//3872/

GA27-3061

19001 IBM 3735 PROGRAMMABLE BUFFERED TERMINAL OPERATOR'S GUIDE The IBM 3735 Programmable Buffered Terminal consists of a cable-connected units: a keyboard/printer and a control unit. In its typical application, the 3735 is used to prepare source documents (preprinted forms on which the . t.wo 143 terminal operator adds variable information). Programs, stored within the 3735 control unit, guide the operator during preparation of the forms, and cause selected input data to be stored for later batch transmission to a central data processing system. This operator's guide introduces the 3735 and describes its operating procedures. Both normal operating procedures and error recovery techniques are described. The manual assumes that the user has been previously trained in the operation of an office typewriter such as the IBM Selectric.

IBM Selectric.

Manual, 100 pages 5415,360,370,5410//09//3735/

GA27-3062

This foldout card document normally accompanies a 3872 Modem to help the customer determine who to call when a communications channel using the 3872 becomes troublesome. 8-1/2 x 11 inches, 8 cards //09//3872/

GA27-3063 <u>COMPONENT INFORMATION FOR THE IBM 3780 DATA COMMUNICATION</u> <u>TERMINAL</u> This manual introduces the IBM 3780 Communication Terminal, designed to transmit and receive data accurately, quickly, and economically in a teleprocessing environment. The terminal's applications, capabilities, and design highlights are discussed, as well as use of the binary synchronous communication, a description of the associated data-link control characters, code structures, and timeouts. The manual also discusses communication facilities, IBM modems, and special features available for this teleprocessing terminal. terminal.

and spectra features available for this defeptocessing terminal. In-depth information for those who implement customer applications is also included. Readers concerned with the 3780's capabilities and design highlights will find the Introduction, Carl Reader, and Printer sections useful, while those needing more detailed information on the terminal's operation and its binary synchronous method of communication should read the Operating Characteristics and Programming Considerations sections. Prerequisites for this manual include an understanding of the IBM System/360 and the IBM System/370 in a teleprocessing environment, together with knowledge of the binary synchronous method of data-link control as outlined in the IBM Systems Reference Library publication, General Inforation--Binary Synchronous Communications, GA27-3004. Manual, 70 pages 360, 370//09//3780, 3781/

GA27-3066

SUPPLEMENTARY OPERATOR'S AND PROGRAMMER'S GUIDE INFORMATION CARD IBM 3735 WITH IBM 129 CARD DATA RECORDER (RPO#BB1935) This card contains information on setup and operation, switches, the card deck, column indicator, errors, and

recovery. This guide supplements information contained in the

following manuals: Operator's Guide for IBM 3735 Programmable Buffered Terminal (GA27-3061) IBM 3735 Programmer's Guide (OS and DOS Systems) (GC30-3001) IBM 129 Card Data Recorder/Machine Description (CD22-6000)

(GA22-6980)

Guide Card, 2 pages 5415,360,370,5410//14//3735/

GA 27-3069

-3069 <u>SUPPLEMENTARY</u> <u>OPERATOR'S AND PROGRAMMER'S GUIDE INFORMATION</u> <u>IBM 3735 WITH IBM KEYPAD UNIT AND FILE SEARCH (RPQ #653102)</u> This guide supplements information in the following manuals: Operator's Guide for IBM 3735 Programmable Buffered Terminal (GA27-3061) IBM 3735 Programmer's Guide (OS and DOS Systems) (GC30-3001) The operation of the Keypad standalone unit is the same as the Keypad on the 3735 Selectric keyboard, except that the standalone Keypad provides a 48 character buffer. Form

Form

360, 370, 5410, 5415//14//3735/

GA27-3073

IBM 3735 WITH AUTO FDP EXECUTION RPO #MB7057 OPERATOR'S CARD This guide supplements information contained in the Operator's Guide for IBM 3735 Programmable Buffered Terminal (GA27-3061)

It is intended for personnel who have been previously trained on an office typewriter such as the IBM Selectric. Card, 2 pages 360,370,5410,5415//14//3735/

GA27-3086

-3086 <u>GUIDE TO USING THE IBM 3704 COMMUNICATIONS CONTROLLER</u> <u>CONTROL PANEL</u> This publication is a 3704 control panel guide for the systems programmers, the systems engineers, the customer engineers, and the programming service representative with a knowledge of the internal operation of the 3704 and a need to use the control panel for normal operation, testing, or

diagnostics. It primarily describes the functions and uses of the 3704 control panel. For the operator, an IBM 3704 Operator Reference Summary is provided with this manual to be used as an easy reference for preparing the 3704 for operation and for handling basic error conditions. This manual is divided into five sections and five

appendixes.

Section 1 describes the general capabilities of the 3704

Section 1 describes the general capabilities of the 3704 control panel and how to use the panel. Section 2 describes the basic and advanced program independent control panel procedures for the 3704. Section 3 describes the 3704 control panel procedures used with the Emulation Program. Section 4 describes the 3704 control panel procedures used with the Network Control Program. Section 5 is an alphabetical list of the 3704 panel controls that summarizes their functions and provides a cross-reference to the applicable procedures. The appendixed provide supplementary information needed to execute and interpret certain of the control panel procedures.

procedures. A special feature of the manual is a foldout diagram of the 3704 control panel (Appendix D). The diagram is divided into areas, each of which has a number. Throughout the book, references to a specific panel control are keyed to the section of the diagram where that control is located. For ease of reference, the diagram can be folded out to be seen with any other page of the manual. The information in this manual was previously in the IBM 3704 and 3705 Communications Controllers Operator's Guide (3A27-3055). The 3705 information, previously a part of the Operator's Guide, is now in the Guide to Using the IBM 3705 Communications Controller Control Panel. Manual, 138 pages //09//3704/ procedures.

GA27-3087

-3087 <u>GUIDE TO USING THE IBM 3705 CONTROL PANEL</u> This publication is a 3705 control panel guide for the systems programmer, the systems engineer, the customer engineer, and the programming service representative with a knowledge of the internal operation of the 3705 and a need to use the control panel for normal operation, testing, or diagnostics. It primarily describes the functions and uses of the 3705 control panel. For the operator, an IBM 3705 Operator Reference Summary is provided with this manual to be used as an easy reference for preparing the 3705 for operation and for handling basic error conditions. A special feature of the manual is a foldout diagram of

error conditions. A special feature of the manual is a foldout diagram of the 3705 control panel. The diagram is divided into areas, each of which has a number. Throughout the book, references to, a specific panel control are keyed to the section of the diagram where that control is located. For ease of reference, the diagram can be folded out to be seen with any other page of the manual. The information in this manual was previously in the IBM 3704 and 3705 communications Controllers Operator's Guide GA27-3055. The 3705 information previously a part of the Operator's Guide is now in the Guide to Using the IBM 3705 Control Panel. Manual, 76 pages //09//3705/

GA27-3091

-3091 IBM 3704 OPERATOR REFERENCE SUMMARY IBM 3704 Operator Reference Summary This reference card accompanies the Guide to Using the IBM 3704 Control Panel (or may be ordered separately) and provides the operator with an easy reference for basic 3704 operating procedures. It lists the procedures to be followed in preparing the 3704 for operating (up to IPL) and the basic error recovery procedures. Reference Summary, 6 panels See GA27-3086

GA27-3092

This <u>3705</u> OPERATOR <u>REFERENCE</u> <u>SUMMARY</u> This reference card accompanies the Guide to Using the IBM 3705 Control Panel (or may be ordered separately) and provides the operator with an easy reference for basic 3705

operating procedures. It lists the procedures to be followed in preparing the 3705 for operation (up to IPL) and the basic error recovery procedures. Reference Summary, 6 panels See GA27-3087

GA27-3093

-3093 <u>SYNCHRONOUS DATA LINK CONTROL GENERAL INFORMATION</u> This manual describes the procedures that comprise Synchronous Data Link Control (SDLC). It includes a brief background and a basic description to familiarize the reader with the terminology and concepts of SDLC. This is followed by a catalog of the components of SDLC. This is followed by a catalog of the components of SDLC and some representative examples of their uses. Readers who have no prior knowledge of data communications line control should refer to: IBM Introduction to Teleprocessing, GC20-8095-02 before attempting to understand the material presented in this publication. The IBM Data Processing Glossary, GC21-1699, is a useful 14

reference for the definitions of terms used in this manual. A reader who is familiar with other systems of line control should not assume that familiar terms have the same definitions in SDLC procedures. This manual does not provide instructions for the implementation of SDLC, nor does it describe any specific information about an IBM SDLC implementation, refer to the appropriate IEM publication for that machine or system. Manual, 60 pages 370//09///

GA27-3094

OP ERATING PROCEDURES GUIDE: IBM 3774 AND 3775 COMMUNICATION TERMINALS

TERMINALS This Operating Procedures Guide is designed specifically for personnel writing detailed operator procedures for IBM 3774 or IBM 3775 Communication Terminal job applications, and for operators of the terminals. Included are: o Operating procedures for the basic configuration (the console printer, the keyboard, the operator's console, and the controller).

- Operating procedures for the input and output de-vices. ο
- Job definition and job start procedures for the o
- terminal. Error recovery and problem identification proce-dures for the terminal.

dures for the terminal. This guide describes the purpose and use of the termin-al's controls as they apply to all jobs. You can use this manual in preparing a detailed operator procedure for a specific job in your application. Manual, 200 pages 370//09//3774,3775/

GA27-3095

REFERENCE CARD: IBM 3774 AND 3775 COMMUNICATION TERMINALS. This Reference Card summarizes information that is already included in the Operating Procedures Guide: IBM 3774 and 3775 Communication Terminals (GA27-3094), and gives a quick reference to the information needed for the routine operation of the IBM 3774 or IBM 3775 Communication Terminals. Reference Summary, 4 pages 370//09//3774,3775/

GA27-3096

-3096 <u>IBM 3767 MODELS 1 & 2 COMMUNICATION TERMINAL COMPONENT</u> <u>DESCRIPTION</u> This manual describes the IBM 3767 Communication Terminal, a multipurpose terminal that communicates with an IBM System/ 370. The information it contains is directed to customer executives, systems analysts, and systems engineers already aware of the operating procedures for the applications in which they plan to use the terminal. The first chapter gives an overview of the 3767. It describes the applications and features of the 3767 and the communication facilities required. The chapter on operating controls follows the chapters on operating characteristics and special features so that the reader can better appreciate the functions of these con-trols.

trols.

Information on installation and physical planning is given in IBM Remote Multiplexers and Communications Termi nals Installation Manual -- Physical Planning, GA27-3006. Manual, 80 pages 370//09//3767/

GA27-3097

-3097 <u>IBM 3770 DATA COMMUNICATION SYSTEM-- SYSTEM COMPONENTS</u> This publication presents introductory and reference information about the IBM 3770 Data Communication System. It describes the capabilities and functions provided by this system for those concerned with planning for a teleprocessing network or for integrating the terminals into an existing network. It is also a reference source for system and application programmers, and for personnel planning job setups for the 3770. Application personnel planning job setups for the 3770 will also require a copy of the publication IBM 3770 Operating Procedures Guide, GA27-3094. 30.94

It is assumed that the reader of this manual understands the concept and application of the IBM System/370 in a teleprocessing environment, and is familiar with data link control procedures-- Synchronous Data Link Control (SDLC) or Binary Synchronous Communications (BSC), whichever is used. Manual, 100 pages 370//09//3770,3771,3773,3774,3775,3776/

GA27-3099

-3099 <u>SYSTEM NETWORK ARCHITECTURE - SYSTEM SUMMARY</u> This manual provides summary information about IBM 3ystem Network Architecture elements, a selection of equipment and programs comprising compatible components as a basis for a data communications network. It briefly describes the concepts of the System Network Architecture and the interrelationships of its components. Short descriptions of equipment components are also included. Manual, 28 pages 370//09///

GA27-3103

3770 DATA COMMUNICATION SYSTEM CUSTOMER SITE PREPARATION SUIDE This reference manual will be given to the customer by the

IBM Marketing Representative at the time the customer orders a 3770 Data Communication System. The manual provides the customer with the information necessary to prepare his site for the installation of the 3770 which he will perform. Handbook, 50 pages 370//09//3770,3771,3773,3774,3775/

GA 27-3104

3767 COMMUNICATION TERMINAL CUSTOMER SITE PREPARATION SUIDE

SUIDE This manual will be given to the customer by the IBM Marketing Representative at the time the customer orders a 3767 Communication Terminal. The manual provides the customer with the information necessary to prepare his site for the installation of the 3767 which he will perform. Reference Summary, 15 pages 370//09//3767/

GA27-3106

-3106 <u>OPERATOR'S INTRODUCTION TO THE 3767 COMMUNICATION TERMINAL</u> This brochure is intended to serve as the preferred means of first exposure to the equipment (i.e., before delivery) by presenting to the prospective user or operator some of the characteristics and features of the 3767 Communication Term-inal. Locations and functions of keys and controls are presented in a facts-folder format. Reference Summary, 18 pages 370//09//3767/ of

GA 32-0006

-0006 <u>TAPE SPECIFICATIONS FOR IBM ONE-HALF INCH TAPE DRIVES AT:</u> <u>556 AND 800 BPI AND 3200 FCI</u> This manual provides the specifications and requirements for magnetic tape to be used on IBM Tape Drives. The specifications are presented in two parts: General information and Tape Properties Essential for IBM Tape Drive Use. The latter section covers minimum properties vorwired for tape use on all IBM Tape Drives. required for tape use on all IBM Tape Drives. Manual, 11 pages 2020,1802,360,370//05//2401,2402,2403,2404,2415,2420, 3410,3411,3420/

GA32-0007

COMPONENT DESCRIPTION IBM 2420 MODEL 5 MAGNETIC TAPE UNIT This bulletin describes the characteristics, functions, and features of the IBM 2420 Model 5 Magnetic Tape Unit. Systems Reference Library Manual, 12 pages 360,370//05//2420/

GA32-0015

JEM 3410/3411 MAGNETIC TAPE SUBSYSTEM COMPONENT SUMMARY MANUAL This manual will give potential customers a general introduction to the 3410/3411 Magnetic Tape Subsystem. The manual describes the IBM 3410 Models 1,2, and 3 Magnetic Tape Units and the IBM 3411 Magnetic Tape Unit and Control. Manual, 8 pages 360,370,5410,5415//05//3410,3411/

GA32-0020

-0020 <u>3603/3420</u> <u>MAGNETIC TAPE SUBSYSTEMS</u> This manual describes the IEM 3803 Model 1 Tape Control and the IBM 3420 Models 3, 5, and 7 Magnetic Tape Units. The 3803 Model 1 tape control provides communication between the tape units and the system input/output interface. The 3420 Models 3, 5, and 7 tape units read and write one-half inch magnetic tape at 75, 125, and 200 inches per second respectively. All three basic tape units read and write nine-track, 1,600 bytes per inch (bpi), phase-encoded format. Nine-track, 800 bpi NRZI recording mode is available as a feature on all models. Seven-track, 556/800 bpi NRZI recording mode is an optional feature on all models. models.

models. Readers should be familiar with the contents of IBM SYSTEM/360 PRINCIPLES OF OPERATION, Form GA22-6821 (sections on input/output operations). System/370 users should also refer to IBM SYSTEM/370 PRINCIPLES OF OPERATION, Form GA22-7000.

Systems Reference Library Manual, 32 pages 360,370//05//3803,3420/

GA32-0021

-0021 <u>IBM 3803-2/3420 MAGNETIC TAPE SUBSYSTEMS</u> <u>SUBSYSTEM DESCRIPTION</u> This manual describes the IBM 3803 Model 2 Tape Control and the IBM 3420 Models 3 through 8 Magnetic Tape Units. The 3803 Model 2 Tape Control provides communication between the tape units and the system input/output interface. The 3420 Models 3/4, 5/6, and 7/8 read and write one-half inch magnetic tape at 75, 125, and 200 inches per second respectively. The 3420 Models 4, 6, and 8 read and write 9-track 6,250 bytes per inch (bpi) group coded recording (GCR) format. The basic 3420 Models 3. 5, and 7 read and write nine

The basic 3420 Models 3, 5, and 7 read and write nine track, 1,600 bpi, phase-encoded format. Nine track, 800 bpi 145

GA33 NRZI recording mode and seven-track 800/556/200 bpi NRZI recording mode are available as features on the 3420 Models 3, 5, and 7 and on the 3803 Model 2. A reader should be familiar with IBM System/360 Principles of Operation, GA22-6821 (section on I/O operations) and IBM System/370 Principles of Operation, GA22-7000 (section on I/O Operations). Manual, 60 pages 360,370//05//3803,3420/ GA32-0022 IBM 3410/3411 MAGNETIC TAPE SUBSYSTEM COMPONENT DESCH. MANUAL This manual describes the IBM 3410/3411 Magnetic Tape 3410/3411 MAGNETIC TAPE SUBSYSTEM COMPONENT DESCRIPTION Subsystem, Models 1, 2, and 3. In most instances, operational descriptions are limited to the channel and commmand level. Operations common to all I/O devices are described in IBM System/360 Principles of Operation, Form GA22-6821, and IBM System/370 Principles of Operation, Form GA22-7000. Subjects covered include keys and lights, tape handling procedures, status and sense information, and error recovery procedures. Systems Programmers who are writing programs for magnetic tape Sales personnel Manual, 44 pages 360,370,5410,5415//05//3410,3411/ GA32-0023 -0023 <u>IBM 3803/3420 CUSTOMER CONVERSION GUIDE</u> This document guides the IBM marketing representative and the IBM customer in planning a field conversion of 3803-1 and 3420-3, 5, 7 tape subsystems to 3803-2 and 3420-4, 6, 8 (6250 bpi) tape subsystems. Notify the IBM Field Engineering representative early in the planning stages of the conversion. An early conference with him should be helpful to both of you. Manual, 16 pages SLSS - ORDER NO. SUBSCRIPTION ONLY GA32-0028 -00.28 INTRODUCTION TO THE IBM 3850 MASS STORAGE SYSTEM (MSS) This publication is designed to convey information about the IBM 3850 Mass Storage System. It is intended for data processing executives, operations managers, systems programmers and other professional data processing personnel. It assumes familiarity with data processing concepts and terminology. Manual, 84 pages 3155,3165,3145,3158,3168//07//3850,3851/ GA33-0001 -0001 <u>IBM 3875 MODEM USER'S GUIDE</u> In this publication the 3875 Modem is described, and interface details, installation planning, and operating and operator maintenance procedures are given. Differences between operation in the USA and other countries are described in the appropriate parts of the publication, and a summary is given in an appendix. The content is intended for: o Installation Planning Engineers o Operators The information for systems engineers presupposes a knowledge of teleprocessing, but the information for installation planning engineers and operators requires no such understanding. Systems Library Manual, 56 pages //09//3875/ GA33-0002 -0002 <u>IBM 3874 MODEM USER'S GUIDE</u> This publication is written for operators, system engineers, and installation planning engineers who are using or intend To use the IBM 3874 modem in a teleprocessing system. The manual is divided into four parts: o Part 1. General Information o Part 2. Operator's Information o Part 3 Technical Description o Part 4. Appendixes. No previous teleprocessing experience is required to rait 4. Appendixes. No previous teleprocessing experience is required to understand the information given in Parts 1

GA33-1506

and 2. Manual, 84 pages //09//3874/

1506 IBM SYSTEM/370MODEL 125 FUNCTIONAL CHARACTERISTICS This manual contains information on the operations that can be performed on the System/370 Model 125, including channel and I/O operations. The Model 125 is a general purpose data processing system, controlled from a central processing unit, with a direct attachment for disk drives as a standard feature. It can be equipped with a multiplexer channel and with integrated attachments and adapters for magnetic tape units, carif I/O levices, a printer, and teleprocessing devices.

The manual describes the basic architecture and features of the central processing unit, and the channel characteristics.

reatures of the central processing unit, and the channel characteristics. The intended readership consists mainly of systems analysts evaluating the capabilities of the Model 125 in terms of its manual and program operations, and of systems for the Model 125. The manual is only of limited use to application programmers because it contains little information related to programming languages. The first main section of the publications, "System Control," describes the architectural features such as the program status word control registers, and fixed areas in main storage, and gives details of mole selection and other manual operations. The second main section describes the channel characteristics, and specifies the commands, status and sense information of the natively-attached I/O devices. A separate chapter describes the teleprocessing attachment. Instruction timings are listed in an appendix. Prerequisite Publications: IBM System/300 Principles of Operation, GA22-6821 IBM System/370 Principles of Operation, GA22-6821 IBM System/370 Principles of Operation, GA22-7000

Manual, 370 pages 3125//01///

GA33-1507

IBM SYSTEM/370 MODEL 125 CONFIGURATOR This configurator is a table showing the models, features, and attachments for the System/360 Model 125 central processing unit. It is intended to be used by IBM Marketing representatives, IBM System engineers, or customer systems evaluation management.

- evaluation management. Associated publications are: IBM System/370 Input/Output Configurator GA22-7002 IBM 3125 Processing Jnit Integrated Communications Adapter: Configurator GA33-508 Systems Library Manual, 8 pages

3125//00///

3A33-1508

-1508 IBM 3125 PROCESSING UNIT INTEGRATED COMMINICATIONS ADAPTER: <u>CONFIGURATOR MANUAL</u> IBM System/370/125 Integrated Communications Adapter Configurator consists of a number of text pages and overlays to be used when selecting a System/370 Model 125 Integrated Communications Adapter is a teleprocessing attachment that can serve up to six binary synchronous lines and up to sixtesn start/stop (asynchronous) lines. The publication is intended to be used by IBM marketing representatives, or experienced customer personnel, when detailed information is required about line speeds, interface types, line control types load factors and the line adapters and their interrelationship. Feature and specified codes are also given for ordering purposes. Textbook, 54 pages, 40 acetate overlays 3125/TP/00///

GA33-1509

-1509 <u>OPERATOR'S LIBRARY: SYSTEM/370 MODEL 125 PROCEDURES</u> This manual is intended for operating personnel using the System/370 Model 125. The manual is divided into four section: The Introduction, The Operation Console, Operation Actions and the Appendix. The section on the operator console describes the hardware and the facilities available for the manual control of the system. The section on the operator actions describes how the facilities are used, how to handle unexpected situations, and how to recover from a fault. The appendix provides reference information for the handling of I/O devices that can be directly attached (no control unit or channel is needed) to the Model 125. Restart procedures for the 2560 multifunction Card Machine, attached directly to the Model 125, are also given. Manual, 120 pages 3125//01///

GA33-1510

This publication describes the characteristics of the IBM System/370 Model 115 FUNCTIONAL CHARACTERISTICS This publication describes the characteristics of the IBM System/370 Model 115, including the central processing unit, multiplexer channel, direct disk attachment, and the integrated attachments and adapters for other input/output devices.

input/output devices.
Its main purpose is to give systems analysts an
understanding of the structure, features, and operations
of the system. The manual also provides system
programmers with information which is essential when
writing and maintaining channel programs and operating
systems for the System/370 Model 115.
In the six chapters of the manual, the characteristics
of the Model 115 are described in terms of:
1. The basic system structure
2. Main storage addressing
3. The operations which can be performed and the

- з.
- 4.
- The operations which can be performed and the means of manual and program control. Compatibility features The commands, status and sense information for input/output devices attached other than through 5. the multiplexer channel.
- The characteristics of the integrated communications adapter. 6.

Appendixes A, B, and C provide (respectively) code tables for the integrated communications adapter, instruction timings, and an example procedure for conversion from 2311 Model 1s to a 3340 disk subsystem. Appendix D gives some information on magnetic tape unit compatibility Appendix E gives lefinitions of the abbreviations and special terms used in this manual. The reader is assumed to be conversant with the IBM System/370 installation sets, data formats, channel operations, and basic programming concepts such as status switching and interruption.

Prerequisite Reading

IBM System/370 System Summary, GA22-7001 IBM System/370 Principles of Operation, GA22-7000 Manual, Systems Library, 286 pages 3115//01///

GA33-1511

-1511 <u>IBM SYSTEM/370 MODEL 115 CONFIGURATOR</u> This configurator is intended for sales personnel, systems engineers and customer systems evaluation management. This configurator provides a concise graphic description of the Model 115 with standard and optical features, as well as all possible configurations of I/O devices which can be directly attached to the Model 115. Manual Manual 3115//00///

GA33-1512

-1512 <u>IBM SYSTEM/370 MODEL 125 CHANNEL CHARACTERISTICS</u> This manual describes how the effects of imposing loads on the channels of the IBM System/370 Model 125 can be checked. The book is intended for physical planning engineers and systems analysts who wish to check that a proposed configuration of input/output devices will work satisfactorily in the System/370 Model 125. The manual is divided into four sections. Section one describes the channels in terms of type, theoretical data rates, and the effects of loading. Section two describes to devices on the byts multiplexer channel. Section three describes how the interference of the activities of the channels with the IPU can be assessed. Section four describes the concept of channel utilization. Before using this manual the reader should understand input/output operations for the Model 125 as described in: IBM System/370 Principles of Operation, GA22-6821 THM System/370 Principles of Operation, GA22-6821 THM System/370 Principles of Operation, GA22-6821 GA33-1506 IBM System/370 Principles of Operation, GA22-6821 IBM System/370 Principles of Operation, GA22-7000 Manual, 36 pages 3125//01///

GA33-1513

-1513 <u>IBM 3115 PROCESSING UNIT INTEGRATED COMMUNICATIONS ADAPTER</u> <u>CONFIGURATOR</u> <u>CONFIGURATOR</u> <u>Consists of a number of text pages and overlays to be used</u> when selecting a System/370 Model 115 teleprocessing configuration. The System/370 Model 115 Integrated <u>Communications Adapter is a teleprocessing attachment that</u> can serve up to five binary synchronous lines and up to eight start/stop (asynchronous) lines. The publication is intended to be used by IBM marketing representatives, or experienced customer personnel, when detailed information is required about line speeds, interface types, line control types load factors and the line adapters and their interrelationship. Feature and specified codes are also given for ordering purposes. Manual Manual 3115//00///

-1514 OPERATOR'S LIBRARY SYSTEM/370 MODEL 115 PROCEDURES This manual provides operating and reference information for operators of the IBM System/370 Model 115. The reader is assumed to have a working knowledge of Introduction to IBM Data Processing Systems, GC20-1684, and some previous operating experience on either a similar system or on related data processing equipment. This manual describes how to operate the system hardware of the IBM 3115 Processing Unit. The manual is divided into: Preliminary information, including action to be taken in an emergency. "Introduction", which briefly describes the system. "Facilities," which describes the operator console, keyboard and video display screen. "Actions," which describes the preparation of the system for operation, and the handling of unexpected situations which may occur during preparation and operation. "production." GA33-1514

- operation. "Appendix," which provides: a. Reference information on the: o Direct disk attachment o Magnetic tape adapter o Integrated communications adapter o Integrated console printer attachment o Integrated printer attachment. Pertart Procedures for the IBM 2560 Multi-1 Pertart Procedures for the IBM 2560 Multi-1
- 5.

 - Restart Procedures for the IBM 2560 Multi-Function Card Machine (MFCM) and the IBM 5425 Multi-

Function Card Unit (MFCU).

A description of the choices on the "Line Modes for ICA" displays. Conversion tables. c.

đ.

6. A glossary, bibliography, and index. Systems library manual, 130 pages 3115//01///

3A33-1515

-1515 <u>IBM 3203 PRINTER COMPONENT DESCRIPTION AND OPERATOR'S GUIDE</u> This publication provides reference information for the users of the IBM 3203 Printer. It is written mainly for the benefit of system planners, programmers and operators, but is also of interest to system supervisors and engineers. The publication provides a general intoduction to the 3203, its components, method of operation, and requirements; describes the channel commands, status responses and error recovery procedures; and explains the various operating procedures. A section on printer throughput is included for system analysts who wish to calculate the performance of the machine. A separate chapter covers the requirements and processed by optical character readers. The publication contains three appendixes: Appendix A: Extended Binary Coded Decimal Interchange Code Appendix C: Abbreviations The reader should be familiar with the system to which the printer is attached. For system and programming information

printer is attached. For system and programming information refer to publications listed in the bibliography for the system.

System. Prerequisite Publications: For programmers: IBM System/370 Principles of Operation, Order No. GA22-7000. Manual, 74 pages 3115,3125//03//3203/

GA33-1516

-1516 <u>IBM SYSTEM/370 MODEL 115 CHANNEL CHARACTERISTICS</u> This manual describes how the effects of imposing loads on the channels of the IBM System/370 Model 115 can be checked. The book is intended for physical planning engineers and systems analysts who wish to check that a proposed configuration of input/output (1/0) devices will work satisfactorily in the System/370 Model 115. The first section of the book describes the types of channels to which I/O devices can be connected, the theoretical data rates of the channels, and the possible effects of imposing heavy I/O loads on those channels. The effects considered are: data overrun, loss of device performance, channel interference with the machine instruction processor (MIP), program overrun, and excessive channel utilization. The second section gives the procedures for testing data overrun on the byte-multiplexer channel. This section also includes a description of how to assign priorities to devices on the byte-multiplexer channel. The third section deals with interference with the MIP that is caused by activities on the channels, and describes how the interference can be assessed. The same section also shows how to check for the possibility of program overrun. The fourth section describes the concept of channel utilization. Before using this manual, the reader should have a

utilization. Before using this manual, the reader should have a

Before using this manual, the reader should have a thorough understanding of input/output operations for the Model 115 as described in: IBM System/370 Model 115 Functional Characteristics, GA33-1510. IBM System/370 Principles of Operation, GA22-7000. When calculating for data overrun on the byte multiplexer channel, a special worksheet is required: IBM System/370 Model 115 Byte-Multiplexer Channel: Load Sum Worksheet GX33-6007, available in pads of 50. System library manual, 44 pages 3115//01/// IBM

GA33-3005

-3005 IBM SYSTEM/370 MODEL 135 FUNCTIONAL CHARACTERISTICS This publication describes the capabilities, input/output channels, integrated adapters (printer, file, and communications), features (including the 2314/3340 Compatibility feature), and operations of the IBM System/370 Model 135. This information includes the relationship of the IBM System/370 Model 135 to the IBM System/360. This publication is intended for users and potential users such as system analysts and programmers) of the System/370 Model 135. The reader is assumed to have a working knowledge of IBM System/370 System Summary (GA22-7001). Manual, 99 pages 3135//01///

GA33-3007

-3007 IEM SYSTEM/370 MODEL 135-TERMINAL ADAPTER TYPE I MODEL II (FOR ICA): SPECIAL PEATURE DESCRIPTION SYSTEM LIBRARY MANUAL This manual provides information for writing channel programs for the Terminal Adapter Type I Model II subfeature in the Integrated Communications Adapter (ICA) base feature of the IBM System/370 Model 135. The manual is intended for applications programmers who use the assembler language and who are familiar with input/output programming as described in IBM System/360 Principles of Operation (GA22-6821) and IBM System/370 14

Principles of Operation (GA22-7000).

Principles of Operation (GA22-7000). The Terminal Adapter Type I Model II subfeature covered by this manual allows the Model 135 to communicate with remote start/stop terminals such as the IBM 1050 Data Communications Terminals, and IBM System/7. The first section of the manual outlines the relationship of the ICA to the CPU main storage and to the external communication link. Subsequent sections give details of transmission codes, methods of error detection, special characters, status and sense information, and communication procedures. Appendixes give information about the particular requirements of the remote devices. Manual, 56 pages Manual, 56 pages 3135//13///

GA33-3008

JUNB IBM SYSTEM/370 MODEL 135 TERMINAL ADAPTER TYPE III FOR ICA: SPECIAL FEATURE DESCRIPTION This manual provides information for writing channel programs for the Terminal Adapter Type III subfeature in the integrated communications adapter (ICA) base feature of the IBM System/370 Model 135. The manual is integrated Integrated communications adapter (ICA) base feature of the IBM System/370 Model 135. The manual is intended for applications programmers who use assembler language and who are familiar with input/output programming as described in IBM System/360 Principles of Operation (GA22-6821) and IBM System/370 Principles of Operation (GA22-7000). The Terminal Adapter Type III subfeature allows the Model 135 to communicate with remotely sited IBM 2260 or 2265 Display Stations, via IBM 2848 or 2845 Display Controls, respectively. The first section of the manual outlines the relationship of the ICA to the CPU main storage and to the external communication link. Subsequent sections give details of transmission codes, methods of error detection, special characters, commands, status and sense information, and communication procedures. System Library Manual, 36 pages 3135//13/// 3135//13///

GA33-3009

IBM SYSTEM/370 MODEL 135-SYNCHRONOUS DATA ADAPTER TYPE II (FOR ICA): SPECIAL FEATURE DESCRIPTION This manual provides reference information for programmers

(FOR ICA): SPECIAL FEATURE DESCRIPTION This manual provides reference information for programmers writing channel programs for the Synchronous Data Adapter Type II subfeature in the Integrated Communication Adapter (ICA) feature of the IBM System/370 Model 135. The Synchronous Data Adapter Type II subfeature allows the Model 135 to communicate with other processing systems and terminals that operate under binary synchronous communications procedures. The manual is intended for applications programmers who use assembler language and who are familiar with input/output programming as described in IBM System/360 Principles of Operation (GA22-621) and IBM System/370 Principles of Operation (GA22-7000). The reader should also be familiar with the basic principles of binary synchronous communications, such as is given in General Information -Binary Synchronous Communications (GA27-3004). The first section of the manual outlines the relationship of the ICA to the CPU main storage and to the external communication link; the second section summarizes the principles of binary synchronous codes used in the Synchronous Data Adapter Type II, the error detection methods used, control characters, commands, status and sense information, and operations of the adapter. Manual, 64 pages 3135//13///

GA33-3010

-3010 <u>IBM SYSTEM/370 MODEL 135 CHANNEL CHARACTERISTICS</u> This manual provides information needed for checking that a proposed configuration of I/O devices on the channels of IBM System/370 will work satisfactorily. The book is intended for use in systems assurance work at the planning stage. Procedures with examples are given for testing the effects of imposing heavy loads on the Model 135 channels. The effects covered are: data overrun, loss of device performance, channel interference with the CPU, program overrun, and excessive channel utilization. Additional but related topics covered in the book are: (1) priority sequence of devices on the byte-multiplexer channel (with examples that include the 1419 Magnetic Character Reader with expanded capability); (2) the effects of clock-multiplexing on channel busy time and percentage channel utilization; and (3) channel programming conventions, upon which the validity of test procedures in the book is based. Prerequisite Publications The reader must be familiar with System/370 input/output operations as presented in: IBM System/360 Principles of Operation GA22-6821 IBM System/370 Principles of Operational Characteristics Ga33-3005 IBM System/360 and System/370 Interface Channel Unit Original Equipment Manufacturers Information GA22-674.

 GA33-3005
 IBM System/360 and System/370 Interface Channel Unit Original Equipment Manufacturers Information GA22-6974.
 For testing data overrun on the byte-multiplexer channel, the following special worksheet in required: IBM System/370
 Model 135 Byte-Multiplexer Channel: Load Sum Worksheet GX33-Open 6004.

Manual, 120 pages 3135//01///

147

-3011 <u>IBM SYSTEM/370 MODEL 135 - TELEGRAPH ADAPTER TYPE II</u> <u>(FOR ICA): SPECIAL FEATURE DESCRIPTION MANUAL</u> This manual is primarily for communication programmers who wish to write their own channel programs for the Telegraph Adapter Type II feature. The manual will also be of interest to programmers who intend to use programs that are available from IBM. The Telegraph Adapter Type II features (available in USA only) is one of the optional subfeatures in the integrated communications adapter (ICA) feature of the IBM 3135 Processing Unit. The subfeature allows the IBM System/370 Model 135 to communicate with remote teletypewriter-exchange-service (TWX) terminals, Models 33 6 35. 35.

The first section of the manual outlines the relation-The first section of the manual outlines the relation-ship of the ICA to the main storage of the 3135 Processing Unit and to the external communication link; the section also gives input/output programming information. The remaining sections of the manual apply solely to the Telegraph Adapter Type II feature and give the programmer details of: Transmission codes, Methods of error detection, Control characters, commands, status and sense information, communication procedures and line monitoring. An appendix give the TWX code structure for the remote devices.

devices. Manual, 30 pages 3135//13///

GA33-3014

-3014 <u>IBM SYSTEM/370 MODEL 135 CONFIGURATOR</u> This publication lists the standard, optional, and selective features of the IBM System/370 Model 135. Details of feature numbers, prerequisite features, programming support, and control storage requirements are also given. This configurator is intended for IBM marketing personnel, and for customer systems planners; that is, it is intended for readers who are involved with planning Model 135 system configurators and who need to know how the features and combinations of features can be attached to the Model 135. To make the best use of this configurator, the reader should be familiar with the information in IBM System/370 Model 135 Functional Characteristics. This configurator lists the Model 135 features under the following general headings: o instruction sets

- ο instruction sets
- channels
- integrated adapters

Manual, 44 pages 3135//00///

GA33-3015

-3015 REFERENCE MANUAL FOR IEM 5985 COLOR DISPLAY CONTROL UNIT MODEL H02 AND IEM 5941 DISPLAY CONSOLE, MODEL H02 (SEE ABSTRACT FOR RP23) U.S.A. Canada: RP05 Y94176 and 7H0014. Other countries: RP05 7H0020 and 7H0023. Provides reference information for operating and programming the color display subsystem, which attaches to IBM System/370. The subsystem displays text and graphic data on color television monitors that are provided by the user. The manual has two sections. The first section describes the operation of the keys, pushbuttons and lights of the 5941-H02 Display Console, and gives corrective actions to be taken in unexpected situations. It is intended for operators who have a working knowledge of Introduction to IBM DTA Processing Systems, GL20-1684. The second section, which is for programmers, describes how to generate a character set, manipulate the information on the screen, control some of the lights on the display console for operator guidance and simulate messages from the display console to check its operation. The commands and the status and sense information are described for both local (channel-attached) and remote

are described for both local (channel-attached) and remote

are described for both local (channel-attached) and remote (BSC) control units. For a local control unit, the programmers is assumed to be familiar with channel programming for System/370. For a remote control unit, the programmer is assumed to be familiar with General Information Binary Synchronous Communications, GA27-3004. Transmission codes for a remote control unit are decorribed beight.

Transmission codes for a remote control unit are described briefly. Appendix A contains physical planning information, Dimensions, service ares, and user supplied cables are specified for the display console and control unit. Appendix B lists the RPQ numbers that must be quoted in an order for the color display subsystem and its optional features; and shows possible configurations of the subsystem components. SYSTEM LIBRARY MANUAL, 50 PAGES, 3/75

//14//5941,5985/

GA33-3016

-3016 IBM 3740 DATA ENTRY SYSTEM SPECIAL SELF-CHECK NUMBER DEVICE CUSTOM UNIT DESCRIPTION RPQS USA WE0408, Z07465; WT X10260 This publication describes the Self-Check Number Device Special Arithmetic feature which is available on the IBM 3741 Data Station, Models 1 and 2, and the IBM 3742 Dual Data Station. The feature implements many special algorithms by utilizing the modulus 11 program field definition characters, but the standard modulus 10 algorithm is unaffected.

For U. S. A.: RPQS WE0408 (3742) and Z07465 (3741).

For other countries: RPQ X10 Systems Library manual, 28 pages //14//3741,3742/ RPQ X10260 (3741/3742).

GA33-4500

TBM SYSTEM/360 COMPONENT DESCRIPTIONS <u>2826 PAPER TAPE</u> <u>CONTROL UNIT 1017 PAPER TAPE READER 1018 PAPER TAPE PUNCH</u> This publication describes the above named paper tape input/output components for the reading and punching of input/output components for the reading and punching of paper or Mylar* tape. Attachment is to the multiplewer channel of the IBM System/360 Models 25, 30, 40, and 50. The channel commands necessary to control the operation of the above units, and the status and sense bytes provided by the control unit, are fully described. Controls, tape specifications, tape-splicing procedures, tape-loading procedures, and special features are also described. Systems Reference Library Manual, 42 pages 360, 370//08//2826,1017,1018/

GA34-0016

-0016 <u>IBM 5275 DIRECT NUMERICAL CONTROL STATION INTRODUCTION AND</u> <u>COMPONENT DESCRIPTION</u> Provides a description of the 5275 and its function in a numerical control environment. It is intended for customer executives, installation managers, application programmers, and those involved with the physical installation and maintenance of the terminal. This publication provides: a comparison of conventional numerical control systems to the improved system using the 5275; a brief functional description of the terminal and its major components; human factor considerations; a detailed description of the functional capabilities; highlights of the programming support; and information concerning installation planning, reliability, availability, and performance considerations. Only a general knowledge of data processing, numerical control systems, and the steps involved in making a part (part programming) is required to use this manual. Manual, 100 pages 370//09//5275/

GA34-1507

-1507 <u>IBM SYSTEM/7-360/370 CHANNEL ATTACHMENT: GENERAL INFORMATION</u> <u>MANUAL, RPQ D08112</u> This manual describes the RPQ D08112 (System/7 360/370 channel attachment, and RPQD08113 two channel switch). It contains a general explanation of System/7 360/370 attachment to 360/370 channel data transfer sequences. For correct operation, the machine language instructions, status and sense bytes are explained in detail. Manual, 36 pages /////5799-WCB

GA34-1511

-1511 <u>SYSTEM/370 IBM 5098-N05 SENSOR BASED CONTROL UNIT GENERAL</u> <u>INFORMATION MANUAL</u> This manual describes the configuration of the SBCU with System/370 and System/7. It describes the functional operation of the SBCU along with an explanation of the 370 channel commands issued to it. This publication also describes the order and responses sent between the SBCA and SBCU. SBCU. Manual

7, 370//14//5098/

GA34-1531

-1531 IBM 5275 MACHINE TOOL CONTROL UNIT (MCU) ACCESSORY RPO D08286: GENERAL INFORMATION MANUAL This publication is intended to be instructional and will introduce the reader to the Machine Tool Control Accessory Unit (D08286) and how it relates to the IBM 5275 and the Machine Tool Control Unit. This publication was written for service personnel and individuals concerned with machine tool control. It is assumed that the reader of this publication is familiar with the IBM 5275 and how it interfaces with the Machine Tool Control Unit. This publication covers the following topics: o General description of accessory and associated hardware

hardware

- nardware Functions of accessory D08286 Signal considerations Interface specifications MCU Identification
- 0
- o

Maintenance requirements Installation-physical planning information Manual, 40 pages 370//14//5275/

o

GA36-0001 <u>IBM 4872 MODEM MODEL 1</u> This publication introduces the IBM 4872 Modem Model 1 and describes its role in a point-to-point network. Dete concerning installation planning, operation, and special features are also included. Systems Reference Library Manual, 22 pages //13//4872/ Details GA36

GA36-0002 -0002 <u>IBM 4481 FILM READER/RECORDER</u> This publication provides basic information about the IBM 4481 Film Reader/Recorder, with the objective of helping reader to achieve a general understanding of the machine's soperation, its interface with the \$7360 or \$7370 through the IBM 1827 Data Control Unit, and its functional characteristics. Programming considerations, timing information, operator controls, and installation planning are discussed in detail. Systems Reference Library Manual, 36 pages 360,370//14//4481/

GA36-0003

-0003 4481 FILM READER/RECORDER PROGRAMMER'S GUIDE This publication provides information that will enable the user to write programs for the IBM 4481 Film Reader/Recorder. Programming considerations are discussed prior to acquainting the user with the software support designed for his use. The user-oriented support programs comprise a set of macro-instructions which control data Flow between the System/360 and System/370 CPU's and the Film Reader/Recorder, and a selection of FORTRAN callable subroutines and image handling programs which perform transmission of data to and from the Film Reader/Recorder. Systems Reference Library Programmer's Guide, 38 pages Systems Reference Library Programmer's Giide, 38 pages 360,370//14//4481/

GA36-0004

-0004 <u>IBM 4872 MODEM MODELS 2 AND 3</u> This publication introduces the IBM 4872 Modem Models 2 and 3 and describes their role in a multipoint network. Details concerning installation planning, operation, and special features are also included. Systems Reference Library Manual, 18 pages VINOV/MOTO: //09//4872/

SBOF-2250 PTF FOR OS/VS2 PTF Listings for program number 5742. Microfiche SLSS - ORDER NO. SUBSCRIPTION ONLY

SBOF-6375 <u>PTF PROGRAM NUMBER 370N-AS 465 ASSEMBLER</u> <u>BASIC MODULES FOR 370 DOS</u> PTF Listings for Program Number listed in title above. SLSS - ORDER NO. SUBSCRIPTION ONLY

SBOF-6376

PTF <u>PROGRAM NUMBER 370N-CL-453</u> <u>SYS. CONT. AND BASIC IOCS FOR 370 DOS</u> PTF Listings for Program Number listed in title above. Microfiche SLSS - ORDER NO. SUBSCRIPTION ONLY

SBOF-6377

BTAM FOR 370 DOS PTF Listings for Program Number listed in title above. Microfiche SLSS - ORDER NO. SUBSCRIPTION ONLY

SBOF-6378

DTF PROGRAM NUMBER <u>370N-CQ-470</u> <u>QTAM FOR 370 DOS</u> PTF Listings for Program Number listed in title above. Microfiche SLSS - ORDER NO. SUBSCRIPTION ONLY

SBOF-6379

OF PTF PROGRAM NUMBER <u>370N-DN-481</u> ON LINE TEST EXEC. PROG. FOR <u>370</u> DOS PTF Listings for Program Number listed in title above. Microfiche SLSS - ORDER NO. SUBSCRIPTION ONLY

SBOF-6380

OTF PROGRAM NUMBER <u>370N-EU-490</u> EMULATOR FOR <u>370 DOS</u> PTF Listings for Program Number listed in title above. Microfiche SLSS - ORDER NO. SUBSCRIPTION ONLY

SBOF-6381 PTF PROGRAM NUMBER 370N-IO-454 DIRECT ACCESS METHOD FOR 370 DOS PTF Listings for Program Number listed in title above. Microfiche SLSS - ORDER NO. SUBSCRIPTION ONLY

SBOF

SBOF-6382 PTF PROGRAM NUMBER 370N-IO-455 CONSECUTIVE DISK IOCS FOR 370 DOS PTF Listings for Program Number listed in title above. Microfiche SLSS - ORDER NO. SUBSCRIPTION ONLY SBOF-6383 PTF PROGRAM NUMBER 370N-IO-456 CONSECUTIVE TAPE IOCS FOR 370 DOS PTF Listings for Program Number listed in title above. Microfiche SLSS - ORDER NO. SUBSCRIPTION ONLY SBOF-6384 PTF PROGRAM NUMBER <u>370N-IO-457</u> ISFMS FOR <u>370 DOS</u> PTF Listings for Program Number listed in title above. Microfiche SLSS - ORDER NO. SUBSCRIPTION ONLY SBOE-6385 PIF <u>PROGRAM NUMBER 370N-IO-458</u> <u>CONSECUTIVE PT IOCS FOR 370 DOS</u> PTF Listings for Program Number listed in title above. Microfiche SLSS - ORDER NO. SUBSCRIPTION ONLY SBOF-6386 <u>PTF</u> PROGRAM NUMBER <u>370N-IO-476</u>, <u>COMPILER I/O</u> <u>MODULES</u> FOR <u>370 DOS</u> PTF Listings for Program Number listed in title above. PTF Listing Microfiche SLSS - ORDER NO. SUBSCRIPTION ONLY SBOF-6387 PTF <u>PROGRAM NUMBER 370N-IO-477</u> <u>1259/1412/1419 MICR IOCS FOR 370 DOS</u> PTF Listings for Program Number listed in title above. Microfiche SUSS - ORDER NO. SUBSCRIPTION ONLY SBOF-6388 PTF <u>PROGRAM NUMBER 370N-IO-478</u> <u>OPTICAL CHARACTER READER FOR 370 DOS</u> PTF Listings for Program Number listed in title above. Microfiche SLSS - ORDER NO. SUBSCRIPTION ONLY SBOF-6389 975 <u>PROGRAM NUMBER 370N-CQ-493</u> 3735 <u>TERMINAL SUPPORT FOR 370 DOS</u> PTF Listings for Program Number listed in title above. Microfiche SLSS - ORDER NO. SUBSCRIPTION ONLY SBOF-6390 PTF PROGRAM NUMBER 370N-UT-491 SYSTEM UTILITY PROGRAM FOR 370 DOS PTF Listings for Program Number listed in title above. Microfiche - ORDER NO. SUBSCRIPTION ONLY SBOF-6391 PTF <u>PROGRAM NUMBER 370N-UT-492</u> EREP <u>POR 370 DOS</u> PTF Listings for Program Number listed in title above. Microfiche SLSS - ORDER NO. SUBSCRIPTION ONLY SBOF-6392 PTF PIGRAM NUMBER 370N-SV-495 2311/2314/3330 SUPERVISOR FOR 370 DOS PTF Listings for Program Number listed in title above. Microfiche SLSS - ORDER NO. SUBSCRIPTION ONLY SBOF-6393 M20 <u>EMULATOR (VERSION 4)</u> <u>PTF'S - PROG. NO. 370N-IC-002</u> This BOF contains PTF listings for program number listed in title above. Microfiche SLSS - ORDER NO. SUBSCRIPTION ONLY SBOF-6400 PTF LISTINGS FOR OS/VS1 This PTF is a fix generated by the group having maintenance control of the program component mentioned in the title. Microfiche SLSS - ORD ORDER NO. SUBSCRIPTION ONLY

DOS <u>PTF - PROGRAM NUMBER</u> 5744-AS1 PTF listing for program number listed in title above.

Microfiche SLSS - ORDER NO. SUBSCRIPTION ONLY

SBOF-6402

155, <u>158/7074 EMUL PTF PROGRAM NUMBER 5744-AJ1</u> PTF listing for program number listed in the title above. PTF listing microfiche

SLSS - ORDER NO. SUBSCRIPTION ONLY

SBOF-6403

165, 168/7080 EMULATOR - PTF PROGRAM NUMBER 5744-AL1 This PTF is a fix generated by the group having maintenance control of the program component mentioned in the title. Microfiche SLSS - ORDER NO. SUBSCRIPTION ONLY

SBOF-6404

165, 168/7094 <u>EMULATOR - PTF PROGRAM NUMBER 5744-AM1</u> This PTF is a fix generated by the group having maintenance control of the program component mentioned in the title. Microfiche SLSS - ORDER NO. SUBSCRIPTION ONLY

SBOF-6405

165, 168/7074 EMULATOR PTF LISTINGS FOR PROGRAM NO. 5744-AK1 This Bill of Forms contains the items listed in the Current Price List, Bill of Forms section, under this BOF Number. Microfiche SLSS - ORDER NO. SUBSCRIPTION ONLY

SBOF-6407

EMULATOR PTF PROGRAM 5744-AH1 This Bill of Forms contains the items listed in the Current Price List, Bill of Forms section, under this BOF Number. Microfiche SLSS - ORDER NO. SUBSCRIPTION ONLY

SBOF-6440

PTF'S FOR DOS/VS ASSEMBLER COMPONENT NO. 5745-SC-ASM PTF Listings for all components of the DOS/VS System Control Program. Microfiche SLSS - ORDER NO. SUBSCRIPTION ONLY

SBOF-8210

05/VS2 SCHEDULER AND SUPERVISOR LOGIC This Bill of Forms enables you to order all volumes of the OS/VS2 Scheduler and Supervisor Logic (subject code 36) with one order number. Price List, Bill of Forms section, under this BOF Number. Bill of Forms (3 Manuals) SLSS - ORDER NO. SUBSCRIPTION ONLY

GB21-0411

-0411 <u>GRAPHPAK _ INTERACTIVE GRAPHICS PACKAGE FOR APL/360</u> <u>PROS. NO. 5796-AGK - FDP AVAILABILITY NOTICE</u> The availability notice is a marketing oriented document that describes the purpose and capabilities of the program, advantages of design, and problems solved by the program referenced in the title. Notice, 4 pages /////5798-AGK

SB21-0412

UGLZ GRAPHPAK - INTERACTIVE GRAPHICS PACKAGE FOR APL/360 FIELD DEVELOPED PROGRAM DESCRIPTION/OPERATIONS MANUAL PROJRAM NUMBER 5798-AGK This manual describes the capabilities of the system and the Ints manual describes the capabilities of the system and the programs. Discussion of design assumptions and potential modification areas are included. Record and file layouts are described, and primary processing procedures specified. This manual is both a system description and an installation and operations reference document. Manual, 56 pages

LB21-0413

-0413 <u>GRAPHPAK - INTERACTIVE GRAPHICS PACKAGE FOR APL/360</u> <u>FIELD DEVELOPED PROGRAM-SYSTEMS GUIDE</u> <u>PROGRAM NUMBER 5798-AGK</u> This "User's Manual" is for the Systems Analyst, Programmer and Operator during the Systems Test and Daily Operations of the programs. It also contains programmer notes to assist in making minor alterations. Manual, 54 pages SLSS - ORDER NO. SUBSCRIPTION ONLY

GB21-0414

STAPHS AND HISTOGRAMS IN APL AVAILABILITY NOTICE - FDP NUMBER 5798-AGL This 4 page document describes the purpose and highlights of the Graphs and Histograms in APL for the System/360/370. 150 This workspace contains functions which, on an APL/360 terminal (2741 or 1050): plots of curves, draws histograms, deriving the plotted values from the raw data. It contains options to: plot several curves together. Abscissae need to be the same for the various curves. Employ linear or logarithmic scale on each axis. Use the special plotting type element (P/N 1167114) for finer resolution. Adjust the scale to compensate for the different unit lengths in the two directions at the terminal (100 chars/inch and 6 lines/inch).

two directions at the terminal (100 chars/inch and b lines/inch). This Availability Notice contains complete ordering instructions for the Field Developed Program and all its related documentation, for management and data processing personnel who are prospective users of the program and others who require information concerning it. Notice, 4 pages

SB21-0415

-0415 <u>GRAPHS AND HISTOGRAMS IN APL PROGRAM DESCRIPTION/OPERATIONS</u> <u>MANUAL - FDP NUMBER 5798-AGL</u> This 30 page document describes the capabilities of the FDP and the programs of the Graph and Histograms in APL for the System/360/370. This workspace contains functions which, on an APL/360 terminal (2741 or 1050): plots of curves, draws histograms, deriving the plotted values from the raw data. It contains options to: plot several curves together. Abscissae need to be the same for the various curves. Employ linear or logarithmic scale on each axis. Jse the special plotting type element (P/N 1167114) for finer resolution. Adjust the scale to compensate for the different unit lengths in the two directions at the terminal (100 chars/inch and 6 lines/inch). This Program Description/Operations Manual provides the user with sufficient information to understand, install and successfully use the program. Manual, 30 pages /////5798-AGL

LB21-0416 GRAPHS AND HISTOGRAMS IN APL SYSTEMS GUIDE - FDP NUMBER 5798-AGL This 27 page document describes the steps necessary to <u>D138-AGL</u> This 27 page document describes the steps necessary to modify the Graphs and Histograms in APL for the System/360/370. This workspace contains functions which, on an APL/360 terminal (2741 or 1050): plots of curves, draws histograms, deriving the plotted values from the raw data. It contains options to: plot several curves together. Abscissae need to be the same for the various curves. Employ linear or logarithmic scale on each axis. Use the special plotting type element (P/N 1167114) for finer resolution. Adjust the scale to compensate for the different unit lengths in the two directions at the terminal (100 chars/inch and 6 lines/inch). This systems guide provides the Systems Analyst with the necessary information on the design, logic and coding of the system to enable nim to make modifications, diagnose program errors and perform program maintenance. Guide, 27 pages SLSS - ORDER NO. SUBSCRIPTION ONLY

-0683 <u>MINIMUM TELE-COMMUNICATION SYSTEM FOR S/370 AVAILABILITY</u> NOTICE - FDP NUMBER 5798-ALN This 6 page document describes the purpose and highlights of Minimum Tele-Communication System for S/370. Written in Assembler, it is a System/370 offering providing smaller DOS and DOS/VS users with a single-thread, transaction-driven teleprocessing capability. The programming system supports inquiry, file updates, order entry and data collection applications via DOS ISAM. BOMP and DBOMP files may also be accessed via MTCS/370. Transaction programs may be written in Assembler, COBOL or FL/I. This Availability Notice contains complete ordering instructions for the Field Developed Program and all its related documentation, for management and data processing personnel who are prospective users of the program and others who require information concerning it. Notice, 6 pages /////5798-ALN GB21-0683

SB21-0684

-0684 <u>MINIMUM TELE-COMMUNICATION SYSTEM FOR S/370 PROGRAM</u> <u>DESCRIPTION/OPERATIONS MANUAL - FDP NUMBER 5798-ALN</u> This 148 page document describes the capabilities of the FDP and the programs of the Minimum Tele-Communication System for S/370. Written in Assembler, it is a System/370 offering providing smaller DOS and DOS/VS users with a single-thread, transaction-driven teleprocessing capability. The programming system supports the IBM 3270 and 2740 terminals via DOS BTAM and supports inquiry, file updates, order entry and data collection applications via DOS ISAM. BOMP and DBOMP files may also be accessed via MTCS/370. Transaction programs may be written in Assembler, COBOL or FL/I. PL/I.

This Program Description/Operations Manual provides the user with sufficient information to understand, install and successfully use the program. Manual, 148 pages /////5798-ALN

-0685 <u>MINIAUM TELE-COMMUNICATION SYSTEM FOR S/370 SYSTEMS GUIDE</u> <u>FDP NUMMER 5798-ALM</u> This 12 page document describes the steps necessary to modify the Minimum Tele-Communication System for S/370. Written in Assembler, it is a System/370 offering providing smaller DOS and DOS/VS users with a single-thread, transaction-driven teleprocessing capability. The programming system supports the IBM 3270 and 2740 terminals via DOS BTAM and supports inquiry, file 1pdates, order entry and data collection applications via DOS ISAM. BOMP and DBOMP files may also be accessed via MTCS/370. Transaction programs may be written in Assembler, COBOL or PL/I. This systems guide provides the Systems Analyst with the necessary information on the design, logic and coding of the system to enable him to make modifications, diagnose program errors and perform program maintenance.

errors and perform program maintenance.

Suide, 12 pages SLSS - ORDER NO. SUBSCRIPTION ONLY

GB21-0686

-0686 <u>DOS 2311/14/19 - 3330</u> <u>DASD DEVICE INDEPENDENCE ROUTINES</u> <u>AVAILABILITY NOTICE - FDP NUMBER 5798-ALK</u> This 2 page document describes the purpose and highlights of the DOS 2311/14/19-3330 DASD Device Independence Routines program for the System/360/370 (DOS). Written in Assembler Language, this program provides the DOS user device independence between 2311/14/19 and 3330 disk files. These routines dynamically modify (at OPEN time) any program written in any language that uses Index Sequential, Sequential, Direct Access, or PICCS in a standard manner. This Availability Notice contains complete ordering instructions for the Field Developed Program and all its related documentation, for management and fat processing personnel who are prospective users of the program and others who require information concerning it.

Notice, 2 pages /////5798-ALK

SB21-0687

-0687 DOS 2311/14/19-3330 DASD DEVICE INDEPENDENCE ROUTINES PROSRAM DESCRIPTION/OPERATIONS MANUAL - FDP NUMBER 5798-ALK This 24 page document describes the capabilities of the FDP and the programs of the DOS 2311/14/19-3330 DASD Device Independence Routines system. Written in Assembler Language for the System 360/370 (DOS), this system provides the DOS user device independence between 2311/14/19 and 3330 disk files. These routines dynamically modify (at OPEN time) any program written in any language that uses Index Sequential, Sequential, Direct Access, or PIOCS in a standard manner. This Program Description/Operations Manual provides the user with sufficient information to understand, install and successfully use the program. Manual, 24 pages /////5788-ALK

LB21-0688

-0688 <u>DOS 2311/14/19-3330 DASD DEVICE INDEPENDENCE ROUTINES</u> <u>SYSTEMS GUIDE - FDP NUMBER 5798-ALK</u> This 98 page document describes the steps necessary to modify the DOS 2311/14/19-3330 DASD Device Independence Routines FDP written in Assembler Language for the System 360/370 (DOS). This program provides the DOS user device independence between 2311/14/19 and 3330 lisk files. These routines dynamically modify (at OPEN time) any program written in any language that uses Index Sequential, Sequential, Direct Access, or PIOCS in a standard manner. This systems guide provides ths Systems Analyst with the necessary information on the design, logic and coding of the system to enable him to make modifications, diagnose program errors and perform program maintenance. Guide, 98 pages SLSS - ORDER NO. SUBSCRIPTION ONLY

GB21-0740

DOS 3330 DATA SET CONVERSION AID AVAILABLLITY NOTICE - FDP NUMBER 5798-AMN This 2 page document describes the purpose and highlights of LB21-0763 DOS 3330 Data Set Conversion Nucle FDP This FDP united in STREE

This 2 page document describes the purpose and highlights of DOS 3330 Data Set Conversion Aid FDP. This FDP, written in ALC, provides the S/360/370 DOS user with a facility to copy data sets from one DASD to a 3330. Based upon parameters submitted by the user, the program will produce DOS Assembler programs which can be compiled and executed to perform the actual conversion of each data set. The 3330 Data Set Conversion Aid provides support for users converting from 2311, 14, 19 to the 3330 DASF. This Availability Notice contains complete ordering instructions for the Field Developed Program and all its related documentation, for management and data processing personnel who are prospective users of the program and others who require information concerning it. Manual, 2 pages

Manual, 2 pages

SB21-0741

-0741 <u>DOS 3330 DATA SET CONVERSION AID PROGRAM</u> <u>DESCRIPTION/OPERATIONS MANUAL - FDP NUMBER 5798-AMN</u> This 23 page document describes the capabilities and the programs of the DOS 3330 Data Set Conversion Aid. This FDP, written in ALC, provides the S/360/370 DOS user with a facility to copy data sets from one DASD to a 3330. Based upon parameters submitted by the user, the program will

produce DOS Assembler programs which can be compiled and produce DOS Assembler programs which can be compiled and executed to perform the actual conversion of each data set. The 3330 Data Set Conversion Aid provides support for users converting from 2311, 14, 19 to the 3330 DASF. This Program Description/Operations Manual provides the user with sufficient information to understand, install and successfully use the program. Manual, 23 pages /////5798-AMN

LB21-0742

3330 DATA SET CONVERSION AID SYSTEMS GUIDE - FDP NUMBER DOS 3330 5798-AMN

5798-AMN This 13 page document describes the steps necessary to modify the DOS 3330 Data Set Conversion Aid FDP. This FDP, written in ALC, provides the S/360/370 DOS user with a facility to copy lata sets from one DASD to a 3330. Based upon parameters submitted by the user, the program will produce DOS Assembler programs which can be compiled and executed to perform the actual conversion of each data set. The 3330 Data Set Conversion Aid provides support for users converting from 2311, 14, 19 to the 3330 DASF. This systems guide provides the Systems Analyst with the necessary information on the design, logic and coding of the system to enable him to make modification, diagnose program errors and perform program maintenance. Guide, 13 pages SLSS - ORDER NO. SUBSCRIPTION ONLY

GB21-0761

-0761 <u>STREAM - A 3270 INFORMATION DISPLAY SYSTEM PROGRAMMING AID</u> <u>FOR SYSTEM/360, 370: FDP 5798-ANE, NOTICE</u> This 4 page document describes the purpose and highlights of STREAM - A3270 Information Display System Programming Aid for the System/360, 370. Written in BAL, this program, which is comprised of a macro and a support module, is designed to facilitate the use of the wide variety of advance facilities available on the 3270 IDS. This DSP will assist the programmer in the detailed structuring and analysis of data and control characters. The FDP consists of two basic parts. The first is a support module that is assembled once and catalogued by the user. The second is the programmer interface. When the user wishes to activate the STREAM system, he will issue a series of STREAM macros (BAL) of high-level language STREAM calls. This Availability Notice contains complete ordering instruction for the Field Developed Program and all its related documentation, for management and data processing personnel who are prospective users of the program and others who require information concerning it. Flyer, 4 pages /////5788-ANE

SB21-0762

-0762 <u>STREAM - A3270 INFORMATION DISPLAY SYSTEM PROGRAMMING AID</u> FOR SYSTEM/360, 370 PROGRAM DESCRIPTION/OFERATIONS MANUAL FDP MUMBER 5798-ANE This 49 page document describes the capabilities of the FDP and the programs of the STREAM - A3270 Information Display System Programming Aid. Written in OS/DOS, for the System/360, 370, this system, which is comprised of a macro and a support module, is designed to facilitate the use of the wide variety of advance facilities available on the 3270 IDS. This FDP will assist the programmer in the detailed structuring and analysis of data and control characters. The FDP consists of two basic parts. The first is a support module that is assembled once and catalogued by the user. The second is the programmer interface. When the user wishes to activate is the STREAM system, he will issue a series of STREAM macros (BAL) or high-level language STREAM calls.

This Program Description/Operations Manual provides the user with sufficient information to understand, install and successfully use the program. Manual, 49 pages ////5798-ANE

-0763 <u>STREAM - A3270 INFORMATION DISPLAY SYSTEM PROGRAMMING ALD</u> <u>FOR SYSTEM/360,370 SYSTEMS GUIDE - PDP NUMBER 5798-ANE</u> Dis 19 page document describes the steps necessary to modify the STREAM - A3270 Information Display System Programming Aid written in BAL for the System/360, 370. This program, which is comprised of macro and a support module, is designed to facilitate the use of the wide variety of advance facilities availabe on the 3270 IDS. This FDP will assist the programmer in the detailed structuring and analysis of data and control characters. The FDP consists of two basic parts. The first is a support module that is assembled once and catalogued by the user. The second is the programmer interface. When the user wishes to activate the STREAM system, he will issue a series of STREAM macros (BAL) or high-level language STREAM calls. This systems guide provides the Systems Analyst with the necessary information on the design, logic and coding of the system to enable him to make modifications, diagnose program errors and perform program maintenance. Guide, 19 pages SLSS - ORDER NO. SUBSCRIPTION ONLY

LB21

-0836 <u>BURCUGHS 2500 SERIES COBOL TO IBM ANS COBOL CONVERSION AID</u> <u>AVAILABILITY NOTICE - FDP NUMBER 5798-APH</u> This 6 page document describes the purpose and highlights of the FDP. This FDP written in ALC is a series of programs, subroutines, and procedures designed to address many of the problems encountered when converting from Burrough 2500 Series COBOL to IBM ANS COBOL. The translation system was designed to operate under either DOS or DS, and produce COBOL code to be compiled under CS, DOS, or S/3. A data conversion utility program is provided to convert Burroughs tape files to standard IBM files. It is designed to convert 7 track BCL or BCD, 9 track EBCDIC or ASCII or, via a user exit, a user-specified code. The data conversion utility offers the user great flexibility of data handling and formating during the conversion process. The FDP will operate under OS on a S/360/370 with a 44K byte or larger region, and under DOS on a S/360/370 with a minimum of 48K bytes of storage.

This Availability Notice contains complete ordering instructions for the Field Developed Program and all its related documentation, for management and data processing personnel who are prospective users of the program and others who require information concerning it. Notice, 6 pages

SB21-0837

BURROUGHS 2500 SERIES COBOL TO IBM ANS COBOL CONVERSION AID PROJRAM DESCRIPTION/OPERATIONS MANUAL - FDP NUMBER 5799-APH This 46 page document describes the capabilities of the FDP and the programs of the Burroughs 2500 series COBOL to IBM And the programs of the Burroughs 2500 series COBOL to IBM ANS COBOL Conversion Aid. This FDP written in ALC is a series of programs, subroutines, and procedures designed to address many of the problems encountered when converting from Burrough 2500 Series COBOL to IBM ANS COBOL. The translation system was designed to operate under either DOS or 05, and produce COBOL code to be compiled under 05, DOS, or S/3. A data conversion utility program is provided to convert Burroughs tape files to standard IBM files. It is designed to convert 7 track BCL or BCD, 9 track EBCDIC or ASCII or, via a user exit, a user-specified code. The data conversion utility offers the user great flexibility of data handling and formatting during the conversion process. The POP will operate under OS on a S/360/370 with a 44K byte or larger region, and under DOS on a S/360/370 with a minimum of 48K bytes of storage. This Program Description/Operations Manual provides the user with sufficient information to understand, install and successfully use the program. Manual, 46 pages /////5798-APH

LB21-0838

-0838 <u>BURROUGHS 2500 SERIES COBOL TO IBM ANS COBOL CONVERSION AID</u> <u>SYSTEMS GUIDE - FDP NUMBER 5798-APH</u> This 146 page document describes the steps necessary to modify the Burroughs 2500 Series COBOL to IBM ANS COBOL Conversion Aid written in ALC for the S/360/370. This FDP written in ALC is a series of programs, subroutines, and procedures designed to address many of the problems encountered when converting from Burrough 2500 Series COBOL to IBM ANS COBOL. The translation system was designed to operate under either DOS or OS, and produce COBOL code to be compiled under OS, DOS, or S/3. A data conversion utility program is provided to convert Burroughs tape files to standard IBM files. It is designed to convert 7 track BCL or BCD, 9 track EBCDIC or ASCII or, via a user exit, a user-specified code. The data conversion utility offers the user great flexibility of data handling and formating during the conversion process. The FDP will operate under OS on a S/360/370 with a 44K byte or larger region, and under DOS on a S/360/370 with a duide provides the Systems Analyst with the necessary information on the design, logic and coding of the system to enable him to make modification, diagnose program errors and perform program maintenance. Juide. 146 pages

Suide, 146 pages SLSS - ORDER NO. SUBSCRIPTION ONLY

GB21-0839

-0839 <u>NCR CENTURY COBOL TO IBM ANS COBOL: CONVERSION AID FOR</u> <u>SYSTEM/360/370, FDP 5798-APG NOTICE</u> This 4 page document describes the purpose and highlights of IBM ANS COBOL CONVERSION Aid for NCR Century COBOL for System/360/370. This Field Developed Program is a series of programs, subrottines, and procedures designed to address many of the problems encountered when converting from NCR Century Series COBOL to IBM ANS COBOL. The translation system was designed to operate under either DOS or OS, and produce COBOL code to be compiled under OS, DOS, or System/3. A data conversion utility program is provided to conv

A data conversion utility program is provided to copy tape files, translate data and expand files when packed numeric data had been specified. It will handle variable, or fixed records and will produce variable, fixed or spanned records.

records. The FDP will operate under OS on a System/360/370 in a 50K region, and under DOS on a System/360/370 with a partition of 44K bytes of storage. This Availability Notice contains complete ordering instructions for the Field Developed Program and all its related documentation, for management and data processing personnel who are prospective users of the program and

others who require information concerning it. Flyer, 4 pages /////5798-APG

SB21-0840

-0840 IBM ANS COBOL CONVERSION AID FOR NCR CENTURY COBOL FOR SYSTEM/360/370 PROGRAM DESCRIPTION/OPERATIONS MANUAL - FDP NUMBER 5798-APG This 63 page document describes the capabilities of the FDP and the programs of the IBM ANS COBOL conversion Aid for NCR Century COBOL for System/360/370. This Field Developed Program is a series of programs, subroutines, and procedures designed to address many of the problems encountered when converting from NCR Century Series COBOL to IBM ANS COBOL. The translation system was designed to operate under either DOS or OS, and produce COBOL code to be compiled under OS, DOS, or System/3. A data conversion utility program is provided to copy tape files, translate data and expand files when packed numeric data had been specified. It will handle variable, or fixed records and will produce variable, fixed or spanned records.

records.

The FDP will operate under OS on a System/360/370 in a 50K region, and under DOS on a System/360/370 with a partition of 44K bytes of storage. This Program Description/Operations Manual provides the user with sufficient information to understand, install and Manual, 63 pages /////5798-APG

LB21-0841

10841 IBM ANS COBOL CONVERSION AID FOR NCR CENTURY COBOL FOR SYSTEM/360/370 SYSTEMS GUIDE - FDP NUMBER 5798-APG This 270 page document describes the steps necessary to modify the IBM ANS COBOL Conversion Aid for NCR Century COBOL for System/360/370. This Field Developed Program is a CUBUL TOT System/360/370. This Field Developed Program is a series of programs, subroutines, and procedures designed to address many of the problems encountered when converting from NCR Century Series COBOL to IBM ANS COBOL. The translation system was designed to operate under either DOS or OS, and produce COBOL code to be compiled under OS, DOS, or System/3.

A data conversion utility program is provided to copy tape files, translate data and expand files when packed numeric data had been specified. It will handle variable, or fixed records and will produce variable, fixed or spanned records

records. The FDP will operate under OS on a System/360/370 in a 50K region, and under DOS on a System/360/370 with a partition of 44K bytes of storage. This systems guide provides the Systems Analyst with the necessary information on the design, logic and coding of the system to enable him to make modifications, diagnose program errors and perform program maintenance. Guide, 270 pages SLSS - ORDER NO. SUBSCRIPTION ONLY

GB21-0857

-0857 <u>OS/DITTO AVAILABILITY NOTICE - FDP NUMBER 5798-ARD</u> This 4 page document describes the purpose and highlights of OS/DITTO. Written in Assembler, this program is a generalized utility program that provides most of the normal card, tape, and disk utility functions, thus eliminating the necessity of using several different OS utility programs. The functions provided are the equivalent of the functions provided by the DOS/DITTO FDP (5798-ARN). DOS/DITTO, written in ALC, is a general purpose utility program containing thirty-seven utility functions for Unit Record, Tape and Disk Input/Output units. Functional utilities are: Tape and Disk Record Scan, Disk and Tape Record Alteration, Disk ID Volume Number Charge, Deblocking and Tape Records when printing, and User Tape Error Chrrection. DOS/DITTO is an enhanced version of the Fype III program DITTO-360D.00.1.018. It requires a S/360, 370 with a minimum partition size of 16K and supports 3330 devices. This FDP was approved and announced in October 1972. 1972.

1972. This Availability Notice contains complete ordering instructions for the Field Developed Program and all its related documentation, for management and data processing personnel who are prospective users of the program and others who require information concerning it. Notice, 4 pages /////5788-ARD

SB21-0858

05/DITTO PROGRAM DESCRIPTION/OPERATIONS MANUAL - FDP NUMBER 5798-ARD This 33 page document describes the capabilities of the FDP

This 33 page document describes the capabilities of the FDP and the programs of the OS/DITTO. Written in Assembler, this program is a generalized utility program that provides most of the normal card, tape, and disk utility functions, thus eliminating the necessity of using several different OS utility programs. The functions provided are the equivalent of the functions provided by the DOS/DITTO FDP (5798-ARN). DOS/DITTO, written in ALC, is a general purpose utility program containing thirty-seven utility functions for Unit Record, Tape and Disk Input/Output units. Functional utilities are: Tape and Disk Record Scan, Disk and Tape Record Alteration, Disk ID Volume Number Charge, Deblocking and Tape Records when printing, and User Tape Error Correction. DOS/DITTO is an enhanced version of the Fype

III program DITTO-360D.00.1.018. It requires a S/360, 370 with a minimum partition size of 16K and supports 3330 devices. This FDP was approved and announced in October 1972.

1972. This Program Description/Operations Manual provides the user with sufficient information to understand, install and successfully use the program. Manual, 33 pages /////5798-ARD

LB21-0859

-0859 <u>OSJOITTO SYSTEMS GUIDE - FDP NUMBER 5798-ARD</u> This 13 page document describes the steps necessary to modify the OS/DITTO. Written in Assemblar, this program is a generalized utility program that provides most of the normal card, tage, and disk utility functions, thus eliminating the necessity of using several different OS utility programs. The functions provided are the equivalent of the functions provided by the DOS/DITTO FDP (5798-ARN). DOS/DITTO, written in ALC, is a general purpose utility program containing thirty-seven utility functions for Unit Record, Tage and Disk Input/Output units. Functional utilities are: Tage and Disk Record Scan, Disk and Tage Record Alteration, Disk ID Volume Number Charge, Deblocking and Tage Records when printing, and User Tage Error Correction. DOS/DITTO is an enhanced version of the Type III program DITTO-360D.00.1.018. It requires a S/360, 370 with a minimum partition size of 16K and supports 3330 devices. This FDP was approved and annonced in October 1972. This suptemes guide provides the Sustems analyst with the

devices. This FDF was approved and control and approved and control of the 1972. This systems guide provides the Systems Analyst with the necessary information on the design, logic and coding of the system to enable him to make modifications, diagnose program errors and perform program maintenance. Manual, 13 pages SLSS - ORDER NO. SUBSCRIPTION ONLY

GB21-0875

-0875 <u>DOS/DITTO FOR SYSTEM/360, 370</u> <u>AVAILABILITY NOTICE - FDP</u> <u>NUMBER 5798-ARN</u> This 2 page document describes the purpose and highlights of DOS/DITTO for the System/360, 370. Written in ALC, this program is a general purpose utility program containing thirty-seven (37) utility functions for Jnit Record, Tape and Disk Input/Output units. Functional utilities are: Tape and Disk Record Scan, Disk and Tape Record Alteration, Disk IN Volume Number Charge Deblocking and Lapp Records when and Disk Record Scan, Disk and Tape Record Alteration, Disk ID Volume Number Charge, Deblocking and Fape Records when printing, and User Tape Error Correction. DOS/DITTO is an enhanced version of the Type III program DITTO-360D.00.1.018. DOS/DITTO requires a System/360, 370 with a minimum partition size of 16K. This Availability Notice contains complete ordering instructions for the Field Developed Program and all its related documentation, for management and data processing personnel who are prospective users of the program and others who require information concerning it. Notice, 2 pages

Notice, 2 pages

SB21-0876

DOS/DITTO FOR SYSTEM/360, 370 PROGRAM DESCRIPTION/OPERATIONS MANUAL - PDP NUMBER 5798-ARN This 28 page document describes the capabilities of the FDP

This 28 page document describes the capabilities of the FDP and the programs of DOS/DITTO. Written in ALC for the System/360, 370, this program is a general utility program containing thirty-seven (37) utility functions for Unit Record, Tape and Disk Input/Output units. Functional utilities are: Tape and Disk Record Scan, Disk and Tape Record Alteration, Disk ID Volume Number Charge, Deblocking and Tape Records when printing, and User Fape Error Correction. DOS/DITTO is an enhanced version of the Type III program DITTO-360D.00.1.018. DOS/DITTO requires a System/360, 370 with a minimum partition size of 16K. This Program Description/Operations Manual provides the user with sufficient information to understand, install and successfully use the program. Manual, 28 pages

Manual, 28 pages /////5798-ARN

LB21-0877

DOS/DITTO FOR SYSTEM/360, 370 SYSTEMS GUIDE - FDP NUMBER 5798-ARN This 13 page document describes the capabilities of the FDP

This 13 page document describes the capabilities of the FDP and the programs of the DOS/DITTO. Written in ALC for the System/360, 370, this system is a general purpose utility program containing thirty-seven (37) utility functions for Unit Record, Tape and Disk Input/Output units. Functional utilities are: Tape and Disk Record Scan, Disk and Tape Record Alteration, Disk ID Volume Number Charge, Deblocking and Tape Records when printing, and User Tape Error Correction. DOS/DITTO-360D.00.1.018. DOS/DITTO requires a System/360, 370 with a minimum partition size of 16K. This systems guide provides the Systems Analyst with the necessary information on the design, logic and coding of the system to enable him to make modifications, diagnose program errors and perform program maintenance. 3uide, 13 pages SLSS - ORDER NO. SUBSCRIPTION ONLY

LB21

GB21-0890 DOS FILE GENERATION UTILITY AVAILABILITY NOTICE - FDP NUMBER 5798-ARX The availability notice is a marketing oriented inc availability notice is a marketing oriented document that describes the purpose and capabilities of the program, advantages of design, and problems solved by the program referenced in the title. Notice, 4 pages /////5798-ARX

SB21-0891

-0891 <u>DOS FILE GENERATION UTILITY PDOM - FDP NUMBER 5798-ARX</u> This manual describes the capabilities of the system and the programs. Discussion of design assumptions and potential modification areas are included. Record and file layouts are described and primary processing procedures specified. This manual is both a system description and an installation and operations reference document. Manual, 46 pages

LB21-0892

DOS FILE GENERATION UTILITY SYSTEMS GUIDE - FDP NUMBER 5798-ARX This 14 page document describes the steps necessary to

This 14 page document describes the steps necessary to modify the DOS File Generation Otility Systems Guide. Testing, a basic function of program development, can make up 20-50% of total project costs. Proper test data and procedures are key to successful systems integration, conversion, and installation. This FDP, written in ALC, reduces the time required to design, code and de-bug test programs since the user need only specify the content of each logical record, format of records to be written, nature of output files (block, size, etc.), and any optional functions. The Generator builds the test files. This systems guide provides the Systems Analyst with the necessary information to the design, logic and coding of the system to enable him to make modifications, diagnose program errors and perform program maintenance. STCDE(25.0)

Guide, 13 pages SLSS - ORDER NO. SUBSCRIPTION ONLY

GB21-0914

TBM ANS COBOL FROM <u>GE-415</u> COBOL CONVERSION AID <u>PDP 5798-ASY</u>, NOTICE This 2 page document lescribes the purpose and highlights of the IBM ANS COBOL from GE-415 COBOL Conversion Aid FDP. the IBM ANS COBOL from GE-415 COBOL conversion Aid FDP. This FDP, written in ALC, is a series of programs and procedures designed to assist in the conversion of GE-415 COBOL programs to IBM ANS COBOL as well as translation of GE-415 tape files to EBCDIC. The system operates under DDS, but has capability of producing ouptut for either DOS or OS environments. The conversion programs will operate under DDS on any System 360/370, Model 22 or larger with a partition size of 14K. The use of the tape file conversion program will require two tape drives, one of which may be 7-track drive. This Availability Notice contains complete ordering

This Availability Notice contains complete ordering information for the Field Developed Program and all its related documentation, for management and data processing personnel who are prospective users of the program and others who require information concerning it. Availability Notice, 2 pages /////5798-ASY

SB21-0915

IBM ANS COBOL FROM GE-415 COBOL CONVERSION AID FDP 5798-ASY

In ALS CONSE FROM OF 412 CONSENSION AND FOP 5798-ASY DESCRIPTION/OPERATIONS This 29 page document describes the capabilities of the FDP and the programs of the IBM ANS COBOL from GE-415 COBOL Conversion Ald. This FDP, written in ALC, is a series of programs and procedures designed to assist in the conversion of GE-415 COBOL programs to IBM ANS COBOL as well as translation of GE-415 tape files to EBCDIC. The system operates under DOS, but has capability of producing ouptut for either DOS or 0S environments. The conversion programs will operate under DOS on any System 360/370, Kodel 22 or larger with a partition size of 14K. The use of the tape file conversion program will require two tape drives, one of which may be 7-track drive. This Program Description/Operations Manual provides the user with sufficient information to understand, install and successfully use the program.

successfully use the program. Manual, 29 pages /////5798-ASY

LB21-0916

-0916 IBM ANS COBOL FROM GE-415 COBOL CONVERSION AID FPD 5798-ASY SYSTEMS GUIDE This 17 page document describes the steps necessary to modify the IBM ANS COBOL from GE-415 COBOL Conversion Aid FDP. This FDP, written in ALC, is a series of programs and procedures designed to assist in the conversion of GE-415 COBOL programs to IBM ANS COBOL as well as translation of GE-415 tape files to EBCDIC. The system operates under DDS, but has capability of producing ouptut for either DDS or DS environments. The conversion programs will operate under DDS on any System 360/370, Model 22 or larger with a partition size of 14K. The use of the tape file conversion program will require two tape drives, one of which may be 7-

track drive. This systems guide provides the Systems Analyst with the necessary information on the design, logic and coding of the system to enable him to make modifications, diagnose program Manual, 17 pages SLSS - ORDER NO. SUBSCRIPTION ONLY

GB21-0999

-0999 DOS SOURCE STATEMENT LIBRARY MAINTENANCE FOR ANS COBOL ON <u>SYSTEM/370</u> AVAILABILITY NOTICE - FDP NUMBER 5798-AWD This 2 page document describes the purpose and highlights of DOS Source Statement Library Maintenance for ANS COBOL on System/370. This program is written in Assembler. DOS ANS COBOL users have been reluctant in the past to use the extended source program library facility. In order to update the library, the programmer must prepare a new set of convert the COBOL statement numbers (the first six positions) to MAINT statement numbers (the last four positions). This program allows updating the library with the same control cards used in compiling the program. The time required to make new control cards and correct errors can be eliminated. The convenience of maintaining complete COBOL program

The convenience of maintaining complete COBOL program The convenience of maintaining complete COBOL program libraries on disk may be realized. Programs may be compiled directly from the source statement library with changes submitted on cards. When a program has been fully tested, the change cards may be used to update the library, providing a final version for later use. This Availability Notice contains complete ordering instructions for the Field Developed Program and all its

related documentation, for management and data for the processing personnel who are prospective users of the program and others who require information concerning it. Flyer, 2 pages /////5798-AWD

SB21-1000

DOS SOURCE STATEMENT LIBRARY MAINTENANCE FOR ANS COBOL ON SYSTEM/370 PROGRAM DESCRIPTION/OPERATIONS MANUAL - FDP

DOS SOURCE STATEMENT LIBRARY MAINTENANCE FOR ANS COBOL ON SYSTEM/370 PROGRAM DESCRIPTION/OPERATIONS MANUAL - FDP NUMBER 5798-AND This 26 page document describes the capabilities of the FDP and the programs of the DOS Source Statement Library Maintenance for ANS COBOL on System/370. This program is written in Assembler. DOS ANS COBOL users have been reluctant in the past to use the extended source program library facility. In order to update the library, the programmer must prepare a new set of control cards for the DOS MAINT program. He must also convert the COBOL statement numbers (the first six positions) to MAINT statement numbers (the last four positions). This program allows updating the library with the same control cards used in compiling the program. The time required to make new control cards and correct errors can be eliminated. The convenience of maintaining complete COBOL program libraries on disk may be realized. Programs may be compiled directly from the source statement library with changes submitted on cards. When a program has been fully tested, the change cards may be used to update the library, providing a final version for later use. This Program Description/Operations Manual provides the user with sufficient information to understand, install and successfully use the program. Manual, 26 pages /////5798-AWD

LB21-1001

-1001 <u>DOS SOURCE STATEMENT LIBRARY MAINTENANCE FOR ANS COBOL ON <u>SYSTEM/370 SYSTEMS GUIDE - FOP NUMBER 5798-AND</u> This 11 page document describes the steps necessary to modify the DOS Source Statement Library Maintenance for ANS COBOL on System/370. This program is written in Assembler. DOS ANS COBOL users have been reluctant in the past to use the extended source program library facility. In order to update the library, the programmer must prepare a new set of control cards for the DOS MAINT program. He must also convert the COBOL statement numbers (the first six positions) to MAINT statement numbers (the last four positions). This program allows updating the library with the same control cards used in compliing the program. The time required to make new control cards and correct errors can be eliminated. The convenience of maintaining complete COBOL program libraries on disk may be realized. Programs may be compiled directly from the source statement library with changes submitted on cards. When a program has been fully tested, the change cards may be used to update the library, providing a final version for later use. This systems guide provides the Systems Analyst with the necessary information on the design, logic and coding of the system to enable him to make modifications, diagnose program subs to enable him to make modifications, diagnose program subs to enable him to make modifications, diagnose program subs contex on Subscription ONLY</u>

Suide, 11 pages SLSS - ORDER NO. SUBSCRIPTION ONLY SLSS

GB21-1002

DOS/VS DASD <u>DEVICE INDEPENDENCE OPEN (DI OPEN)</u> <u>AVALLABILITY NOTICE - FDP # 5798-AWH</u> This 2 page document describes the purpose and highlights of DOS/VS DASD Device Independence Open (DI OPEN) for S/370, written in ALC. This FDP provides DOS-VS users a measure of DASD Device

Independence. User programs are modified at execution time (2311, 2314, 2319, 3330 or 3340), thereby eliminiating the need to change a program to match the device actually on-line. This program is a minor enhancement of DOS 2311/14/19-3330 DASD Device Independence Routines (5798-ALK).

The Availability Notice contains complete ordering instructions for the Field Developed Program and all its related documentation, for management and data processing personnel who are prospective users of the program and others who require information concerning it. Notice, 2 pages /////5798-AWH

5B21-1003

-1003 DOS/VE DASD DEVICE INDEPENDENCE OPEN (DI OPEN) PROGRAM DESCRIPTION/OPERATIONS MANUAL - FDP NUMBER 5798-AWH This 31 page document describes the capabilities of the FDP and the programs of the DOS/VS DASD Device Independence Open (DI OPEN), written in ALC for the System/370. This FDP provides DOS-VS users a measure of DASD Device Independence. User programs are modified at execution time to match the direct access device to which they are assigned (2311, 2314, 2319, 3330, or 3340), thereby eliminating the need to change a program to match the device actually on-line. This program is a minor enhancement of DOS 2311/14/19-3330 DASD Device Independence Routines (5798-ALK). This Program Description/Operations Manual provides the user with sufficient information to understand, install and successfully use the program. Manual, 31 pages /////5798-AWH

-1004 DSJVS DASD DEVICE INDEPENDENCE OPEN (DI OPEN) SYSTEMS GUIDE FDP NUMBER 5798-AWH This 111 page document describes the steps necessary to modify the DOS/VS DASD Device Independence Open (DI OPEN) FDP written in ALC for the System/370. This FDP provides DOS-VS users a measure of DASD Device Independence. User programs are modified at execution time to match the direct access device to which they are assigned (2311, 2314, 2319, 3330, or 3340), thereby eliminating the need to change a program to match the device actually on-line. This program is a minor enhancement of DOS 2311/14/19-3330 DASD Device Independence Routines (5798-ALK). This systems guide provides the Systems Analyst with the necessary information on the design, logic and coding of the system to enable aim to make modifications, diagnose program errors and perform program maintenance. Guide, 111 pages SLSS - ORDER NO. SUBSCRIPTION ONLY LB21-1004

GB21-1008

DOS/VS ASSEMBLER TESTING AID - FDP NUMBER 5798-AWJ NOTICE This 4 page document describes the purpose and highlights of DOS/VS Assembler Testing Aid. This program is written in Assembler.

Assembler. This program can merge coding into the user's assembler source deck. When an UPSI card is placed in JCL at execution time, the labels in the name fields of executed instructions print on SYSLST. When testing is complete, the program may be used to remove the added code. (Without UPSI card, code is transparent to user.) This Availability Notice contains complete ordering instructions for the Field Developed Program and all its related documentation, for management and data processing personnel who are prospective users of the program and others who require information concerning it. Notice, 4 pages /////5798-AwJ

SB21-1009

-1009 DSS/VS ASSEMBLER TESTING AID - FDP NUMBER 5798-AWJ DESCRIPTION/OPERATIONS This 46 page document describes the capabilities of the FDP and the programs of the DOS/VS Assembler Testing Aid. This program is written in Assembler. This program can merge coding into the user's assembler source deck. When an UPSI card is placed in JCL at execution time, the labels in the name fields of executed instructions print on SYSLST. When testing is complete, the program may be used to remove the added code. (Without UPSI card, code is transparent to user.) This Program Description/Operations Manual provides the user with sufficient information to understand, install and successfully use the program. Manual, 46 pages /////5798-AWJ

LB21-1010

DOS/VS ASSEMBLER TESTING AID - FDP NUMBER 5798-AWJ SYSTEMS GUIDE This document describes the steps necessary to modify the DOS/VS Assembler Testing Aid. This program is written in becaute

Assembler.

Assembler. This program can merge coding into the user's assembler source deck. When an UPSI card is placed in JCL at execution time, the labels in the name fields of executed instructions print on SYSLST. When testing is complete, the program may be used to remove the added code. (Without UPSI

LB21

card, code is transparent to user.) This systems guide provides the Systems Analyst with the necessary information on the design, logic and coding of the system to enable him to make modifications, diagnose program errors and perform program maintenance. Manual, 25 pages SLSS - ORDER NO. SUBSCRIPTION ONLY

3B21-1035

-1035 <u>CICS 3270 SIMULATOR (5798-AXC), CICS DYNAMIC MAP (5798-AXR),</u> <u>AND CICS PERFORMANCE ANALYZER (5798-AZN): 3 PDP'S NOTICE</u> This 5 page document describes the purpose and highlights of the CICS Dynamic Map. This FDP is written in Assembler. Operating as a task in a variety of modes within a CICS/STANDARD partition, this program can selectively display a myriad of system tuning statistics. These include parameters describing the partition composition, fragmentation and its effects, storage utilization for task and system, dynamic task activity, and the effects of program resilence on storage and system performance. Other features optionally available are time-initiation, logging, core dumping, and an output writer facility. This Availability Notice contains complete ordering information for the Field Developed Program and all its related documentation, for management and data processing personnel who are prospective users of the program and others who require information concerning it. Availability Notice, 5 pages /////ST08-AYN Availability Notice, 5 pages /////5798-AXC,5798-AXR,5798-AZN

SB21-1036

-1036 CICS/3270 SIMULATOR - FDP 5798-AXC DESCRIPTION/OPERATIONS This 97 page document describes the capabilities of the FDP and the programs of the CICS/3270 Simulator. This FDP is written in Assembler. Provides a simulated terminal facility for 3270 terminals in CICS. The input stream can be mapped using CICS basic mapping support and the output can be printed exactly as it would appear on the 3270 screen. A documentation transaction is included which when used with the output print program will document any 3270 "map" showing the screen layout and all fields which can potentially receive data. This Program Description/Operations Manual provides the user with sufficient information to understand, install and successfully use the program. Manual, 97 pages

Manual, 97 pages /////5798-AXC

SB21-1075

CICS DYNAMIC MAP - FDP 5798-AXR DESCRIPTION/OPERATIONS This 45 page document describes the capabilities of the FDP

This 45 page document describes the capabilities of the FDP and the programs of the CICS Dynamic MAP. This FDP is written in Assembler. Operating as a task in a variety of modes within a CICS/STANDARD partition, this program can selectively display a myriad of system tuning statistics. These include parameters describing the partition composition, fragmentation and its effects, storage utilization for task and system, dynamic task activity, and the effects of program residence on storage and system performance. Other features optionally available are time-initiation, logging, core dumping, and an output writer facility. This Program Description/Operations Manual provides the user with sufficient information to understand, install and successfully use the program. Manaul, 45 pages /////5798-AXR

GB21-1092

INFLOW-LEVEL CODING & CONTINUITY CHECKING SUBPROGRAM: FOP 5798-AYN NOTICE This 2 page document describes the purpose and highlights of the Low Level Coding and Continuity Checking FDP, written in COBOL.

written in COBOL. With the present emphasis on COPICS and Materials Requirements Planning, users who desire or require the flexible design capabilities of the Information Management System (IMS) have been faced with a problem: how to accomplish Low Coding and Continuity Checking of Bills of Materials, and still maintain the data base design flexibility of IMS? The IMS Low Level Coding and Continuity Checking Subprogram provides an answer to this question: 0 Provides for the addition of Bills of Material to an IMS Data Base. 0 Creates and maintains low level codes.

Two Data base. Creates and maintains low level codes. Provides standard error-checking of previous packages 0 o

- (BOMP-CFMS). Includes a transaction and error listing of product structure additions. May be used as the basis for an expanded Bills of Material maintenance program. 0
- o Single level explosion program as part of the sample

o Single level explosion program as part of the sample program. This Availability Notice contains complete ordering information for the Field Developed Program and all its related documentation, for management and data processing personnel who are prospective users of the program and others who require information concerning it. Flyer, 2 pages

/////5798-AYN

GB21-1104

-1104 <u>COBIMS - FDP 5798-AYK - AVAILABILITY NOTICE</u> This 8 page document lescribes the purpose and highlights of COBIMS. This FDP is written in COBOL. PLIMS/COBOL, macro language extension of COBOL, is a programming aid designed to reduce programming and testing time in producing IMS batch and/or TP application programs. PLIMS/COBOL statements are expanded by a precompile step into a complete COBOL Source Program ready for compilation. Those PLIMS/COBOL Statements which involve data base activity are expanded into COBOL source code which is customized to the user's data structure as defined by the IMS PSB and by Segment Definitions. COBOL Statements can be intermixed with PLIMS/COBOL statements, thus combining the ease and simplicity of PLIMS with the power of COBOL. This Availability Notice contains complete ordering information for the Field Developed Program and all its related documentation, for management and data processing personnel who are prospective users of the program and others who requirs information concerning it. Availability Notice, 8 pages /////5798-AYK

SB21-1105

COBIMS - FDP 5798-AYK - DESCRIPTION/OPERATIONS This 75 page document describes the capabilities of the FDP and the programs of COBIMS. This FDP is written in COBOL.

In COBOL. PLANSING OF CODING. This FDP is written in COBOL. PLIMS/COBOL, macro language extension of COBOL, is a programming aid designed to reduce programming and testing time in producing IMS batch and/or TP application programs. PLIMS/COBOL statements are expanded by a precompile step into a complete COBOL Source Program ready for compilation. Those PLIMS/COBOL Statements which involve data base activity are expanded into COBOL source code which is customized to the user's data structure as defined by the IMS PSB and by Segment Definitions. COBOL Statements can be intermixed with PLIMS/COBOL statements, thus combining the ease and simplicity of PLIMS with the power of COBOL. This Program Description (Decentions of the testing testing the testing testing the testing testing

This Program Description/Operations Manual provides the user with sufficient information to understand, install and successfully use the program. Manual, 75 pages ////5798-AYK

LB21-1106

-1106 <u>COBIMS</u> - <u>FDP</u> 5798-AYK - <u>SYSTEMS</u> <u>GUIDE</u> This 45 page document describes the steps necessary to modify the COBIMS FDP written in COBOL. PLIMS/COBOL, macro language extension of COBOL, is a programming aid designed to reduce programming and testing time in producing IMS batch and/or TP application programs. PLIMS/COBOL statements are expanded by a precompile step into a complete COBOL Source Program ready for compilation. Those PLIMS/COBOL Statements which involve data base activity are expanded into COBOL source code which is customized to the user's data structure as defined by the IMS PSB and by Segment Definitions. COBOL Statements can be intermixed with PLIMS/COBOL statements, thus combining the ease and simplicity of PLIMS with the power of COBOL. This systems guide provides the Systems Analyst with the

This systems guide provides the Systems Analyst with the necessary information on the design, logic and coding of the system to enable him to make modifications, diagnose program errors and perform program maintenance. Systems Guide, 45 pages SLSS - ORDER NO. SUBSCRIPTION ONLY

GB21-1122

-1122 <u>TSO COMMAND PROCESSOR - FDP 5798-AYF NOTICE</u> This 4 page document lescribes the purpose and highlights of the TSO Command Processor FDP, written in Assembler. Provides the print command for a TSO terminal user to list a data set on a 3284 or 3286 printer. This Availability Notice contains complete ordering instructions for the Field Developed Program and all its related documentation, for management and data processing personnel who are prospective users of the program and others who require information concerning it. Notice, 4 pages /////5798-AYF

SB21-1123

-1123 <u>TSO COMMAND PROCESSOR - FDP 5798-AYF DESCRIPTION/OPERATIONS</u> This 53 page document describes the capabilities of the FDP and the programs of the TSO Command Processor FDP, written in Assembler. Provides the print command for a TSO terminal user to list a data set on a 3284 or 3286 printer. This Program Description/Operations Manual provides the user with sufficient information to understand, install and successfully use the program. Manual, 53 pages /////5788-AYF

SB21

LB21

LB21-1124 -1124 <u>TSO COMMAND PROCESSOR - FDP 5798-AYF SYSTEMS GUIDE</u> This 51 page document describes the steps necessary to modify the TSO Command Processor FDP, written in Assembler. Provides the print command for a TSO terminal user to list a data set on a 3284 or 3286 printer. This systems guide provides the Systems Analyst with the necessary information on the design, logic and coding of the system to enable him to make modifications, diagnose program errors and nerform program maintenance Guide, 51 pages SLSS - ORDER NO. SUBSCRIPTION ONLY

- GB21-1134

-1134 <u>AUTOXATIC LINE SPEED SELECTION FOR IBM 3704/3705</u> <u>FDP 5798-AYR, NOTICE</u> This 4 page document describes the purpose and highlights of Automatic Line Speed Selection for IBM 3704/3705. Written in Assembler OS this Automatic Line Speed selection on 3704/3705 FDP allows the 3704/3705 equipped with a Communication Scanner Type 1 or 2 running in Emulation Mode (3608-Tx-033) to detect line speed and device type of various dial up terminals. A maximum of four different line speeds (110,134,5,150 and 300 baud) and three different start-stop line codes (9/7,10/8,11/8) can be accommodated. This Availability Notice contains complete ordering information for the Field Developed Program and all its related documentation, for management and data processing information for the Field Developed Program and all its related documentation, for management and data processing personnel who are prospective users of the program and others who require information concerning it. Availability Notice, 4 pages ////5798-AYR

SB21-1135

-1135 <u>AUTOMATIC LINE SPEED SELECTION FOR 3704/3705</u> <u>FDP 5798-AYR DESCRIPTION/OPERATIONS</u> This 14 page document describes the capabilities of the FDP and the programs of the Automatic Line Speed selection on 3704/3705 which allows the 3704/3705 equipped with a communication Scanner Type 1 or 2 running in Emulation Mode (360H-TX-033) to detect line speed and device type of various dial up terminals. A maximum of four different line speeds (110,134,5,150 and 300 baud) and three different start-stop line codes (9/7,10/8, 11/8) can be accommodated. This Program Description/Operations Manual provides the user with sufficient information to understand, install and successfully use the program. Manual, 14 pages /////5798-AYR

LB21-1136

-1136 <u>AUTOMATIC LINE SPEED SELECTION FOR IBM 3704/3705</u> <u>FDF 5738-AYR SYSTEMS GUIDE</u> This 16 page document describes the steps necessary to modify the Automatic Line Speed selection on 3704/3705 FDP. Written in Assembler OS this FDP allows the 3704/3705 equipped with a Communication Scanner Type 1 or 2 running in Emulation Mode (360H-TX-033) to detect line speed and device type of various dial up terminals. A maximum of four different line speeds (110,134.5,150 and 300 baud) and three different start-stop line codes (9/7,10/8,11/8) can be accommodated. accommodated.

This systems guide provides the Systems Analyst with the necessary information on the design, logic and coding of the system to enable him to make mofidications, diagnose program Manual, 16 pages SLSS - ORDER NO. SUBSCRIPTION ONLY

SB21-1181

CICS PERFORMANCE ANALYZER - FDP 5798-AZN

CICS PERFORMANCE ANALYZER - FDP 5798-AZN DESCRIPTION/OPERATIONS This 62 page document describes the capabilities of the FDP and the programs of the CICS Performance Analyzer. The FDP is written in Assembler. The program gathers statistics about user transactions run under control of CICS. The type of information gathered is CPU execution time, total transaction time, largest amount of core used, the total entries to a file control access method, and so on. The information is very useful for performance evaluation and system tuning. This Program Description/Operations Manual provides the user with sufficient information to understand, install and

user with sufficient information to understand, install and successfully use the program. Manual, 62 pages /////5798-AZN

GB21-1195

-1195 <u>UTILITY DATA REDUCTION SUBROUTINES FOR \$/360-370</u> <u>FOP 5798-AZW, NOTICE</u> This 2 page document describes the purpose and highlights of the Utility Data Reduction Subroutines FOP written in DOS or OS for \$/360-370. These are general purpose utilities designed to reduce the size of records stored in auxiliary storage devices. One subroutine condenses the record by deleting from it unnecessary or null characters, and a second subroutine reconstructs the original record. The deleted characters may vary from three or four in a field to thousands of types per record. This Availability Notice contains complete ordering information for the Field Developed Program and all its related documentation, for management and data processing

156

LB21

personnel who are prospective users of the program and others who require information concerning it. Availability Notice, 2 pages /////5798-AZW

SB21-1196

-1196 <u>UTILITY DATA REDUCTION SUBROUTINES FOR \$/360-370</u> <u>FDP 5798-AZW DESCRIPTIONS/OPERATIONS</u> This 12 page document describes the capabilities of the FDP and the programs of the Utility Data Reduction Subroutines. These are general purpose utilities designed to reduce the size of records stored in auxiliary storage devices. One subroutine condenses the record by deleting from it unnecessary or null characters, and a second subroutine reconstructs the original record. The deleted characters may vary from three or four in a field to thousands of types per record. per record. per record. This Program Description/Operations Manual provides the user with sufficient information to understand, install and successfully use the program. Manual, 12 pages /////5798-AZW

LB21-1197

-1197 <u>UTILITY DATA REDUCTION SUBROUTINES FOR \$/360-370</u> <u>TDP 5798-AZW, SYSTEMS GUIDE</u> This 7 page document describes the steps necessary to modify the Utility Data Reduction Subroutines FDP written in DOS or OS for \$/360-370. These are general purpose utilities designed to reduce the size of records stored in auxiliary storage devices. One subroutine condenses the record by deleting from it unnecessary or null characters, and a second subroutine reconstructs the original record. The deleted characters may vary from three or four in a field to thousands of types per record. This systems guide provides the Systems Analyst with the necessary information on the design, logic and coding of the system to enable him to make modifications, diagnose program errors and perform program maintenance. Systems Guide, 7 pages SLSS - ORDER NO. SUBSCRIPTION ONLY</u>

GB21-1210

ON-LINE PREPARATION OF VIDEO/370 FORMATS FDP 5798-BAC, NOTICE This 4 page documentation describes and highlights the <u>PDP 5798-BAC, NOTICE</u> This 4 page documentation describes and highlights the purpose of the On-Line Preparation of VIDEO/370 Formats FDF. Written in RPG II, this FDF consists of three formats for VIDEO/370 and a set of Assembler language macros that expand into VIDEO/370 format definition statements. The FDF eliminates the use of coding sheets for preparation of formats by allowing creation of formats from a picture of a proposed screen layout. The FDF provides a fill-in-the-blanks approach so that no keywords have to be coded. Three basic screen formats are used during the definition of a new document. The first describes the document name and exit routines. The second is used for entering information about the fields. The third type is used to describe how the fields should be extracted. The input that is keyed on the 3270 is, in most cases, a single character as opposed to a keyword if a coding sheet is used. This Availability Notice contains complete ordering information for the Field Developed Program and all its related documentation, for management and data processing personnel who are prospective users of the program and others who require information concerning it. Availability Notice, 4 pages /////5788-BAC /////5798-BAC

SB21-1211

-1211 <u>ON-LINE PREPARATION OF VIDEO/370 FORMATS</u> <u>FOP 5798-BAC, DESCRIPTION/OPERATIONS</u> This 46 page document describes the capabilities of the FDP and the programs of On-Line Preparation of VIDEO/370 Formats FOP. Written in RPG II, this FDP consists of three formats for VIDEO/370 and a set of Assembler language macros that expand into VIDEO/370 format definition statements. The FDP eliminates the use of coding sheets for preparation of formats by allowing creation of formats from a picture of a proposed screen layout. The FDP provides a fill-in-the-blanks approach so that no keywords have to be coded. Three basic screen formats are used during the definition of a new document. The first describes the document name and exit routines. The second is used for entering information about the fields. The third type is used to describe how the fields should be extracted. The input that is keyed on the 3270 is, in most cases, a single character as opposel to a keyword if a coding sheet is used. This Program Description/Operations Manual provides the user with sufficient information to understand, install and successfully use the program. Manual, 46 pages /////5798-BAC

LB21-1212 1212 <u>ON-LINE PREPARATION OF VIDEO/370 FORMATS</u> <u>FOP 5798-BAC - SYSTEMS GUIDE</u> This 12 page document describes the steps necessary to modify the On-Line Preparation of VIDEO/370 Formats FDP. Written in RPG II, this FDP consists of three formats for VIDEO/370 and a set of Assembler language macros that expand into VIDEO/370 format definition statements. The FDP

eliminates the use of coding sheets for preparation of formats by allowing creation of formats from a picture of a proposed screen layout. The FDP provides a fill-in-the-blanks approach so that no keywords have to be coded. Three basic screen formats are used furing the definition of a new document. The first describes the document name and exit routines. The second is used for entering information about the fields. The third type is used to describe how the fields should be extracted. The input that is keyed on the 3270 is, in most cases, a single character as opposed to a keyword if a coding sheet is used. This systems guide provides the Systems Analyst with the necessary information on the design, logic and coding of the system to enable him to make modifications, diagnose program errors and perform program maintenance. Systems Guide, 12 pages SLSS - ORDER NO. SUBSCRIPTION ONLY

GB21-1249

-1249 <u>DOS/VS POWER WORKSTATION SUPPORT FOR THE IBM 2922</u> <u>FOP 5798-BBY - NOTICE</u> This 4 page document describes the purpose and highlights of the DOS/VS POWER Workstation Support for the IBM 2922 FDP. Written in Model 20 Assembler this FDP provides a workstation program for the IBM 2922 Programmable Terminal communicating with DOS/VS Power RJE. The program in effect simulates the responses of the IBM 2780 thereby eliminating the need to modify DOS/VS Power RJE. The FDP supports the card reader, printer, card punch and console. This Availability Notice contains complete ordering information for the Field Developed Program and all its related documentation, for management and data processing personnel who are prospective users of the program and others who require information concerning it. Flyer, 4 pages /////5798-BBY

SB 21-1 250

-1250 DSC/VS POWER WORKSTATION SUPPORT FOR THE IBM 2922 FDP 5798-BBY - DESCRIPTION/OPERATIONS This 40 page document describes the capabilities of the FDP and the programs of the DOS/VS POWER Workstation Support for the IBM 2922 FDP. Written in Model 20 Assembler this FDP provides a workstation program for the IBM 2922 Programmable Terminal communicating with DOS/VS Power RJE. The program in effect simulates the responses of the IBM 2780 thereby eliminating the need to modify DOS/VS Power RJE. The FDP supports the card reader, printer, card punch and console. This Program Description/Operations Manual provides the user with sufficient information to understand, install and successfully use the program.

Manual, 40 pages /////5798-BBY

LB21-1251

DOS/VS POWER WORKSTATION SUPPORT FOR THE IBM 2922 FDP 5798-BBY This 28 page document describes the steps necessar

<u>FOP 579-8BBY</u> This 28 page document describes the steps necessary to modify the DOS/VS POWER Workstation Support for the IBM 2922 FOP. Written in Model 20 Assembler this FDP provides a workstation program for the IBM 2922 Programmable Terminal communicating with DOS/VS POWER RJE. The program in effect simulates the responses of the IBM 2780 thereby eliminating the need to modify DOS/VS Power RJE. The FDP supports the card reader, printer, card punch and console. This systems guide provides the Systems Analyst with the necessary information on the design, logic and coding of the system to enable him to make modifications, diagnose program errors and perform program maintenance.

errors and perform program maintenance. Manual, 28 pages SLSS - ORDER NO. SUBSCRIPTION ONLY

3B21-1255

-1255 <u>IMS DICTIONARY SYSTEM - FDP 5798-BBA - NOFICE</u> This 8 page document describes the purpose and highlights of IMS Dictionary System. Written in OS for S/360/370 this FDP is an IMS application program designed to help control the installation and growth of a data base, either DB/DC or DB and supported under IMS 2.3 and IMS/VS 1.0, and will soon be tested under 2.4. Input is from DBD or PSB libraries (permanent or temporary) in addition to direct user input from cards (batch/BMP) or 3270 terminal (MPP). This Availability Notice contains complete ordering information for the Field Developed Program and all its related documentation, for management and data processing personnel who are prospective users of the program and others who require information concerning it. Availability Notice, 8 pages /////5798-BBA

SB21-1256

-1256 IMS <u>DICTIONARY SYSTEM</u> - FDP 5798-BBA <u>DESCRIPTION/OPERATIONS</u> This 147 page document describes the capabilities of the FDP and the programs of IMS Dictionary System. Written in OS for S/360/370 this FDP is an IMS application program designed to help control the installation and growth of a data base, either DB/DC or DB and supported under IMS 2.3 and IMS/VS 1.0, and will soon be tested under 2.4. Input is from DBD or PSB libraries (permanent or temporary) in addition to direct user input from cards (batch/BMP) or 3270 terminal (MPP). This Program Description/Operations Manual provides the

This Program Description/Operations Manual provides the 157 user with sufficient information to understand, install and successfully use the program. Manual, 147 pages /////5798-BBA

LB21-1257

-1257 <u>IMS DICTIONARY SYSTEM - FDP 5798-BBA - SYSTEMS GUIDE</u> This 357 page document describes the steps necessary to modify the IMS Dictionary System FDP. Written in OS for S/360/370 the FDP is an IMS application program designed to help control the installation and growth of a data base, either DB/DC or DB and supported under IMS 2.3 and IMS/VS 1.0, and will soon be tested under 2.4. Input is from DBD or PSB libraries (permanent or temporary) in addition to direct user input from cards (batch/BMP) or 3270 terminal (MPP).

direct user input from Carus (Datch/DMF) of 5270 terminar (MPP). This systems guide provides the Systems Analyst with the necessary information on the design, logic and coding of the system to enable him to make modifications, diagnose program errors and perform program maintenance. Systems Guide, 357 pages SLSS - ORDER NO. SUBSCRIPTION ONLY

GB21-1273

TSO/VS2 PROGRAMMING CONTROL FACILITY - FDP 5798-BBJ - NOTICE This 5 page document describes the purpose and highlights of TSO/VS2 Programming Control Facility, and is written in VS/Assembler.

The purpose of the TSO/VS Programming Control Facility is to provide significant enhancements to OS/VS2 TSO in the following areas: a) File Access control and security

a) File Access control and security
b) TSO command subsetting and program execution control by user
c) SMF accounting data optionally recorded for each command and subcommand
d) ability to issue any command from subcommand mode and enter multiple commands on a line
This Availability Notice contains complete ordering information for the Field Developed Program and all its related documentation, for management and data processing personnel who are prospective users of the program and others who require information concerning it.
Availability Notice, 5 pages
////5798-BBJ

SB21-1274

TSO/VS2 PROGRAMMING CONTROL FACILITY - FDP 5798-BBJ DESCRIPTION/OPERATIONS This 39 page document describes the purpose and highlights of TSO/VS2 Programming Control Facility, and is written in UP (acceler VS/Assembler.

VS/Assembler. The purpose of the TSO/VS Programming Control Facility is to provide significant enhancements to OS/VS2 TSO in the following areas:
a) File Access control and security
b) TSO command subsetting and program execution control by user

b) TSO command subsetting and program execution control by user
c) SMF accounting data optionally recorded for each command and subcommand
d) ability to issue any command from subcommand mode and enter multiple commands on a line This Program Description/Operations Manual provides the user with sufficient information to understand, install and successfully use the program.
Manual, 39 pages
/////5798-BBJ

LB21-1275

TSO/VS2 PROGRAMMING CONTROL FACILITY - FDP 5798-BBJ <u>SYSTEMS GUIDE</u> This 23 page document describes the purpose and highlights of TSO/VS2 Programming Control Facility, and is written in VS/Assembler.

vs/Assembler. The purpose of the TSO/VS Programming Control Facility is to provide significant enhancements to OS/VS2 TSO in the following areas:

a) File Access control and security
b) TSO command subsetting and program execution

b) TSO command subsetting and program execution control by user
c) SMF accounting data optionally recorded for each command and subcommand
d) ability to issue any command from subcommand mode and enter multiple commands on a line This systems guide provides the Systems Analyst with the necessary information on the design, logic and coding of the system to enable him to make modifications, diagnose program errors and perform program maintenance. Manual, 23 pages
SLSS - ORDER NO. SUBSCRIPTION ONLY

GB21-1279

-1279 <u>GIS/DDT TRANSLATION FROM IMS/DED - FDE 5798-BBN, NOTICE</u> This document, written in Basic Assembler, describes the purpose and highlights of GIS/DDT Translation from IMS/DBD. The simple query and report functions provided by GIS can considerably reduce both programming effort and elapsed time required to answer low-volume requests for IMS data base information. This program further automates the procedures required for GIS access, by converting existing IMS DBDs to GIS data description tables (DDTs). IMSDDT (an intermediate step in this program) would be

used initially as a quick method of creating error-free DDTs for existing IMS data bases. The output thus generated can then be immediately input to the GIS monitor to create the necessary entries required for GIS processing of the data base. As this method uses previously validated descriptions of the IMS data bases, validity and compatibility errors that might be introduced through the keying of a separate description of the data base may be avoided. This Availability Notice contains complete ordering information for the Field Developed Program and all its related documentation, for management and data processing personnel who are prospective users of the program and others who require information concerning it. Availability Notice, 2 pages /////5798-BEN

SB21-1280

-1280 <u>GIS/DDT TRANSLATION FROM IMS/DBD - FDP 5798-BEN,</u> <u>DESCRIPTION/OPERATIONS</u> This document, written in Basic Assembler, describes the capabilities of the FDP and the programs of the GIS/DDT Translation from IMS/DBD. The simple query and report functions provided by GIS can considerably reduce both programming effort and elapsed time required to answer low-volume requests for IMS data base information. This program further automates the procedures required for GIS access, by converting existing IMS DBDs to GIS data description tables (DDTs). IMSDDT (an intermediate step in this program) would be used initially as a quick method of creating error-free DDTs for existing IMS data bases. The output thus generated can then be immediately input to the GIS monitor to create the necessary entries required for GIS processing of the data base. As this method uses previously validated descriptions of the IMS data bases, validity and compatibility errors that might be introduced through the keying of a separate description of the data base my be avoided. This Program Description/Operations Manual provides the user with sufficient information to understand, install and successfully use the program. Manual, 35 pages

Manual, 35 pages /////5798-BBN

LB21-1281

<u>SIS/DDT TRANSLATION FROM IMS/DBD - FDP 5798-B6N, SYSTEM</u> <u>SUIDE</u> This document, written in Basic Assembler, describes the steps necessary to modify the GIS/DDT Translation from IMS/DBD.

steps necessary to modify the GIS/DDT Translation from IMS/DBD. The simple query and report functions provided by GIS can considerably reduce both programming effort and elapsed time required to answer low-volume requests for IMS data base information. This program further automates the procedures required for GIS access, by converting existing IMS DBDs to GIS data description tables (DDTs). INSDDT (an intermediate step in this program) would be used initially as a quick method of creating error-free DDTs for existing IMS data bases. The output thus generated can then be immediately input to the GIS monitor to create the necessary entries required for GIS processing of the data base. As this method uses previously validated descriptions of the IMS data bases, validity and compatibility errors that might be introduced through the keying of a separate description of the data base may be avoided. This systems guide provides the Systems Analyst with the necessary information on the design, logic and coding of the system to enable him to make modifications, diagnose program errors and perform program maintenance. Systems Guide, 23 pages SLSS - ORDER NO. SUBSCRIPTION ONLY

GB21-1291

-1291 <u>3330 DEVICE SUPPORT EXTENDED-S/370 OS/MFT/MVT</u> <u>FDF 5798-BCE NOTICE</u> This 3 page document describes the purpose and highlights of the 3330 Device Support Extended-S/370 OS/MFT/MVT FDP written in S/370 Assembler. Provides OS Release 21 users with modifications and procedures required to extend current 3330 support to include the 3333/3330 Model II. The modifications allow the user to take advantage of the new 200-megabyte capacity. Programs which use standard OS access methods in a device independent manner can be extended to function properly while using the full capacity of the 3333/3330 Model II. Due to the technique used, some user restrictions are necessary. These are described in the Availability Notice and in the documentation. Planned availability Notice contains complete ordering information for the Field Developed Program and all its related documentation; for management and data processing personnel who are prospective users of the program and others who require information concerning it. Flyer, 3 pages /////5798-BCE

SB21-1292

-1292 <u>3330 DEVICE SUPPORT EXTENDED S/370 OS/MFI/MVT</u> <u>FOP 5796-BCE DESCRIPTION/OPERATIONS</u> Provides OS Release 21 users with modifications and procedures required to extend current 3330 support to include the 3333/3330 Model II. The modifications allow the user to take advantage of the new 200-megabyte capacity. Programs which use standard OS access methods in a device

independent manner can be extended to function properly while using the full capacity of the 3333/3330 Model II. Due to the technique used, some user restrictions are necessary. These are described in the Availability Notice and in the documentation. Planned availability is March 15, and in the documentation. Planned availability is waren 15, 1974. This Program Description/Operations Manual provides the user with sufficient information to understand, install and successfully use the program. Manual, 25 pages /////5798-BCE

GB21-1294

-1294 OS/VS2 RELEASE 1 STORAGE UTILIZATION DISPLAY PROGRAM FDP 5798-BCL, NOTICE This 4 page document describes the purpose and highlights of OS/VS2 Release 1 Storage Utilization Display Program. Written in PL/1 and Assembler this FDP is designed to produce real-time, dynamic display of real storage utilization and paging rate of an OS/VS2 Release 1 system. The display may be produced on an IBM 3270 locally attached, an IBM 2260 locally attached, or any device supported by BSAM. BSAM.

BSAM. This Availability Notice contains complete ordering information for the Field Developed Program and all its related documentation, for management and data processing personnel who are prospective users of the program and others who require information concerning it. Flyer, 4 pages /////5798-BCL

SB21-1295

-1295 OS/VS2 RELEASE 1 STORAGE UTILIZATION DISPLAY PROGRAM FDP 5798-BCL DESCRIPTION/OPERATIONS This 24 page document describes the capabilities of the FDP the programs of the OS/VS2 Release 1 Storage Utilization Display Program. Written in FL/1 and Assembler this FDP is designed to produce real-time, dynamic display of real storage utilization and paging rate of an OS/VS2 Release 1 system. The display may be produced on an IEM 3270 locally attached, an IEM 2260 locally attached, or any device supported by BSAM. This Program Description/Operations Manual provides the This Program Description/Operations Manual provides the user with sufficient information to understand, install and Successfully use the program. Manual, 24 pages /////5798-BCL

LB21-1296

-1296 OS/VS2 RELEASE 1 STORAGE UTILIZATION DISPLAY PROGRAM FDP 5798-BCL - SYSTEMS GUIDE This 18 page document describes the steps necessary to modify the OS/VS2 Release 1 storage Utilization Display Program. Written in PL/1 and Assembler this FDP is designed to produce real-time, dynamic display of real storage utilization and paging rate of an OS/VS2 Release 1 system. The display may be produced on an IBM 3270 locally attached, an IBM 2260 locally attached, or any device supported by BSAM. BSAM.

This systems guide provides the Systems Analyst with the necessary information on the design, logic and coding of the system to enable him to make modifications, diagnose program errors and perform program maintenance. Manual, 18 pages SLSS - ORDER NO. SUBSCRIPTION ONLY

GB21-1336

-1336 <u>IMS DC MONITOR FDP 5798-BDF, NOTICE</u> This 8 page document describes the purpose and highlights of the IMS DC Monitor. It is written in Assembler. The IMS DC Monitor is a facility for collecting data on the internal activities of IMS 2.3/2.4 systems. The monitor analyzes and records these internal activities, including the processing of teleprocessing input-output, data language 1, application scheduling, application termination, message format services, and checkpoint restart. The monitor is loaded with the IMS control region and, upon operator command, traps information to an independent log file. A report program, also supplied can be processed off-line to produce a set of reports that summarize and categorize the collected activities at various levels of detail. This tool could be valuable in validating performance and investigating specific application design, data base design, and implementation, choices during the testing, implementation, and operating phases of IMS DB/CC systems. This Availability Notice contains complete ordering information for the Field Developed Program and all its related documentation, for management and data processing personnel who are prospective users of the program and others who require information concerning users of the program and others who require information concerning it. Availability notice, 8 pages /////5798-BDF

SB21-1337

INS DC MONITOR - FDP 5798-BDF, DESCRIPTION/OPERATIONS This 91 page document describes the capabilities of the FDP and the programs of the IMS DC Monitor. It is written in Assembler.

The IMS DC Monitor is a facility for collecting data on the internal activities of IMS 2.3/2.4 DB/DC systems. The monitor analyzes and records these internal activities,

SB21

including the application scheduling, application termination, message format services, and checkpoint restart. The monitor is loaded with the IMS control region and upon operator command, traps information to an independent log file. A report program, also supplied, can be processed offline to produce a set of reports that summarize and categorize the collected activities at various levels of detail. This tool could be valuable in validating performance and investigating specific application design, data base design, and implementation choices during the testing, implementation, and operating phases of IMS DB/DC systems. This Program Description/Operations Manual provides the user with sufficient information to understand, install and successfully use the program. Description/Operations, 91 pages /////5798-BDF

LB21-1338

-1338 <u>IMS DC MONITOR-FDP 5798-BDF SYSTEMS GUIDE</u> This 56 page document describes the steps necessary to modify the IMS DC Monitor. It is written in Assembler. The IMS DC Monitor is a facility for collecting data on the internal activities of IMS 2.3/2.4 DB/DC systems. The monitor analyzes and records these internal activities, including the processing of teleprocessing input-output, data language 1, application scheduling, application termination, message format services, and checkpoint restart. The monitor is loaded with the IMS control region and, upon operator command, traps information to an independent log file. A report program, also supplied, can be processed off-line to produce a set of reports that summarize and categorize the collected activities at various levels of detail. This tool could be valuable in validating performance and investigating specific application design, data base design, and implementation choices during the testing, implementation, and operating phases of IMS DB/DC systems. This systems guide provides the Systems analyst with the system

ems. This systems guide provides the Systems Analyst with the This systems guide provides the systems Analyst with the necessary information on the design, logic and coding of the system to enable him to make modifications, diagnose program errors and perform program maintenance. Systems guide, 56 pages SLSS - ORDER NO. SUBSCRIPTION ONLY

GB21-1342

3890 DOS/VS APPLICATION/INSTALLATION SUPPORT (5798-BDC) <u>PDP</u> AVAILABILITY NOTICE This 4 page document, written in Assembler, describes the purpose and highlights of 3890 DOS/VS Application/

Installation Support. This FDP utilizes the standard user interfaces available to the DOS/VS user and provides him with the following capabilities:

capabilities: o Sort control instructions with an editor facility o A 3270 Jam Display Routine o A storage print facility These application functions will enable the user to increase his personnel productivity and facilitate 3890 program testing and analysis. This Availability Notice contains complete ordering information for the Field Developed Program and all its related documentation, for management and data processing personnel who are prospective users of the program and others who require information concerning it. Availability Notice, 4 pages /////5798-BDC

SB21-1343

3890 DOS/VS APPLICATION/INSTALLATION SUPPORT - FDP 5798-BDC, DESCRIPTION/OPERATIONS This 66 page document, written in Assembler, describes the capabilities of the FDP and the programs of the 3890 DOS/VS

Application/Installation Support. This FDP utilizes the standard user interfaces available to the DOS/VS user and provides him with the following

capabilities:
 o Sort control instructions with an editor facility
 o A 3270 Jam Display Routine
 o A storage print facility
 These application functions will enable the user to

These application functions will enable the user to increase his personnal productivity and facilitate 3890 program testing and analysis. This Program Description/Operations Manual provides the user with sufficient information to understand, install and successfully use the program. Manual, 68 pages /////5798-BDC

GB21-1361

-1361 DOS/VS SORT FOR 1400 FILES FDP 5798-BDH, NOTICE This 4 page document, written in Assembler, describes the purpose and highlights of DOS/VS Sort for 1400 Files. This Field Developed Program operates with the DOS/VS Sort programs (5746-SM1) intended to reduce sort (5743-SM1) times within most 1400 emulator installations currently usin Sort 5 or 6 under 1400 emulator. This program provides most of the functions contained in the 1400 Sort programs through an assembler macro which will generate a program interface to the DOS Sort programs. The user may continue to use his 1400/1311 sort control cards and his 1400 files. The input and output files format is independently specified so that conversion from one format to another is also

possible. possible. The supported file formats include CS or spanned tape, emulator format disk (2319, 3330, 3340) or sequential 370

emulator format disk (2319, 3330, 3340) or sequential 370 disk and tape. This Availability Notice contains complete ordering information for the Field Developed Program and all its related documentation, for management and data processing personnel who are prospective users of the program and others who require information concerning it. Availability Notice, 4 pages /////5798-BDH

SB21-1362

DOS/VS SORT FOR 1400 FILES FDP 5798-BDH, DESCRIPTION/OPERATIONS This 25 page document, written in Assembler, describes the capabilities of the FDP and the programs of the DOS/VS Sort for 1400 Files. This Field Developed Program operates with the DOS/VS Sort programs (5746-SM1) intended to reduce sort (5743-SM1) Sort programs (5746-SM1) intended to reduce sort (5743-SM1) times within most 1400 emulator installations currently using Sort 5 or 6 under 1400 emulation. This program provides most of the functions contained in the 1400 Sort programs through an assembler macro which will generate a program interface to the DOS Sort programs. The user may continue to use his 1400/1311 sort control cards and his 1400 files. The input and output file format is independently specified to that conversion from one format to another is also possible. The supported file formats include CS or spanned tape, emulator format disk (2319, 330, 3340,) or sequential 370 disk and tape. This Program Description/Operations Manual provides the user with sufficient information to understand, install and successfully use the program.

Manual, 25 pages /////5798-BDH

LB21-1363

-1363
<u>DOS/VS SORT FOR 1400 FILES FDP 5798-BDH SYSTEMS GUIDE</u>
This 25 page document, written in Assembler, describes the steps necessary to modify the DOS/VS Sort for 1400 Files. This Field Developed Program operates with the DOS/VS Sort programs (5746-SM1) intended to reduce sort (5743-SM1) times within most 1400 emulator installations currently using Sort 5 or 6 under 1400 emulator. This program provides most of the functions contained in the 1400 Sort programs through an assembler macro which will generate a program interface to the DOS Sort programs. The user may continue to use his 1400/1311 sort control cards and his 1400 files. The input and output file format is independently specified so that conversion from one format to another is also possible. The supported file formats include CS or spanned tape, emulator format disk (2319, 3330, 3340) or sequential 370 disk and tape. This systems guide provides the Systems Analyst with the necessary information on the lesign, logic and coding of the system to enable him to anke modifications, diagnose program errors and perform program maintenance. Systems guide, 25 pages

GB21-1373

-1373 <u>CICS SOURCE PROGRAM MAINTENANCE ON-LINE - FDP 5798-BDT,</u> <u>NOTICE</u> This 4 page document, written in ALC, describes the purpose and highlights of CICS Source Program Maintenance On-Line. Designed to provide the capability of storing source programs on disk, retrieving them and modifying them in conversational mode at a terminal and creating job streams from the terminal to be used to compile and test the programers and systems programmers via a 3270. This Availability Notice contains complete ordering information for the Field Developed Program and all its related documentation, for management and data processing personnel who are prospective users of the program and others who require information concerning it. Flyer, 4 pages /////5798-BDT

SB21-1374 <u>CICS SOURCE PROGRAM MAINTENANCE ON-LINE FDP 5798-BDT</u> <u>DESCRIPTION/OPERATIONS</u> This 112 page document, written in ALC, describes the capabilities of the FDP and the programs of the CICS Source

capabilities of the FDP and the programs of the CICS Source Program Maintenance On-Line. Designed to provide capability of storing source programs on disk, retrieving them and modifying them in conversational mode at a terminal and creating job streams from the terminal to be used to compile and test the programs. Extends the power of a CICS on-line system to programs and systems programmers via a 3270. This Program Description/Operations Manual provides the user with sufficient information to understand, install and successfully use the program. Manual, 112 pages

Manual, 112 pages /////5798-BDT

GB21-1376 -1376 <u>CMS SORT FOR VM/370 FDP 5798-BDW, NOTICE</u> This 4 page document describes the purpose and highlights of CMS Sort for VM/370. This FDP provides several sort programs and subroutines which run under the CMS component of VM/370. They may be invoked from a COBOL, PL/I, FORTRAN, or BAL program, or as a CMS command. Compared with the SORT component of CMS, these programs offer a compatible replacement for the CMS sort command with improved function and performance. This Availability Notice contains complete ordering information for the Field Developed Program and all its related documentation, for management and data processing personnel who are prospective users of the program and others who require information concerning it. Availability Notice, 4 pages

Availability Notice, 4 pages /////5798-BDW

SB21-1377

CMS SORT FOR VM/370 FDP 5798-BDW DESCRIPTION/OPERATIONS This 28 page document describes the capabilities of the FDP and the program of the CMS Sort for VM/370. It is written

and the program of the CMS Sort for VM/370. It is written in Assembler. This FDP provides several sort programs and subroutines which run under the CMS component of VM/370. They may be invoked from a COBOL, PL/I, FORTRAN, or BAL program, or as a CMS command. Compared with the SORT component of CMS, these programs offer a compatible replacement for the CMS sort command with improved function and performance. This Program Description/Operations Manual provides the user with sufficient information to understand, install and successfully use the program. Manual, 28 pages /////5798-BDW

LB21-1378

- -1378 <u>CMS SORT FOR VM/370 FDP 5798-EDW SYSTEMS GUIDE</u> This 20 page document, written in Assembler, describes the steps necessary to modify the CMS Sort for VM/370. o Changes to VM/370 publications. o Modules added, deleted, or modified for the · current release and program level change. o Ordering and distribution procedures for the current release and program level change. A List of VM/370 Restrictions. Systems Guide. 20 pages Systems Guide, 20 pages SLSS - ORDER NO. SUBSCRIPTION ONLY

3B21-1386

DBOMP INTERFACE FOR RPG II - SYSTEW/370 DOS/VS - FDP 5798-BDZ, NOTICE This 4 page document written in RPG II/Assembler, describes the purpose and highlights of DBOMP Interface for RPG II -System/370 DOS/VS.

the purpose and highlights of DBOMP Interface for ReG II -System'370 DDS/VS. The DBOMP Interface for RPG II is designed to permit retrieval and maintenance of DBOMP databases using DDS RPG II. The use of the interface programs does not require expertise in assembler language programming; the FDP programs handle the sophisticated file manipulations that are required, allowing the programmer to concentrate his RPG II expertise on his application program. The design of the FDP, when combined with the full capabilities of RPG II, should assist users in reducing the time and effort involved with implementing new applications. DL/I (5746-XX1) and DL/I ENTRY (5746-XX7) should be considered as alternatives to this Field Developed Program. This Availability Notice contains complete ordering information for the Field Developed Program and all its related documentation, for management and data processing personnel who are prospective users of the program and others who require information concerning it. Availability Notice, 4 pages /////5788-BDZ /////5798-BDZ

SB21-1387

-1387 <u>DBOMP INTERFACE FOR RPG II - SYSTEM/370 DOS/VS (5798-BDZ)</u> <u>FOP 5798-BDZ DESCRIPTION/OPERATIONS</u> This 130 page document, written in RPG II/Assembler, describes the capabilities of the FDP and the programs of the DBOMP Interface for RPG II - System/370 DOS/VS. The DBOMP Interface for RPG II is designed to permit retrieval and maintenance of DBOMP databases using DOS RPG II. The use of the interface programs does not require expertise in assembler language programming; the FDP programs handle the sophisticated file manipulations that are required, allowing the programmer to concentrate his RPG II expertise on his application program. The design of the FDP, when combined with the full capabilities of RPG II, should assist users in reducing the time and effort involved with implementing new applications. DL/I (5746-XX1) and DL/I ENTRY (5746-XX7) should be considered as alternatives to this Field Developed Program. This Program Description/Operations Manual provides the user with sufficient information to understand, install and successfully use the program. Manual, 130 pages /////5798-BDZ

LB21-1388

DBOMP INTERFACE FOR RPG II - SYSTEM/370 DOS/VS (5798-BDZ) This 27 page document, written in RPG II/Assembler,

describes the steps necessary to modify the DBOMP Interface for RPG II - System/370 DOS/VS. The DBOMP Interface for RPG II is designed to permit retrieval and maintenance of DBOMP databases using DOS RP3 II. The use of the interface programs does not require

II. The use of the interface programs does not require expertise in assembler language programming; the FDP programs handle the sophisticated file manipulations that are required, allowing the programmer to concentrate his RPG II expertise on his application program. The design of the FDP, when combined with the full capabilities of RPG II, should assist users in reducing the time and effort involved with implementing new applications. DL/I (5746-XXI) and DL/I ENTRY (5746-XXI) should be considered as alternatives to this Field Developed Program. This systems guide provides the Systems Analyst with the necessary information on the design, logic and coding of the system to enable him to make modifications, diagnose program errors and perform program maintenance. Systems Guide, 27 pages SLSS - ORDER NO. SUBSCRIPTION ONLY

GB21-1401

-1401 <u>IMS LOG TAPE ANALYSIS - FDP 5798-CAQ, NOTICE</u> This document, written in Assembler, describes the purpose and highlights of IMS LOG Tape Analysis. This FDP is designed to read an IMS DE/DC System log tape and summarize the response times experienced and the number of transactions submitted by source terminals during a user specified time period. The program reads a completed log tape and collects response time data for user specified transaction codes. A report line is printed to summarize accumulated percentages of response times, spread from 1 to 23 seconds, for each user specified time increment. A summary report of the number of the user specified in put transactions submitted by each physical terminal is produced at the end of the analysis. This FDP can be used to determine IMS system performance and work load in relation to the terminal user environment. Response time can be analyzed when tuning an IMS DB/DC System or relative to changes in system configuration, an application program, or system volumes. This FDP can be used in conjunction with the IMS DC Monitor FDP (5798-BDP) to analyze response time and transaction volumes during the time interval being monitored. This Availability Notice contains complete ordering monitored.

monitored. This Availability Notice contains complete ordering information for the Field Developed Program and all its related documentation, for management and data processing personnel who are prospective users of the program and others who require information concerning it. Availability Notice, 6 pages /////5798-CAQ

SB21-1402

IMS LOG TAPE ANALYSIS - FDP 5798-CAO, DESCRIPTION/OPERATIONS This document, written in Assembler, describes the capabilities of the FDP and the programs of the IMS Log Tape

Inis document, written in Assembler, describes the capabilities of the FDP and the programs of the IMS Log Tape Analysis. This FDP is designed to read an IMS DB/DC System log tape and summarize the response times experienced and the number of transactions submitted by source terminals during a user specified time period. The program reads a completed log tape and collects response time data for user specified transaction codes. A report line is printed to summarize accumulated percentages of response times, spread from 1 to 23 seconds, for each user specified time increment. A summary report of the number of the user specified in put transactions submitted by each physical terminal is produced at the end of the analysis. This FDP can be used to determine IMS system performance and work load in relation to the terminal user environment. Response time can be analyzed when tuning an IMS DB/DC System or relative to changes in system configuration, an application program, or system volumes. This FDP can be used in conjunction with the IMS DC Monitor FDP (5798-BDF) to analyze response time and transaction volumes during the time interval being monitored. monitored.

This Program Description/Operations Manual provides the user with sufficient information to understand, install and successfully use the program. Manual, 29 pages /////5798-CAQ

LB21-1403

160

-1403 <u>IMS LOG TAPE ANALYSIS - FDP 5798-CAQ, SYSTEMS GUIDE</u> This document, written in Assembler, describes the steps necessary to modify the IMS Log Tape Analysis. This FDP is designed to read an IMS DB/DC System log tape and summarize the response times experienced and the number of transactions submitted by source terminals during a user specified time period. The program reads a completel log tape and collects response time data for user specified transaction codes. A report line is printed to summarize accumulated percentages of response times, spread from 1 to 23 seconds, for each user specified time increment. A summary report of the number of the user specified input transactions submitted by each physical terminal is produced at the end of the analysis. This FDP can be used to determine IMS system performance and work load in relation to the terminal user anvironment. Response time can be analyzed when tuning an IMS DB/DC System or relative to changes in system configuration, an application program, or system volumes. This FDP can be used in conjunction with the IMS DC Monitor FDP (5798-BDF) to analyze response time and transaction volumes during the time interval being

monitored. Monitored. This systems guide provides the Systems Analyst with the necessary information on the design, logic and coding of the system to enable him to make modifications, diagnose program errors and perform program maintenance. Manual, 30 pages SLSS - ORDER NO. SUBSCRIPTION ONLY

3B21-1404

VS/1 UTILIZATION MONITOR - FDP 5798-CAK, NOTICE This Availability Notice contains complete ordering information for the Program and all its related documen-tation, for management and data processing personnel who are prospective users of the program and others who require

program

Thirteen different reports have been designed to provide

Thirteen different reports have been designed to provide insights from many different perspectives to programs opera-ting in the virtual VS/1 system. Charting and graphing techniques have been used to visu-ally display the dynamics of the virtual system. Users of the Monitor will vary, but would normally be the systems programmers and application programmers. A single individual would not normally require the use of all VS/1 Utilization Monitor reports for a single assignment. Manual. 12 pages Manual, 12 pages /////5798-CAK

3B21-1413

DOS/VS FILE/OPERATIONS CONTROL LANGUAGE - FDP 5798-CAG, NOTICE This 4 page document written in Assembler, describes the purpose and highlights of DOS/VS File/Operations Control Language.

This FDP eases the operational aspects of external file management through the use of a control language. A systems programmer can now structure jobstreams for efficient operation, while improving backup capabilities, increasing control, and reducing operator error. Included in this FDP is the ability to (1) modify VTOC information to expire or delete files by an event, (2) create and maintain a directory of data sets with generation relationships and status information and (3) generate user-defined reports to guide operators through file backup/recovery operations. This Availability Notice contains complete ordering information for the Field Developed Program and all its related documentation, for management and data processing personnel who are prospective users of the program and others who require information concerning it. Availability Notice, 4 pages /////5798-CAG This FDP eases the operational aspects of external file

SB21-1414

-1414 DOS/VS FILE/OPERATIONS CONTROL LANGUAGE - FDF 5798-CAG, DESCRIPTION/OPERATIONS This 88 page document, written in Assembler describes the capabilities of the FDP and the programs of the DOS/VS File/Operations Control Language. This FDP eases the operational aspects of external file management through the use of a control language. A systems programmer can now structure jobstreams for efficient operation, while improving backup capabilities, increasing control, and reducing operator error. Included in this FDP is the ability to (1) modify VTOC information to expire or delete files by an event, (2) create and maintain a directory of data sets with generation relationships and status information, and (3) generate user-defined reports to guide operators through file backup/recovery operations. This Program Description/Operations Manual provides the user with sufficient information to understand, install and successfully use the program. Manual, 88 pages /////5798-CAG

GB21-1425

1425 <u>IMS/VS 2260-3270 CONVERSION AID - FDP 5798-CBB, NOTICE</u> This 4 page document, written in Assembler, describes the purpose and highlights of IMS/VS 2260-3270 Conversion Aid. The IBM 3270 Information Display System, with its advanced features, is an excellent replacement for IBM 2260 and 2265 Display Stations. The IMS/360 Conversion Aid FDP 5798-ASG allowed IMS users to convert smoothly from 2260s to

3270s, in an IMS/Version 2.3 and OS environment. This FDP 5798-ASG so that it will operate with IMS Version 2.3 under both OS/360 and OS/VS, and also with IMS/VS under OS/VS. Thus, 2260s can now be replaced by 3270s in an orderly manner during any stage of an installation's migration from IMS/Version 2.3 and OS/360 to IMS/VS and OS/VS. This Availability Notice contains complete ordering information for the Field Developed Program and all its related documentation in cormation for the Field Developed Program and all its related documentation, for management and data processing personnel who are prospective users of the program and others who require information concerning it. Availability Notice, 4 pages /////5798-CBB

SB21-1426

-1426 IMS/VS 2260-3270 CONVERSION AID - FDP 5798-CBB, DESCRIPTION/OPERATIONS This 17 page document, written in Assembler, describes the capabilities of the FDP and the programs of the IMS/VS 2260-3270 Conversion Aid. The IBM 3270 Information Display System, with its advanced features, is an excellent replacement for IBM 2260 and 2265 Display Stations. The IMS/360 Conversion Aid FDP 5798-ASG allowed IMS users to convert smoothly from 2260s to 3270s, in an IMS/Version 2.3 and OS environment. This FDP expands 5798-ASG so that it will operate wih IMS/Version 2.3 under both OS/360 and OS/VS, and also with IMS/VS under 05/VS. os/vs.

Thus, 2260's can now be replaced by 3270s in an orderly manner during any stage of an installations migration from IMS/Version 2.3 and OS/360 to IMS/VS and OS/VS.

IMS/Version 2.3 and DS/360 to IMS/VS and OS/VS. This Program Description/Operations Manual provides the user with sufficient information to understand, install and successfully use the program. Manual, 17 pages /////5798-CBB

LB21-1427 IMS/VS 2260-3270 CONVERSION AID - FDP 5798-CBB, SYSTEMS

GUIDE This 17 page document, written in Assembler, describes the steps necessary to modify the IMS/VS 2260-3270 Conversion describes the Aid.

Aid. The IBM 3270 Information Display System, with its advanced features, is an excellent replacement for IBM 2260 and 2265 Display Stations. The IMS/360 Conversion Aid FDP 5798-ASG allowed IMS users to convert smoothly from 2260s to 3270s, is an IMS/Version 2.3 and OS environment. This FDP expands 5798-ASG so that it will operate with IMS/Version 2.3 under both OS/360 and OS/VS, and also with IMS/VS under OS/VS. Thus 2260s can now be replaced by 3270s in an orderly manner during any stage of an installation's migration from IMS/Version 2.3 and OS/360 to IMS/V3 and OS/VS. osžvs.

OS/VS. This systems guide provides the Systems Analyst with the necessary information on the design, logic and coding of the system to enable him to make modifications, diagnose program errors and perform program maintenance. Manual, 17 pages SLSS - ORDER NO. SUBSCRIPTION ONLY

GB21-1441

-1441 <u>CICS/M.T.C.S. 3270</u> SCREEN FORMAT UTILITY - FDP 5798-CBH, <u>NOTICE</u> <u>This</u> document, written in Assembler, describes the purpose and highlights of CICS/M.T.C.S. 3270 Screen Format Utility. This FDP consists of programs and procedures which greatly simplify the creation of input and output maps for the 3270 under MTCS, CICS or CICS/VS. The TP control system may be running under DOS, DOS/VS, OS/MFT, OS/MVT, OS/VS1 or OS/VS2 on a System/370. The main program allows the user to specify his screen layout directly on an 80-column form and have the necessary control blocks generated directly from the screen layout. This makes coding new screens and changing existing screens extremely simple while reducing the chance for error. The existing Basic Mapping Support Facilities of CICS are used to provide the execution time map retrieval, interpretation services. Optional features allow the user to explicitly name fields, to repeat fields (VS), insert EDIT words in a DSECT (VS) and to preview an output screen on a 3270 prior to cod-ing the application program. This Availability Notice contains complete ordering information for the Field Developed Program and all its related documentation, for management and data processing personnel who are prospective users of the program and others who require information concerning it. Availability Notice, 6 pages /////5798-CBH

SB21-1442

CICS/M.T.C.S. 3270 SCREEN FORMAT UTILITY - FDP 5798-CBH, DESCRIPTION/OPERATIONS

DESCRIPTION/OPERATIONS This document, written in Assembler, describes the capabilities of the FDP and the programs of the CICS/M.T.C.S. 3270 Screen Format Utility. This FDP consists of programs and procedures which greatly simplify the creation of input and output maps for the 3270 under MTCS, CICS or CICS/VS. The TP control system may be running under DOS, DOS/VS, OS/MFT, OS/MVT, OS/VSI or OS/VS2 on a System/370. The main program allows the user to specify his screen layout directly on an 80-column form and have the necessary control blocks generated directly from

SB21

the screen layout. This makes coding new screens and changing existing screens extremely simple while reducing the chance for error. The existing Basic Mapping Support Facilities of CICS are used to provide the execution time map retrieval, interpretation services. Optional features allow the user to explicitly name fields, to repeat fields (VS), insert EDIT words in a DSECT (VS) and to preview an output screen on a 3270 prior to cod-ing the application program. This Program Description/Operations Manual provides the user with sufficient information to understand, install and successfully use the program. Manual, 275 pages /////5798-CBH

LB21-1443

CICS/M.T.C.S. <u>3270</u> SCREEN FORMAT UTILITY - FDP 5798-CBH, <u>SYSTEMS GUIDE</u> This document, written in Assembler, describes the steps necessary to modify the CICS/M.T.C.S. 3270 Screen Format

This document, written in movement, document in the necessary to modify the CICS/M.T.C.S. 3270 Screen Format Utility. This FDP consists of programs and procedures which greatly simplify the creation of input and output maps for the 3270 under MTCS, CICS or CICS/VS. The TP control system may be running under DOS, DOS/VS, OS/MFT, OS/WTT, OS/VS1 or OS/VS2 on a System/370. The main program allows the user to specify his screen layout directly on an 80-column form and have the necessary control blocks generated directly from the screen layout. This makes coding new screens and changing existing screens extremely simple while reducing the chance for error. The existing Basic Mapping Support Facilities of CICS are used to provide the execution time map retrieval, interpretation services. Optional features allow the user to explicitly name fields, to repeat fields (VS), insert EDIT words in a DSECT (VS) and to preview an output screen on a 3270 prior to coding the application program. This systems guide provides the Systems Analyst with the necessary information on the design, logic and coding of the super screen and the optimized program.

necessary information on the design, logic and coding of the system to enable him to make modifications, diagnose program errors and perform program maintenance. Manual, 30 pages SLSS - ORDER NO. SUBSCRIPTION ONLY

GB21-1447

1447 <u>CONVERSION AID: IBM DOS/VS ANS COBOL FROM BURROUGHS</u> <u>B5500 COBOL - FOP 5798-CBP, NOTICE</u> This 4 page document, written in Assembler, describes the purpose and highlights of Conversion Aid: IBM DOS/VS ANS COBOL from Burroughs B5500 COBOL. The most important functions provided by this program are: 1. Conversion of free form Burroughs code to ANS COBOL format

- format.
- Character translation (Burroughs to EBCIDIC) Expansion of common Burrough's abbreviations to ANS COBOL forms.
- Implementation of the Burrough's capability to 'copy' previous Data-name levels into adjusted level numbers. Initialization of data in working storage. Conversion of Burrough's relational operator's to ANS 4.
- COBOL format.

This Availability Notice contains complete ordering information for the Field Developed Program and all its related documentation, for management and data processing personnel who are prospective users of the program and others who require information concerning it. Availability Notice, 4 pages /////5798-CBP

-1448 <u>CONVERSION AID: IBM DOS/VS ANS COBOL FROM BURROUGHS B5500</u> <u>COBOL - FDP 5798-CBP, DESCRIPTION/OPERATIONS</u> This 40 page document, written in Assembler, describes the capabilities of the FDP and the programs of the Conversion Aid: IBM DOS/VS ANS COBOL from Burroughs B5500 COBOL. The most important functions provided by this program are: 1. Conversion of free form Burroughs cole to ANS COBOL format

- format.
- Character translation (Burroughs to EBCIDIC) Expansion of common Burrough's abbreviations to ANS
- COBOL forms.

COBOL forms.
4. Implementation of the Burrough's capability to 'copy' previous Data-name levels into adjusted level numbers.
5. Initialization of data in working storage.
6. Conversion of Burrough's relational operator's to ANS COBOL format. This Program Description/Operations Manual provides the user with sufficient information to understand, install and successfully use the program.
Manual, 40 pages
/////5798-CBP

GB21-1456

EXTENDING SEQUENTIAL DISK FILES FOR DOS/VS - FDP 5798-CBN, NOTICE This 2 page Availability Notice, written in Assembler,

This 2 page Availability Notice, written in Assembler, describes the purpose and highlights of Extending Sequential Disk Files for DOS/VS. This FDP can help improve performance and reduce disk storage requirements for applications that add records to the end of a sequential disk file, thus, eliminating the need to re-copy the files. The subroutines in this FDP will be included in the user's assembler or COBOL programs 162 through a CALL instruction. The FDP supports 2314, 3330, and 3340 DASD devices, and does not require special pre-formatting of extents. Blocked or unblocked fixed length records may be added to sequential files and subsequently access through the standard DOS/VS sequential access methods via logical LOCS. Multiple files may be accessed in a userial subsequential

via logical IOCS. Multiple files may be accessed in a user's program though only one copy of the FDP is included in the user's program. This Availability Notice contains complete ordering information for the Field Developed Program and all its related documentation, for management and data processing personnel who are prospective users of the program and others who require information concerning it. Flyer, 2 pages /////5798-CBN

SB21-1457

-1457 <u>EXTENDING SEQUENTIAL DISK FILES FOR DOS/VS - FDP 5798-CEN</u> <u>DESCRIPTION/OPERATIONS</u> This 22 page document, written in Assembler, describes the capabilities of the FDP and the programs of the Extending Sequential Disk Files for DOS/VS. This FDP can help improve performance and reduce disk storage requirements for applications that add records to the end of a sequential disk file, thus, eliminating the need to re-copy the files. The subroutines in this FDP will be included in the user's assembler or COBOL programs through a CALL instruction. The FDP supports 2314, 3330, and 3340 DADS devices, and does not require special pre-formating of extents. Blocked or unblocked fixed length records may be added to sequential files and subsequently access through the standard DOS/VS sequential access methods via logical IOCS. Multiple files may be accessed in a user's program though only one copy of the FDP is included in the user's program. This Program Description/Operations Manual provides the user with sufficient information to understand, install and successfully use the program. Manual, 22 pages

Manual, 22 pages /////5798-CBN

LB21-1458

EXTENDING SEQUENTIAL DISK FILES FOR DOS/VS - FDP 5798-CBN,

-1458 EXTENDING SEQUENTIAL DISK FILES FOR DOS/VS - FDP 5798-CEN, SYSTEMS GUIDE This 12 page document, written in Assembler, describes the steps necessary to modify the Extending Sequential Disk Files for DOS/VS. This FDP can help improve performance and reduce disk storage requirements for applications that add records to the end of a sequential disk file, thus, eliminating the need to re-copy the files. The subroutines in this FDP will be included in th user's assembler or COBOL programs through a CALL instruction. The FDP supports 2314, 3330, and 3340 DASD devices, and does not require special pre-formatting of extents. Blocked or unblocked fixed length records may be added to sequential files and subsequently access through the standard DOS/VS sequential access methods via logical IOCS. Multiple files may be accessed in a user's program though only one copy of the FDP is included in the user's program.

This systems guide provides the Systems Analyst with the necessary information on the design, logic and coding of the system to enable him to make modifications, diagnose program Manual, 12 pages SLSS - ORDER NO. SUBSCRIPTION ONLY

GB21-1492

-1492 <u>CICS/ENTRY SYSTEM STATISTICS - FDP 5798-CBZ, NOTICE</u> This 4 page document, written in Assembler, describes the purpose and highlights of CICS/Entry System Statistics. This FDP operates as a standard task under CICS DOS Entry 5736XX6. It will operate under either DOS or DO3/V3, with CICS Entry running either virtual or real. The function of this CICS task is to display on a 3270 Model 2 terminal all the critical statistics, sizes and counters in a CICS Entry system. It can be used as a task to validate the initial generation of a CICS system. It can be used to monitor the effect of changes to a generated CICS system. It eliminates difficult searching through memory dumps or lenghty calculations to determine the size of the various components of CICS. Once a system is successfully installed, this task can be used to dynamically monitor system activity and parameters. For example, it is possible from a terminal to determine the current settings of things such as max tasks or the storage cushion. Any significant parameters that are not at normal value such as max tasks or the storage cushion. Any significant parameters that are not at normal value such as "dump count" not are displayed in high intensity mode on the 3270. An existing PDP, 5798-AXR CICS Dynamic Map, does not support DOS/CICS Entry. This proposed FDP would compliment the existing CICS FDP/IUP programs. This Availability Notice contains complete ordering information for the Field Developed Program and all its related documentation, for management and data processing personnel who are prospective users of the program and others who require information concerning it. Flyer, 4 pages /////5798-CBZ

SB21-1448

CICS/ENTRY SYSTEM STATISTICS FDP 5798-CBZ DESCRIPTION/OPERATIONS This 12 page document, written in Assembly

This 12 page document, written in Assembler, describes the capabilities of the FDP and the programs of the CICS/Entry System Statistics.

capabilities of the FDP and the programs of the CICS/Entry System Statistics. This FDP operates as a standard task under CICS DOS Entry 5736XX6. It will operate under either DOS or DOS/VS, with CICS Entry running either virtual or real. The function of this CICS task is to display on a 3270 Model 2 terminal all the critical statistics, sizes, and counters in a CICS Entry system. It can be used as a task to validate the initial generation of a CICS system. It can be used to monitor the effect of changes to a generated CICS system. It eliminates difficult searching through memory dumps or lenthy calculations to determine the size of the various components of CICS. Once a system is successfully installed, this task can be used to dynamically monitor system activity and parameters. For example, it is possible from a terminal to determine the current settings of things such as max tasks or the storage cushion. Any significant parameters that are not at normal value such as "dump count" not 0 are displayed in high intensity mode on the 3270. An existing FDP, 5796-AXK CICS Dynamic Map, does not support DOS/CICS Entry. This proposed FDP would compliment the existing CICS FD/JUP programs. This Program Description/Operations Manual provides the user with sufficient information to understand, install and successfully use the program. Manual, 12 pages

Manual, 12 pages /////5798-CBZ

GB21-1498

-1498 <u>CICS/VOLUME TEST FACILITY - FDP 5798-CDJ, NOTICE</u> This document, written in Assembler, describes the purpose and highlights of CICS/VOlume Test Facility. CICS Volume Test Facility provides the user with the capability to stress his total teleprocessing system in a production-like environment. The need for volume testing when undertaking changes in terminals, in network configuration, in central hardware systems, in control programs, or in applications is answered by this FDP. When the Volume Test Facility is installed, the user will be able to use his own terminals and communications network and/or simulated facilities without the need for manning the physical terminals. He will use his own application and control programs during the test. He will be able to control the transaction rate, receive feedback on test progress during the test, and change testing parameters dynamically. Statistics in printed form are provided at the conclusion of the test. Each test can be controlled by a single analyst and can be repeated. This Availability Notice contains complete ordering information for the Program and all its related documen-tation, for management and data processing personnel who are prospective users of the program and others who require information concerning it. Availability Notice, 4 pages /////5798-CDJ

SB21-1499

CICS/VOLUME TEST FACILITY - FDP 5798-CDJ DESCRIPTION/ OPERATIONS

This document, written in Assembler, describes the capabil-ities of the FDP and the programs of the CICS/Volume Test Facility.

The solution of the rest and the programs of the close volume lest facility. CICS Volume Test Facility provides the user with the ca-pability to stress his total teleprocessing system in a pro-duction-like environment. The need for volume testing when undertaking changes in terminals, in network configuration, in central hardware systems, in control programs, or in applications is answered by this FDP. When the Volume Test Facility is installed, the user will be able to use his own terminals and communications network and/or simulated facilities without the need for manning the physical terminals. He will be able to collect test data during normal production. He will use his application and control programs during the test. He will be able to control the transaction rate receive feedback on test progress during the test, and change testing parameters dynamically. Statistics in printed form are provided at the conclusion of the test. Each test can be controlled by a single analyst and can be repeated. This Program Description/Operations Manual provides the user with sufficient information to understand, install and

user with sufficient information to understand, install and successfully use the program. Manual, 156 pages /////5798-CDJ

-1504 <u>CICS NETWORK ACTIVITY SIMULATOR - PDP 5788-CCH, NOTICE</u> This document, written in Assembler, describes the purpose and highlights of CICS Network Activity Simulator. This Field Developed Program provides a means of using sequential input support of CICS while introducing delays between messages that would simulate the input messages through a terminal or line. Multiple streams could simulate a multi-line configuration allowing for a controlled rate of messages being processed. Thus by bending the system's resources, the user is able to measure impact on response time, paging, utilization, etc., by comparative analysis. This Availability Notice contains complete ordering information for the Program and all its related documen-

tation, for management and data processing personnel who are prospective users of the program and others who require information concerning it. Availability Notice, 4 pages /////5798-CCH

SB21-1505

CICS NETWORK ACTIVITY SIMULATOR - FDP 5798-CCH, DESCRIPTION/ OPERATIONS This document, written in Assembler, describes the capabi-ities of the FDP and the programs of the CICS Network Activ-

ities of the FDP and the programs of the CICS Network Activ-ity Simulator. This Field Developed Program provides a means of using sequential input support of CICS while introducing delays between messages that would simulate the input messages through a terminal or line. Multiple streams could simulate a multi-line configuration allowing for a controlled rate of messages being processed. Thus by bending the system's resources, the user is able to measure impact on response time, paging, utilization, etc., by comparative analysis. This Program Description/Operations Manual provides the user with sufficient information to understand, install and successfully use the program. Manual, 126 pages

Manual, 126 pages

GB21-1507

CICS PLOT-FDP 5798-CCG, NOTICE This document, written in Assembler, describes the purpose and highlights of CICS PLOT.

and highlights of CICS PLOT. This Field Developed Program allows the CICS/VS user to manage the static storage requirements of CICS/VS and to optimize the real storage demands of the CICS system. The product displays both the virtual composition of the CICS/V3 partition and the real storage residency of the virtual pages. It will also provide a working set summary which displays the total storage requirements for the resident operating system and the CICS/VS partition. This Availability Notice contains complete ordering information for the Program and all its related documen-tation, for management and data processing personnel who are prospective users of the program and others who require information concerning it. Availability Notice, 4 pages

Availability Notice, 4 pages

SB21-1508

-1508 <u>CICS PLOT - FDP 5798-CCG, DESCRIPTION/OPERATIONS</u> This document written in Assembler, describes the capabilities of the FDP and the programs of the CICS PLOT. This Field Developed Program allows the CICS/VS user to manage the static storage requirements of CICS/VS and to optimize the real storage demands of the CICS system. The product displays both the virtual composition of the CICS/VS partition and the real storage residency of the virtual pages. It will also provide a working set summary which displays the total storage requirements for the resident operating system and the CICS/VS partition. This Program Description/Operations Manual provides the user with sufficient information to understand, install and successfully use the program. Manual, 58 pages /////5798-CCG

GB21-1510

-1510 <u>VANDL-1 - DL-I DATABASE UTILIFY - FDP 5798-CDH, NOTICE</u> This 2 page document, written in Assembler, describes the purpose and highlights of VANDL-1 DL/I Database Utility. This Field Developed Program provides VANDL-1 and DL/I users with a quick, efficient technique for generating data base back-up tapes and for restoring to disk from tape. Up to eight VANDL-1 or fifteen DL/I data bases may be copied in a single execution. In addition, the programs have been developed to assist users in converting from VANDL-I to DL/I since a tape copied from a VANDL-1 data base may be used to restore to a DL/1 database. This Availability Notice contains complete ordering information for the Field Developed Program and all its related documentation, for management and data processing personnel who are prospective users of the program and others who require information concerning it. Availability Notice, 2 pages /////5788-CDH

SB21-1511

VANDL-1 - DL/I DATABASE UTILITY - FDP 5798-CDH, <u>DESCRIPTION/OPERATIONS</u> This 16 page document, written in Assembler, describes the capabilities of the FDP and the programs of the VANDL-1 -DL/I Database Utility.

DL/I Database Utility. This Field Developed Program provides VANDL-I and DL/1 users with a quick, efficient technique for generating data base back-up tapes and for restoring to disk from tape. Up to eight VANDL-1 or fifteen DL/I data bases may be copied in a single execution. In addition, the programs have been developed to assist users in converting from VANDL-1 to DL/I since a tape copied from a VANDL-1 data base may be used to restore to a DL/I database. This Program Description/Operations Manual provides the

This Program Description/Operations Manual provides the user with sufficient information to understand, install and successfully use the program. Manual, 16 pages

GB21-1504

LB21-1512

VANDL-1 DL/I DATA BASE UTILITY, FDP 5798-CDH SYSTEMS

VANUO_1 22_2 _____ SUIDE PDP 5798-CDH This 13 page document, written in Assembler, describes the steps necessary to modify the VANDL-1 - DL/I Database

Utility. This Field Developed Program provides VANDL-1 and DL/I This Field Developed Program provides VANDL-1 and DL/I users with a quick, efficient technique for generating data base back-up tapes and for restoring to lisk from tape. Up to eight VANDL-1 or fifteen DL/I data bases may be copied in a single execution. In addition, the programs have been developed to assist users in converting from VANDL-1 to DL/I since a tape copied from a VANDL-1 database may be used to restore to a DL/I database. This systems guide provides the Systems Analyst with the necessary information on the design, logic and coding of the system to enable him to make modifications, diagnose program errors and perform program maintenance.

Systems Guide, 13 pages SLSS - ORDER NO. SUBSCRIPTION ONLY

GB21-1513

POWER/VS AND PERFORMANCE ANALYZER FDP 5798-CDG, NOTICE This 8 page document, written in COBOL/Assembler, describes the purpose and highlights of POWER/VS Cost and Performance

This 8 page document, written in COBOL/Assembler, describes the purpose and highlights of POWER/VS Cost and Performance Analyzer. POWER/VS provides accounting records which contain important information concerning system utilization. The FOP reads these records and generates summary reports which should prove to be of significant benefit to data processing management. Reports include Execution (CPU), I/O Device Acitvity, RJR, and a Cost Analysis report based on user-specified cost figures. The FDP provides the facility to accumulate daily information for monthly reports. A user modification and/or addition may be developed to use these summary records for monthly billing. The POWER/VS Cost and Performance Analyzer will provide Valuable operating information to Data processing and Operation Managers. System tuning will be possible by using the Performance Report to change placements of high activity files and indicate where excessive time and resources are used. From the Monthly Cost Analysis (which may be rouse the data needed is available in a tape or disk record and need only be processed against the users customer data as bills are printed. This Availability Notice contains complete ordering information for the Field Developed Program and all its related documentation. for management and data processing

This Availability Notice contains complete ordering information for the Field Developed Program and all its related documentation, for management and data processing personnel who are prospective users of the program and others who require information concerning it. Availability Notice, 8 pages /////5798-CDG

SB21-1514

POWER/VS COST AND PERFORMANCE ANALYZER - FDP 5798-CDG,

-1514 <u>POWER/VS COST AND PERFORMANCE ANALYZER = FDP 5798-CDG,</u> <u>DESCRIPTION/OPERATIONS</u> This 71 page document, written in COBOL/Assembler, describes the capabilities of the FDP and the programs of the POWER/VS Cost and Performance Analyzer. POWER/VS provides accounting records which contain important information concerning system utilization. The FDP reads these records and generates simmary reports which should prove to be of significant benefit to data processing management. Reports include Execution (CPU), I/O Device Activity, RJE, and a Cost Analysis report based on user-specified cost figures. The FDP provides the facility to accumulate daily information for monthly reports. A user modification and/or addition may be developed to use these summary records for monthly billing. The POWER/VS Cost and Performance Analyzer will provide Valuable operating information to Data Processing and Operation Managers. System tuning will be possible by using the Performance Report to change placements of high activity files and indicate where excessive time and resources are used. From the Monthly Cost Analysis (which may be rout at any desired frequency), a more enlightened view of computer costs may be obtained. Billing is facilitated because the data needed is available in a tape or disk record and need only be processed against the users customer data as bills are printed. This Program Description/Operations Manual provides the

only be processed against the users customer data as bills are printed. This Program Description/Operations Manual provides the user with sufficient information to understand, install and successfully use the program. Manual, 71 pages /////5798-CDG

LB21-1515

POWER/VS COST & PERFORMANCE ANALYZER, FDP 5798-CDG SYSTEMS GUIDE

This 21 page document, written in COBOL/Assembler, describes the steps necessary to modify the POWER/VS Cost and Performance Analyzer.

Performance Analyzer. POWER/VS provides accounting records which contain important information concerning system utilization. The FDP reads these records and generates summary reports which should prove to be of significant benefit to data processing management. Reports include Execution (CPU), I/O Device Activity, RJE, and a Cost Analysis report based on user-

164

specified cost figures. The FDP provides the facility to accumulate daily information for monthly reports. A user modification and/or addition may be developed to use these summary records for monthly biling. The POWER/VS Cost and Performance Analyzer will provide operation Managers. System tuning will be possible by using the Performance Report to change placements of high activity files and indicate where excessive time and resources are used. From the Monthly Cost Analysis (which may be run at any desired frequency), a more enlightened view of computer costs may be obtained. Billing is facilitated because the data needed is available in a tape or disk record and need only be processed against the users customer data as bills are printed.

This systems guide provides the Systems Analyst with the necessary information on the design, logic and coding of the system to enable him to make modifications, diagnose program errors and perform program maintenance. Manual, 21 pages SLSS - ORDER NO. SUBSCRIPTION ONLY

GB21-1546

-1546 <u>1400 COMPATABILITY ACCESS ROUTINE - FDP 5798-CDB, NOTICE</u> This 4 page document, written in Assembler, describes the purpose and highlights of 1400 Compatability Access Routine. Through the use of this Field Developed Program a system/370 COBOL or Assembler Language program can access disk data files which are in the 1400 Emulator format. The FDP does not require the use of the 1400 Emulator, therefore, orderly conversion of 1400 emulated applications to System/370 native mode operations under DOS/VS is possible. The FDP supports 1311, 1301 and 1405 type files emulated on a 3330 or 3340 Direct Access Storage Device. Data files can be in the track or sector format and in either move or load mode. This Availability Notice contains complete ordering information for the Field Developed Program and all its related documentation, for management and data processing personnel who are prospective users of the program and others who require information concerning it. Availability Notice, 4 pages /////5798-CDB

/////5798-CDB

SB21-1547

-1547 <u>1400 COMPATABLIITY ACCESS ROUTINE - FDF 5798-CDB,</u> <u>DESCRIPTION/OPERATIONS</u> This 20 page document, written in Assembler, describes the capabilities of the FDP and the programs of the 1400 Compatability Access Routine. Through the use of this Field Developed Program a System/370 COBOL or Assembler Language program can access disk data files which are in the 1400 Emulator format. The FDP does not require the use of the 1400 Emulator, therefore, orderly conversion of 1400 emulated applications to System/370 native mode operations under DOS/VS is possible. The FDP supports 1311, 1301 and 1405 type files emulated on a 3330 or 3340 Direct Access Storage Device. Data files can be in the track or sector format and in either move or load mode. This Program Description/Operations Manual provides the user with sufficient information to understand, install and successfully use the program. Manual, 20 pages /////5788-CDB

GB21-1566

SY 370 RPG II ANALYSIS AND DOCUMENTATION AID - 5798-CDL, NOTICE This 4 page document, written in RPG II, describes the purpose and highlights of S/370 RPG II Analysis and Documentation Aid. This RDP consists of two groups of programs and sort

Documentation Ald. This FDP consists of two groups of programs and sorts which produce six different documentation/trouble shooting aids. The first group produces field and indicator cross-references on an individual RPG II program. The second group uses as its input data all of the customer's RPG II source decks from which it produces cross-reference analyses and field usage and documentation concerning programs, files and field usage

and documentation concerning programs, files and field use in the users system. This Availability Notice contains complete ordering information for the Field Developed Program and all its related documentation, for management and data processing personnel who are prospective users of the program and others who require information concerning it. Availability Notice, 4 pages /////5798-CDL

SB21-1567

-1567 <u>S/370 RPG II ANALYSIS AND DOCUMENTATION AID - FDP 5798-CDL, DESCRIPTION/OPERATIONS</u> This 45 page document, written in RPG II, describes the capabilities of the FDP and the programs of the S/370 RPG II Analysis and Documentation Aid. This FDP consists of two groups of programs and sorts which produce six different documentation/trouble shooting aids. The first group reduces field and indicator programs

which produce six different documentation/trouble shooting aids. The first group produces field and indicator cross-references on an individual RPG II program. The second group uses as its input data all of the customer's RPG II source decks from which it produces cross-reference analyses and documentation concerning programs, files, and field usage in the users system. This Program Description/Operations Manual provides the analyses

user with sufficient information to understand, install and Manual, 45 pages /////5798-CDL

LB21-1568

-1568 <u>S/370 RPG II ANALYSIS AND DOCUMENTATION AID - FDP 5798-CDL,</u> <u>SYSTEMS GUIDE</u> This 10 page document, written in RPG II, describes the steps necessary to modify the S/370 RPG II Analysis and Documentation Aid. This FDP consists of two groups of programs and sorts which produce six different documentation/trouble shooting aids. The first group produces field and indicator cross-references on an individual RPG II program. The second group uses as its input data all of the customer's RPG II source decks from which it produces cross-reference analyses and documentation concerning programs, files and field usage in the users system.

and documentation concerning programs, files and field usage in the users system. This systems guide provides the Systems Analyst with the necessary information on the design, logic and coding of the system to enable him to make modifications, diagnose program errors and perform program maintenance. Manual, 10 pages SLSS - ORDER NO. SUBSCRIPTION ONLY

3B21-1581

1361 IMS MONITOR SUMMARY AND SYSTEMS ANALYSIS PROGRAMS - FDP 5798-CDT, NOTICE This document, written in ALC, describes the purpose and highlights of IMS Monitor Summary and Systems Analysis

Programs

Highlights of IMS Monitor summary and systems Analysis Programs. The IMS Monitor Symmary and System Analysis Program (IMSASAP) is a set of programs designed to process DFSTRAPC output data from either IMS DC Monitor (Field Developed Pro-gram Number 5798-BDF) or IMS/VS Monitor (IMS/VS 1.0.1). It uses a subset of data collected by DFSTRAPC to produce several selectable, additional monitor type reports designed to fill the need of management, system analysts and pro-grammers. The IMSASAP System output enables the user to analyze and adjust the parameters of a IMS On-Line System for optimum operations and performance. This Availability Notice contains complete ordering information for the Field Developed Program and all its related documentation, for management and data processing personnel who are prospective users of the program and others who require information concerning it. Availability Notice, 6 pages /////5798-CDT

SB21-1582

-1582 IMS MONITOR SUMMARY AND SYSTEMS ANALYSIS PROGRAMS - FDP 5798-CDT, DESCRIPTION/OPERATIONS This document, written in ALC, describes the capabilities of the FDP and the programs of the IMS Monitor Summary and Systems Analysis Programs. The IMS Monitor Summary and System Analysis Program (IMSASAP) is a set of programs designed to process DFSTRAPC output data from either IMS DC Monitor (Field Developed Pro-gram Number 5798-BDF) or IMS/VS Monitor (IMS/VS 1.0.1). It uses a subset of data collected by DFSTRAPC to produce several selectable, additional monitor type reports designed to fill the need of management, system analysts and pro-grammers. The IMSASAP System output enables the user to analyze and adjust the parameters of a IMS On-Line System for optimum operations and performance. This Program Description/Operations Manual provides the user with sufficient information to understand, install and successfully use the program.

GB21-1586

INS DICTIONARY SYSTEM ENHANCEMENTS - FDP 5798-CEE, NOTICE This document, written in Assembler, describes the purpose and highlights of IMS Dictionary System Enhancements. The following are enhancements to be included in this

product.

- COBOL-IN Character String-Scan

Character String-Scan
 Copy function
 Delete from command
 SEG-REPORT to show SEG-DBS intersection data. This Availability Notice contains complete ordering information for the Field Developed Program and all its related documentation, for management and data processing personnel who are prospective users of the program and others who require information concerning it. Availability Notice, 4 pages

SB21-1587 IMS DICTIONARY SYSTEM ENHANCEMENTS - FDP 5798-CEE, DESCRIPTION/OPERATIONS

GCB8

This document, written in Assembler, describes the capabil-ities of the FDP and the programs of the IMS Dictionary Sys-tem Enhancements.

- The following are enhancements to be included in this product.
 - Improved messages for structures out ο
- Improved messages for structures out
 Indented COBOL Structures
 Global status, language, occurrence number
 On-line audit trail
 Improved on-line supports
 Assembly language components
 Syntax flush control
 Other enhancements will be announced when available.

 - 0 COBOL-IN
- COBOL-IN
 Character String-Scan
 Copy function
 Delete from command
 SE3-REPORT to show SEG-DBS intersection data. This Program Description/Operations Manual provides the user with sufficient information to understand, install and successfully use the program.

Manual, 59 pages

GB21-9893

VM/SGP STATISTICS GENERATING PACKAGE, REPORT BROCHURE - <u>IUP 5796-PDD</u> This manual provides some sample reports produced using

VM/SGP. These reports will serve to indicate the types of detail which may be presented in report form by using this IUP. The use of the VM/SGP "language" is also shown for each report illustrated. Manual /////5796-PDD

GB21-9949

-9949 <u>IBM CUSTOMER INFORMATION FDP/IUP REFERENCE SUMMARY</u> This informative booklet is intended for customer use and reflects the most recent inventory of available FDP's and IUP's. It contains program numbers, prices, and order numbers of customer-available docuemnts supporting home-is of customer-available docuennts those programs. Booklet, 3 5/8 x 8 1/2 inches, 26 pages 360,370//20///

GCB4-5104

05/VS1 <u>MASTER INDEX</u> Master index for OS/VS1. Microfiche SLSS - ORDER NO. SUBSCRIPTION ONLY

LCB6-3772

-3772 <u>IBM SYSTEM/360 OS ASSEMBLER H - PROGRAM NUMBER 5734-AS1</u> The IBM System/360 Operating System Assembler H 5734-AS1 is an assembler language processor that extends the basic assembler language and the macro and conditional-assembly language. It is designed to perform high-speed assemblies on IBM System/360, Models 40 and larger, that have at least 256K bytes of main storage. Microfiche, 84 cards SLSS - ORDER NO. SUBSCRIPTION ONLY

GCB 8-6796

1BM 2947-4 CHECK COLLECTION CONTROLLER (RPQ #888264) SEQUENTIAL ACCESS METHOD (CSAM) MAIN MODULE-DOS MICROFICHE LISTING, PROG. NO. 5799-WAF Assembly Program Listing for the Main Module of Program 5799-WAF. Data Management and I/O Routines for the 2947-4. Microfiche SLSS - ORDER NO. SUBSCRIPTION ONLY

GCB 8-6797

 IBM 2947-4
 CHECK COLLECTION CONTROLLER (RPQ #888264)

 SEQUENTIAL ACCESS METHOD (CSAM) ERR MODULE-DOS

 MICROFICHE LISTING - PROGRAM NUMBER 5799-WAF

 Assembly Program Listing for the Error Recovery

 Routine/Procedures Module of Program 5799-WAF.

 Microfiche SLSS - ORDER NO. SUBSCRIPTION ONLY

GCB 8-6798

-0/98 <u>IBM 2947-4 CHECK COLLECTION CONTROLLER (RPO #888264)</u> <u>SEQUENTIAL ACCESS METHOD (CSAM) MAIN MODULE-OS</u> <u>MICROFICHE LISTING - PROGRAM NUMBER 5799-WAG</u> <u>Assembly Program Listing for the Main Module of Program</u> 5799-WAG. Data Management and I/O Routines for the 2947-4. Microfiche SLSS - ORDER NO. SUBSCRIPTION ONLY

Manual, 78 pages /////5798-CDT

GCB8-6799 IBM 2947-4 CHECK COLLECTION CONTROLLER (RPQ #888264) SEQUENTIAL ACCESS METHOD (CSAM) ERR MODULE-OS MICROFICHE LISTING - PROGRAM NUMBER 5799-WAG Assembly Program Listing for the Error Recovery

Routine/Procedures Module of Program 5799-WAG. Microfiche SLSS - ORDER NO. SUBSCRIPTION ONLY

SC09-0007

-0007 VANDL-1 PRPO DESCRIPTION AND OPERATION MANUAL (VANCUVER DATA LANGUAGE ONE) - PROGRAM NUMBER 5799-AEY This manual provides a general introduction to VANDL-1 which consists of processing modules designed to facilitate the implementation of small to medium data bases under DOS. DP Manual, 228 pages SLSS - ORDER NO. SUBSCRIPTION ONLY

GC19-0004

 -0004
 SLSS

 IBM_SYSTEM/370
 INSTALLATION MANUAL -- PHYSICAL PLANNING
 SLSS

 Contains information necessary for planning the physical
 installation of the IBM System/370 in World Trade countries.
 GC20-1668

 It includes floor planning information, as well as
 DATA
 PLATA

 electrical environmental, and structural requirements.
 This

 Detailed cable charts are provided.
 equil

 SLSS - ORDER NO. SUBSCRIPTION ONLY
 and

GC20-1618

-1618 <u>NUMBER SYSTEMS - STUDENT TEXT</u> This IBM student text on number systems presents a brief review of the principles of positional notation, as applied to the binary and hexadecimal systems of notation. The publication covers the operations of binary and hexadecimal arithmetic, decimal-binary - hexadecimal base conversion, and the principles of base and base-minus-one complementation. Student Text, 32 pages SLSS - ORDER NO. SUBSCRIPTION ONLY

SC20-1637

-1637 <u>A GUIDE TO PL/I FOR FORTRAN USERS: STUDENT TEXT</u> This manual is an introductory guide to PL/I written especially for those who have a working knowledge of FORTRAN II or IV. No particular machine implementation of FORTRAN or PL/I has been assumed. Part 1 gives a broad survey of PL/I. A sample program illustrating some of the principle features of the language is explained step by step. Part 2 gives sufficient detail for the user to be able to write a straightforward program for himself. It is not a rigorous exposition. Examples have been used to clarify the text. The terminology used is intended to be that which is familiar to a FORTRAN user Part 3 describes concepts not familiar to FORTRAN users, although some of them are familiar to those who know COBOL or ALGOL. Where references to COBOL or ALGOL will help readers who know these languages, the reference is made, but the explanation is also given in full for those who do not. This guide does not attempt to cover all the features

Thise who do not. This guide does not attempt to cover all the features of the language. Many facilities have not been mentioned at all, and some of the statements and features have not been explained in full detail. Student Text, 38 pages SLSS - ORDER NO. SUBSCRIPTION ONLY

3020-1649

-1649 INTRODUCTION TO IBM DIRECT-ACCESS STORAGE DEVICES AND ORSANIZATION METHODS: STUDENT TEXT This text discusses the physical characteristics and capacities of the following Direct Access Storage Devices available for System/360 Models 25, 30, 44, 50, 65, 67, 75, and 85: 2301 Drum Storage 2302 Disk Storage 2311 Disk Storage Drive 2314 Direct Access Storage Facility 2321 Data Cell Drive The file organization methods and access methods provided for these devices by the IBM System/360 Operating System, the IBM System/360 Disk Operating System and the IBM System/360 Basic Operating System are also discussed. The uses of direct access storage, basic terminology, and the establishment of controls for a direct access system are other topics addressed by this text. Most of the chapters end with student exercises, answers to which may be found at the end of the manual. No attempt at completeness is made. Refer to the

No attempt at completeness is made. Refer to the publications listed in the Bibliography for additional Student Text, 120 pages SLSS - ORDER NO. SUBSCRIPTION ONLY

SC20-1651

-1651 <u>A SUIDE TO PL/I FOR COMMERCIAL PROGRAMMERS (STUDENT TEXT)</u> PL/I is a multipurpose, high-level programming language that enables the programming not only of commercial and scientific applications but also of real-time and systems applications. It also permits a programmer to use the full power of his computer in an efficient manner and to program applications in a relatively machine-independent fashion. This publication presents those features of PL/I that apply to commercial data processing. It does not restrict itself to a particular aspect of commercial data processing but attempts to discuss all features of PL/I that may be

used in the full spectrum of commercial applications. Student Text, 70 pages SLSS - ORDER NO. SUBSCRIPTION ONLY

GC20-1663

-1663 <u>OS (\$ OS/VS) DEVELOPMENT SUPPORT LIBRARIES: INSTALLATION</u> <u>MANAGEMENT TEXT</u> The purpose of this document is to illustrate how job control statements, cataloged procedures, and OS utilities can be used to create, use, and maintain a machine-readable program development support library system on direct access storage. The examples in the Text are based on OS/MVT Release 21.6 and OS/VS2 Release 1. Manual Manual

SLSS - ORDER NO. SUBSCRIPTION ONLY

1668 <u>DATA COMMUNICATIONS PRIMER:</u> <u>STUDENT TEXT</u> This manual is intended for the user of data processing equipment who has a need for data communications services. It introduces the reader to the world of data communications and enables him to approach the common carriers for competent, letailed, up-to-date information on facilities, specifications and tariffs to satisfy his needs. Student Text SLSS - ORDER NO. SUBSCRIPTION ONLY

GC20-1684

-1684 INTRODUCTION TO IBM DATA PROCESSING SYSTEMS: STUDENT TEXT This manual presents concepts and principals essential to a basic knowledge of computers. It is designed for use in training programs that serve as prerequisites for a detailed study of an IBM system. Covered in general terms are topics such as Data Representation, Storage Devices, CFW Functions, I/O Devices, Stored Program Principles, Programming Systems, Operating Systems, Conversion, and Procedural Controls. Reference to specific Systems is made to illustrate general principles. Manual, 112 pages SLSS - ORDER NO. SUBSCRIPTION ONLY

GC20-1686 <u>OCR IMPUT PREPARATION GUIDE FOR THE IBM 1287/1288 OPTICAL</u> <u>CHARACTER READERS</u> This manual is a guide to achieving acceptable input quality for IBM's 1287 and 1288. The topics stressed include sample document designs from several application areas, human factors considerations, document design specifications and procedures, a discussion of important considerations for each type of OCR input device, and a description of some OCR support services available to IBM customers. DP Techniques Manual, 86 pages 360,370//04//1287,1288/

GC20-1699

This glossary contains over 2,000 definitions of terms in the data processing field. It contains definitions

- The American National Standard Vocabulary for Infor-1.
- The American National Standard Vocabulary for Information Processing, published by the American National Standards Institute, Inc. (ANSI).
 The proposed American National Standard Vocabulary.
 The IBM Data Communications Glossary (GC20-1666).
 The IBM Glossary of Information Processing.
 Manual, 136 pages
 SLSS ORDER NO. SUBSCRIPTION ONLY

GC20-1729

-1/29 A <u>GUIDE TO THE IBM SYSTEM/370 MODEL 155</u> This guile presents hardware, programming systems, and other pertinent information about the IBM System/370 Model 155 that describes its significant new features and advantages. Features of a Model 155 II are indicated also. The contents are intended to acquaint the reader with the Model 155 and to be of benefit in planning for its installation. Manual, 192 pages 3155//01///

GC20-1730

-1730 <u>A GUIDE TO THE IBM SYSTEM/370 MODEL 165</u> This guide presents hardware, programming systems, and other pertinent information about the IBM System/370 Model 165 that describes its significant new features and advantages. Features of a Model 165 II are indicated also. The contents are intended to acquaint the reader with the Model 165 and to be of benefit in planning for its installation. Manual, 160 pages 3165//01///

GC20-1733 IBM 1287/1288 OCR ERROR RECOVERY GUIDE Discusses tools, techniques, and methods of importance for error recovery when planning, programming, and installing the IBM 1287 and IBM 1288 Optical Character Readers. Readers. Data Processing Technique Manual, 28 pages 360,370//04//1287,1288/

A GUIDE TO THE IBM SYSTEM/370 MODEL 145 This guide presents hardware, programming systems, and other pertinent information about the IBM System/370 Model 145 that describes its significant new features and advantages. The contents are intended to acquaint the reader with the Model 145 and to be of benefit in planning for its

installation. Associated with this guide are four optional supplements

- - (GC20-1752)

 - OS/Virtual Storage 2 Features Supplement D
 - (GC20-1753)
 - Virtual Machine Storage 2 Features Supplement (GC20-1757) 0

Manual, 264 pages 3145//01///

GC20-1738

-1/38 <u>A SUIDE TO THE IBM SYSTEM/370</u> MODEL 135 This guide presents hardware, programming systems, and other pertinent information about the IBM System/370 Model 135 that describes its significant new features and advantages. The contents are indented to acquaint the reader with the Model 135 and to be of benefit in planning for its installation.

Associated with this guide are three optional supplements that describe operating systems for the Model 135 that supports a virtual storage environment. Each supplement has its own form number and must be ordered individually, if required. Optional supplements are the following: o DOS/Virtual Storage Features Supplement

- (GC20-1756) OS/Virtual Storage 1 Features Supplement (GC20-1752)
- Virtual Machine Facility/370 Features Supplement 0 (GC20-1757)
- Manual, 316 pages 3135//01///

0

GC20-1739

ANOPRINTING CONSIDERATIONS FOR THE IBM 1287/1288 OPTICAL CHARACTER READERS This publication was written to help determine why handprinted characters reject or substitute, and to help define input problems related to character shape and size. Included is general information about handprinting consideration why characters reject or cubritiutto requirements and why characters reject or substitute. Varying character shapes and sizes are also included for reference purposes. Data Processing Techniques Manual, 40 pages 360,370//04//1287,1288/

GC 20-1750

-1750 IBM 3881 OPTICAL MARK READER - FORMS KIT This manual contains 41 forms designed for the IBM 3881 Optical Mark Reader. Along with each document is a brief description of the application and the use of the form with the IBM 3881. The forms are illustrated in two colors to aid with applications spanning several industries. All forms should be reviewed, as the data entry characteristics in one application are similiar to those of other applications in other industries. Manual, 88 pages 370,5410,5415//03//3881/

GC20-1751

I/JJ IEM <u>3881</u> <u>OPTICAL</u> <u>MARK READER SYSTEMS DESIGN GUIDE</u> This manual is a guide to the design of a data entry system using OMR. The material includes forms design, operations, and programming techniques. It is intended to be used both as an instruction guide and as a resource during systems installation design. Manual 370,5410,5415//04//3881/

GC20-1752

DS/VS1 FEATURES SUPPLEMENT (OPTIONAL SECTION FOR GC20-1734, GC20-1738, GC20-1754, OR GC20-1755) This supplement discusses OS/Virtual Storage 1 (OS/VS1) This supplement discusses OS/Virtual Storage 1 (OS/VS1) features and organization. Only concepts and functions of OS/VS1 that are new to and significantly different from those of OS MFT are presented in detail. Transition from OS MFT to OS/VS1 is discussed also. This supplement is an optional section that is designed to be inserted in tis entirety in any one of the following base publications, each of which contains the conceptual and System/370 hardware information required to understand the OS/VS1 discussion presented: O A guide to the IBM System/370 Model 135 GC20-1738 O A guide to the IBM System/370 Model 158 GC20-1754 O A guide to the IBM System/370 Model 168 (GC20-1755) Readers who possess more than one of the above base publications need add this module to only one of the

167

documents as the OS/VS1, information presented applies to System/370 Models 135, 145, 158 and 168 unless otherwise indicated in the text. The contents of this supplement and designed to acquaint the OS MFT knowledgeable reader with the new facilities and advantages of OS/VS1. are Manual, 90 pages //20///5741

GC20-1753

document as the OS/VS2 information presented applies to System/370 Model 145, 158, and 168 unless otherwise inidicated in the text. The contents of this supplement are designed to acquaint the OS MVT knowledgeable reader with the new facilities and the advantages of OS/VS2. Manual, 90 pages //20///5742

GC20-1754

-1754 <u>A GUIDE TO THE IBM SYSTEM/370 MODEL 158</u> This guide presents hardware, programming systems, and other pertinent information about the IBM System/370 Model 158 that describes its significant new features and advantages. Knowledge of the IBM System/370 Model 155 is assumed. Features common to Models 155 and 158 are indicated but not discussed in detail. The contents of the guide are intended to acquaint the reader with the Model 158 and to be of benefit in planning for its installation. Associated with this guide are four optional supplements that describe operating systems for the Model 158 that support a virtual storage environment. Each supplement has its own form number and must be ordered individually, if required. Optional supplements are the following: o DOS/Virtual Storage Features Supplement

- (GC20-1756)
 - OS/Virtual Storage 1 Features Supplement
 - (GC20-1752)
 - (GC20-1753)
 - Virtual Machine Facility/370 Features Supplement 0 (GC20-1757)

Manual, 120 pages 3158//01///

ο

o

GC20-1755

-1755 <u>A GUIDE TO THE IBM SYSTEM/370 MODEL 168</u> This guide presents hardware, programming systems, and other pertinent information about the IBM System/370 Model 168 that describes its significant new features and advantages. Knowledge of the IBM System/370 Model 165 is assumed. Features common to Models 165 and 168 are indicated but not discussed in detail. The contents of the guide are intended to acquaint the reader with the Model 168 and to be of benefit in planning for its installation. Associated with this guide are three optional supplements that describe operating systems for the Model 168 that support a virtual storage environment. Each supplement has its own form number and must be ordered individually, if required. Optional supplements are the following:

following:

- OS/Virtual Storage 1 Features Supplement, GC20-1752 OS/Virtual Storage 2 Features Supplement,
- o
- GC20-1753 Virtual Machine Facility/370 Features Supplement (GC20-1757) 0
- * Availability to be announced Manual, 118 pages

o

3168//01///

GC20-1756

GC20

-1756
<u>DOS/VIRTUAL STORAGE FEATURES SUPPLEMENT</u>
This supplement discusses DOS/Virtual Storage (DOS/VS)
features and origanization as of Release 29. Only concepts and functions of DOS/VS that are new to and significantly different from those of DOS Version 4 are presented in detail. Transition from DOS/VS is discussed also.
This supplement is an optional section that is designed to be inserted in its entirety in any one of the following base publications, each of which contains the conceptual add System/370 hardware information required to understand the DOS/VS discussion presented:
A Guide to the IBM System/370 Model 135 (Gc20-1738)
A Guide to the IBM System/370 Model 145 (Gc20-1734)
A Guide to the IBM System/370 Model 158 (Gc20-1734)
Bacies who possess more than one of the above base publications need add this supplement to only one of the documents as the DOS/VS information presented applies to other System/370 Models 135, 145, and 158 unless otherwise indicated in the text.
The contents of the supplement are designed to acquaint the DOS Version 4 knowledgeable reader with the new facilities and the advantages of DOS/VS.

Manual, 118 pages //20///5745

GC20-1757

-1757 <u>VIRTUAL MACHINE FACILITY/370 FEATURES SUPPLEMENT</u> This supplement discusses Virtual Machine Facility/370 (VM/370) features and organization. It assumes knowledge of System/370 hardware and an understanding of virtual storage concepts and terminology, virtual machine concepts, and dynamic address translation hardware, as discussed in each of the base publications for which this supplement can be ordered. The operating system concepts in general and any specific operating system that is to be sxecuted under control of VM/370, which is discussed in this supplement. Knowledge of Control Program 67/Cambridge Monitor System (CP-67/CMS) is not assumed. This supplement is an optional section that is designed to be inserted in its entirety in any one of the following base publications: O A Guide to the IBM System/370 Model 135 (GC20-1738)

base publications:
a Guide to the IBM System/370 Model 135 (GC20-1738)
a A Guide to the IBM System/370 Model 145 (GC20-1734)
a A Guide to the IBM System/370 Model 158 (GC20-1754)
a A Guide to the IBM System/370 Model 168 (GC20-1755)
Readers who possess more than one of the above base
publications need add this supplement to only one of the
documents since the VM/370 information presented applies to
System/370 Models 135, 145, 158, and 168 unless otherwise

System/3/0 Models 135, 145, 158, and 168 unless otherwise indicated in the text. The contents of this supplement are designed to acquaint the reader with the facilities and operation of VM/370. Types of installations that can benefit from the use of VM/370 and performance considerations are indicated also. Manual, 244 pages //20//5749 //20///5749

GC20-1760

IBM <u>3886</u> OPTICAL CHARACTER READER FORMS KIT This manual includes 30 forms designed for the 3886 and text describing the application. Forms are printed in two colors to illustrate design and use of forms in various industries. Manual 370//04//3886/

GC20-1767

-1767 <u>OPTICAL MARK READ/CARD PRINT APPLICATION SOLUTIONS IBM</u> <u>3504 and 3505 CARD READERS IBM 3525 CARD PUNCH</u> This manual contains brief descriptions of application solutions using the 3504/3525 Card Subsystem with System/370 Model 125 and the 3505/3525 Card Subsystem with System/370 of System/370. The application solutions highlights the Optical Mark Read feature on the card realer, and the Card

Optical Mark Read feature on the card reader, and the Card Print feature on card punch. The two-color card form samples accompanying the majority of application descriptions illustrate the variety of ways of using the card subsystem to solve data processing problems in many industries. Data printed in black within the sample cards simulates 3525 card printing. It is assumed that punched hole data will be contained in many of the application cards discussed, but the punched holes have not been represented in these illustrations. All card documents illustrated in this publication are reduced in physical size from the standard specifications for an 80-column card. Manual, 75 pages 370//13//3504,3505,3525/

GC20-1775

-1775 <u>CONCEPTS OF THE IBM 3800 PRINTING SUBSYSTEM</u> This manual is intended as a first reader for those users of printers who wish to take a quick look at the non-impact IBM 3800 Printing Subsystem, at its basic concepts, and at how these concepts lead to new functions that may offer different options in planning and operations. A check list is given as an aid in estimating differences in operating costs costs. System Manual

GC20-1800

370//03//3800/

The second secon

intended for anyone who is interested in VM/370. However, the reader should have a basic understanding of IBM data processing. VM/370 (Virtual Machine Facility/370) is an operating system that manages the resources of a single System/370 computer so that multiple computing systems (virtual machines) appear to exist. VM/370 consists of a Control Program (CP), which manages the real computer, a Conversational Monitor System (CMS), which is a general purpose conversational time-sharing system that executes in a virtual machine and a Remote Spooling Communications Subsystem (RSCS), which spools files to and from geographically remote locations. The first section of the publication is an introduction it describes what VM/370 can do. The second, third, and fourth sections describe the Control Program, Conversational Monitor System respectively. The appendixes include information about Recovery Management Support, system requirements, supported language processors and emulators, compatibility of VM/370 with CP-67/CMS, and VM/370-related publications for CMS users. This publication is a prerequisite for the VM/370 system library. Manual, 42 pages //20///5749

GC20-1801

IBM VIRTUAL MACHINE FACILITY/370 PLANNING AND SYSTEM <u>GENERATION GUIDE</u> This publication is intended for those responsible for the This publication is intended for those responsible for the planning and installation of a VM/370 system. It includes information on virtual machine concepts, operation considerations for a VM/370 installation. The IBM Virtual Machine Facility/370 Introduction, Order No. GC20-1800, is a prerequisite for understanding this publication. Manual, 249 pages //34//5749

GC20-1802

-1802 <u>IBM VIRTUAL MACHINE FACILITY/370 ASSEMBLER PROGRAMMER's</u> <u>GUIDE</u> <u>This</u> publication provides information on the use of Assembler language under the Conversational Monitor System (CMS). CMS, the time sharing component of the IBM Virtual Machine Facility/370 (VM/370), includes user macros which provide linkages to CMS functions. CMS also simulates certain Operating System macros. The publication also contains a section on programming considerations for programs and operating systems executing in the virtual machine environment of VM/370.

Manual, 104 pages // 21///5749

IBM VIRTUAL MACHINE FACILITY/370 BASIC LANGUAGE REFERENCE GC20-1803 MANUAL ACCENTIVISIO BASIC LANGUAGE REFERENCE. This publication describes the BASIC language facility of Virtual Machine Facility/370 (VM/370). It includes a precise description of the language as well as a guide to creating and running BASIC programs under the conversational Monitor System (CMS) of VM/370. Manual, 89 pages //23///5749

GC20-1804

-1804 <u>VIRTUAL MACHINE FACILITY/370: COMMAND LANSUAGE GUIDE FOR</u> <u>GENERAL USERS</u> The IBM Virtual Machine Facility/370 (VM/370) is a system that manages the resources of a single System/370 computer so that multiple computing systems appear to exist within it. Each such computing system is said to run in a virtual machine. VM/370 consists of: o A Control Program (CP), which controls the real computer and allows multiple computing systems to

- computer and allows multiple computing systems to run under its control. A Conversational Monitor System (CMS), which runs
- o

A Conversational Monitor System (CMS), which runs in a virtual machine under control of the Control Program and allows the user to operate his virtual machine from a remote terminal. CMS is a time-sharing system that provides a general-purpose conversational facility suitable for program development and problem solving.
 This publication gives you the basic information you need to use the CP and CMS command languages. The information is organized in two parts: usage information and reference information. In Part 1, the rules for using the command languages are discussed as well as information on virtual disks and CMS files. Part 2 contains descriptions of each of the commands available for general users. Manual, 452 pages

GC20-1805

-1805 IBM VIRTUAL MACHINE FACILITY/370 EDIT GUIDE This publication explains, for users of the Conversational Monitor System (CMS), how to use the CMS editor to create, peruse, or modify files. It contains descritpions of: o The EDIT command o The EDIT subcommands o The EDIT macros Examples are also included. IBM Virtual Machine Facility/370: Command Language User's Guide, Order No. GC20-1804, is a prerequisite for a thorough understanding and for the effective use of this publication. For titles and abstracts of associated publications, see the IBM System/360 and System/370 Bibliography Order No. GA22-6822. Manual, 59 pages Manual, 59 pages //36///5749

GC20-1806

-1806 IBM VIRTUAL MACHINE FACILITY/370 OPERATOR'S GUIDE This publication is intended for those responsible for the operation and administration of a VM/370 System. It includes operating information on system startup and shutdown, operator spooling commands, device attachment and detachment, and emergency recovery procedures. Also included are instructions for using special VM/370 System utilities, such as device formatting and allocation, and building directories. Manual, 142 pages //40///5749

GC20-1807

-1807 <u>VIRTUAL MACHINE FACILITY/370: SYSTEM PROSRAMMER'S GUIDE</u> This publication is intended for VM/370 system programmers. A debugging section describes the procedures, commands, and utilities useful in debugging and provides guidance in dump reading. A Control Program (CP) section describes how CP works and tells how to modify or better utilize CP. A Conversational Monitor System (CMS) section describes how CMS works, and describes in detail some special features of CMS. The last two sections describe telsprocessing support for VM/370: one section describes the IBM 3704 and 3705 Communications Controllers and the other describes the IBM 2780 Spool Remote Program. Refer to the latest System/360 and System/370 Bibliography, GA22-6822, for the titles and abstracts of related publications. Manual, 400 pages //36///5749

GC20-1808

VIRTUAL MACHINE FACILITY/370: SYSTEM MESSAGES This publication lists all the messages that may be encountered when using VM/370. Conditions that generate these messages are explained; the resulting system action is described, and appropriate responses for operators or terminal users are suggested. Messages produced by associated language processors are contained in the appropriate Systems Reference Library

publications.

Manual, 345 pages //40///5749

GC20-1809

IBM VIRTUAL MACHINE FACILITY/370 OLTSEP AND ERROR RECORDING GUIDE This publication is intended for the IBM Customer Engineer

(CE). The information in this book will aid the CE in performing hardware I/O maintenance from a virtual machine. It includes VM/370 concepts and data on error handling and recording, and describes how to run the Online Test Sections (OLTS) under OLTSEP. Manual, 170 pages //37///5749

3020-1810

IBM VIRTUAL MACHINE FACILITY/370 TERMINAL USER'S GUIDE This publication provides information required to access VM/370 via terminal devices. Topics discussed include: ess

- Terminal uevices. Topics discussed include: Terminal initialization Contacting VM/370 via common carrier facilities Gaining access to VM/370 Login Procedure Typing conventions Command environments 0 0
- 0
- õ
- 0
- Manual, 91 pages //40///5749

GC20-1811

- release.
- Ordering and distribution procedures for the 0

current release. Ma กมล 1 // 34///5749

GC20-1812

-1812 <u>IBM VIRTUAL MACHINE FACILITY/370: EXEC USER'S GUIDE</u> This publication is intended for those VM/370 users who want to use the Conversational Monitor System (CMS) EXEC procedure, using the CMS EXEC facilities and EXEC control statements, and building EXEC procedures. The reader should have an understanding of elementary programming techniques such as branches, loops, and loop control, as well as an understanding of CMS operating procedures, commands, and the CMS Editor. CMS Editor. Manual // 36///5749

GC20-1813

VIRTUAL MACHINE FACILITY/370: GLOSSARY AND MASTER INDEX This publication consolidates the indexes of publications in the IBM Systems Library for the IBM Virtual Machine Facility/370. It also provides a reading plan for these publications. The master index lists topics alphabetically, and refers to publications where these topics are discussed. The indexes of these publications list the same topics and refer to specific pages. Manual // 20///5749

GC20-1814

IBM VIRTUAL MACHINE FACILITY/370: RELEASE 2 PLANNING GUIDE PROGRAM NO. 5749-020 This publication describes the new devices and functions This publication describes the new devices and functions that will be supported in VM/370 Release 2. It is intended to enable VM/370 installation managers, system programmers, and system operators to plan for Release 2. It may also be of interest to general users of VM/370. The information in this publication is for planning purposes only. The publication IBM Virtual Machine Facility/370; Introduction, Order No. GC20-1800, is a prerequisite for understanding this publication. Manual, 64 pages //34///5749

GC20-1815

1815 <u>IBM VIRTUAL MACHINE FACILIFY/370: RELEASE 2 GUIDE</u> This publication describes what is new or changed for the current release of IBM Virtual Machine Facilty/370. It provides planning and implementation information for installation managers, system programmers, and IBM Field personnel. This publication describes: o New and changed System features and requirement o Changes to VM/370 publications for the current release

- release Modules added, deleted, or modified for the ο
- Ordering and distribution procedures for the current release о
- 0 VM/370 restrictions

Manual // 34/// 5749

GC 20-1816

This publication provides the users of the VM/370 Remote

Spooling Communications Subsystem (RSCS) with the information necessary to operate the RSCS virtual machine and supported remote terminals and stations. Topics

- o
- 0
- covered include: Devices supported by RSCS Line connection procedures Data transmission and reception RSCS operator commands ò
- ο
- Remote operator commands VM/370 user commands Error recovery procedures ο
- 0
- Manual, 116 pages / TP/ 30///5749

SC20-1845

APL/CMS INSTALLATION MANUAL, PROGRAMMING RPQ MF2608 - PROJ. NO. 5799-ALK This publication describes the procedures for the installa-

tion and support of APL/CMS. It discusses the generation of the APL command modules and the shared APL system, and the use of the optional APL Assist feature. Also included are descriptions of the APL/CMS library structure and the utility programs for converting APL/360 workspaces into APL/CMS workspaces.

The programming RPQ described in this manual, and all licensed materials available for it, are provided by IBM on a special quotation basis only, under the terms of the Li-cense Agreement for IBM Program Products. Your local IBM branch office can advise you regarding the special quotation and ordering precodures. and ordering procedures. Manual, 32 pages

SC 20-1846 APL/CMS USER'S MANUAL, PROGRAMMING RPQ ME2608 - PROG. NO. 5799-ALK

5799-ALK This publication describes APL/CMS. It also describes the APL/CMS auxiliary processors, which allow the APL program to perform input and output operations to disks, magnetic tapes, line printers, and other devices. The programming RPQ described in this manual, and all licensed materials available for it, are provided by IBM on a special quotation basis only, under the terms of the Li-cense Agreement for IBM Program Products. Your local IBM branch office can advise you regarding the special quotation and ordering procedures. Manual, 76 pages /////5799-ALK

GC20-8096

-8096 <u>INTRODUCTION TO DATA MANAGEMENT STUDENT FEXT</u> This publication is an introduction to the concepts of data management and information processing. It is intended to address both programmer and non-programmer. Fopics presented are Data Management and Information, Fields and Records, Data Storage Devices, Data Organization, Functions of Data Management, and Concepts of a Data Base System. Manual, 8-1/2 x 11, 60 pages SLSS - ORDER NO. SUBSCRIPTION ONLY

3021-5004

-5004 <u>OS DATA MANAGEMENT SERVICES AND MACRO INSTRUCTIONS FOR IBM</u> <u>1285/1287/1288</u> This publication defines and describes the data management macro instructions and services for the IBM Optical Readers. The macro instructions are used in the IBM System/360 Operating System Assembler language. The macro instruction descriptions and definitions apply to OS/MFT, OS/MVT, OS/V51, and OS/V52. For OS/MFT and OS/MVT, the corequisite publication is IBM System/360 Operating System: Assembler Language, GC28-6514; for OS/V51 and OS/V52, the corequisite publication is OS/V5 and DOS/V5 Assembler Language, GC33-4010.

GC33-4010. Manual, 48 pages 360,370//30//1285,1287,1288/

sc21-5005

THIS DOS RPG II LANGUAGE, PROG. NO. 5736-RG1 THIS PUBLICATION IS A PLANNING AID ONLY. It is intended for use prior to the availability of the DOS RPG II Compiler. The publication will be updated to become reference documentation when the RPG II language is available.

available. This publication contains the fundamentals of the RPG II language along with the RPG II language specifications for the IBM System/360 Disk Operating System. The DOS RP3 II compiler and generated program can be used for System/360 Models 25, 30, 40, 50, 65, and 75. Job setup information for compiling and executing an RP3 II program is also included in the piblication. Manual, 508 pages /////5736-RG1

GC21-5006

-5006 OS DATA MANAGEMENT SERVICES AND MACRO INSTRUCTIONS FOR IBM 1419/1275 This publication tells how to plan, write, and execute programs for the IBM 1419 Magnetic Ink Character Reader and the IBM 1275 Optical Character Reader under the MFT, WVT, VS1, and VS2 options of the operating system (OS). It is intended for system analysts, assembler language programmers, or other personnel who need information on how to use the 1419 or the 1275 under OS. The IBM 1419 and the IBM 1275 read, under control of a processing program, information transcribed on checks and other documents. They also sort these documents under program control. This publication describes device characteristics (such as document processing times) that the user must consider and the routines he must write to use the 1419 and the 1275 under OS. This description includes data management macro instructions needed, storage requirements for IBM-supplied 1419/1275 support routines, JCL requirements, iming considerations for various OS options, and sample user-written routines. Manual, 50 pages 360,370//30//1419,1275/

DOS IBM 1288 BASIC UNFORMATTED READ SYSTEM: A DATA CAPTURE UTILITY PROGRAM, PROG. NO. 5736-UT1 This publication is a reference manual designed to assist you in implementing data entry applications using the IBM 1288 Optical Page Reader. The data must be printed or typed in either USASCSOCR Size A or ISOOCR-A size 1 font in the unformated mode.

unformatted mode.

unformatted mode. This manual describes the control and functions of 1288 Basic Unformatted Read System, which include: o Input and output o Error handling routines o Job control language The program operates under the IBM System/360 Disk Operating System with either BATCH or Multiple Programming Support (MPS). (MPS).

Manual, 36 pages

SC21-5014

/////5736-UT1

-5014 <u>OS IEM 1288 BASIC UNFORMATTED READ SYSTEM: A DATA CAPTURE</u> <u>UTILITY PROGRAM, PROG. No. 5734-UT3</u> This publication is a reference manual designed to assist you in implementing data entry applications using the IEM 1288 Optical Page Reader. The data must be printed or typed in either USASCSOCR size A or ISO OCR size 1 font in the unformatted mode. This manual describes the control and functions of the 1288 Basic Unformatted Read System, which include: o Input and output o Error handling routines o Job control language The program operates under the IBM Operating System with: o MFT - multi-programming with a fixed number of tasks.

- tasks. o MVT - multi-programming with a variable number of MVT - must tasks. VS1 - virtual storage, 1. VS2 - virtual storage, 2. ο

0

Manual, 30 pages

GC 21-50 21

-JU21 IBM DOS RPG II GENERAL INFORMATION MANUAL <u>PROGRAM NUMBER 5736-RG1</u> This publication describes the basic RPG II functions and provides information on performance and compatibility. The DOS RPG II compiler and generated program can be used for System/360 Models 25, 30, 40, 50, 65, and 75. Manual, 32 pages /////5736-RG1

GC21-5028

19028 IBM DISK OPERATING SYSTEM RPG II PROGRAM PRODUCT SPECIFICATIONS PROGRAM NUMBER 5736-RG1 The Program Product Specifications (PPS) describe the warranted specifications of the subject Program Product. Specification sheet, 2 pages 260 270/224/Doc/204/Doc/204/D 360,370//28/DOS//

GC21-5052

19022 IBM DISK OPERATING SYSTEM RPG II AUTO REPORT FEATURE <u>GENERAL INFORMATION MANUAL - PROGRAM NUMBER 5736-RG1</u> This manual introduces the function of the DOS RPG II Auto Report Feature for potential customer management, customer analysts, and for IBM personnel involved in marketing this feature. Auto Penort is a DOS RPG II program product feature

Auto Report is a DOS RPG II program product feature. Auto Report is a DOS RPG II program product feature. This feature extends the capabilities of the PRG II language and aids the RPG II user by reducing the programming effort required to code and debug his application programs. This publication provides general descriptions of the four functions of the Auto Report Feature; discusses the compatibility and performance of Auto Report; and has an example showing an Auto Report job, from the coding needei to produce a report, to the specifications generated by Auto Report for that job, and finally to the report produced as output. Prerequisite publications are: o Concepts and Facilities for DOS and TOS (GC24-5030) o Introduction Manual, 15 pages /////5736-RG1

/////5736-RG1

SC21-5056

-5056
<u>IBM DOS RPG II AUTO REPORT FEATURE - REFERENCE MANUAL PROGRAM NUMBER 5736-RG1</u>
<u>This manual contains three types of information about the RPG II Auto Report Feature:</u>

Introductory and tutorial information on Auto Report for beginning users.
Reference information on Auto Report specifications for more experienced users.
Information on the internal operation of the Auto Report Feature is a program that operates prior to the RPG II compiler and that calls the compiler when it has finished processing. Auto Report generates complete RPG II output specifications, standard RPG II specifications, and a apecial statement that copies previously cataloged specification and sorting of input records prior to processing by the RPG II object program. Readers of this manual must have some knowledge of RPG II.

п. Manual, 100 pages /////5736-RG1

GC21-5067 PROGRAM PRODUCT FUNCTIONAL DESCRIPTION FOR IBM DOS 1288 BASIC UNFORMATTED READ SYSTEM - PROGRAM PRODUCT NUMBER 5736-UTI This flyer describes the IBM 1288 Basic Unformatted Read System for use with the Disk Operating System.

Flyer, 1 page 360,370//32/DOS/1288/

170

SC 21-5013

GC21-5068

PROBRAM PRODUCT FUNCTIONAL DESCRIPTION FOR IBM 1288 BASIC UNFORMATTED READ SYSTEM (MFT/MVT/VS1/VS2) PROG. NO. 5734-UT3 Describes the IBM 1288 Basic Unformatted Read System for use with the Operating System. Flyer, 1 page 360,370//32/05,0TSO,0ASP,CALL/1288/

GC21-5071 <u>IBM 3740 BTAM/TCAM PROGRAMMER'S GUIDE</u> This publication describes the access method facilities and macro instructions required to write an application program that defines, activates, and controls a 3741 Model 2 and Model 4 Data Station or a 3747 Data Converter. It contains ID verification and error recovery procedures, line control sequences, sample programs for BTAM and TCAM, and teleprocessing reference material. This publication is intended for programmers who have a knowledge of teleprocessing, basic assembler, and data management techniques.

Manual, 72 pages //30//3741,3747/

GC21-5072

DOS/VS SYSTEM INFORMATION FOR IBM 3540 DISKETTE INPUT/OUTPUT

DUNIT Application Programmers it discusses the DOS/VS programming support provided for the IBM 3540 Diskette Input/Output Unit with special emphasis on converting card-input programs to diskette-input. A working knowledge of DOS/VS system concepts is a prerequisite to using this publications. In addition, a basic knowledge of the 3540 and the IBM diskette are assumed. The following publications should be used in conjunction with this manual: IBM 3540 Diskette Input/Output Unit Operator's Guide and Programmer's Reference, GA21-9197 The IBM Diskette for Standard Data Interchange, GA21-9182.

GA21-9182.

Manual, 32 pages 370//08//3540/

GC21-5097

-5097 OS AND OS/VS PROGRAMMING SUPPORT FOR THE IBM 3505 CARD READER AND IBM 3525 CARD PUNCH This reference manual describes the OS and OS/VS support for the 3505 Card Reader and 3525 Card Punch and the optional features for both devices. The manual is divided into three sections: 3505 Card Reader, 3525 Card Punch, and Appendixes. Descriptions of related publications can be found in the IBM System/360 and System/370 Bibliography, GA22-6822. Manual, 60 pages 370//30//3505,3525/

3021-7514

-7514 <u>INTRODUCTION TO RPG II</u> The purpose of this manual is to teach the RPG II programming language. The manual is written not only for the person who has some previous knowledge of computer programming, but also for the person who knows little or nothing about data processing. The first chapter is solely for the beginner. It contains basic information about computers and data processing. The remainder of the book explains the RPG II specifications and the RPG II specifications sheets. Many job-related examples are used to show how the RPG II specifications apply to a real situation. The manual concludes with a sample job, which summarizes the duties of an RPS II programmer. After completing this manual, the reafer should be able to use the various systems reference manuals to write basic RP3 II programs. Tutorial, 150 pages 3,32,360,370//28///

GC22-7004

FIGH SYSTEM/370 INSTALLATION MANUAL -- PHYSICAL PLANNING Contains information necessary for planning the physical installation of the IBM System/370 in the United States. It includes floor planning information, as well as electrical, environmental, and structural requirements. Detailed cable charts are provided. Manual, 400 pages 370//15///

GC24-3337

-3337 OS RPG LANGUAGE SPECIFICATIONS, PROG. NO. 360S-RG-038 This reference publication contains fundamentals of RPG programming and language specifications for the IBM System/360 Operating System RPG. Also included is the job setup information for executing RPG. Manual, 8-1/2 x 11, 348 pages 360,370//28/OS,OTSO,OASP,CALL//

GC24-5082

DOS TO OS/MFT, OS/MVT, OR OS/VS1 MANAGEMENT PLANNING GUIDE This publication is a planning guide only. It is intended for use by installations planning to make the transition from the Disk Operating System (DOS) to the Operating System

(OS/MFT, OS/MVT, or OS/VS1). It is designed to assist management in preparing a total plan for the transition

This guide includes suggestions for management consideration that cover creation of a planning committee, planning for short and long-term objectives, staff education, organizational and operational considerations, standards, system planning, and program and file revision considerations.

For implementation information on the transition from DOS see Dos to OS Implementation Guide, GC24-6000 or DOS to OS/VS1 Implementation Guide, GC24-5095. Manual, 28 pages 370//34/DOS//

GC24-5086

-5086 DOS OLTEP This reference publication describes the Disk Operating System (DOS) On-Line Test Executive Program (OLTEP) that controls online testing of I/O units under the DOS super-visor. It explains the functions of the program and gives procedures for running the test programs that are obtained from the IBM Customer Engineer. For titles and abstracts of associated publications, see the IBM SYSTEM/360 2and system/370 BIBLIOGRAPHY (GA22-6822). (GA22-6822). Manual, 48 pages 370//37/DOS//

GC24-5090 OS/VS1 PLANNING AND USE GUIDE

OS/VSI PLANNING AND USE GUIDE VSI RELEASE 3.1 This publication contains planning information about OS/VSI, to assist installation personnel who are responsible for the selection and evaluation of an operating system. The use part of the Guide contains information on implementing, modifying, or extending capabilities of VSI control program. The information in the Planning part is presented in two major categories: Concepts and Considerations. The Concepts section describes the facilities, features supported, and principles of operation of VSI. The Considerations section contains suggestions on how to make the most effective use of the system. The test is supplemented by illustrations showing a representative joo input stream, the scheduling sequence of the system, and examples of possible partition configurations for various sized systems.

examples of possible partition configurations for various sized systems. The information in the Use part of the Guide is presented in self-contained sections, each dealing with a separate capability or function of the control program. The publication is intended for people who are familiar with the concepts and operation of the IBM System/360 Operating System. Prerequisite reading should include the IBM System/370 Advanced Operating System, System Summary, GA22-7001, and its associated Technical Newsletters. The Use part of the publication is intended for

Tecnnical Newsletters. The Use part of the publication is intended for system programmers responsible for maintaining and updating the VS1 system. Manual, 400 pages //34///5741

-5091 OS/VS1 PROGRAMMER'S REFERENCE DIGEST This publication contains quick-reference information about the VS1 operating system. It is intended for experienced programmers and field support personnel. For the most part, definitions, restrictions, and limitations have been omitted. Information about program debugging and control blocks is not included in this publication. This publication is devided into nine sections containing: General Information System Information Data Management Information Data Management Information Linkage Elitor and Loader Information BTAM/TCAM/VTAM Information Utilities and Service Aids Information Bibliographic Information Manual, 6-3/4 x 3-3/4 inches, 366 pages //36///5741 GC24-5091

GC24-5092

05/V51 <u>RELEASE</u> 1 <u>GUIDE</u> This manual summarizes Operating System, Virtual Storage Option 1 (OS/VS1) release 1 System Control Programming (SCP) components. It is in three parts:

Part 1 is a functional summary of new and changed features of OS/VS1, including new and changed system parameters, system generation information, and publication support.

Part 2 contains a module directory, and list of modules in the system and their status.

Part 3 provides: ordering and distribution procedures for release 1, hardware engineering change levels, program material shipped with the system, and optional material available.

171

The publication provides installation managers, system programmers, and IBM field engineering personnel with information useful for planning and implementing release 1. Manual //34///5741

GC24-5093

-5093 <u>OS/VSI</u> <u>DEBUGGINS</u> <u>GUIDE</u> <u>NUMBER</u> <u>5741-010</u> This publication is written for those involved in debugging application and system programs. It contains material on how to start debugging, a section on functional information (system concepts) to help the reader see the system as a whole and to give some particulary useful concepts, and a section on output formats and uses in the debugging situation. A series of appendixes provide additional reference information for convenience. Manual, 168 pages //37///5741

GC24-5094

-5094 <u>OS/VSI STORAGE ESTIMATES - SYSTEM LIBRARY</u> This publication is intended for two types of users: System programmers, and problem programmers. It contains instructions, formulas, and charts that can be used to estimate the real, virtual, and auxiliary storage requirements for VSI. Real storage is system (hardware) storage and corresponds to main storage in other IBM operating systems. Virtual storage is an addressing storage concept that provides the installation with as many as 16,777,216 bytes of storage accessible to programs. Auxiliary storage is comprised of the inpit/output devices required to contain virtual storage, system residence libraries, job queues, spooled data sets, and work space required by control and processing programs. Each type of user can use this publication differently.

- System programmers can use this publication to determine the amount of real, virtual and auxiliary storage that must be allocated during system generation or Initial Program Load. o
- Problem programmers can use this publication to determine the sizes of partitions in virtual o storage. Manual 168 Pages
- //34///5741

GC24-5095

DOS AND DOS/VS TO OS/VS1 IMPLEMENTATION JUIDE Provides reference information on altering DOS and DOS/VS programs and files to be compatible with the OS/VS1 system control program. It describes the similarities and differences between DOS and OS/VS1, thus helping programmers to:

- Modify existing DOS and DOS/VS programs and files only where needed, and Take advantage of OS/VS1 facilities not provided in DOS and DOS/VS o
- ο

in DOS and DOS/VS This manual includes many examples of equivalent DOS and DOS/VS and OS/VS1 coding. It also describes the use of the DOS emulator to effect a gradual transition from DOS to OS/VS1. The major topics in the manual are: o System Generation o Resource Allocation o Performance Considerations o Job Entry Subsystem (JES) o Linkage Editor o Job Control Language o Data Sets (Files) o Utilities

- э
- Utilities Service Aids Telecommunications
- Emulation

Emulation
 Emulation
 Emulation
 The intended audience is system and application programmers in a DOS or DOS/VS installation making the transition to the OS/VS1 system control program. Readers should be familiar with DOS or DOS/VS its system facilities, and the DOS or DOS/VS versions of the compilers or assemblers used in the programs to be changed.
 Prerequisite publications:

 DOS and DOS/VS to OS/MFT, DS/MVT, OS/VS1
 Management Planning Guide, 3C24-5082
 OS/VS1 Planning and Use Guide, GC24-5090

 Manual. 300 pages

Manual, 300 pages 370//34/DOS//

D

- - Part 2 contains a module directory, with a list of system modules and their status. ο 0
 - Part 3 contains ordering and distribution procedures and requirements for Release 2, hardware 172

engineering change levels, program material shipped with the system, and optional programs available.

Part 4 contains APAR lists, Program Sympton Index for corrected problems, and program temporary fix (PTF) information.

Manual, 220 220 pages

GC24-5098

-5098
<u>OS/VS1 RELEASE 3 GUIDE PROGRAM NUMBER 5741-030</u>
This publication describes the ordering and distribution procedures, special considerations, and maintenance activity of Release 3 of the OS/VS1 SCP. It provides installation managers, system programmers, and IBM Field Engineering personnel with information useful in planning for and implementing this release.
The three chapters of this publication are:
A functional summary of features available and devices supported in this release.
Ordering and itstribution procedures for this release including program material shipped with the system and available optional material.
A summary of maintenance activity to the operating syste including APAR lists, PTFs resolved, hardware Manual, 52 pages

- Manual, 52 pages //34///5741

GC24-5099 <u>OS/VS1 JCL REFERENCE PROGRAM NUMBER 5741-030</u> This publication defines the facilities provided with the job control language and contains the information necessary to code job control language statements. It is intended for use by programmers who understand the concepts of job management and data management. Prerequisite publication: OS/VS1 JCL Services, GC24-5100 Manual. 244 pages Manual, 244 pages // 36///5741

GC24-5100

-5100 <u>OS/VS1 JCL SERVICES</u> This publication describes the operating system services that can be requested by coding JCL (job control language) parameters. It is written for applications programmers with a basic knowledge of computer operating systems and some familiarity with JCL. Part 1 contains a brief overview of the nine JCL statements and an introduction to the organization of the services in the book. Part 2, which describes the use of JCL services, is divided into five sections: running your job; defining and describing data sets; special data sets; obtaining output; cataloged and in-stream procedures. Not every service provided by JCL is described in the book. Included is a list of JCL services, showing the publication in which each is described, and the parameter, subparameter, or statement used to request it. JCL parameters are discussed only in the context of requesting services. Complete parameter descriptions and syntax rules are in the Companion book. OS/VS1 JCL Reference, GC24-5099. Manual, 130 pages //36///5741

GC 24-51 01

-5101 <u>OS/VS IBM 3886 OPTICAL CHARACTER READER MODEL 1 REFERENCE</u> This publication is to be used as a reference book by system managers, application programmers, and system programmers. Included are descriptions of the Operating System/Virtual Storage 1 (OS/VS1) and the Operating System/Virtual Storage 2 (OS/VS2) support for the IBM 3886 under the Basic Sequential Access Method (BSAM). Manual, 56 pages //30//3886/5741,5742

GC24-5102

-5102 <u>OS/VSI RELEASE 2.6 GUIDE</u> This publication provides a summary of changes to release 2 of the OS/VSI SCP (Operating System/Virtual Storage Option 1 System Control Program). It provides installation managers, system programmers, and IBM field engineering personnel with information useful in planning for and implementing release 2.6. The publication is in four parts: Part 1 contains a functional summary of new and changed features of OS/VSI for release 2. This includes new hardware support, new and changed software support, system generation information, and publications support.

Part 2 contains a functional summary of new and changed features of OS/VS1 for release 2.6. This includes V3AM, DSS, programming notes and documentation notes.

Part 3 contains ordering and distribution procedures and requirements for release 2.6. This includes program material shipped with the system and optional material available.

Part 4 contains APAR lists, PTFs (Program Temporary Fixes) resolved, hardware engineering change levels, and publications support, all pertaining to release 2.6. Manual, 68 pages //34///5741

³⁰²⁴⁻⁵⁰⁹⁷

GC24-5103 -5103 <u>OS/VSI SUPERVISOR SERVICES AND MACRO INSTRUCTIONS</u> This book describes how to use the services of the OS/VS1 supervisor, the macro instructions used to request these services, and the linkage conventions used by the control program to provide these services. It is primarily intended for programmers making use of assembler language. Use of the book requires a basic knowledge of the operating system and of OS/VS assembler language. Manual, 240 pages //36///5741

GC24-5104

-5104 <u>OS/VS1 MASTER INDEX</u> The Master Index is a consolidation of the indexes of the system library publications of OS/VS1. Items are listed alphabetically and refer to the manual that contains the original index entry. By going to the referenced manual's index the page number of the item can be found found.

Index, 400 pages //20///5741

3224-5109

<u>OS/VS DISKETTE COPY PROGRAMMING SUPPORT REFERENCE MANUAL</u> This publication provides programming and operator information necessary for the installation and use of the OS/VS Diskette Copy Programming Support. Manual, 20 pages /////5744-BJ1,5744-BL1

GC24-5110

5110 <u>OS/VS1 IBM 3540</u> <u>PROGRAMMER'S REFERENCE</u> This manual contains information concerning the OS/VS1 sup-port of the IBM 3540. Reader procedures, writer procedures, and the Diskette Maintenance utility are documented. It is primarily written for application programmers and system programmers, but contains information of interest to op-erators and installation management. Manual, 35 pages //30//3540/5741

GC24-5111

-5111 <u>OS/VS2 IBM 3540 PROGRAMMER'S REFERENCE</u> This manual contains information concerning the OS/VS2 sup-port of the IBM 3540. Reader procedures, writer procedures, reader/writer utilities, and the Diskette Maintenance Utility are documented. It is primarily written for application programmers and system programmers, but contains information of interest to operators and installation management. management. Manual, 35 pages //30//3540/5752

GC24-5112

<u>OS/VS1 RELEASE 3.1 GUIDE</u> This publication describes the ordering and distribution Distriction describes the ordering and distribution procedures, special considerations, and change activity of Release 3.1 of the OS/VSI SCP. It provides installation managers, system programmers, and IBM Field Engineering personnel with information useful in planning for, and implementing this release.
The three chapters of this publication contain:
A functional summary of features available and devices supported in this release and special considerations for generating and running this release.
Ordering and distribution procedures for this release, including program material shipped with the system and optional material available.
A summary of change activity to the operating system, including APAR lists, PTFs resolved, hardware engineering change levels, and publications.

3024-5113

-5113 <u>OS/VS1 RELEASE 4 GUIDE</u> Describes the ordering and distribution procedures, special considerations, and change activity of Release 4 of the OS/VS1 SCP (Operating System/Virtual Storage Option 1 System control Program). It provides installation managers, system programmers, and IBM Field Engineering personnel with information useful in planning for, and implementing, this colored release.

- The three chapters of this publication contain: 1. A functional summary of features available and devices supported in this release and special considerations for generating and running this release.
- release. Ordering and distribution procedures for this release, including program material shipped with the system and optional material available. A summary of change activity to the system, including APARs, PTFs resolved, engineering change levels, and publications. 46 pages 741 2.

Manual, //34///5741 GC 26-37 34

-3734 IBM SYSTEM/360 OPERATING SYSTEM TIME SHARING OPTION: TSO ASSEMBLER PROMPTER DESIGN OBJECTIVES, PROGRAM 5734-CP2 This Program Product Design Objectives (PPDO) describes the design objectives and provides the estimated availability date of the subject Program Product. Design objectives, 2 pages 360, 370//21/0S,0TSO,0ASP,CALL//

GC26-3735

-3735 <u>OS</u> <u>ASSEMBLER H. PROG. PROD. 5734-AS1</u> <u>DESIGN</u> <u>OBJECTIVES</u> Assembler H is a high-performance assembler language processor for the IBM System/360 Operating System. This document contains the design objectives for Assembler H support of System/370. Design Objectives Sheet, 1 page 360, 370//21/OS,OTSO,OASP,CALL//

SC26-3740

-3740 <u>OS TSO ASSEMBLER PROMPTER USER'S GUIDE, PROG. NO. 5734-CP2</u> The assembler prompter is a program product that makes it easy to call Assembler F from a terminal. The prompter, which is a command processor, operates only under the Time Sharing Option (TSO) of the IBM System/360 Operating System. This book is for the assembler-language programmer who wants to use TSO to write, assembler, and execute programs from a terminal using the assembler prompter. Section 1, which supplements the manual IBM SYSTEM/360 OPERATING SYSTEM: TIME SHARING OPTION TERMINAL USER'S GUIDE (GC28-6763), explains how to use the ASM command by itself to assemble source code and obtain object code for existing source code. It also explains how to use ASM as an operand of the RUN command and of the RUN subcommand of the EDIT command to assemble, load, and execute assembler-language source code. source code.

source code. Section 2, which supplements the book IBM SYSTEM/360 OP ERATING SYSTEM: TIME SHARING OPTION COMMAND LANGUAGE REFERENCE (GC28-6732), describes the format of the ASM command and lists the operands, with a brief description of each, in alphabetic order. System Reference Library, 30 pages /////5734-CP2

GC26-3743

OS ASSEMBLER H, PROG. PROD. 5734-AS1 SPECIFICATIONS This Program Product Specifications (PPS) describes the warranted specifications of the subject Program Product. Specifications Sheet, 2 page 360,370//21/OS,OTSO,OASP,CALL//

GC26-3758

-3758 <u>OS ASSEMBLER H GENERAL INFORMATION MANUAL, PROG. #5734-AS1</u> Assembler H is a new assembler-language processor that extends the basic assembler language and the macro and contitional-assembly language. It is designed to perform high-speed assemblies on IBM System/360 Models 40 and larger that have at least 256K bytes of main storage. This publication describes the language extensions. It also provides information on system requirements and performance estimates. This manual is designed to aid both planning and programming personnel. The realer is assumed to be familiar with the assembler language and with macro and conditional-assembly language processing. with macro and conditional-assembly language processing. Manual, 42 pages

SC26-3759

-3759 <u>OS ASSEMBLER H PROGRAMMER'S GUIDE, PROG.</u> NO. 5734-AS1 This book tells how to use Assembler H. It describes assembler options, cataloged Job Control Language procedures, assembler listing and output, sample programs, and programming techniques and considerations. Assembler H is an assembler-language processor for the IBM System/360 Operating System. It performs high-speed assemblies on an IBM Systemw/360 Model 40 or higher with at least 256K bytes of main storage. This book is intended for all Assembler H programmers. It should be used in conjunction with the OPERATING SYSTEM ASSEMBLER H LANGUAGE Manual, Order Number GC28-6514; the ASSEMBLER H LANGUAGE MANUAL, S2 pages /////5734-AS1

SC26-3768

-3768 <u>OS ASSEMBLER H SYSTEM INFORMATION, PROG. NO. 5734-AS1</u> IBM System/360 Operating System Assembler H System Information Program Number 5734-AS1 was designed to improve many features of Assembler F, and has expanded capabilities as a macro assembler for both system and user defined macro languages. This publication describes installation considerations and system-generation procedures for Assembler H, and is intended primarily for programmers responsible for installing the assembler. This manual is divided into three independent chapters: o Performance Estimates, and o System Generation. Program Product Manual, 44 pages /////5734-AS1

/////5734-AS1

173

-3770 <u>OS ASSEMBLER H MESSAGES, PROG. NO. 5734-AS1</u> This book describes the assembly error flagnostic messages and the abnormal assembly termination messages issued by Assembler H. Assembler H is an assembler-language processor for the IBM System/360 Operating System. It performs high-speed assemblies on an IBM System/360 Molel 40 or higher with at least 256K bytes of main storage. This book is intended for all Assembler H Programmers. It should be used in conjunction with the OPERATING SYSTEM ASSEMBLER H LANGUAGE MANUAL, Order Number 3C28-6514; the ASSEMBLER H LANGUAGE MANUAL, Order Number GC26-3771; and the ASSEMBLER H PROGRAMMER'S GUIDE, Order Number SC26-3759. For each error message, this book describes the number

////5734-AS1

37/1 OS ASSEMBLER H LANGUAGE, PROG. NO. 5734-AS1 This manual provides language specifications for the IBM System/360 Operating System Assembler H. Primarily intended as a reference manual for assembler-language programmers, it is designed to be used in conjunction with IBM SYSTEM/360 OPERATING SYSTEM ASSEMBLER LANGUAGE, Order Number GC28-6510 6514.

Sections 2 - 5 of this manual describe assembler language extensions.

Sections 6-10 of this manual describe extensions to the macro language. Program Product Manual, 54 pages ////5734-AS1

GC26-3782

-3782 IBM SYSTEM/360 OPERATING SYSTEM TIME SHARING OPTION ASSEMBLER PROMPTER PROGRAM PRODUCT SPECIFICATIONS PROGRAM NUMBER 5734-CP2 The Program Product Specifications (PPS) describe the warranted specifications of the subject Program Product. Specifications, 8-1/2 x 11, 2 pages 360,370//21/OTSO//

GC 26-3783

OS/VS <u>DATA MANAGEMENT SERVICES</u> <u>GUIDE</u> This publication describes how to write assembler-language programs that will create and process data sets.

To use this book, you must have a basic knowledge of:

- OS/VS1 or OS/VS2, respectively described in OS/VS1 Planning and Use Guide, GC24-5090, and OS/VS2 Planning and Use Guide for Release 2, GC28-0667 э
- Assembler Language, as described in OS/VS and DOS/VS Assembler Language, GC33-4010. ο

Job control language (JCL), as explained in OS/VS1 JCL Svcs, GC24-5100, OS/VS1 JCL Reference, GC24-5099, and in OS/VS2 JCL, 3C28-0692. Э Manual, 154 pages //30///5741,5752

GC26-3784

-3784 <u>OS/VS CHECKPOINT RESTART</u> This publication describes checkpoint/restart, a facility for recording information about a job at programmer-designated checkpoints so that, if necessary, the job can be restarted at the beginning of a step or at a checkpoint within a step. Checkpoint/restart is intended for use by programmers and system analysts. A general understanding of job control language and data management is prerequisite knowledge for understanding the information in this book. See OS/VS1 JCL Services, GC24-5099, OS/VS2 JCL, GC28-0692 and OS/VS Data Management Services Guide, GC26-3783, for background information on these subjects. Manual, 64 pages //36///5741,5752

9791 95/Y51 <u>SYSTEM GENERATION REFERENCE</u> This publication provides the information for generating an OS/V51 System Control Program adapted to both the machine configuration and data processing requirements of an installation. It is intended for people who plan and select components for an OS/VS1 System Control Program and install

This publication contains the information necessary to: o Plan the OS/VSI System Control Program o Prepare for the generation of an OS/VSI System Control Program

- control program
 con 174

ο Examples of a complete, nucleus, and I/O device generation The types of system generation messages produced

In using this publication, a knowledge of the information
 contained in the following publications is required:
 OS/VS1 Planning and Use Guide, GC24-5090
 IBM System/360 System Summary, GA22-7001
 OS/VS System Generation Introduction, GC26-3790

Manual, 242 pages //34///5741

GC26-3792

05/V92 SYSTEM GENERATION REFERENCE This publication is intended for system programmers who are to plan for and install an OS/VS2 system control program and a JES2 job entry subsystem.

- This publication contains the information necessary to: o Plan for an OS/VS2 system control program and a JES2 job entry subsystem
- o
- ο
- Prepare for system generation and JES2 generation Perform a system generation and a JES2 generation Restart system generation if errors occur Test the newly installed OS/VS2 system control 0 0 program
- o
- In addition, this publication contains: Guidelines for performing a system generation using a starter system The information needed to generate JES2 ο
- 0
- ο
- The information needed to generate JES2 multi-leaving remote terminal processor programs for job entry from remote terminals Examples of parameter specifications for a complete system generation, on I/O device generation, and a JES2 generation The types of system generation and JES2 generation messages produced during processing ο

In using this publication, a knowledge of the information contained in the following publications

Is required: Introduction to OS/VS2 Release 2, GC28-0661 OS/VS2 Planning Guide for Release 2, GC28-0667 OS/VS2 Release 2 Guide, GC28-0671 Manual, 250 pages //34///5752

GC26-3793

3793
<u>OS/VS DATA MANAGEMENT MACRO INSTRUCTIONS MANUAL</u>
This publication is intended for application programmers who write programs in assembler language. It contains a brief description of each macro instruction and a description of each macro instruction and a description of each operand that can be specified in each macro instruction for the following data management access methods:
o Basic direct access method (BDAM)
o Basic partitioned access method (BTAM)
o Basic partitioned access method (BTAM)
o Basic sequential access method (GSAM)
o Queuel indexed sequential access method (QISAM)
o Queuel indexed sequential access method (QISAM)
This publication does not describe macro instructions for specialized application programs such as teleprocessing, graphics, magnetic character readers, Time Sharing option (TSO), or VSAM. These macro instructions are discussed in separate publications that are listed in IBM System/360 and System/370 Biblicgraphy, GA22-6822.
Before using this publication to code macro instructions, services and Macro nstructions, GC28-0683.
Manual, 256 pages
//30///5741,5752

GC 26-3795

-3795 <u>OS/VS TAPE LABELS</u> This publication describes how VS processes magnetic tape volumes with IBM standard labels. American National Standard labels, nonstandard labels, or no labels. Include for the guidance of programmers and operations analysts are discussions of: Included

- Label formats and contents o
- Label formats and contents Tape volume layouts Label processing for input, output, multiple data set, and multiple volume conditions Tape characteristics Nonstandard label processing routines and volume label editor routines Component considerations Using tape volumes graced by other systems o
- o o
- 0

Using tape volumes created by other systems External labels n

Manual, 140 pages // 30///5741,5752

GC26-3799

5/99 VIRTUAL STORAGE ACCESS METHOD (VSAM) PLANNING GUIDE. This publication is intended to enable prospective users of VSAM (virtual storage access method), an access method of 05/VS (operating system/virtual storage), to prepare for which VEAM for using VSAM. The intended audience is data-processing managers

SC26-3770

³²²⁶⁻³⁷⁷¹

GC26-3791

whose decisions will influence the use of VSAM, system and application programmers who will make detailed preparations, and others seeking an introduction to VSAM.

The reader is expected to be familiar with basic concepts such as access method, direct-access storage, and the distinction between data-set organization and data-set processing. The sections dealing with these concepts in OS/VS Data Management Services Guide, GC26-3783, Manual, 80 pages //30///5741,5742

GC26-3813

-3813 OS/VS OS/VS LINKAGE EDITOR AND LOADER This publication provides the information necessary to use provi the linkage editor or loader program to prepare the output VSMM, of a language translator for execution. The intended other audience is a customer applications programmer coding in a T higher-level language or a system programmer responsible for are r installing and maintaining the system. An introductory and the vector knowledge of the concepts and facilities of OS/VS is T required to use this reference guide effectively. This The linkage editor combines and edits modules to produce of a single module that can be brought into real storage by program fatch for execution. It operates as a processing program rather than as part of the control program. The linkage editor provides several processing facilities that or control statements prepared by the programmer. The loader combines the basic editing and loading Manua functions of the linkage editor and program fetch in one job //30/ step. It is designed for high-performance loading of modules that do not require the special processing facilities of the linkage editor and fetch, such as overlay. GC26-3836 The loader does not produce load modules for program (SC26-3836 The loader does not produce load modules for program (SC26-3836 The loader does not produce load modules for program (SC26-3836 The loader does not produce load modules for program (SC26-3836 The loader does not produce load modules for program (SC26-3836 The loader does not produce load modules for program (SC26-3836 The loader does not produce load modules for program (SC26-3836 The loader does not produce load modules for program (SC26-3836 The loader does not produce load modules for program (SC26-3836 The loader does not produce load modules for program (SC26-3836 The loader does not produce load modules for program (SC26-3836) This

libraries. Manual, 195 pages //31///5741,5752

- GC26-3819

Soly VIRTUAL STORAGE ACCESS METHOD (VSAM) OPTIONS FOR ADVANCED APPLICATIONS - COMPONENT NOS. 5741-SCI-DE, 5742-SCI-DE This publication is intended for system programmers who develop utility programs and system control programs using OS/VS VSAM.

Webub differ programs and system context programs programs VSAM is an access method for use with direct-access storage devices. It provides macros for gaining access to data. Its companion service program, Access Method Services, provides commands for working with data sets and catalogs. This publication explains options of OS/VS VSAM for advanced applications in system programming. It tells how to gain access to the contents of a control interval instead of to individual data records; how to process the records of a VSAM index; and how to build the parameter lists of the SENCE, MODCE, SHOWCE, and TESTCE macros. Prerequisite publication: OS/VS Virtual Storage Access Method (VSAM) Programmer's Guide, GC26-3838. Manual, 30 pages

Manual, 30 pages //30///5741,5752

GC26-3830

DS/WS2 SYSTEM PROGRAMMING LIBRARY: DATA MANAGEMENT This book provides information on how to modify and extend the data management capabilities of the DS/VS2 system control program; the intended audience is system programmers. Some topics included are:

ο

- Using catalog management macro instructions Maintaining the volume table of contents Executing your own channel programs Using XDAP to read from and write to direct-access devices 0
- o Password protecting your data sets

The DS/VS2 system control program provides simpler ways (for example, access-method services, job control language, utility programs, access-method routines) to do each of the preceding. The information presented in this book (consisting of macro specifications and how to information) is intended to allow a flexible use of the data management capabilities of OS/VS2.

Other topics presented are:

- 0 Using system macro instructions to refer to, validate, and modify system control blocks
- o
- Adding to the image library and retrieving FCB images

Readers are expected to understand how to:

- ο
- Code programs in assembler language as described in OS/VS and DOS/VS Assembler Language, GC33-4010 Use the standard linkage conventions as described in OS/VS2 Supervisor Services and Macro Instructions,
- GC28-0683 GC28-0683. Maintain the Catalog and VTOC as described in OS/VS Access Method Services, GC26-3836, OS/VS Utilities, GC35-0005, and OS/VS Data Management Services Suide, GC26-3783.
- Use the access method to do input/output using the 0

data management macros as described in OS/VS Data Management Services Guide, GC26-3783, and OS/VS Data Management Macro Instructions, GC26-3793. Protect data sets as described under "IEHPROGM" in

D OS/VS Utilities, GC35-0005.

Manual, 116 pages // 30///5752

GC26-3835

-3835 <u>OS/VS VIRTUAL STORAGE ACCESS METHOD (VSAM) SYSTEM</u> <u>INFORMATION - PROGRAM NUMBERS 5741-020 AND 5742-016</u> This publication provides information on the release of OS/VS Virtual Storage Access Method (VSAM) as an independent component of OS/VS1, Release 2, and OS/VS2, Release 1.6. This publication describes the OS/VS VSAM distribution tape, provides detailed information on the installation of OS/VS VSAM, and proviles information that temporarily supplements other OS/VS publications. This publication is directed to system programmers who are responsible for installing and maintaining OS/VS VSAM and to application programmers who are using OS/VS VSAM. The following publications are required for use with this publication:

- this publication:
 - NS/VS Virtual Storage Access Method (VSAM) Programmer's Guide, GC26-3818, which provides a complete description of the macro instructions used 0
- complete description of the macro instructions used to code a program to process a VSAM data set.
 OS/VS Access Method Services, GC35-0009, which provides a complete description of commands used to define, delete, load, and alter a VSAM data set.
 Manual, 120 pages
 //30///5741,5742

05/VS ACCESS METHOD SERVICES, COMPONENT NOS. 5741-AND 5752-SC1-DK

<u>OS/VS ACCESS METHOD SERVICES, COMPONENT NOS. 5741-AND 5752-SCI-DK</u> This publication is intended for system and application programmers who want to establish and maintain VSAM data sets using Access Method Services. Access Method Services is a multifunction service program that allows you to define data sets and catalogs, to list catalogs, to alter or delete catalog entries, to copy and print data sets, to make a data set or catalog portable between systems, and to convert OS catalog entries into entries in an existing VSAM catalog in a VS2 system. This publication introduces programmers to Access Method Services, guides them in using it, and serves as a reference. It also provides the background information about VSAM that is required to make effective use of Access Method Services. It tells how to optimize VSAM's performance and how to use VSAM's security and integrity features through the values specified in Access Method Services commands. Prerequisite publications:

- OS/VS Virtual Storage Access Method (VSAM) Programmer's ο

- OS/VS Virtual Storage Access Method (VSAM) Programmer's Guide, GC26-3838
 OS/VS Data Management Services Guide, 3C26-3783
 OS/VS1 JCL Reference, GC24-5099
 OS/VS2 JCL, GC28-0692
 OS/VS2 System Pogramming Library: System Generation Reference, GC26-3792
 Operator's Library: OS/VS2 Reference (JES2), GC38-0210
 Manual, 208 pages
 //30///5741,5752

GC26-3837

383/1 DATA MANAGEMENT FOR SYSTEM PROGRAMMERS Provides information on how to modify and extend the data management capabilities of the OS/VSI system control program; the intended audience is system programmers. So: Some

Devices o Password Protecting Your Data Sets The OS/VSI system control program provides simpler ways (for example, job control language, utility programs, access method routines) to do each of the preceding. The information presented in this book (consisting of macro specifications and how-to information) is intended to provide greater flexibility of implementation methods. other toolog presented are:

- Specifications and now-construction is intended to provide greater flexibility of implementation methods.
 Other topics presented are:

 Using system macro instructions to refer to, validate, and modify system control blocks
 Adding a UCS image or FCB image to the system image library

 This book makes reference to the DEB validity checking (DEBCHK) macro instruction and the authorized program.
 Readers are expected to understand how to:

 Code programs in assembler language as described in OS/VS and DOS/VS Assembler Language, GC33-4010
 Use the standard linkage conventions as described in OS/VS1 Supervisor Services and Macro Instructions, GC24-5103.
 Maintain the catalog and VTOC as described in OS/VS1 JCL Services, GC24-4100, OS/VS Utilities, GC35-0005 and OS/VS Data Management Services Guite, GC26-3783.
 Use the access method to do input/output using the
 - Use the access method to do input/output using the data management macros as described in OS/VS Data Management Services Guide, GC26-3783 and OS/VS 0

175

- Data Management Macro Instructions, GC26-3793. Protect data sets as described under "IEHPROGM" in OS/VS Utilities, GC35-0005. ο
- Manual. 124 pages //30///5741

GC26-3838

- OS/VS VIRTUAL STORAGE ACCESS METHOD (VSAM)
- <u>OS/VS_VIRTUAL STORAGE ACCESS METHOD (VSAM)</u> <u>PROGRAMMER'S GUIDE</u> This publication is intended for system and application programmers who use OS/VS VSAM with assembler language. It is also intended for higher level language programmers who want to convert indexed-sequential data sets to VSAM's format and to use ISAM interface. VSAM is an access method for use with direct-access storage devices. It provides macros for gaining access to data. Its companion service program, Access Method Services, provides commands for working with data sets and catalogs. Tt.

- Services, provides commands for working with data sets and catalogs. This publication introduces programmers to OS/VS VSAM, guides them in using it, and serves as a reference. It tells how to code programs to gain access to data stored in VSAM format. Prerequisite publications: DS/VS Data Management Services Guide, GC26-3783 DS/VS1 JCL Reference, GC24-5099 DS/VS2 JCL, GC28-0692 Manual, 125 pages //30///5741,5752

GC26-3841

-3841 OS/V52 ACCESS METHOD SERVICES (RELEASE 3) This publication applies to release 3 and is intended for system and application programmers who want to establish and maintain VSAM data sets using Access Method Services. Access Method Services is a multifunction service pro-gram that allows you to define data sets and catalogs, to list catalogs, to alter or delete catalog entries, to copy and print data sets, to unload and reload catalogs for back-up, to make a data set or catalog portable between systems, to convert OS catalog entries into entries in an existing VSAM catalog in a VS2 system, and to list tape volumes that were mounted at the time of a checkpoint. This publication introduces programmers to Access Method Services, guides them in using it, and serves as a refer-ence. It also provides the background information about VSAM that is required to make effective use of Access Method Services. It tells how to code Access Method Services commands to establish and maintain data sets. It also provides general information about how to optimize VSAM's performance and how to use VSAM's security and integrity features through the values specified in Access Method Services commands. Prerequisite publications: Devine to set a set of the set of

3226-3842

-3842 <u>PLANNING FOR ENHANCED VSAM UNDER OS/VS</u> VSAM (Virtual Storage Access Method) is an access method of OS/VS (Operating System/Virtual Storage). This book enables prospective users to prepare for VSAM and describes for current users the enhanced functions and capabilities that improve VSAM's performance and make it a more versatile access method for a wider range of applications. The intended audience is data processing managers whose decisions will influence the use of VSAM, system and appli-cation programmers who will use VSAM in new and existing programs, and others seeking an introduction to VSAM. The reader is expected to be familiar with basic con-cepts such as access method, direct access storage, and the distinctions between data set organization and data set pro-cessing. Appropriate sections of OS/VS Data Management Services Guide, GC26-3783, are suitable for preparatory reading. reading. Manual, 100 pages //30///5741,5742,5752

3C26-3847

-3847 <u>APL LANGUAGE (PROGRAMMING RPOS WE1191 AND MF2608)</u> <u>REFERENCE</u> <u>PROS. NO. 5799-ALK, 5799-AJF</u> This publication describes the APL language as it is currently implemented under Programming RPQ WE1191 and Programming RPQ WE108. APL is an interactive, general-purpose programming language that can be used in a wide area of applications. The purpose of the publication is to provide a reference for users of APL. Manual, 148 pages /////5799-ALK, 5799-AJF

3027-0005

IBM 3600 FINANCE COMMUNICATION SYSTEM HOSI SERVICE <u>PROJRAMS</u> <u>REFERENCE</u> This is a reference manual for system programmers. It describes the job control language, input, output, commands, and error messages for each of the host service programs for 176 the 3600 Finance Communication System. The programs described are: the post-list processor, format program, finance image processor, dump formatting program, and program validation services. Manual, 78 pages //31//3600,3601,3604,3610,3611,3612,3614,3618/5741,5745,5752

GC27-0017

-0017 <u>IBM 3790 COMMUNICATION SYSTEM: HOST SERVICES GUIDE</u> This manual provides information on validating and testing 3790 programs with the 3790 Program Validation Services (PVS) and on transmitting 3790 programs to a 3791 controller with the Subsystem Support Service (SSS). This manual is for application programmers who write and test 3790 programs at a host system and transmit them to a 3791 controller. Manual, 104 pages //30//3790,3791,3792,3793/5741,5745,5752

GC27-6948

-6948 7074 OS EMULATOR ON SYSTEM/370 REFERENCE, PROG. NOS. 360C-EU-739, 741 (OS); 5744-AJ1, AK1 (VS1, VS2) This publication contains planning information about the IBM 7074 Emulator Program for the System/370 Model 165. The emulator program runs as a problem program under the MFT or MVT version of the System/360 Operating System. The Model 165 must be equipped with the IBM Compatibility feature #7117. The emulator program and the compatibility feature enable programs written for the IBM 7074 Data Processing System to be executed on the Model 165. The information in this publication is for installation personnel responsible for evaluating, selecting, and implementing system configurations. implementing system configurations. Manual, 95 pages 3155,3158,3165,3168//35//7070,7072,7074/

-6952 7080 OS EMULATOR ON MODELS 165/1681 REFERENCE, PROG. NOS. 360C-EU-737 (MFT/WVT), 5744-AL1 (VS1/VS2) This publication describes the IBM 7080 Emulator Program, an "integrated emulator program: for IBM System/370 Models 165 and 168. The program executes under the MFT, MVT, VS1, or VS2 configuration of the operating system. The publication contains the information needed to plan for and use the emulator program. The system planner can find information on planning the hardware configuration and generating the emulator. An applications programmer can find information on how the emulator program executes 7080 programs and handles 7080 data. The console operator can find information on emulator commands and messages for communicating with the emulator program. Systems Library, 104 pages 3165,3168//35//7080/ GC27-6952

SC27-6955

-6955 <u>VIDEC/370 USERS GUIDE - PROGRAM PRODUCTS 5734-RC5, 5736-RC3</u> This manual provides the information that an operator requires to use VIDEC/370 for data entry and verification at the IBM 3275 Display Station. VIDEC/370 is an IBM program product that allows data entry from local or remote display stations to provide data for application programs. Formats, commands, and checking features specified by the installation allow dynamic error correction by the operator. This publication describes the operator's role in the VIDEC/370 system and special VIDEC/370 aspects of the display station; the basic commands are features available to all operators; procedures for data verification; optional VIDEC/370 commands that provide more extensive editing capabilities; error recovery procedures, including explanations of diagnostic messages sent to the operator; and a sample VIDEC/370 data entry session. A glossary defines terms used in the publication as they relate to VIDEC/370. VIDEO/370.

Prerequisite Publication: Operator's Guide for the IBM 3270 Information Display System, GC27-2739. Manual, 96 pages /////5734-RC5,5736-RC3

GC27-6957

-6957 DOS/VS VTAM SYSTEM PROGRAMMER'S GUIDE This publication is a reference manual for the system pro-grammer who must install and maintain the IBM Virtual Telecommunications Access Method (VTAM) under DOS/V3. This book Joes not explain how to define specific IBM Subsystems or IBM Jatabase/Jata-communication programs that operate with VTAM, such as the IBM 3600 Finance Communication System. To get information on how to define those sub-systems, refer to manuals for the particular subsystem. subsystem.

subsystem. The book assumes that the reader is familiar with the overall concepts of VTAM, has planned his network configura-tion, and has chosen the major VTAM options he wants to use. A good way to achieve this familiarity and obtain the back-ground needed to select VTAM options is to read VTAM Concepts and Planning, GC27-6998. Prerequisite Publications: Operator's Library GC27-6997, Guide & Reference Manual, and IEM 3704 and 3705 Communications Controllers (GC30-3008). Manual, 96 pages /TP/30///5745

-6960 <u>VIDEO/370 SYSTEM INFORMATION MANUAL - PROG. NOS.</u> <u>5736-RC3 AND 5734-RC5</u> This manual describes the installation and daily operation of VIDEO/370, a program product for entering data from display stations. The manual describes how to specify editing options, define a teleprocessing configuration, initialize files, design screen formats, extract entered data for application use, and obtain production reports. The manual is intended primarily for the system programmer -- the person who understands his shop's requirements and will install and tailor VIDEO/370 accordingly. Parts of the manual are also intended for the system console operator, who will run the VIDEO/370 programs and respond to any messages. Supervisory personnel may find useful the material about VIDEO/370's reports program, which produces statistics on entry operator entry operator efficiency. Manual, 216 pages /////5734-RC5,5736-RC3

GC27+6967

SC27-6960

-6967 <u>PROSRAM PRODUCT SPECIFICATIONS VIDEO/370 OS - PROGRAM NUMBER</u> <u>5734-RC5</u> The Program Product Specifications (PPS) describe the warranted specifications of the subject Program Product. Specifications, 4 pages 370//30/OS,OTSO,OASP,CALL/3275,3277/

GC27-6969

PROGRAM PRODUCT SPECIFICATIONS VIDEO/370 DOS - PROGRAM NUMBER 5736-RC3 The Program Product Specifications (PPS) describe the warranted specifications of the subject Program Product. Specifications, 4 pages 370//30/DOS/3275,3277/

GC27-6971

-6971 OS/VS GRAPHIC PROGRAMMING SERVICES (GPS) FOR IBM 2250 DISPLAY UNIT - MANUAL Describes macro instructions and routines provided under OS/VS to aid in writing assembler-language programs that use the IBM 2250 Display Unit, Model 1 or 3. These programming services are useful in: Displaying data in alphameric or graphic form O Controlling input/output O Communicating with the 2250 operator

This manual is intended primarily for application programmers coding in assembler language. It also provides installation managers, system engineers, and system programmers with general information about programming the 2250 display unit. The reader should be familiar with the information in: IBM 2250 Display Unit Model 1, GA27-2701 IBM 2250 Display Unit Model 1, GA27-2701 IBM 2250 Display Unit Model 3 IBM 2840 Display Control Model 2, GA27-2721 Manual, 146 pages

- Manual, 146 pages //30//2250/5741,5742,5752

GC27-6972

-6972 OS/VS GRAPHIC PROGRAMMING SERVICES (GPS) FOR IBM 2260 DISPLAY STATION (LOCAL ATTACHMENT) - SYSTEM LIBRARY MANUAL This manual describes macro instructions provided under OS/VS to aid in writing assembler-language programs that use the IBM 2260 Display Station (Local Attachment). These programming services are useful in: Controlling input/output, and Communicating with the 2260 operator. This manual is intended primarily for application programmers coding in assembler language. It also provides installation managers, system engineers, and system programmers with general information about programming the 2260 display station. The reader should be familiar with the information in: IBM 2860 Display Station IBM 2860 Display Station Manual, 52 pages HIGH 260 DISPLAY CONTROL, GA27-2700. Manual, 52 pages

Manual, 52 pages //30//2260/5741,5742

GC27-6973

-6973 <u>OS/VS GRAPHIC SUBROUTINE PACKAGE (GSP) FOR FORTRAN IV,</u> <u>COBOL, AND PL/I - SYSTEM LIBRARY</u> This manual describes how a FORTRAN, COBOL, or PL/I programmer can write graphic programs for use with the IBM 2250 Display Unit under control of OS/VS. It also describes how the graphic subroutine package may be used in a program written in Assembler Language. The graphic subroutine package (GSP) consists of subroutines and functions for displaying characters or graphic forms on the 2250 screen and for controlling communication between the program and the 2250 operator. The subroutines may be called from a program written in the E, G, or H level of FORTRAN IV, in COBOL (F), in PL/I (F), or from a program written in Assembler Language. They are not an extension of the FORTRAN IV, COBOL, or PL/I languages, but may be used in conjunction with them. Manual, 188 pages //30//2250/5741,5742

GC27~6974

-6974 <u>OS/VS PROBLEM DETERMINATION AIDS AND MESSAGES AND CODES FOR</u> <u>GPS AND GSP</u> This manual contains aids for determining and solving problems that involve display programs that use either the Graphic Programming Services (DPS) for the IBM 2250 Display Unit and IBM 2260 Display Station or the Graphic Subroutines Package (GSP) for the IBM 2250 Display Unit. The aids are directed to the display operator, application programmer, system operator, system programmer, and system maintenance personnel. The manual is divided into an introduction and six

The manual is divided into an introduction and six The manual is divided into an intro sections of problem determination aids: o Display operator aids o Application programmer aids o Messages o Codes

- Generalized Trace Facility
 O Problem-related data
 The reader should be familiar with information in:
- The reader should be familiar with information in: OS/VS Graphic Programming Services (GPS) for IBM 2250 Display Unit, GC27-6971 OS/VS Graphic Programming Services (GPS) for IBM 2260 Display Station (Local Attachment), GC27-6972 OS/VS Graphic Subroutine Package (GSP) for FORTRAN IV, COBOL, and PL/I, GC27-6973. Manual, 104 pages //30//2250,2260/5741,5742,5752

DS VERSION 4 - BASIC TELECOMMUNICATIONS ACCESS METHOD MANUAL - PROGRAM NUMBER 370N-CO-469 This publication describes the Basic Telecommunications Access Method (BTAM) used with the System/370 Disk Operating System (DOS) control program. BTAM provides the READ/WRIFE level macro instructions for the assembler-language

level macro instructions for the assembler-language programmer who is implementing programs for telecommunications applications. Included are macro instruction formats and descriptions and specific information on device-dependent considerations. For titles and abstracts of associated publications see the IBM System/370 Bibliography, GA22-6822. Manual, 392 pages 370/TP/30/DOS//

GC 27-6980

-6980 OS/VS BTAM Describes the Basic Telecommunications Access Method (BTAM) available with OS/VS. BTAM provides facilities that enable an assembler-language programmer to write a teleprocessing control program that effects communications at the Read/Write level between a System/370 and a variety of computers and terminals connected to the System/370 over common-carrier or private-wire communications networks. BTAM provides similar facilities for the local IBM 3270 Display System. BTAM employs both start-stop and binary synchronous communications (BSC) techniques, depending on the type of remote station. Typical BTAM applications include data acquisition, message switching, and inquiry processing. This publication explains some concepts of teleprocessing and BTAM, describes line control and message transmission techniques, and describes each of the BTAM macro instructions and facilities needed to construct a control program. The READ and WRITE macro instructions applicable for each type of remote station and line configuration are given, along with the channel programs generated for each type. Prerequisite to use of this publication is a knowledge of System/370 assembler language and data management facilities. Manual /TPY/30///5741,5752

Manual /TP/30///5741,5752

GC27-6983

-6983 7094 OS EMULATOR ON MODELS 165/168 REFERENCE PROGRAM NUMBER FOR OS/MFT AND OS/MVT - 360C-EU-740 AND PROGRAM NUMBER FOR OS/VSI AND OS/VYZ - 5744-AM1 This manual describes the IBM 709/7094/7094 /I Emulator Program for the IBM System/370 Models 165, 165 II, and 168, and provides information needed to use the program. The emulator program executes object programs for the IBM 709, 7090, 7094, and 7094 II Data Processing Systems, and runs as a problem program under the MFT, MVT, VS1, or VS2 configurations of the operating system. The Model 165 or Model 165 II must be equipped with the IBM compatibility Feature #7119. The compatibility Feature for the Model 168 is #7129. The emulator program uses the compatibility feature to perform the more complex and frequently occurring processes of emulation. The manual also describes three programs that are distributed with the smulator: the tape preprocessor programs are data manipulation programs that change the format of 7094 data. The writer prints 7094 data spooled on the System planners and programmers should use this manual for planning. generating. using, and modifying the emulator.

the SYSOUT data set. System planners and programmers should use this manual for planning, generating, using, and modifying the emulator. Programmers responsible for executing 7094 programs should use the manual for instructions on processing 7094 data and executing the emulator. System operators should use the manual for instructions on how to communicate with the emulator program. All messages issued by the emulator and

GC27-6978

the data manipulation programs are included in an appendix. Programmers and planners should be experienced with the IEM 709, 7090, 7094, or 7094 II Data Processing System and with the operating system, having a working knowledge of the MFT, MVT, VS1 or VS2 configuration. Manual, 96 pages 3165,3168//35//7094/

GC27-6985

DOS/VS <u>QTAM MPPS (MESSAGE PROCESSING PROGRAM SERVICES)</u> <u>COMPONENT NUMBER 5745-SC-QTM</u> This publication is intended for the problem programmer This publication is intended for the problem programmer assigned to write a message processing program to support a QTAM-controlled telecommunications system operating under DOS/VS (Disk Operating System with Virtual Storage). Included is a general discussion of message processing programs, followed by a detailed description of the services QTAM provides in support of a message processing program. The QTAM services are provided through macro-language statements such as GET, PUT, OPEN, and CLOSE. Also included is a discussion of services QTAM provides to enable the programmer to examine and modify the telecommunications system. system.

system. General information of interest to the programmer writing a message processing program (sich as telecommunications applications, concepts and terminology, and message formats) is contained in the publications DOS/VS DTAM Message Control Program, GC27-6986. Manual, 56 pages / TP/30///5745

GC27-6986

DOS/VS <u>QTAM MCP (MESSAGE CONTROL PROGRAM) - COMPONENT NUMBER</u><u>5745-SC-QTM</u>The first part of this publication contains information of a

<u>Diast Construction</u> <u>The first part of this publication contains information of a general nature and is of interest to anyone, including managers, system analysts, and programmers, involved in planning or implementing a QTAM-controlled telecommunications system to operate under DOS/VS (Disk Operating System with Virtual Storage). The topics discussed include: devices supported; concepts and terminology; QTAM facilities; and applications supported. The remaining two parts of this publication, beginning with the chapters on nonaudio and audio message handling respectively, describe in detail the problem programming necessary for constructing QTAM message control programs to support telecommunications applications. A thorough understanding of this publication requires a basic knowledge of System/370 machine concepts and DOS/VS.</u>

GC27-6987

-6987 <u>INTRODUCTION TO VTAM (VIRTUAL TELECOMMUNICATIONS ACCESS</u> <u>METHOD)</u> VTAM, the Virtual Telecommunications Access Method, handles the transfer of data between application programs and telecommunications devices. It is available under DOS/VS, DS/VS1, and OS/VS2. This manual is intended for those who will decide whether or not to use VIAM and as proliminary information

This manual is intended for those who will decide whether or not to use VTAM, and as preliminary information for installation managers and system programmers who will install it. It discusses: • Definition of VTAM to the operating system • Operation of a VTAM telecommunications network • VTAM macro instructions • Operation of TCAM programs under VTAM • Reliability, availability, and serviceability features available to VTAM. The reader should be familiar with teleprocessing concepts. System programmers should be familiar with the operating system with which they will use VTAM. Mānual, 54 pages /TP/30///5741,5745,5752

GC27-6989

-5989 <u>DOS/YS BTAM - COMPONENT NUMBER 5745-SC-BFM</u> This publication describes the Basic Telecommunications Access Method (BTAM) used with DOS/VS (Disk Operating System with Virtual Storage). BTAM provides the READ/WRITE level macro instruction for the assembler-language programmer who is implementing programs for telecommunications applications.

Included are macro instruction formats and descriptions and specific information on device-dependent considerations. Manual, 440 pages /TP/30///5745

GC 27-6992

It

-6992 OS/VS2 HASP VERSION 4 SYSTEM PROGRAMMER'S GUIDE - PROGRAM NUMBER 370H-TX-001 This publication consists of self-contained chapters, each of which provides information necessary to generate, install, and implement capabilities of the HASP program. It is designed primarily for system programmers responsible for generating, maintaining, and extending HASP features. Manual, 180 pages SLSS - ORDER NO. SUBSCRIPTION ONLY

-6993 OS/VS HASP VERSION 4 OPERATOR'S GUIDE - PROGRAM NUMBER <u>370B-TX-001</u> This publication tells the computer operator how to use HASP II Version 4 with OS/VS2 Release 1. It presents specific operating techniques and operator commands for: o Starting, stopping, and restarting the HASP System o Handling system input and input devices o Controlling devices o Controlling jobs Manual, 244 pages

Manual, 244 pages SLSS - ORDER NO. SUBSCRIPTION ONLY

GC27-6994

GC27-6993

-6994 <u>VTAM MACRO LANGUAGE GUIDE</u> Describes how to write a VTAM application program. A VTAM application program is a program that contains VTAM macro instructions to request connection to and communication with telecommunications devices and subsystem supported by VTAM. This book should be used with reference publication, VTAM Macro Language Reference, GC27-6995. The contents include: An overview of VTAM application programs and their re-lation to other elements in a teleprocessing network. Suggestions on how to organize a VTAM application pro-gram.

Suggestions on how to organize a VTAM application pro-gram. A discussion of the concepts, facilities, and language for opening and closing the program, and for connecting to and communicating with logical units and terminals. Requirements and suggestions on using exit-routines, handling errors and special conditions in the network and debugging a VTAM application program. The user is assumed to be familiar with System/370 assembler language. Prerequisite Publications: None, however; VTAM Concepts and Planning, GC27-6998, may be helpful in understanding the concepts of a VTAM network. Manual, 101 pages /TP/30///5741,5745,5752

GC27-6995

-6995 VIAM MACRO LANGUAGE REFERENCE: COMPONENT NOS. 5741-SC1-23 (VSI), 5752-SC1-23 (VS2), AND 5745-SC-VTM (DOS/VS) This book is a reference manual that describes the VTAM macro instructions in detail. VTAM is an access method that allows a program operating under a virtual storage operating system to communicate with the terminals of a teleprocessing network. The language that this book describes consists of the VTAM macro instructions with which the program prepares for and requests communication with the terminals. This manual is used by installation personnel (typically systems programmers) who code the programs that provide an interface between the application programs that the teleprocessing network. The reader should be familiar with Introduction to VTAM, (GC27-6987), chapter 5 of VTAM Concepts and Planning, (GC27-6998), and with those parts of the OS/VS and DOS/VS Assembler Language (GC33-4010), that explains the rules for coding assembler expressions. The reader should also be familiar with the characteristics of the devices with which the program will be communicating, with the line-control discipline (start-stop or BSC) that will be used with teleprocessing concepts can read Data Communications Primer, GC20-1668. Manual, 200 pages /TP/30///5741,5745,5752

GC27-6996

-6996 <u>VTAM OS/VS1 SYSTEM PROGRAMMER'S GUIDE</u> This publication is a reference manual for the system programmer who must install and maintain the IBM Virtual Telecommunications Access Method (VTAM) under OS/VS1. This book does not explain how to define specific IBM subsystems or IBM data-base/data-communication programs that operate with VTAM, such as the IBM 3600 Finance Communication System or the IBM Customer Information Control System OS/VS. To get information on how to define those systems, refer to manuals for the particular system. The book assumes that the reader is familiar with the overall concepts of VTAM, has planned his network configura-tion, and has chosen the major VTAM options he wants to use. A good way to achieve this familiarity and obtain the background needed to select VTAM options is to read VTAM Concepts and Planning, GC27-6998. The following publications must be used with this book: Operator's Library: GC27-6997 IBM 3704 and 3705 Communications Controllers: Network Control Program/VS Generation and Utilities; Guide and Reference Manual (for OS/VS and DOS/VS VTAM Users), GC30-3008. Manual. 183 nages

30 08.

Manual, 183 pages /TP/30///5741

GC27-6997

VTAM NETWORK OPERATING PROCEDURES This book is intended to be used as a reference manual and a how-to-do-it book for system operators who run a VTAM network and as a guide for system programmers who must pro-vide operators with information they need to run the network. This book can also be used as a source book by persons assigned to writing operating procedures for a particular VTAM installation.

This book introduces the network operator to the VTAM system and describes the basic format for commands (CHAPTER 1), discusses basic operating procedures (CHAPTER 2), and explains the use of commands in performing particular operations (CHAPTER 3 thru 7). An operator who uses this book should be familiar with the basic operation of the host operating system under which VTAM is to be run, and should have a basic understanding of VTAM

VTAM.

He can gain the understanding of VTAM by reading the IBM publication VTAM CONCEPTS and PLANNING GC27-6998. Manual, 75 pages /TP/30///5741,5745,5752

GC27-6998

-6998 <u>VTAM CONCEPTS § PLANNING</u> This publication provides a guide to planning for the installation and use of the Virtual Telecommunications Access Method (VTAM) in both DOS/VS and DS/VS. VTAM provides connection and telecommunication services between application programs and terminals. Terminals include logical units (telecommunication subsystem logic) on links using synchronous data-link control (SDLC) communication, certain devices on links using start-stop and binary synchronous communication, and local 3270 devices. The VTAM user can dynamically define, control and modify his telecommunication system; distribute function through the network; and share network resources among his application programs.

network; and share network resources among his application programs. This publication describes VTAM's major concepts and facilities on both an installation and an application program level. It also describes VTAM'S reliability, availability, and serviceability features, hardware and software requirements, and planning considerations for telecommunication security, resource sharing, and using VTAM other telecommunication access methods. This publication is directed primarily to data processing managers and system programmers that are installing or considering installing a VTAM telecommunication system. A more general description of VTAM is provided in Introduction to VTAM, GC27-6987. Manual, 224 pages /TP/30///5741,5745,5752

3227-6999

AN <u>INTRODUCTION TO PROGRAMMING THE IBM 3270</u> Provides the information required to program the IBM 3270 Information Display System. Programming the 3270 includes designing the panel, building and coding the data stream, analyzing data, designing the line control program, and handling error

Duffiling and control program, and handling error recovery. The intended audience is the systems and application programmers who install the 3270 and tailor it to the needs of their installations. The first section of the book describes screen design. Fields and attributes are discussed, as well as data streams, orders, and the use of such 3270 features as program attention keys and the Selector Pen. The second section describes screen management by means of decoding and generating data streams, mapping, building output data streams, and the automatic copy function. The third section discusses device management. The master terminal program is described, as well as sense/status analysis. Manual, 112 pages //30//3270,3271,3272,3275,3277,3284,3286,3288/

GC28-0600

-0600 <u>OS/VS2 PLANNING AND USE GUIDE</u> This publication describes OS/VS2 to users responsible for selecting, evaluating, and implementing an OS/VS2 system. The purpose of this publication is to introduce VS2 concepts and to provide planning and use information. This publication assumes a knowledge of OS/MVT. (MVT is described in IBM System: AUT Guide, GC28-6720.) This publication contains the following chapters: chapters: ο Introduction

- System Control Porgram Standard Support Porgrams ο
- ο
- n
- ο n
- Standard Support Forgrams Options Compatibility Defining the System Job Management and Supervisor Services for System Programmers

- broa reguint Programmers System Overview System Overview Classary Related publications are: Introduction to Virtual Storage in System/370, GR 20-4260 GC 28-0632 IBM System/370 System Summary, GA22-7001 System/370, GR 20-4260 GC 28-0632 IBM System/370 System Summary, GC 20-1699 IBM Data Processing Glossary, GC 20-1699 Guide, GC 26-3799 OS/VS Virtual Storage Access Method (VSAM) Planning Guide, GC 26-3799 OS/VS I Planning and Use Guide, GC 24-5090. Systems Publication, 248 pages

GC28

GC28-0601

05/V52 <u>RELEASE 1 GUIDE</u> This publication contains information about the scope and This publication contains information about the scope and content of Release 1 of 05/VS2. It provides planning and implementation information for installation managers, system programmers, and IBM field personnel. The publication describes special considerations, module information, and ordering and distribution procedures for Release 1 of OS/VS2. Manual, 104 pages //34///5742

GC28-0602

05/VS <u>MASTER INDEX</u> This publication consolidates the indexes of publications in the IBM System Library for OS/VS; it applies to both VS1 and VS2.

The master inlex lists topics alphabetically, and refers to publications where these topics are discussed. The indexes of these publications list the same topics and refers to specific pages. Systems publication, 408 pages //20///5741,5742

GC28-0604

-0604 <u>OS/VS2 SYSTEM PROGRAMMING LIBRARY: STORAGE ESTIMATES</u> Describes the real, virtual, and auxiliary storage areas of VS2 Release 2 and provides formulas for estimating the system's storage requirements. This publication should be used by the system programmers to determine the storage required for running a VS2 Release 2 system at their installation. The first section contains an introduction to the various types of storage that may be estimated. Section two provides overviews of real, virtual, and auxiliary storage. The third section contains formulas, in the form of worksheets, for estimating storage requirements. The fourth section summarizes optional storage esamples of storage estimates. Appendix A provides esamples of storage estimates, Appendix B lists all the modeuls that are always or optionally made a part of SYS1.LPALIB during system generation, and Appendix C contains a glossary of acronyms used in this publication.

Corequisite Publications:

IBM OS/VS2 System Generation Reference, GC26-3792 IBM OS/VS2 Release 2 Initialization and Tuning Guide, GC28-0681

- the effects of options on the total storage requirement.
 o System programmers can use this publication to determine the amount of real, virtual, and auxiliary storage that has to be allocated during system generation and to determine the amount of storage available to the application programmer.
 o Application programmers can estimate the storage requirements of their jobs.
 This publication should be used with OS/VS2 System Manual, 156 pages

GC28-0629

-0629 <u>OS/VS2 SYSTEM PROGRAMMING LIBRARY: TSO</u> Provides information pertaining to the TSO facilities that can be influenced by the system programmer. Describes installation controlled TSO commands ACCOUNT and OPERATOR and their associated subcommands. Part I discusses TSO services. This section refers to considerations in preparing for TSO processing; managing data sets needed by TSO; writing exit routines to extend or modify TSO operations. Part II describes the ACCOUNT and OPERATOR commands and associated subcommands. The ACCOUNT command and subcommands create and update entries in the user attribute (UADS) and broadcast data sets. The OPERATOR command and subcommands regulate and maintain TSO from terminals having transmit-interruption capabilities. interruption capabilities.

Manual // 39///5752

-0632 <u>OS/VS2 SYSTEM PROGRAMMING LIBRARY: DEBUGGING HANDBOOK</u> This publication provides reference information for use in debugging user of system programs. The user of this publication should have a working knowledge of OS/VS2 functions and logic. The handbook measures approximately four by seven inches, and is six-hole punched. It has eight sections, as follows: O Section 1 describes approximate to the set

- Section 1 describes an approach to debugging based on identification and analysis of system status indicators. ο
- Section 2 summarizes major OS/VS2 debugging aids, o

and includes reprints of VS2 information from the following reference cards: 05/VS Service Aids Reference Summary, GX28-0634 05/VS DSS Command Language Reference Summary,

GX28-0690

 OS/VS DSS Command Language Reference Summary, GX28-0690
 Section 3 describes dump and trace output of dubugging aids summarized in Section 2.
 Section 5 summarizes major system error indicators
 Section 5 illustrates the logical relationships of major system data areas, describes the formats of data areas used frequently in debugging, and provides a directory of data areas documented in other publications.
 Section 7 provides general reference information useful for debugging purposes.
 Section 8 lists and categorizes OS/VS2 publications
 The handbook is intended for use in conjunction with the System/370 Reference Summary, GX20-1850, a reference card that provides additional information useful in debugging. Handbook

//37///5752

GC28-0636

-0636 <u>OS/VS OLTEP MANUAL</u> This publication provides customer engineers, other yualified personnel, and operators with the information required to use the Online Test Executive Program (OLTEP). OLTEP is a standard component of OS/VS that is designed to run online test programs, under control of the operating system, for the testing of Input/Output levices. Messages issued by OLTEP are described in OS/VS Message Library: Service Aids and OLTEP Messages, GC38-1006. Customer engineers should refer to F.E. Diagnostic Order Procedure, Z225-0505, for ordering procedures for online tests and their documentation. Manual, 76 pages //37///5741

3C28-0640

-0640 OS/VS DYNAMIC SUPPORT SYSTEM - FEATURE NOS 5007, 5008 5413, AND 5414 - COMPONENT NOS 5741-SC1-10 AND 5742-SC1-10 A combined language reference manual and user's guide for the Dynamic Support System (DSS). DSS is a monitoring and debugging program that is intended for use by IBM Program Systems Representatives and user-authorized personnel. DSS helps identify and provide temporary corrections to software errors in the IBM Operating System with Virtual Storage (OS/VS). This book has six sections. Section 1 describes the functions and capabilities of DSS. Section 2 describes the DSS command language. Section 3 is a summary of Section 2. Section 4 tells how to use DSS. Section 5 describes the formatted output (dumps and displays) produced by DSS. Section 6 describes the messages issued by DSS. Before using DSS to debug OS/VS, the reader must know the internal logic of OS/VS. Information about OS/VS2 is for planning purposes until is available in OS/VS2 Release 2. Manual (4724(45724 515))

Manual

//37///5741,5752

GC28-0645

DS/VS2 TSO TERMINAL USER'S <u>GUIDE</u> This publication introduces the user to the basic information required to use TSO. The TSO commands used to perform functions such as entering and manipulating data and executing programs at a terminal are discussed. This publication is a pre-requisite for the TSO Command Language Reference. Language Reference. o Start and end a terminal session o Enter and manipulate data o Program at the terminal

 o Test a program
 o Write and use command procedures
 No prior knowledge of TSO is required to use this
 publication and there are no prerequisite publications.
 After becoming familiar with the information presented in
 this manual, you should use OS/VS2 TSO Command Language Manual, 96 pages //39///5752

GC28-0646

-0646 <u>OS/VS2 TSO COMMAND LANGUAGE REFERENCE</u> This publication describes the commands, operands, and syntax of the TSO command language. It is intended for use at a terminal as a reference. The prerequisite publication, TSD Terminal User's Guide, GC28-0645, describes what commands are used to perform specific functions. The Command Language Reference also describes the statements used in command procedures and contains appendices describing system commands and program product commands. The audience for this publication should have a basic knowledge of using a terminal and a familiarity with TSO commands. commands. Manual, 280 pages //39///5752

GC28-0648

-0648 <u>OS/VS2 TSO GUIDE TO WRITING A TERMINAL MONITOR PROGRAM OR <u>COMMAND PROCESSOR</u> This publication describes features of TSO that can be replaced, modified, or added to by each installation's particular needs. The manual is a reference for programmers whose responsibility is to modify the portions of TSO that communicate directly with the user at the terminal. The publication discusses how to modify or replace Terminal Monitor Program and the Command Processors vaguely, and describes the programming features provided within TSO for user-written Terminal Monitor Programs, Command Processors, and applications programs. Service routines Macro Instructions SVC's</u>

SVC's The Dynamic Allocation Interface Routine (DAIR) The Test Command Processor The reader of this publication should have a knowledge of the structure of TSO. Manual, 316 pages //39///5752

GC28-0661

-0661 <u>INTRODUCTION TO OS/VS2 RELEASE 2</u> This publication contains introductory information about VS2 Release 2, a system control program (SCP) that features virtual storage, multiprogramming, multiprocessing, time sharing, and streamlined job scheduling. It is assumed that readers have a basic knowledge of programming systems such as OS/MVT or OS/VS2 Release 1. Manual Manual //34///5752

GC28-0663

-0663 DS/VS AND OS/VS TOLTEP FOR VTAM This publication provides the information needed to use the Teleprocessong Online Test Executive Program (TOLTEP). TOLTEP, which is automatically included in the system with VTAM, controls the selection, configuration, and use of online tests (OLTS) for terminals supported by the Virtual Telecommunications Access Method (VTAM) that use the basic mode of data transfor mode of data transfer. Manual, 60 pages /TP/37///5741,5745,5752

GC28-0665

-0665
<u>OS/VSI SERVICE AIDS</u>
This publication explains when, why, and how to use IBM service aids to diagnose and fix failures in system or application programs. Each service aid is discussed in a separate chapter. The service aids are:

o GTF (Generalized Trace Facility) -- Traces sleected system events such as SVC and I/O interruptions.
o IMCJOBQD -- Operates as a standalone program to format and print the system job quene. system events such as SVC and I/O interruptions.
o HMBLIST -- Formats and prints object modules, load modules, and CSECT identification records; maps reenterable load module area.

- - monines, and conclusion records; maps reenterable load module area. IMCOSJQD -- Operates as a problem program to format and print the system job quene. HMDPRDMP -- Formats and prints dump data sets, which may include page data sets and GTF trace data o
 - o data.
- which may include page data sets and dif clade data.
 o HMAPTFLE -- Updates an operating system by applying PTFs or by generating JCL statements needed to apply PTFs or ICRs in a later step.
 o HMDSADMP -- Operates as a standalone program to produce high-speed or low-speed dump of real storage. The high-speed version can also dump page data sets.
 o HMASPTAP -- Verifies and/or replaces instructions and/or data in a load module. Information about how to write PRMP/EDIT user exit programs is proviled in a separate appendix. Messages issues by the service aids are described in OS/VS Message Library: Service Aids and OLTEP Messages.

GC 28-0666

-0666 OS/VS OLTEP SYSTEMS PUBLICATION - COMPONENT NUMBERS 5741-SC1-06 AND 5742-SC1-06 This publication provides customer engineers, other qualified personnel, and operators with the information required to use the Online Test Executive Program (OLTEP). OLTEP is a standard component of OS/VS that is designed to run online test programs, under control of the operating system, for the testing of Input/Output devices. Messages issued by OLTEP are described in OS/VS Message Library: Service Aids and OLTEP Messages, GC38-1006. Customer engineers should refer to F.E. Diagnostic Orier Procedure, ZZ25-0505, for ordering procedures for online tests and their documentation.

Manual //37///5741

GC28-0667

OS/VS2 PLANNING GUIDE FOR RELEASE 2 Provides planning information for installations that intend to install OS/VS2 Release 2.

OS/VS Release 2 is a virtual storage operating system OS/VS Release 2 and both MVT and VS2 Release 1. OS/VS Release 2 and both MVT and VS2 Release 1. OS/VS Release 2. OS/VS Release 2. OS/VS Release 1. OS/VS2 Release 2. OS/VS Relea

publication describes the significant difference between VSZ Release 2 and both MVT and VSZ Release 1. The intended audience is an installation manager or a system programmer responsible for assessing the effort required to install an OS/VS Release 2 system. The introduction highlights major points that should be considered for installing VSZ Release 2. The first section describes procedures and macro instructions for system generation, procedures and parameters for system initialization, and system libraries and data sets. The second section describes the system resources manager and MF/1 (the system activity measurement facility). The third section describes system integrity and recommendation for maintaining it in control program extensions or modifications. The fourth section describes conversion considerations for the job entry subsystem, SMF, JCL, operator commands, time sharing, data sets, allocation, the catalog, programs and multiprocessing. An appendix shows the virtual storage layout. Prerequisite Publications: The reader must be familiar with the information presented in IBM Sustam(70. Introduction to VS2)

The reader must be familiar with the information presented in IBM System/370: Introduction to VS2 Release 2, GC28-0661. Manual //34///5752

GC28-0668

-0668 OS/VS SYS1.LOGREC ERROR RECORDING This publication is intended for system operators, programmers, and administrators involved in using the information on the SYS1.LOGREC data set inder the OS/VS1 system control program. This publication describes: o Why and how the different types of error records are built and recorded on SYS1.LOGREC. o The service aid programs that can be used to maintain and retrieve information on SYS1.LOGREC. Messages issued by the IFCDIP00 and IFCREP0 service aids are described in OS/VS Message Library: Service Aids and OLTEP Messages, GC38-1006. Manual //37///5741

GC28-0671

<u>OS/VS2 RELEASE 2</u> <u>GUIDE</u> This publication contains information about the scope and content of the current release of OS/VS2. It provides planning and implementation for installation managers, system programmers, and IBM field personnel. This publication describes:

- Special considerations ο
- Module information Ordering and distribution procedures for the current system 0
- Manual //34///5752

GC28-0673

-0673 OS/VS SYSTEM MODIFICATION PROGRAM (SMP) This publication contains information about the System Modification Program (SMP). This information is intended for use by IBM personnel and system programmers responsible for changing and redesigning the installation's operating system. The reader should be experienced in using and modifying VS operating systems. This publication describes how to use the program and gives its storage requirements. It includes all the control statements required with coding examples illustrating the various SMP functions. The appendix contains the SMP messages, a data set requirement chart, and a cataloged procedure. Systems Publication //37///5741,5752

GC28-0674

-0674
OS/VS2 SYSTEM PROGRAMMING LIBRARY SERVICE AIDS
This publication explains when, why, and how to use IBM service aids to diagnose and fix failures in system or application programs. Each service aids is discussed in a separate chapter. The service aids are:
O GTF (Generalized Trace Facility) - Traces selected system events such as SVC and I/O interruptions
O HMBLIST - Formats and prints object modules, load modules, and CSECT identification records; maps re-enterable load module area
O HMPRDMP - Formats and prints dump data sets, which may include page data sets and GTF trace data.
O HMPTFLE - Updates an operating system by applying PTFs or by generating JCL statements needed to apply PTFs or ICRs in a later step.
O HMSSADMP - Operates as a standalone program to produce highspeed or lowspeed dump of real storage. The high speed version can also dump page data sets.
O HMSSTAP - Verifies and/or replaces instructions and/or data in a load module.
Information about how to write PRDMP/EDIT user exit programs is provided in separate appendices.
Message Library: Service Aids and OLTEP Messages, GC38-1006.

GC38-1006.

Manual, 252 pages // 37///5752

-0675 <u>OS/VS2 SYSTEM PLANNING LIBRARY: OLTEP</u> This publication provides customer engineers, other qualified personnel, and operators with the information required to use the Online Test Executive Program (OLTEP). OLTEP is a standard component of OS/VS that is designed to run online test programs, under control of the operating system, for the testing of Input/Output devices. Messages issued by OLTEP are described in OS/VS Message Library: Service Aids and OLTEP Messages, GC38-1006. Customer engineers should refer to F.E. Diagnostic Order Procedure, ZZ25-0505, for ordering procedures for online tests and their documentation. Manual //37///5752

GC28-0677

-0677
<u>OS/VS2 SYSTEM PROGRAMMING LIBRARY: SYS1.LOGREC ERROR</u> <u>RECORDING, COMPONENT NO. 5742-SC1-CD</u> This publication is intended for system operators, programmers, and administrators involved in using the information on the SYS1.LOGREC data set under the OS/VS2 system control program. This publication describes:
O Why and how the different types of records for hardware and software failures and system conditions are built and recorded on SYS1.LOGREC
The service aid program (IFCDIP00 and IFCEREP0) that can be used to maintain and retrieve information on SYS1.LOGREC.
Messages issued by the IFCDIP00 and IFCEREP0 service aids are described in OS/VS Message Library: Service Aids and OLTEP Messages, GC38-1006.
Manual, 92 pages //37///5752

GC 28-0681

<u>INTIALIZATION AND TUNING GUIDE</u> This book contains information on the following general topics:

- ο
- 0
- System parameters in SYSL PARMLIB JES2 initialization parameters How to use the System Resource Manager (SRM) How to use the System Activity Measurement Facility (MF/1) ο (MF/1)
- System performance factors, such as those affecting VIO, catalog, device allocation, JES2, the use of SMF as a tuning aid, the pageable link pack area, and paging data sets o
- The information on the SRM, MF/1, and system performance factors is preliminary and is based on design analysis, not on system measurements. A later edition will include tuning guidelines Note: based on measurements. Manual, 352 pages //34///5752

GC28-0683

OS/VS2 SUPERVISOR SERVICES AND MACRO INSTRUCTIONS This publication describes the services of the supervisor, rnis publication describes the services of the supervisor, the macro instructions used to request these services, and the linkage conventions used by the control program to provide these services. The book is intended for the applications programmer coding in assembler language. Systems publications, 228 pages //36///5752

GC28-0686

0686 <u>OS/VS POWER WARNING FEATURE (PWF) SUPPORT-ICR GUIDE</u> This publication acquaints and instructs the user with the Power Warning Feature Support. This publication contains information for the operator and the system programmer. Manual //36///5741,5742,5752

GC28-0689

-0689 <u>OS/VS2 CONVERSION NOTEBOOK</u> The OS/VS2 CONVERSION Notebook documents experience with early versions of MVS (multiple virtual storage -- VS2 Release 2) at internal IBM installations and at field test installations. It is intended for installation managers and system programmers who are responsible for converting from OS/MVT or VS2 Release 1 to MVS. This book documents the impact of certain features and facilities on an installation's conversion process and supplements existing publications in the MVS library. It is not intended to present a comprehensive description of the conversion process, to describe the features and facilities of MVS, to replace existing publications, or to provide information on tuning and performance. The reader is expected to be familiar with MVS system, as described in the Introduction to VS2 Release 2, GC28-0661, and the OS/VS2 Planning Guide for Release 2, GC28-0661. Tuning information is included in the OS/VS2 System Programming Library: Initialization and Tuning Guide, GC28-0681. The reader should also be familiar with the information presented in

the OS/VS2 Release 2 Guide, GC28-0671. The reader should also be familiar with the information presented in the OS/VS2 Release 2 Guide, GC28-0671. Additional publications, pertinent to a specific conversion step, are referenced in the chapter of this book that covers that conversion step.

Manual //34///5752

GC28-0692

-0692 <u>OS/VS2</u> JCL This manual contains the information necessary to code job control language (JCL) and job entry subsystem 2 (JES2) control statements. It is intended for use by programmers who code JCL and JES2 control statements and who understand the concepts of job management and data management. The first part of the book is tutorial, explaining the use of the various parameters. The second part explains each parameter according to the statements it is coded on. The last part explains the JES 2 control statements and the AMP and DCB parameters. These are followed by reference tables and a glossary. Manual //36///5752

GC28-0695

05/V52 TSO <u>SUPPORT FOR VSBASIC-RELEASE</u> 1.6 This publication describes the external features of TSO that support VSBASIC or an equivalent for OS/V52 Release 1.6. It is intended for use by the terminal user and the system programmer. Only changes resulting from VSBASIC support are documented in this publication.

Manual, 20 pages //39///5742

3228-0700

-0700 <u>OS/VS2 RELEASE 3 GUIDE</u> The information in this manual is for assisting installation managers, system programmers, and IBM Field Engineering per-sonnel in planning for Release 3 of OS/V32. It describes OS/V52 Release 3 features and enhancements, special system generation and programming considerations, change activity, and ordering and distributing procedures. It also contains lists and charts depicting the OS/VS2 Release 3 library, and mappings of OS/WVT and OS/VS2 Release 1.0/1.6 publications into their OS/VS2 Release 3 counterparts. Manual //34///5752

3028-6394 -6394 DOS FULL ANS COBOL, PROG. NOS. 360N-CB-482 (V1 & V2), 5736-CB2, LM2 (V3), 5746-CB1, LM4 (DOS/V3) COBOL (COmmon Busines Oriented Language) is a programming language, similar to English, that is used for commercial data processing. It was developed by the Conference On Data Systems Languages (CODASYL). The U. S. A. standard of the language is USA Standard COBOL, X3.23-1968, as specified by the United States of America Standards Institute (USASI). IBM System/360 Disk Operating System USASI COBOL

Institute (USASI). IBM System/360 Disk Operating System USASI COBOL incorporates the eight processing modules defined in the USA standard. These modules include: Nucleus, Table Handling, Sequential Access, Random Access, Sort, Report Writer, Segmentation, and Library. A significant number of IBM extensions are implemented as well. The IBM implementation of USA Standard COBOL also complies with the first Draft ISO Recommendation on COBOL. This upblication gives the programmer the will of for

the first Draft ISO Recommendation on COBOL. This publication gives the programmer the rules for writing programs that are to be compiled by the IBM USASI COBOL compiler under the Disk Operating System. It is meant to be used as a reference manual in the writing of IBM USASI COBOL programs. Systems Reference Library Manual, 360 pages 360,370//24/DOS//

GC28-6396

-6396 <u>IBM OS FULL ANS COBOL, PROG. NOS. 3605-CB-545 (V2), 5734-</u> <u>CB1 (V3), 5734-CB2 (V4 COMP & LIB), 5734-LM2 (V4 LIB ONLY),</u> <u>5740-CB1 (OS/VS COMP & LIB), 5740-LM1 (OS/VS LIB ONLY)</u> This publication describes all current versions of IBM OS Full American National Standard COBOL - Versions 2, 3, and 4. It gives the programmer the rules for writing programs that are to be compiled by the IBM Full American National Standard COBOL compilers under the Operating System. It is meant to be used as a reference manual in the writing of IBM American National Standard COBOL programs. Manual, 503 pages 360, 370//24/OS,OTSO,OASP,CALL//

GC28-6402 -6402 IBM SYSTEM/360 DISK OPERATING SYSTEM: <u>AMERICAN NATIONAL STANDARD SUBSET COBOL COMPILER</u> <u>GENERAL INFORMATION MANUAL</u> This publication provides an introduction to the features of the IBM Subset American National Standard COBOL Compiler and Library, Release 2, a program product that operates under the IBM Disk Operating System. Included are a summary of the characteristics of the compiler, examples of some of the features of the language, and planning information on system requirements and compatability characteristics.

GC28-6403

-6403 IBM SYSTEM/360 DISK OPERATING SYSTEM: <u>AMERICAN NATIONAL STANDARD SUBSET COBOL</u> <u>MANUAL, PROG. NO. 5736-CB1</u> COBOL (Common Business Oriented Language) is a programming language, similar to English, that is used for commercial data processing. It was developed by the Conference On Data Systems Languages (CODASYL). The U. S. A. standard of the language is American National Standard COBOL, X3.23-1968, (formerly known as USA Standard COBOL), as approved by the American National Standards Institute (ANSI). IBM System/360 Disk Operating System American National IBM System/360 Disk Operating System American National Standard Subset COBOL incorporates six processing modules of the full American National Standard. These modules

e.	
Nucleus	2NUC 1,2
Sequential Access	2SEQ 1,2
Random Access	2RAC 0,2
Table Handling	2TBL 1,3
Library	1LIB 0,2
Segmentation	1SEG 0,2

A significant number of IBM extensions to these modules are implemented as well; these extensions are printed on a shaded background.

This publication gives the programmer the rules for writing programs that are to be compiled by the IBM American National Standard Subset COBOL compiler under the Disk Operating System. It is meant to be used as a reference manual in the writing of IBM American National Standard COBOL programs. Manual, 20 pages /////5736-CB1

GC28-6407

-6407 IBM OS FULL AMERICAN NATIONAL STANDARD COBOL COMPILER AND LIBRARY, VERSION 3: GENERAL INFORMATION, PROS. NO. 5734-CB1 This publication gives general information about the IBM System/360 Operating System American National STANDARD Full COBOL Compiler and Library, Version 3, an implementation compatible with the highest level of American National Standard COBOL. The Version 3 Compiler and Library is a Program Product that operates under control of the IBM System/360 Operating System. Included here are brief descriptions of the compiler's features, as well as information on operating system requirements and machine configuration. configuration.

This publication is intended as an aid in evaluation and planning; it is not meant for the COBOL programmer. Publications for the COBOL programmer will be provided when the IBM System/360 Operating System American National Standard Full COBOL Compiler and Library, Version 3, becomes available.

Manual, 20 pages 360,370//24/0S,0TS0,0ASP,CALL//

GC28-6421

-6421 IBM DOS FULL AMERICAN NATIONAL STANDARD COBOL COMPILER AND LIBRARY, VERSION 3, RELEASE 2, GENERAL INFORMATION MANUAL <u>PROG. NOS. 5736-CB2</u> (COMPILER, 5736-LM2 (LIBRARY) This publication gives general information about the IBM System/360 Disk Operating System American National Standard Full COBOL Compiler Version 3, an implementation compatible with the highest level of American National Standard COBOL, and its associated COBOL object-time Subroutine Library. The Version 3 compiler under control of the IBM System/360 Disk Operating System. Included here are brief

descriptions of the compiler's features and a description of the Subroutine Library, as well as information on operating system requirements and machine configuration. This publication is intended as an aid in evaluation and planning, it is not meant for the COBOL programmer. Publications for the COBOL programmer will be provided when the IBM System/360 Disk Operating System American National Standard Full COBOL Compiler Version 3 and the Subroutine Library become available. Manual

/////5736-LM2,5736-CB2

GC28-6431

-0431 OS FULL AMERICAN NATIONAL STANDARD COBOL COMPILER AND LIBRARY, VERSION 4, PLANNING GUIDE - PROGRAM NOS. 5734-CB2, -LM2 The IBM OS Full American National Standard COBOL Compiler and Library, Version 4, is a Program Product that accepts as input source programs written in OS Full American National Standard COBOL, Version 4. Each of the new features of the Version 4 Compiler is described in a separate chapter of this publication. The features are:

Symbolic Debugging Optimized Object Code Teleprocessing COBOL Library Management Facility Dynamic Subprogram Linkage Syntax-Checking Compilation String Manipulation

String Manipulation System considerations and a description of the COBOL Object-time Subroutine Library are also included. The Version 4 Compiler also contains all of the features of previous versions and is compatible with the highest level of American National Standard COBOL, X3.23-1966, as approved by ANSI; American National Standard COBOL is compatible with, and itentical to, the proposed international standard of the language, Draft ISO Recommendation No. 1989 -- Information Processing -- Programming Language COBOL. The new COBOL language elements of the Version 4 Compiler are IBM extensions to those standards. This publication is a planning aid for system planners and analysts, and for COBOL programmers. It is intended for use prior to the availability of the Version 4 compiler, and will be supplemented with reference documentation.

Compiler becomes available. Suide, 92 pages /////5734-CB2,5734-LM2

SC28-6432

-6432 <u>IBM SYSTEM/360 OPERATING SYSTEM</u> <u>FULL AMERICAN NATIONAL STANDARD COBOL COMPILER AND LIBRARY,</u> <u>VERSION 3, INSTALLATION REFERENCE</u> <u>MANUAL</u>, <u>PROGRAM NUMBER 5734-CB1</u> This publication contains system related information needed to make the most effective use of the Program Product IBM Full American National Standard COBOL Compiler and Library Version 3, under the control of the IBM System/360 Operating Sustem

System. This publication consists of three sections. The first two sections, "Program Product Installation" and "Storage Estimates", are directed to the system programmer or planner who is responsible for operating system generation and maintenance. The third section, Operating Instructions," is directed to the console operator. Each section is designed to be used with an existing IBM System/360 Operatin System publication. "Program Product Installation" description

System publication. "Program Product Installation" describes the system requirements for the compiler and the procedure needed to add the compiler to an operating system. This section supplements IBM System/360 Operating System: System Seneration, Order No. GC28-6554. A module summary is also included included.

included. "storage Estimates" defines the storage required by the compiler. This section supplements IBM System/360 Operating System: Storage Estimates, Order No. GC28-6551. "Operating Instructions" describes certain messages the console operator may be required to answer and presents information on Multiple Console Support (MCS). This section supplements IBM System/360 Operating System: Operator's Reference, Order No. GC28-6691. Manual, 8-1/2 x 11, 38 pages /////5734-CB1

-6433 IBM SYSTEM/360 OPERATING SYSTEM TIME SHARING OPTION COBOL PROMETER TERMINAL USER'S GUIDE AND REFERENCE INFORMATION PROGRAM NUMBER 5734-CP1 This publication describes how to use the COBOL Prompter to invoke the Program Product IBM Full American National Standard COBOL Compiler and Library, Version 3, under Operating System/360 TSO. This publication is directed to the COBOL programmer, who is working at a time sharing terminal and is familiar with the Time Sharing Option. Section 1 contains procedures for using the prompter and debugging at the terminal as well as a summary of data set naming conventions and sample terminal sessions. Messages to the terminal user are described. This section supplements IBM SYSTEM/360 OPERATING SYSTEM: TIME SHARING OPTION TERMINAL USER'S GUIDE, Order No. GC28-6763.

"Section 2: Reference Information" describes the COBOL command that invokes the prompter. This section is designed to be inserted in IBM SYSTEM/360 OPERATING SYSTEM: TIME SHARING OPTION COMMAND LANGUAGE REFERENCE, Order No. GC28-67 32

Manual, 8-1/2 x 11, 54 pages

IBM SYSTEM/360 OPERATING SYSTEM (TIME SHARING OPTION) COBOL PROMPTER INSTALLATION REFERENCE MATERIAL 5734-CP1

Ibm SISTENT INSTALLATION REFERENCE WATERIAL 5734-CP1
This publication contains system related information needed to make the most effective use of the COBOL prompter to invoke the Program Product IBM Full American National Standard COBOL Compiler, Version 3. The prompter operates under the control of the Time Sharing Option (TSO) of the IBM System/360 Operating System.
The information in this manaul is directed to the system generation and maintenance. Each of the three sections is designed to be used with an existing IBM System/360 Operating System publication.
"Program Product Installation" describes the system requirements for the prompter and the procedure needed to add the prompter to an operating system. This Section supplements IBM System/360 Operating System.
Generation, Order No. GC28-6554. A module summary is included.
"Storage Estimates" defines the storage required by

included.
 "Storage Estimates" defines the storage required by
the prompter. This section supplements IBM System/360
Operating System: Storage Estimates, Order No. GC28-6551.
 "System Programming Techniques" describes a LOGON
procedure that can be used to expedite compilation of a
COBOL program under TSO. Instructions on how to help
the terminal used respond to prompter messages are also
given. This section supplements IBM System/360 Operating
System: System Programmer's Guide, Order No. GC28-6691.
Manual, 38 pages
/////5734-CP1

GC28-6435

IBM SYSTEM/360 OPERATING SYSTEM (TIME SHARING OPTION) COBL PROMPTER PROGRAM PRODUCT SPECIFICATIONS PROGRAM NUMBER 5734-CP1 The Program Product Specifications (PPS) describe the warranted specifications of the subject Program Product. Specification Sheet, 2 pages 360,370//24/OTSO//

GC28-6436

TEM SYSTEM/360 OS FULL AMERICAN NATIONAL STANDARD COBOL COMPILER AND LIERARY, VERSION 3, PROGRAM PRODUCT SPECIFICATIONS (PSS) - PROGRAM NUMBER 5734-CB1 This flyer lescribes 360 ANS COBOL Version 3 specifications for OS. Flyer, 4 pages 360,370//24/OS,OTSO,OASP,CALL//

SC28-6437

-6437 IBM SYSTEM/360 OPERATING SYSTEM FULL AMERICAN NATIONAL STANDARD COBOL COMPILER AND LIBRARY, VERSION 3, PROGRAMMER'3 GUIDE - PROGRAM NUMBER 5734-CB1 This programmer's guide describes the programming and use of ANS COBOL Version 3 under OS/360. Manual, 340 pages /////5734-CB1

SC28-6438

-6438 IBM SYSTEM/360 DISK OPERATING SYSTEM SUBSET AMERICAN NATIONAL STANDARD COBOL COMPTLER AND LIBERARY INSTALLATION REFERENCE MATERIAL - PROGRAM NUMBER 5736-CB1 This publication contains system related information needed to install the IBM Subset American National Standard COBOL Compiler and Library, a program product that operates under control of the IBM System/360 Disk Operating System. This manual consists of two sections. The first section, "Program Product Installation," is directed to the system programmer or planner who is responsible for operating system generation and maintenance. The second section, "Operator Messages," is directed to the console operator. Each section is designed to supplement an existing IBM System/360 Disk Operating System publication. "Program Product Installation" describes the system requirements, and storage requirements for the Subset COBOL Compiler and Library. The installation procedure needed to add the compiler and library to an existing operating system is also described. This section supplements DOS System Generation and Maintenance, Order No. GC24-5033. "Operator Messages" describes the messages to the console that the operator may be required to answer. This section supplements DOS Messages and Communications, Order No. GC24-5074. Program Product Manual, 40 pages /////576-CB1

Program Product Manual, 40 pages /////5736-CB1

SC28-6439

IBM SYSTEM/360 DISK OPERATING SYSTEM SUBSET AMERICAN NATIONAL STANDARD COBOL COMPILER AND LIBRARY PROGRAMMER'S GUIDE - PROGRAM NUMBER 5736-CB1

SC28-6433

SC28-6434

This publication describes how to compile an American National Standard COBOL X3.23-1968 Program using the IBM S/360 Disk Operating System Subset American National Standard COBOL compiler. It also describes how to link edit the resulting object module, and execute the program. Included is a description of the output from each of these three steps: compile. link edit, and execute. In addition, this publication explains features of the compiler and available options of the operating system. Program Product Manual, 230 pages /////5736-CB1

SC28-6441

-6441 <u>IBM SYSTEM/360 DISK OPERATING SYSTEM: FULL AMERICAN</u> <u>NATIONAL STANDARD COBOL COMPILER AND LIBRARY, VERSION 3</u> <u>SYSTEM REFERENCE LIBRARY PROGRAMMER'S GUIDE</u> <u>PROGRAM NUMBERS 5736-CB2, 5736-LM2</u> This publication describes how to compile an American National Standard COBOL X3.23-1968 program using the Program Product IBM System/360 Disk Operating System Full American National Standard COBOL Compiler, Version 3. It also describes how to link edit the resulting object module, and execute the program. Included is a description of the output from each of these three steps: compile, link edit, and execute. In addition, this publication explains features of the Version 3 Compiler and Library, and available options of the operating system. Manual, 272 pages Manual, 272 pages /////5736-CB2,5736-LM2

SC28-6442

-6442 Composition of the responsible for for the version 3 compiler and library. It also describes the installation procedure for adding the compiler and library to an existing SC28-6458 compared to the section. % Operating System completed to the section of the requirements are completed to the section of the requirements of the section of the responsible for the section of the requirements of the requ Publication. Manual, 70 pages /////5736-CB2,5736-LM2

3028-6443

-6443 <u>IBM DOS FULL ANS COBOL COMPILER VERSION 3, PROG. PROD.</u> <u>5736-CB2 SPECIFICATIONS</u> These program product specifications refer to IBM System/360 Disk Operating System Full American National Standard COBOL Compiler Version 3 (5736-CB2). Specifications, 2 pages 360,370//24/DOS//

GC28-6444

1BM SYSTEM/360 DISK OPERATING SYSTEM: FULL AMERICAN NATIONAL STANDARD COBOL OBJECT TIME SUBROUTINE LIBRARY PROGRAM PRODUCT SPECIFICATIONS - PROGRAM NUMBER 5736-LM2 Specification sheet for program named in title. Specification sheet, 1 page 360,370//24/DOS//

GC28-6450

-6450 IBM SYSTEM/360 DISK OPERATING SYSTEM SUBSET AMERICAN NATIONAL STANDARD COBOL COMPILER AND LIBARY (PROGRAM PRODUCT SPECIFICATIONS) PROGRAM NUMBER 5736-CBI The Program Product Specifications (PPS) describe the warranted specifications of the subject Program Product. Program Product Specifications, 4 pages 360,370//24/DOS//

-6454 <u>IEM OS COBOL INTERACTIVE DEBUG AND (TSO) COBOL PROMPTER GENERAL INFORMATION MANUAL - PROGRAM PRODUCTS 5734-CB4, 5734-CP1 This publication is directed to data processing system planners and analysts. It is intended as an aid in evaluation in planning for the use of IBM OS COBOL Interactive Debug and/or the IBM OS (TSO) COBOL Prompter. These two program products operate under the Time Sharing Option (TSO) of the IBM OS (TSO) COBOL Prompter. These two program products operate under the publication IBM System/360 Operating System: Time Sharing Guide, Order No. 3628-6698. Both program products are designed for use with the program products IBM OS Full American National Standard COBOL Compiler, Version 4, and the IBM OS Full American National Standard COBOL Object-time Subroutine Library, Version 4. The TSO COBOL Prompter can also be used with the</u>

program product IBM OS Full American National Standard COBOL Compiler and Library, Version 3. The COBOL Interactive Debug program and the COBOL Prompter can be used under any release of the Operating System that supports TSO. Manual, 24 pages /////5734-CP1,5734-CB4

SC28-6456

-6456 <u>IBM OS FULL AMERICAN NATIONAL STANDARD COBOL COMPILER AND</u> <u>LI BRARY VERSION 4, PROGRAMMERS GUIDE - PROGRAM PRODUCTS</u> <u>5734-CB2 AND 5734-LM2</u> This publication describes how to compile an American National Standard COBOL X3.23-1968 program using Version 4 of the IBM Operating System Full American National Standard COBOL compiler. It also discusses how to link edit and execute or load the program under control of the IBM Operating System. There is a description of the output of each of these steps, i.e., compile, link edit, load, and execute. In addition, there is an explanation of the features of the compiler and available options of the operating system. Manual, 460 pages /////5734-CB2,5734-LM2

SC28-6457

-6457 <u>IBM OS FULL AMERICAN NATIONAL STANDARD COBOL COMPILER AND</u> <u>LIBRARY, VERSION 4, MESSAGES, PROG. NOS. 5734-CE2, LM2</u> This publication contains messages issued by the Program Product IBM OS Full American National Standard COBOL Compiler and Library, Version 4. Additional object-time messages are also included. For each message, either a Programmer or an Operator Response suggests appropriate problem determination action. In addition, there is a brief discussion of multiple console support (MCS) considerations. Directed at either the COBOL programmer or the operator, this publication presents the messages in alphanumeric orier within each of the three main sections, "Compile-Fime Messages." A corequisite to this publication, for system messages,

A corequisite to this publication, for system messages, is the publication IBM OS Messages and Codes, Order Number GC28-6631.

Manual, 186 pages /////5734-CB2,5734-LM2

-6458 <u>IM 05 FULL AMERICAN NATIONAL STANDARD COBOL COMPILER AND.</u> <u>LIBRARY, VERSION 4, INSTALLATION REPERENCE MATERIAL, PROG.</u> <u>NOS. 5734-CB2, LM2</u> This publication contains system related information needed to install and make effective use of the Program Product IBM OS Full American National Standard COBOL Compiler and Library, Version 4 (Program Number 5734-CB2) and its associated COBOL Object-time Subroutine Library (Program Number 5734-LM2). Both program products can be installed under either OS or the Conversational Monitor System (CMS) of the IBM Virtual Machine Facility/370 (VM/370). The section "Operating Instructions" is directed to the console operator. It describes certain messages the console operator may be required to answer and presents information on Multiple Console Support (MCS). This section supplements IBM System/360 Operating Systems Operator's Reference, Order No. GC28-6691. The remaining sections of the manual are directed to the system programmer or planner who is responsible for operating system generation and maintenance. The installation sections of the manual describe the system. The OS installation sections supplement IBM System. The OS installation sections supplement IBM System. The OS installation sections Supplement IBM System. The OS included in the "Module Summary" section. GC28-6554. A module summary of both the compiler and library is also included in the "Module Summary" section. The "storage Estimates" section supplements IBM System/360 Operating System: Storage Estimates, Order No. GC28-6551. Manual, 84 pages /////5734-CB2,5734-LM2

GC28-6464

-6464 IBM OS FULL AMERICAN NATIONAL STANDARD COBOL COMPILER AND LIBRARY, VERSION 4 - PROGRAM PRODUCT SPECIFICATIONS -PROGRAM NUMBERS 5734-CB2, 5734-LM2 The Program Product Specifications (PPS) describe the warranted specifications of the subject Program Product. Program Product Specifications, 4 pages 360, 370//24/0S,0TS0,0ASP,CALL//

SC28-6465

-6465 IBM OS COBOL INTERACTIVE DEBUG TERMINAL USER'S GUIDE AND REFERENCE _ PROGRAM NUMBER 5734-CB4 The text has been revised to describe how COBOL Interactive Debug operates under CMS, the Conversational Monitor System. Major additions include: o CMS TESTCOB command o CMS TESTCOB command o TESTCOB/CMS interface messages o Virtual machine size estimates under CMS Manual, 166 pages

Manual, 166 pages /////5734-CB4

³⁰²⁸⁻⁶⁴⁵⁴

-6468 IBM 05 COBOL INTERACTIVE DEBUG: INSTALLATION REFERENCE MATERIAL - PROGRAM NUMBER 5734-CB4 This publication consists of four main sections: "Storage Requirement Estimates," "Installation Procedure," "Systems Programmer's Guide," and "Problem Determination Aids." Each contains system-related information necessary to install and use the IBM 05 COBOL Interactive Debug Program Product under the control of the Time Sharing Option (ISO) of the IBM the control of the Time Sharing Option (TSO) of the IBM Operating System. The following system publications should be used in connection with this manual: IBM System/360 Operating System Storage Estimates, Order No. GC28-6551 System Generation, Order No. GC28-6554 System Programmer's Guide, Order No. GC28-6550 The first three main sections of this publication can be inserted in the corresponding system publication listed above to which it refers, if such an arrangement simplifies the use of documentation. Manual, 36 pages /////5734-CB4

SC28-6469

SC28-6468

IBM VM/370 CMS USER'S GUIDE FOR COBOL, PROG. NOS. 5734-CB2, 5734-LM2

5734-LM2 This publication is intended for the COBOL programmer who is using or is planning to use the program product IBM OS Full American National Standard COBOL Compiler and Library, Version 4, under the control of the Conversational Monitor System (CMS) in the virtual machine environment of Virtual Machine Facility/370 (VM/370). It provides the COBOL programmers with a fundamental understanding of how he can properly enter the COBOL command, which is one of the CMS commands, to invoke the COBOL compiler under the CMS component of VM/370. Manual, 68 pages

Manual, 68 pages /////5734-CB2,5734-LM2

GC28-6470

-6470 <u>FROGRAM PRODUCTS 5740-CB1; 5740-LM1</u> <u>CONTAINS INFORMATION ST40-CB1; 5740-LM1</u> analysts in evaluating and planning for the use of the OS/VS COBOL Compiler and Library Program Product. DS/VS COBOL operates under control of OS/VS1 or OS/VS2 (with or without TSO), and with restrictions under the CMS component of VM/370; it processes COBOL source programs in an OS virtual environment. OS/VS COBOL includes all eight processing modules of American National Standard COBOL, X3, 23-1968 and International Standard ISO/R 1989-1972 Programming Language COBOL; CODASYL-specified and IBM-specified extensions are also included. Brief descriptions of Compiler and Library capabilities are provided - including as major features support for VSAM entry-sequenced and key-sequenced data sets, the MERGE standard) Flagger, and the Lister Facility (which provides a specially formatted source listing with embedded cross references). System requirements and data set and programming compatibility are described. A complete description of the language implementation is also included. This publication is an aid in evaluation and planning; it is not intended to be used as a specification manual. Proposed specifications are given in Program Product Design Objectives: IBM OS/VS COBOL Compiler and Library. Order No. 3C28-6471. Manual, 60 pages /////5740-CB1,5740-LM1

GC28-6472

OS/VS COBOL COMPILER AND LIBRARY, SPECIFICATIONS - PROG NOS. 5740-CBI (COMPILER & LIBRARY) 5740-LM1 (LIBRARY ON This Program Product Specifications (PPS) describes the ONLY) Warranted specifications of the subject Program Product. Flyer, 6 pages ////5740-CB1,5740-LM1

GC28-6473

-6473 IBM DOS/VS COBOL COMPILER AND LIBRARY GENERAL INFORMATION PROGRAM NUMBERS 5746-CB1 AND 5746-LM4 This publication contains information of interest to data system planners and analysts about the IBM DOS/VS COBOL Compiler and Library Program Product, an implementation that allows programs written in American National Standard COBOL to be processed in a DOS virtual environment. DOS/VS COBOL to be processed in a DOS virtual environment. DOS/VS COBOL is compatible with the highest level of American National standard COBOL, X3.23-1968, and with international standard ISO/R 1989-1972 Programming Language COBOL. Included are brief description of the DOS/VS COBOL Compiler and Library, as well as information on the implementation level, on compatibility, and on system requirements.

implementation level, on compatibility, and on system requirements. This publication is intended as an aid to evaluation and planning; is is not intended to be used as a specification manual. Proposed specifications for the IBM DOS/VS COBOL Program Products are given in the publication: Program Product Design Objectives: IBM DOS/VS COBOL Compiler and Library, Order No. GC28-6474. Manual, 44 pages /////5746-CB1,5746-LM4

SC28-6478 -6478 <u>IBM DOS/VS COBOL COMPILER AND LIBRARY PROGRAMMER'S GUIDE</u> This publication describes how to compile a COBOL program using the Program Product IBM DOS/VS COBOL Compiler. It also describes how to link edit the resulting object module, and execute the program. Included is a description of the output from each of these three steps: compile, link edit, and execute. This publication explains features of the DOS/VS COMPiler and Library, and available options of the

operating system. This publication is primarily intended for programmers who are running COBOL programs compiled on the DOS/VS Compiler, under the control of the IBM Disk Operating System Virtual Storage. Manual, 360 pages /////5746-CB1,5746-LM4

SC28-6479

-6479 IBM DOS/VS COBOL COMPILER AND LIBRARY INSTALLATION <u>REFERENCE MATERIAL - PROGRAM NUMBERS 5746-CB1</u> AND 5746-LM4. This publication contains system related information needed to make most effective use of the Program Product IBM DOS/VS COBOL Compiler and its associated COBOL Object-time Subroutine Library under the control of the IBM DOS/VS System

Subjouring inder the control of the IBM DOS/VS System. This publication contains two sections. The first section, "Program Product Installation," is directed to the system programmer or planner who is responsible for operating system generation and maintenance. It describes the system requirements, work file requirements, IOCS module requirements, and storage requirements for the DOS/VS compiler and library. It also describes the installation procedure for adding the compiler and library to an existing operating system. This section supplements DOS/VS System Generation, Order No. GC33-5377. The second section, "Diagnostic Messages," is directed to the console operator. Each section is designed to supplement an existing IBM DOS/VS System publication. Manual, 84 pages /////5746-CB1,5746-LM4

SC28-6481

154 05/VS COBOL COMPILER AND LIBRARY INSTALLATION REFERENCE MATERIAL PROG. NOS. 5740-CB1; 5740-LM1 Thsi publication contains information pertaining to the installation, maintenance, and console operation of the IBM OS/VS COBOL compiler and/or its associated COBOL object time OS/VS COBOL compiler and/or its associated COBOL object time Subroutine Library under OS/VS and under VM/370 (CMS). This information includes: the systems requirements and procedures needed to add the compiler and/or library to an operating system; special operator instructions; compiler and library module summaries and storage requirements; ani storage requirements for using either the symbolic debugging features of the compiler or the Program Product IBM OS COBOL Interactive Debug. Manual, 874 pages /////5740-CB1, 5740-LM1

GC28-6485

15485 <u>IBM OS COBOL INTERACTIVE DEBUG, PROG. PROD. 5734-CB4</u> <u>SPEC'3</u> The Program Product Specifications (PPS) describe the warranted specifications of the subject Program Product. Program Product Specifications, 4 pages 360,370//24/OS OTSO,OASP,CALL//

SC28-6486

1BM DOS RPG II COMPILER & AUTO REPORT PEATURE INSTALLATION REFERENCE MATERIAL - PROGRAM NUMBER 5736-RG1 This publication contains system-related information needed to install both the DOS RPG II compiler and its associated Auto Report Feature, program products that operate under control of the IBM DOS and DOS/VS operating systems. Manual, 82 pages /////5736-RG1

GC28-6487

-6487 <u>D05/V5 COBOL COMPILER AND LIBRARY</u> <u>PROG. NOS. 5746-CB1 (COMPILER AND LIBRARY)</u> <u>5746-LM4 (LIBRARY ONLY)</u> This Program Product Design Objectives (PPDO) describes the design objectives and provides the estimated availability date of the subject Program Product. Flyer, 6 pages /////5746-CB1,5746-LM4

GC28-6515

This publication describes and illustrates the use of the Fortran IV Language for the IBM System/360 Operating System, the IBM System/360 Disk Operating System. Systems Reference Library Manual, 128 pages 360,370//25/44PS,DOS,OS,OTSO,OASP,CALL//

GC28-6687

-6687 USER'S GUIDE FOR THE IBM 2947-4 CHECK COLLECTION CONTROLLER SEQUENTIAL ACCESS METHOD PROGRAM SUPPORTING RPQ 888264 PROGRAM NUMBERS 5799-WAF, 5799-WAG This publication defines and describes the data management macro instructions and services for the IBM 2947 Model 4 Check Collection Controller. The macro instructions are

available in the IBM Operating System and Disk Operating System. Manual, 56 pages ////2947/5799-WAG,5799-WAF

SC28-6689

USER'S GUIDE FOR THE IBM 2947 MODEL 4 CHECK COLLECTION CONTROLLER ASSEMBLY FACILITIES, PROGRAMMING - PRPO P88003 PROGRAM NUMBER 5799-AAH The Assembly Facilities for the IBM 2947 Model 4 enable the Inc assembly radiities for the IBM 2947 Model 4 enable the user to prepare sort-control-word patterns for use in the IBM 2947 Model 4. He may use all the 2947-4 machine functions without having to convert his sort patterns into machine language. The Assembly Facilities generate actual 2947-4 code, in standard assembler format, for OS/360 or DOS/360.

DOS/360. Neither the 2947-4 machine operations nor examples of them will be explained in this publication. Examples of Assembly operations are given, but they are not meant to be an exhaustive list of the uses of all operands. Effective use of this publication requires a thorough understanding of IBM 2947 Check Collection Controller, Functional Characteristics (GL22-6979). The data management macro instructions and services for the IBM 2947-4 are called the Check Collection Controller Sequential Access Method (CSAM). The manual related to this area, for OS, is User's Guide for the IBM 2947-4 Check Collection Controller Sequential Access Method Program Supporting RPQ 888264 (GC28-6687). Manual, 56 pages 360,370//30/DOS,OS,OTSO,OASP,CALL/2947/

GC28-6758

-5758 IBM SYSTEM/360 OPERATING SYSTEM DATA SET UTILITIES SUPPORT FOR ASC II (PPDO) PROG. NO. 5734-UT2 PROGRAM PRODUCT DESIGN OBJECTIVES This Program Product Design Objectives (PPDO) describes the design objectives and provides the estimated availability date of the subject Program Product. Design Objectives, 2 pages 360,370//32/0S,0TSO,0ASP,CALL//

GC 28-6759

D/S9 OS/MTT, OS/MVT, AND OS/VS DATA SET UTILITIES SUPPORT FOR ASCIL - PPS - PROG. NO. 5734-UT2 This PPS describes the data set utilities support for the American National Standard Code for Information Interchange (ASCII). This support consists basically of a load module and form willing properties designed to support data onto the support consists basically of a load module. (ASCII). This support consists basically of a load mode and four utility programs designed to support data sets written in ASCII format. Program Product Specifications, 2 pages 360,370//32/OS,OTSO,OASP,CALL//

SC28-6760

-5760 <u>OS/MFT, OS/MVT, AND OS/VS DATA SET UTILITIES SUPPORT FOR</u> <u>ASCII: USER'S GUIDE, PROG. NO. 5734-UT2</u> This publication describes the data set itilities that support the American National Standard Code for Information Interchange (ASCII).

It describes:

- The capabilities and limitations of the utility programs when used to process ASCII data sets. The control statements needed to process ASCII
- data sets.
- The possible applications of the utility programs.

System/360 Operating System Data Set Utility Support for ASCII is a program product that assists programmers responsible for creating and maintaining operating system data. When using this support, ASCII data sets, as well as EBCDIC data sets, can be created and maintained, although all System/360 operations are in EBCDIC. Program Product User's Guide, 196 pages /////5734-UT2

GC 28-6762

-6762 <u>OS/MUT AND OS/VS2 TSO TERMINALS MANUAL</u> This publication describes how to use the terminals supported by the Time Sharing Option (TSO) under the OS/MWT and OS/VS2 configurations of the Operating System (OS). It is intended for all TSO terminal users. The operation and characteristics of the following terminals in a TSO environment are discussed:

- 0
- 0
- 0
- 0
- IBM 2741 Communication Terminal IBM 1052 Printer-Keyboard Teletype* Model 33 Teletype* Model 35 IBM 2260 Display Station IBM 2265 Display Station IBM 3270 Information Display System

*Trademark of Teletype Corporation

The publication is divided into independent sections; each describes one type of terminal.

An appendix describes the LOGOFF, LOGON, PROFILE, and TERMINAL commands that a user issues to control his terminal session. Manual, 60 pages

360,370/TP/39/OTSO//

SC28-6765 -6765 OS/MUT AND OS/VS2 TSO DATA UTILITIES: COPY, FORMAT, LIST & MERGE: USER'S GUIDE AND REFERENCE, PROG. NO. 5734-UT1 The TSO Data Utilities: COPY, LIST, FORMAT, MERGE is a program product designed to augment the text and data manipulation capabilities of the TSO Command Language. This publication describes the syntax and use of the TSO Data Utility commanis: COPY, PORMAT, LIST, and MERGE. This publication is intended for use by terminal users whose installation includes this TSO program product. This manual has two sections: "How to Use the Commands" describes the operations that can be performed by using the utility commands.

"How to Use the Commands" describes the operations that can be performed by using the utility commands and subcommands at a terminal.
 "Command Descriptions" describes the syntax of the four utility commands: COPY, FORMAT, LIST, and MERGE, and the two subcommands of the EDIT command, FORMAT and MERGE. Examples of each command and subcommand are included.
 Prerequisites and corequisites for this publication are: IEM SYSTEM/360 OPERATING SYSTEM: TIME SHARING OPTION, COMMAND LANGUAGE REFERENCE (GC28-6732)
 IEM SYSTEM/360 OPERATING SYSTEM: TIME SHARING OPTION, TERMINAL USER'S GUIDE (GC28-6763)
 Manual, 56 pages

```
Manual, 56 pages /////5734-UT1
```

SC28-6767

-6767 <u>OSYMUT AND OSYVS2 TSO DATA</u> <u>UTILITIES: COPY, FORMAT, LIST, MERGE SYSTEM INFORMATION</u> <u>PROGRAM PRODUCT - PROGRAM NUMBER 5734-UT1</u> This publication is for use by system programmers who are installing the TSO Data Utilities: COPY, FORMAT, LIST, MERGE Program Product into an IBM System/360 Operating System with the Time Sharing Option. This publication describes procedures to be followed for program installation, including sample problems which ensure that the TSO Data Utilities Program Product has been properly installed. This publication also contains the storage requirements for this Program Product. Prerequisite publications are:

IBM System/360 Operating System: Storage Estimates, GC28-6551 IBM System/360 Operating System: System Generation, GC28-6554 IBM System/360 Operating System: Time Sharing Option Guide, GC28-6698. Manual, 24 pages /////5734-UT1

GC28-6768

05/00 OS/MUT AND OS/VS2 TSO DATA UTILITIES: COPY, FORMAT, LIST, & <u>MERGE - PPS - PROG. No. 5734-UT1</u> The Program Product Specifications (PPS) describe the warranted specifications of the subject Program Product. Program Product Specifications, 1 page 360,370//32/OTSO//

GC28-6794

-6794 <u>GUIDE TO PL/S II</u> The PL/S II compiler is a proprietary program used by IEM to develop other programs that are made generally available. This provides general information on understanding and interpreting PL/S II listings. The book also provides some guidelines on how to modify compiler generated assembler code. Readers will be experienced systems programmers who need to understand and possible modify operating system modules. They should know the basic assembler language such as PL/I. Manual, 56 pages SLSS - ORDER NO. SUBSCRIPTION ONLY

SC28-6808

GC28-6821

IBM SYSTEM/360 DISK OPERATING SYSTEM INTERACTIVE TERMINAL FACILITY PL/I AND BASIC (PROGRAM PRODUCT DESIGN OBJECTIVES) PROGRAM NUMBERS 5736-RC1, 5736-RC2 This Program Product Design Objectives (PPDO) describes the design objectives and provides the estimated availability date of the subject Program Product. DESIGN OBJECTIVES, 4 PAGES 360,370//29/DOS//

GC28-6825

<u>IBM SYSTEM/360 OS/DOS AND OS (TSO) ITF: PL/1 AND BASIC</u> <u>GENERAL INFORMATION, PROG. NOS. 5734-RC1/2/3/4, 5736-RC1/2</u> This publication gives general information about the external characteristics of the PL/I feature of the

Interactive Terminal Facility (ITF), a Program Product that operates under the System/360 Operating System or the System/360 Disk Operating System. The book includes descriptions of terminal commands, PL/I language elements, and machine requirements. This publication is intended as an aid to evaluation and planning, it is not meant for the terminal user. Publications will be provided for the terminal user when ITF:PL/I becomes available. Program Product Manual, 26 pages /////5736-RC1,5734-RC1,5734-RC2,5734-RC3,5734-RC4,5736-RC2

GC28-6830

-6830 IBM SYSTEM/360 DISK OPERATING SYSTEM INTERACTIVE TERMINAL FACILITY: PL/I AND BASIC - PPS PROGRAM NUMBERS: 5736-RC1 5736-RC2 This Program Product Specifications (PPS) describes the warranted specifications of the subject Program Product. Program Product Specifications, 4 pages 360,370//29/DOS//

SC28-6833

-6833 <u>IBM SYSTEM/360 OS/DOS ITF: PL/I INTRODUCTION</u> <u>PROSRAM NUMBERS 5734-RC1, 5736-RC1</u> This publication is an introduction to the IBM System/360 Operating System (OS) and the IBM System/360 Disk Operating System (DOS) Interactive Terminal Facility: PL/I. It is designed to give a novice programmer the tools he needs to write elementary programs in ITF: PL/I and to enable him to understand the more advanced material found in related publications. Because of this limited scope, therfore, this publication does not cover all the detailed information on system and terminal operation. These details may be found in the IBM SYSTEM/360 OPERATING SYSTEM AND IBM SYSTEM/360 DISK OPERATING SYSTEM INTERACTIVE TERMINAL FACILITY: PL/I TERMINAL USER'S GUIDE, form SC28-6834. 6834.

Program Product Manual, 62 pages /////5734-RC1,5736-RC1

SC28-6834

-6834 IBM SYSTEM/360 OS/DOS ITF: PL/I TERMINAL USER'S GUIDE PROGRAM NUMBERS 5734-RC1, 5736-RC1 This publication provides tutorial information and reference material for users of the PL/I language component of the Interactive Terminal Facility (ITF), a Program Product that operates under the System/360 Operating System (OS) or the System/360 Disk Operating System (DOS). The book tells how to use ITF and how to write programs in ITF: PL/I; it also includes detailed descriptions of the ITF: PL/I language elements, the ITF system commands, as well as error recognition and correction information. Sample programs and examples of the use of ITF: PL/I appear throughout the text. This publication is intended for the ITF: PL/I terminal user. Users with little or no programming experience should be thoroughly familiar with the concepts presented in the publication IBM SYSTEM/360 OS/DOS ITF: PL/I INTRODUCTION, SC28-683. Manual, 233 pages /////5734-RC1,5736-RC1

SC 28-6835

-6835 <u>IBM SYSTEM/360 OS/DOS ITF: BASIC TERMINAL USER'S GUIDE</u> <u>PROSRAM NUMBERS 5736-RC2, 5734-RC3</u> This publication provides tutorial information and reference material for users of the BASIC language component of the Interactive Terminal Facility (ITF), a Program Product that operates under the System/360 Operting System (OS) or the System/360 Disk Operating System (DOS). The book tells how to use ITF, and how to write programs in BASIC; it also includes detailed descriptions of the BASIC language elements, the ITF System commands, as well as error recognition and correction. Sample programs and examples of the use of ITF:BASIC appear throughout the text.

text

This publication is intended for the ITF: BASIC terminal user. No previous knowledge of programming or of the BASIC language is required. Program Product Terminal Users Guide, 165 pages /////5734-RC1,5734-RC3,5736-RC1,5736-RC2

SC28-6836 IBM SYSTEM/360 OS/DOS ITF INSTALLATION REFERENCE MATERIAL PROGRAM NUMBERS 5734-RC1, 3; 5736-RC1, 2 This publication describes the information required by the central computing installation to run the Interactive Terminal Facility (ITF). This includes machine requirements, and operator commnads. ITF runs as a problem program under either the System/360 Operating System (OS) or the System/360 Disk Operating System (DOS). It supports conversational problem solving in the ITF:PL/I and/or ITF:BASIC languages. Program Product Reference Manual, 138 pages /////5734-RC1,5734-RC3,5736-RC1,5736-RC2

SC28-6838

IBM SYSTEM/360 OPERATING SYSTEM (TIME SHARING OPTION) INTERACTIVE TERMINAL FACILITY: PL/1 INTRODUCTION PROGRAM NUMBER 5734-RC2

This publication is an introduction to the IBM System/360 Operating System Time Sharing Option Interactive Terminal Facility: PL/I. It is designed to give a novice programmer the tools he needs to write elementary programs using ITF: PL/I and to enable him to understand the more advanced material found in related publications. Because of this limited scope, therefore, this publication does not cover all the capabilities of ITF: PL/I nor does it include all the detailed information on system and terminal operation. These details may be found in the IBM System/360 Operating System Time Sharing Option Interactive Terminal Facility: PL/I Terminal User's Guide, Order Number SC28-6839. Manual, 72 pages /////5734-RC2

SC28-6839

-6839 IBM SYSTEM/360 OPERATING SYSTEM (TIME SHARING OPTION) INTERACTIVE TERMINAL FACILITY: PL/1 TERMINAL USER'S GUIDE. PROGRAM NUMBER 5734-RC2 This publication provides tutorial and reference information for users of the PL/1 language components of the Interactive Terminal Facility (TTF), an IBM Program Product that operates under the Time Sharing Option (TSO) of the System/360 Operating System (05). This guide tells how to use ITF: PL/I in the TSO environment. It includes detailed descriptions of the ITF: PL/1 language elements, that portion of the TSO command language that applies to ITFL PL/I, and other reference information, including all of the ITF: PL/I terror messages. Sample programs and examples appear throughout the text. This publication is intended for the TSO ITF: PL/I terminal user. Users with little or no programming experience should be thoroughly familiar with the Solos (TSO) ITF: PL/I Introduction, Order Number SC28-6838. Users whose scope of work extends beyond ITF: PL/I should consult the TSO publications listed in the preface. Manual, 268 pages /////5734-RC2,5734-RC4

SC28-6840

-6840 <u>IBM SYSTEM/360 OPERATING SYSTEM (TIME SHARING OPTION)</u> <u>INTERACTIVE TERMINAL PACLITY: BASIC TERMINAL USER'S GUIDE</u> <u>PROGRAM NUMBER 5734-RC4</u> This publication provides tutorial information and reference material for users of the BASIC language component of the Interactive Terminal Pacility (ITF), a Program Product that operates under the Time Sharing Option (TSO) of the System/360 Operating System (OS). The book tells how to use ITF in the TSO environment, and how to write programs in BASIC ; it also includes detailed descriptions of the BASIC language elements, a subset of the TSO command language, as well as error recognition and correction. Sample programs and examples of the use of ITF:BASIC appear throughout the text. This publication is intended for the TSO ITF:BASIC terminal user. No previous knowledge of programming or of the BASIC language is required. Manual, 204 pages /////5734-RC2,5734-RC4

SC28-6841

-6841 <u>IBM SYSTEM/360 OPERATING SYSTEM (TIME SHARING OPTION)</u> <u>INTERACTIVE TERMINAL FACILITY INSTALLATION REFERENCE MANUAL</u> <u>PROGRAM NUMBERS 5734-RC2, 5734-RC4</u> This publication describes the information required by the central computing installation to install and run the Interactive Terminal Facility (ITF). This includes installation procedures, storage estimates, ITF control user functions, and terminal messages. ITF runs as a command processor under the Time Sharing Option (TSO) of System/360 Operating System (OS). It supports conversational problem solving in the ITF:PL/1 and/or ITF:BASIC languages. This publication is intended for the TSO ITF control users to the TSO System.

Manual, 90 pages /////5734-RC2,5734-RC4

SC28-6842

This publication provides the information necessary to use the Code and Go FORTRAN processor formation necessary to use the Code and Go FORTRAN processor for foreground programs developed in an IBM System/360 Time Sharing Option (FSO)

developed in an IBM System/360 Time Sharing Option (f30) environment. Code and Go is a compile-and-go processor that compiles at a fast rate and produces an object program directly in main storage. For the TSO foreground, Code and Go was specifically developed for users who place a premium on quick compilation and execution, and on easy and rapid debugging. This publication, while primarily directed to engineers, mathematicians, and others who may not be full-time, professional programmers, also provides information for experienced production programmers of a large program for later execution in a batch environment. Readers must be familiar with the FORTRAN IV language as described in the publication IBM System/360 and System/370 FORTRAN IV

Language, Order No. GC28-6515. Included are explanations of that portions of that portion of the TSO command language that is directly relevant to the needs of the Code and Go foreground user, a sample terminal session, a section on programming sconsiderations, and other reference information. Also provided are a discussion of the FORTRAN syntax checker and its associated messages, and a listing (#ith explanations) of compiler-related and load module execution diagnostic messages. messages. Program Product Manual, 186 pages /////5736-CB2,5736-LM2,5734-LM1,5734-F01

6028-6844

-6844 IBM SYSTEM/360 <u>OPERATING SYSTEM FORTRAN LV LIBRARY MOD 1</u> <u>DESIGN OBJECTIVES - PROGRAM NUMBER 5734-LM1</u> This Program Product Design Objectives (PPDO) describes the design objectives and provides the estimated availability date of the subject Program Product. Design Objective Sheet, 1 page 360,370//25/OS,OTSO,OASP,CALL//

GC28-6847

-6847 IBM SYSTEM/360 OPERATING SYSTEM FORTRAN IV LIBRARY (MOD II) <u>PROSRAM NUMBER 5734-LM3</u> This Program Product Design Objectives (PPDO) describes the design objectives and provides the estimated availability date of the subject Program Product. Design Objectives, 2 pages 360,370//25/0S,DTSO,OASP,CALL//

SC28-6852

IBM SYSTEM/360 OPERATING SYSTEM: FORTRAN IV (<u>H</u> EXTENDED) COMPILER, PROGRAMMER'S GUIDE - PROGRAM NUMBER 5734-F03 5734-LM3 COMPTIENT, PROGRAMMENTS GOIDE _ PROGRAM NUMBER 5734-E03 5734-E03 This publication describes the steps to compile, link edit, and execute a FORTRAN IV program using the FORTRAN IV (4 Extended) compiler, an IBM Program Product that operates under the control of the operating system. The methods of invoking each step, input to the steps, and output from the steps, are detailed. In addition, compiler options, features of the operating system used by the FORTRAN programmer, and practices for coling more efficient FORTRAN programs are discussed. This publication is directed to programmers familiar with the FORTRAN IV language. Previous knowledge of the operating system is not required. Information in this publication pertaining to OS/VS2 is for planning purposes until that product is available. Manual, 208 pages /////5734-FO3,5734-EM3

5728-6853

-6853 IEM OS CODE AND GO FORTRAN AND FORTRAN IV (G1) FROGRAMMER'S <u>GUIDE, PROG. NOS. 5734-FO1, 2, -LM1</u> This publication is directed to programmers using either the IEM System/360 Code and GO FORTRAN or FORTRAN IV (G1) compiler. It explains how to use the IBM System/3600 Operating System to compile, link edit, and execute programs written in the IBM System/360 FORTRAN IV language. In addition, it contains information on processing efficiency, extended error handling, debagging specifications, and Assembler language subroutine linkage conventions.

GC28-6854

PROFERENTIAL SPECIFICATIONS PROD. 5734-FO2 SPECIFICATIONS The Program Product Specifications (PPS) describe the warranted specifications of the subject Program Product. Program Product Specifications, 2 pages 360,370//25/0S.0TS0,0ASP,CALL//

SC28-6855

-6855 OS (TSO) TERMINAL USER'S SUPPLEMENT FOR FORTRAN IV (G1) PROCESSOR AND TSO FORTRAN PROMPTER, 5734-FO2, - CP3, -LM1 This publication describes the use of the FORTRAN IV (G1) compiler and the TSO FORTRAN prompter from a TSO Perminal. It is intended as a supplement to the IBM System/360 OS TSO Terminal User's Guide. This book describes the G1 compiler and its features, and methods of invoking the compiler and the Prompter, diagnostic messages that a user receives at his terminal, and reference information. It makes no attempt to cover general TSO operation, which is covered in the TSO Terminal User's Guide. The FORTRAN IV (G1) compiler is an extended version

Guide. The FORTRAN IV (G1) compiler is an extended version of the FORTRAN G compiler, adapted for more efficient use from a time-sharing terminal. The Prompter provides the interface between the compiler and the user, creating a conversational environment for the G1 programmer. This publication is intended for use by FORTRAN programmers of all levels, but its approach is essentially toward the inexperienced programmer. It is not a reference document for the system programmer.

Co-requisite publications for this book are the IBM System/360 Operating System TSO Terminal User's Guide, Order No. GC28-6763, and the IBM System/360 Operating System Time Sharing Option Command Language Reference, Order No. GC28-6732. Manual, 124 pages /////5734-F02,5734-CP3,5734-LM1,5734-F03

SC28-6856

-6856 <u>FORTRAN IV (G1) PROCESSOR AND TSO FORTRAN PROMPTER FOR OS</u> <u>AND VM/370 (CMS): INSTALLATION REPERENCE MATERIAL, PROG.</u> <u>NOS. 5734-FO2, 5734-CP3</u> This publication describes the internal logic of the FORTRAN IV (G1) compiler. The FORTRAN (G1) compiler, an extended version of FORTRAN IV (G), is adapted to a time sharing as well as a batch environment. It is a program product that operates under the IBM System/360 Operating System. It provides the ability to store object programs and to produce source and object listings, storage maps, and object decks. In addition, the FORTRAN IV (G1) compiler produces a terse form of output comprised of error messages and compiler statistics, suitable for terminal display. This program logic manual is intended for use by persons involved in program mantenance. Program logic information is not necessary for the use and operation of the FORTRAN (G1); therefore, distribution of this publication is limited to licensees who have the aforementioned requirement. Program Product Manual, 48 pages /////5734-FO2,5734-FO3,5734-CB3

SC28-6858

-6858 <u>FORTRAN IV LIBRARY (MOD I) FOR OS & VM/370 (CMS):</u> <u>INSTALLATION REFERENCE MATERIAL, PROGRAM NUMBER 5734-LM1</u> This publication describes the information required by the central computing installation to install and run the FORTRAN IV Library (Model 1). The information includes installation procedures, storage estimates, system in formation, and library-produced messages. The FORTRAN IV Library (Model 1) operates with the FORTRAN E, G, and H compilers, with FORTRAN IV (G1), and with the Code and Go FORTRAN compiler. The library supports features not contained in the base FORTRAN IV library, such as list-directed I/O, improved data conversion, and ASC11 support. The library also includes special interfaces for running in the TSO foreground. This publication is intended for Operating System/360 personnel responsible for installing the libary, as well as for the system programmer responsible for maintenance of the library within the system. Program Product Manual, 65 pages /////5734-LM1

SC28-6859

-6859 CDDE AND GO FORTRAN PROCESSOR FOR OS & VM/370 (CMS): INSTALLATION REFERENCE MATERIAL, PROG. NO. 5734-FO1 This publication describes the information required by the central computing installation to install and run the FORTRAN IV Code and Go compiler. The information includes installation procedures, storage estimates, system information, and messages produced by the compiler. This publication is intended for Operating System/360 personnel responsible for installing the FORTRAN IV Code and Co compiler, as well as for the system programmer responsible for maintaining it within the system. Manual, 60 pages /////5734-FO1

SC28-6861

 6061

 FORTRAN IV (H EXTENDED) COMPILER AND FORTRAN LIBRARY

 (MOD II) FOR OS & VM/370 (CMS): INSTALLATION REFERENCE

 MATERIAL, FROG. NOS. 5734-FO3, 5734-LM3

 The FORTRAN IV (H Extended) compiler and the FORTRAN IV

 Library (Mod II) are released as independent components that

 require installation under the IBM System/360 Operating

 System System. This publication describes the procedures for installing FORTRAN IV (H Extended) compiler and the FORTRAN IV Library (Mod II). It is intended for use by system programmers or planners who supervise the generation and maintenance of an installation's operating system.

Manual, 64 pages /////5734-F03,5734-LMB

GC 28-6862

-6862 IBM SYSTEM/360 OPERATING SYSTEM: FORTRAN IV (H EXTENDED) <u>COMPILER PROGRAM PRODUCT SPECIFICATIONS</u> <u>PROGRAM NUMBER 5734-F03</u> The Program Product Specifications (PPS) describe the warranted specifications of the subject Program Product. Specifications, 2 pages 360, 370//25/0S,0TS0,0ASP,CALL//

GC28-6863

OB FORTRAN IV LIBRARY (MOD II) - PPS - PROG. NO. 5734-LM3 The Program Product Specifications (PPS) describe the warranted specifications of the subject Program Product. Systems Reference Library Manual, 2 pages 360, 370//25/05,0TS0,0ASP,CALL//

-6864 <u>FORTRAN IV MATHEMATICAL AND SERVICE SUBPROGRAMS:</u> <u>SUPPLEMENT</u> <u>FOR MOD I & MOD II LIBRARIES, PROG. NOS. 5734-LMI, 5734-LM3</u> This publication is a supplement to IBM System/360 Operating System: FORTRAN IV Library-Mathematical and Service Subprograms, Order NO. GC28-6618. Together, these publications describe the mathematical and service subprograms in the FORTRAN IV Mod I and Mod II libraries. In general, the base publication documents those sub-programs that handle single and double precision quantities; this supplement documents those subprograms that handle extended precision quantities. Systems Reference Library Manual, 34 pages /////5734-LM1,5734-LM3

SC28-6865

SC28-6864

188 OS FORTRAN IV (H EXTENDED) COMPILER AND LIBRARY (MOD II) MESSAGES, PROG. NOS. 5734-FO3, 5734-LM3 No abstract available. Manual, 152 pages /////5734-FO3,5734-LM3

SC28-6868

1BM SYSTEM/360 OPERATING SYSTEM FORTRAN IV (H EXTENDED PLUS COMPILER & LIBRARY USER SUPPLEMENT - PROGRAM NUMBER 5799-AAW This publication contains information describing the use

This publication contains information describing the of the FORTRAN IV (H Extended Plus) compiler, an enhancement to the FORTRAN IV (H Extended) compiler program product. It supplements the following publications: IBM System/360 Operating System: FORTRAN IV (H Extended) Compiler Programmer's Guide, Order No. SC28-6852

IBM System/360 Operating System: FORTRAN IV (H Extended) Compiler and Library (Mod II) Messages, Order No. SC28-6865

IBM System/360 Operating System: FORTRAN IV Mathematical and Service Subprograms Supplement for Mod I and Mod II Libraries, Order No. SC28-6864

The supplementary information for each publication listed above is treated a separate chapter in this publication. The chapter on the Programmer's Guide describes the new options, OPTIMIZE (3) and IL, available to the programmer using the (H Extended Plus) compiler and FORTRAN programming considerations for these options and for other compiler improvements. The chapter on the Mod I and Mod II Libraries describes the changes made to a number of mathematical subprograms to make their processing more efficient. Unless otherwise noted, all information in the base publications apply to this supplement. Manual, 32 pages /////5799-AAW

GC28-6872

SYSTEM/360 DISK OPERATING SYSTEM FORTRAN IV LIBRARY, OPTION 1 - PROGRAM PRODUCT DESIGN OBJECTIVE PROSRAM NUMBER 5746-LM3 The Program Product Design Objectives (PPDO) describe the design objectives and provide the estimated availability
date of the subject Program Product.
Design Objective, 2 pages
360,370//25/DOS//

GC28-6878

-6878 <u>OS/VS1 RES SYSTEM PROGRAMMER'S GUIDE</u> This guide is required by system programmers who plan, install, and maintain RES (Remote Entry Services) under VS1. The guide describes the facilities and operational requirements for both the central computer and the workstations. The procedure to be followed for generating and installing RES is explained. Manual, 173 pages //38///5741

GC28-6879

-6879 <u>OS/VSI RES WORKSTATION USER'S GUIDE</u> This user's Guide is intended for an RES workstation user who creates one or more jobs to be sent, using RES (Remote Entry Services), to a central computer for processing. In addition, this book can be used by one who merely operates the RES workstation, sending jobs created by others. The book describes input and output gueues and how the workstation user can control them. The workstation commands available to the user are described according to their function. The parameters used for various forms of the commands are explained. For each type of RES workstation, there is a separate chapter that describes its operation. This portion of the book can be tailored to each installation's requirements by removing chapters that pertain to types of workstations not used by that installation. For a user's guide to be used only at one workstation, only the pertinent chapter need be retained.

retained. Manual, 214 pages //38///5741

SC28

GC28-6881 PORTRAN INTERACTIVE DEBUG FOR OS(TSO) AND VM/370(CMS) <u>PROGRAM PRODUCT DESIGN OBJECTIVES, PROG. NO. 5734-FO5</u> The Program Product Design Objectives (PPDO) describe the design objectives and provide the estimated availability date of the subject Program Product. Flyer, 1 page 360, 370//25/0S,OTSO,OASP,CALL//

GC28-6882

DISK OPERATING SYSTEM FORTRAN IV LIBRARY OPTION 1 - PROGRAM PRODUCT SPECIFICATIONS - PROGRAM NUMBER 5746-LM3 The Program Product Specifications (PPS) describe the warranted specifications of the subject Program Product. Specifications, 2 pages 360,370//25/DOS//

-6883 <u>DOS FORTRAN IV LIBRARY OPTION/PROGRAMMERS'S GUIDE</u> <u>SUPPLEMENT - PROGRAM PRODUCT 5746-LM3</u> This publication is directed to programmers using the FORTRAN IV Library Option 1, a program product used with the Disk Operating System. The Option 1 Library provides DOS users with System/370 input/output device support and ASCII support. (ASCII is an acronym used to refer to the American National Standard Code for Information Interchange.) ASCII support allows users to process and create magnetic tape data sets recorded in ASCII code and to specify larger block sizes for EBCDIC tape data sets. This publication is a supplement to, and should be used in conjunction with, the publication, Disk Operating System: FORTRAN IV Programmer's Guide, Order No. 3C28-6397. Programmers are assumed to be familiar with its contents. The supplement contains sections on using and installing the Option 1 library and on running the sample program. For information on how to compile, linkage edit, and execute a DOS FORTRAN IV program, the appropriate sections of the programmer's guide should be consulted. Manual, 20 pages /////5746-LM3 SC28-6883 GC28-6884 UM/370: GENERAL INFORMATION, PROG. NOS. 5734-F01,2,3,5 -LM1,3,-CP3 Manual, 42 pages ////5734-LM1,5734-F03,5734-F02,5734-F01,5734-F05,5734-CP3, 5734-LM3 -6885 FORTRAN INTERACTIVE DEBUG FOR OS (TSO) & VM/370 (CMS): TERMINAL USER'S GUIDE, PROG. NO. 5734-FOS This manual provides the information required to use FORTRAN Interactive Debug to debug Code and Go FORTRAN or FORTRAN G1 programs from a TSO terminal. FORTRAN Interactive Debug is a conversational, symbolic debugging language with which the FORTRAN programmer can dynamically control the execution of his program. While using it, he can stop and start execution, examine and change values of program variables, dynamically control the Extended Error Handling facility, display execution frequencies for program statements, and trace control transfers as they occur. The intended audience is the TSO FORTRAN programmer who codes in Code and Go FORTRAN or FORTRAN G1. The first section of the book describes FORTRAN Interactive Debug, its invocation, and its use, and gives instructions for compiling FORTRAN programs so that they can be processed under interactive debug. The second section is a reference section containing all the FORTRAN Interactive Debug subcommands. The third section. Co-requisite Publications: OS (TSO) Code and Go FORTRAN Processor Terminal User's Guide. Order NO. SC28-6842 SC28-6885

Co-requisite Publications: OS (TSO) Code and Go FORTRAN Processor Terminal User's Guide, Order No. SC28-6842 OS (TSO) Terminal User's Supplement for FORTRAN IV (G1) Processor and TSO FORTRAN Prompter, Order No. SC28-6855 Manual, 116 pages /////5734-F05

SC28-6886

The policy of the process of the pro

installation procedures, storage estimates, system installation procedures, storage estimates, system information, messages, and problem determination aids. FORTRAN Interactive Debug provides a conversational, symbolic debugging capability for the TSO FORTRAN programmer. Using interactive debug, the Code and Go FORTRAN or FORTRAN Gi programmer can dynamically control the execution of his program, examine and change values of program variables, dynamically control the Extended Error Handling Facility, display execution frequencies for program statements, and trace control transfers as they occur. This publication is intended for OS personnel responsible for installing FORTRAN Interactive Debug, as well as for the system programmer responsible for maintaining it within the system. Manual, 60 pages Manual, 60 pages

GC28-6888

PORTRAN INTERACTIVE DEBUG FOR OS (ISO) & VM/370 (CMS): PROJ. PROD. 5734-PO5 SPECIFICATIONS The Program Product Specifications (PPS) lescribe the warranted specifications of the subject Program Product. Specification Sheet, 2 pages 360,370//25/OTSO//

-6891 IBM VM/370 (CMS) TERMINAL USER'S GUIDE FOR FORTRAN IV <u>PROGRAM PRODUCTS 5734-F01, -F02, -F03, -LM1, 6 -LM3</u> This user's guide is intended for FORTRAN programmers who will be using the IBM System/360 OS FORTRAN IV (G1) or Code and 30 FORTRAN IV compiler and the FORTRAN IV Library (Mod 1) or the FORTRAN IV (H Extended) compiler and the IBM FORTRAN IV Library (Mod II) under the control of the Conversational Monitor System component of the Virtual Machine Facility/370. It is assumed that the reader is familiar with the FORTRAN IV Language and the CMS component of VM/370. Tamilal with the transformed and the transform

3228-6893

CODE AND GO FORTRAN FOR OS AND VM/370 (CMS) <u>PROGRAM NUMBER 5734-FO1 - FUNCTIONAL DESCRIPTION</u> This Program Product Functional Description (PPFD) describes the functional capabilities of the subject Program Product, which has a Programming Service Classification of C. Flyer 360,370//25/05,0TSO,0ASP,CALL//

GC28-6894

-6894 FORTRAN IV LIBRARY (MOD I) FOR OS & VM/370 (CMS), PROG. PROD. 5734-IMI FUNCTIONAL DESCRIPTION This document contains a functional description of FORTRAN IV Library (Model 1) which auguments the FORTRAN IV Library by supporting the following: 1. List-directed I/O statements 2. Direction of PAUSE and STOP statement messages

- з.
- Direction of PAUSE and STOP statement messages to a terminal More accurate conversion routines for all data, providing the same results as conversions by the FORTRAN IV (G1) and Code and Go FORTRAN compilers Under OS, tape data sets written in the American National Standard Code for information Interchange (also referred to as ASCII) er. 1 page Flyer, 1 page 360,370//25/05,0TSO,0ASP,CALL//

3028-6895

-6895 OS (ISO) INTERACTIVE TERMINAL FACILITY: PL/I AND BASIC, FUNCTIONAL DESCRIPTION - PROG NOS. 5734-RC2; 5734-RC4 This Program Product Functional Description (PPFD) describes the functional capabilities of the subject Program Product, which has a Programming Service Classification of C. Flyer, 2 pages 360,370//39/0TSD//

GC28-6897

-6897 <u>OS INTERACTIVE TERMINAL FACILITY: PL/I AND BASIC - PROG.</u> <u>NOS. 5734-RCI, 5734-RC3, - FUNCTIONAL DESCRIPTION</u> This Program Product Functional Description (PPFD) describes the functional capabilities of the subject Program Product, which has a Programming Service Classification of C. The OS Interactive Terminal Facility (ITF) provides problem Solvers with PL/I and /or BASIC programming in a time-sharing environment. Users can build, modify, save, retrieve, execute, and debug PL/I and/or BASIC programs from remote terminals, many of which may be sharing the computer's CPU time simultaneously. Flver, 4 pages Flyer, 4 pages 360,370//29/05,0TS0,0ASP,CALL//

3228-8200

-8200 <u>SYSTEM/370 PLOGRAM PRODUCTS: LANGUAGE AND SORT PROCESSORS</u> <u>-OS, DOS, VM/370-CMS (CATALOG)</u> This catalog is a quick reference to the IBM Program Products that provide language and Sort/Merge Processing support for HDM System/370 and System/360 running: o DOS and DOS/VS DOS and DOS/VS o CMS Subsystems of VM/370

The language products described here include compilers with associated libraries, and various related user productivity aids for: COBL

0 FORTRAN

- o PL/I BASIC
- ō ō
- APL RPG o

o Assembler IBM Program Products are made available under a licensing

agreement; consult your IBM representative for information on obtaining Program Products. A section on how to use this catalog is included, as well as four infaces to Program Products and Program Product Descriptions.

Catalog, 36 pages 360,370//20///

SC28-8300

-8300 <u>B IS FOR BASIC: AN INTRODUCTION TO VS BASIC UNDER CM3</u> <u>PROG. NO. 5748-XXI</u> This book is an elementary text describing a subset of the VS Basic Language as it is used under MCS. It is intended for readers who are unfamiliar with BASIC, with programming, and with computers. Readers with technical backgrounds, and readers who are already familiar with BASIC, should read the VS BASIC Language Reference Manual, Order NO. GC28-8303, which contains a full description of the language, and the VS Basic CMS terminal User's Guide, Order NO. SC28-8306, Basic under CMS.

which contains a more detailed description of how to use VS The technical information contained in this book is summarized in a detachable reference guide appended to the back cover. Manual, 190 pages /////5748-XX1

GC28-8302

-8302 <u>IBM SYSTEM/370 VS BASIC GENERAL INFORMATION - PROGRAM NUMBER</u> <u>5748-XX1</u> This publication is directed to customer employees responsible for planning an installation. It is intended as an aid in evaluation and planning of the VS BASIC program product. It provides general information about the characteristics and capabilities of VS BASIC, listing and discussing the statements, functions, and constants that make up the language, describing the environments in which VS BASIC operates, and summarizes related publications where the user can obtain more specific product information. Manual, 30 pages /////5748-XX1

GC 28-8303

SJUJ SYSTEM/370 VS BASIC LANGUAGE This publication describes and illustrates the use of the VS BASIC Language. The first part presents language statement in a functional manner, taking the reader through various steps in planning a program. The second part is a reference section and presents VS BASIC language syntax and rules of

section and presents vs basic language syntax and futes of manual section is intended to be used with an accompanying Terminal User's Guide or Programmer's Guide for the appropriate operating environment. Manual, 200 pages /////5748-XX1

SC28-8304

-8304 <u>SYSTEM/370 VS BASIC TSO TERMINAL USER'S GUIDE PROGRAM</u> <u>NUMBER 5748-XX1</u> This publication provides the tutorial and reference information necessary to use the VS BASIC language to develop programs under the Time Sharing Option (TSO) of VS2. The first part of the book contains detailed explanations of that portion of the TSO language relevant to the needs of the typical VS BASIC user. Among the topics discussed are creating and modifying programs, using stream and record files in programs, the interactive debug facility, and special implementation considerations. The second part of the book contains reference information for the commands discussed in the first part. Manual, 148 pages /////5748-XX1

SC28-8306

-8306 <u>SYSTEM/370 VS BASIC CMS TERMINAL USER'S GUIDE</u> <u>PROG. NO. 5748-XX1</u> This publication provides the tutorial and reference information necessary to use the VS BASIC language to develop programs under the Conversational Monitor System (CMS) component of the Virtual Machine Facility/370 (VM/370). It contains detailed explanations of that portion of the VM/370 command language directly revelent to the needs of the typical VS BASIC user, a sample terminal session, a discussion of the interactive debugging commands, and other reference information, including a description of the batch processing facility. Manual Manual /////5748-XX1

SC28-6891

SC28-8308 SISTEM/370 VS BASIC DOS/VS AND OS/VS PROGRAMMER'S GUIDE PRO3. NO. 5748-XX1 This publication is directed to the VS BASIC user

programming in the batch environment of DS/VS (VS1 or VS2) or DDS/VS, and describes how to compile and execute a program written in VS BASIC, a program product. It contains information about processor options used with the program product, and about job control statements needed to run the product.

It is intended to be used with System/370 VS BASIC Language, Order No. GC28-8303, to provide a complete guide to running VS BASIC in a batch environment. No previous experience with either DDS/VS or OS/VS is required for use of this publication.

Manual /////5748-XX1

SC28-8309

-8309 SYSTEM/370 VS BASIC INSTALLATION REFERENCE MATERIAL PROGRAM NUMBER 5748-XX1 This publication provides installation personnel with information on how to install the VS BASIC processor under OS/VS, DOS/VS, TSO, and CMS. Included with the step-by-step procedure for each environment are storage information and system programmer considerations. This publication is essentially supplemental, in that it assumes the availability or familiarity with other system publications pertaining to the use of the environment under which VS BASIC is to operate. Manual, 132 pages /////5748-XX1

SC28-8310

-8310 <u>B IS FOR BASIC AN INTRODUCTION TO VS BASIC UNDER CMS</u> <u>PROS. NO. 5748-XXI</u> This book is an elementary text describing a subset of the VS BASIC language as it is used under CMS. It is intended for readers who are unfamiliar with BASIC, with programming, and with computers. Readers with technical backgrounds, and readers who are a lready familiar with BASIC, should read the VS BASIC Language Reference Manual, Order NO. GC28-8303, which contains a full description of the language, and the VS BASIC CMS Terminal User's Guide, Order NO. SC28-8306, which contains a more detailed description of how to use VS BASIC under CMS. The technical information contained in this book is summarized in a detachable reference guile appenled to the back cover.

back cover.

Manual ////5748-XX1

GC28-8311

-6311
<u>SYSTEM/370 VS BASIC, PROG. PROD. 5748-XX1 SPECIFICATIONS</u> The VS BASIC processor, which operates in time-sharing and batch environments, is used for compiling and executing programs written in the BASIC Language. With VS BASIC, the user can execute a program immediately after compilation or can store it and execute it at a later time. VS BASIC is designed to operate in virtual storage systems. It operates in the time-sharing environments: CKS (Conversational Monitor System) of VM/370 and TSO (Time Sharing Option) under VS2, and as a batch compiler under control of VS1, VS2, DOS/VS, and CMS This publication replaces the Program Product Design Objectives, Order No. GX28-8301, at release time. It is aimed at customer employees and prospective customers responsible for planning and maintaining an installation. It provides information upon which the IBM Warranty and License Agreement for rhe product is based. It describes the program product functions and capabilities, programming system information, compatibility considerations, reference material, and Programming Service Classification. Specification Sheet, 2 pages /////5748-XX1

GC28-8313

-8313 <u>VIDE2/370 INCLUDING THE CICS FEATURE GENERAL INFORMATION</u> <u>PROBRAM NUMBERS 5734-RC5 AND 5736-RC3</u> This publication gives an overview of IBM'S VIDED/370 system. The information herein is intended primarily for management personnel as an aid in planning and evaluation. Publications to assist in the actual operation of VIDE0/370 are listed under "Reference Material" on page 19. Manual, 22 pages /////5734-RC5,5736-RC3

GC30-2012

DS/MFT, <u>OS/MVT AND OS/VS1: CRJE CONCEPTS AND FACILITIES</u> <u>PROS. NO. 360S-RC-551 (MFT/MVT), 5741-SC1-0A (VS1)</u> This publication contains information about Conversation Remote Job Entry (CRJE) under OS/MFT, OS/MVT, and OS/VS1. It describes the system concepts, facilities, and points out the responsibilities of those involved in the overall

An appendix of related publications and a glossary of terminology is included. Manual, 36 pages 360,370//38/OS,OTSO,OASP,CALL//

GC30-2014 OSYMPT, OSYMVT AND OSYVS1: CRJE TERMINAL USER'S GUIDE PROG. NO. 3605-RC-551 (MFT/MVT), 5741-SC1-0A (VSI) This publication serves primarily as a guide for the inexperienced CRJE (Conversational Remote Job Entry) terminal user and as a reference for the experienced CRJE user.

CRJE user. This publication describes the functions of CRJE and the terminal commands that enable the user to perform these functions. The commands and subcommands are described in detail, and examples illustrate how they may be used. Terminal messages are documented with explanations and corresponding system and user responses. Manual, 179 pages 360, 370//38/OS,OTSO,OASP,CALL//

GC30-2016

-2016 OS/MPT, OS/MVT AND OS/VS1: CRJE SYSTEM PROGRAMMER'S GUIDE PROG. NO. 360S-RC-551 (MPT/MVT), 5741-SC1-0A (VS1) This publication contains information to aid the system programmer and the central computer operator in the installation of, the operation of, and use of Conversational Remote Job Entry (CRJE). This publication describes CRJE and the facilities it provides users at remote keyboard terminals attached by communications lines to an IBM System/360 or IBM System/370 that uses the MFT, MVT, or VS1 options of the operating system (OS).

that uses the MFT, MVT, or VSI options of the operating system (OS). Information about the CRJE task, its operating environment, system generation considerations, and the central operator command facility is included. Central messages are described with explanations and suggested

messages are described with explanations and suggested operator responses. This publication also includes a discussion of CRJE storage estimates and offers some performance guidelines to aid the system programmer in tuning his CRJE system. Manual, 65 pages 360, 370//38/OS,OTSO,OASP,CALL//

GC30-2022 <u>OS TCAM CONCEPTS AND FACILITIES, PROG. NO. 360S-C2-548</u> This publication provides a basic introduction to the concepts of and the facilities provided by the Tele-communications Access Method (TCAM) under the MFT, MVT, communications Access Method (TCAM) under the MFT, MVT, VS1, and VS2 options of the operating system (OS). It also briefly describes the characteristics and operating concepts of a complete, centralized, real-time telecommunications access method that controls allocation and use of remote station resources. TCAM facilities control the transfer, editing, and processing of data from remote stations. Variety, flexibility, and modularity of these TCAM facilities permit selection of the necessary support or any telecommunications applications. application.

A basic knowledge of IBM System/360 and IBM System/370 machine concepts and data management techniques is required for an understanding of this publication. Manual, 56 pages /TP/30///5741,5742

GC 30-2025

-2025 <u>OS TCAM USER'S GUIDE (OS/MFT, /MVT: OS/VS1, /VS2)</u> <u>PROG. NO. 360S-CQ-548; VS COMPONENTS 5741(\$2)-SC1-21</u> The TCAM USER'S Guide is for systems analysts and programmers who must design, write, and install a TCAM program. It is both a guide for diagnosis and a problem determination handbook. Information provided includes: • An overview of TCAM • Functional checklists for coding and diagnosing sections of a TCAM program • Coding considerations • Checklists of possible errors • How and when to dump TCAM and its service aids • How to read TCAM dumps • Relationships between OS and TCAM control blocks • A summary of TCAM macros and operands • A detailed description of each field in a TCAM formatted dump

- formatted dump

Prerequisites:

Prerequisites: IBM System/360 Operating System Telemcommunication Access Method (TCAM) Concepts and Facilities, GC30-2022 OS TCAM Programmer's Guide and Reference Manual, GC30-2024. Manual, 238 pages /TP/30///5741,5742

GC30-2034

-2034 OS/VS TCAM PROGRAMMER'S GUIDE, PROG. NO. 5744-AW1 This book is a coding guide of the programmer who must construct or modify a TCAM message control program (MCP), or who must write a TCAM-compatible application program. It explains how to write a TCAM MCP, how to write a TCAM-compatable application program, and how to use a variety of auxiliary service facilities. Also included is information that might be of use in planning and setting up a Teleprocessing system incorporating TCAM. The reader is expected to be familiar with the contents of the publication (OS TCAM Concepts and Facilities,) Order No. GC30-2022. Guide, 500 pages Guide, 500 pages /TP/30///5742,5744-AW1

GC30-2035 -2035 <u>OS/VS1 TCAM LEVEL 2 COMPONENT RELEASE GUIDE</u> This publication contains changes and additions to OS/VS publications as a result of component release 2 of OS/VS1 TCAM. Publications affected are: OS/VS1 System Messages - GC38-1001 OS/VS1 System Messages - GC28-6551 OS/VS1 System Data Areas - GC28-6628 The material in this book is intended for the system programmer who must construct or modify a TCAM message control program, or an application programmer who must write a TCAM compatible application program. Guide, 32 pages /TP////5744-AW1

GC30-2036

-2036 <u>OS/VS TCAM LEVEL 4 COMPONENT RELEASE GUIDE</u> This publication contains changes and additions to OS/VS publications as a result of component release 4 of TCAM. Publications affected are: OS/VS Message Library: VS1 System Codes, GC38-1003 OS/VS Message Library: VS2 System Codes, GC38-1001 OS/VS Message Library: VS2 System Messages, GC38-1001 OS/VS Message Library: VS2 System Messages, GC38-1002 OS/VS1 Storage Estimates, GC24-5094 OS/VS2 Storage Estimates, GC28-0604 OS/VS2 TS0 Guide, GC28-0604 OS/VS2 TS0 Guide, GC28-0644 OS/VS2 TS0 Command Language Reference, GC28-0646 The material in this book is intended for the system programmer who must construct or modify a TCAM message control program, or an application program. Manual, 70 pages /TP/30///5742,5744-AW1

GC30-2037

-2037 OPERATOR'S LIBRARY: OS/VS TCAM - PROGRAM NUMBER 5744-AW2 <u>COMPONENT NUMBERS 5741-SC1-21</u> AND 5742-SC1-21 For users of TCAM (Telecommunications Access Method), Level 5 and above; VS1 and VS2. This book familiarizes the operator with TCAM procedures and commands, and provides a convenient reference. For more details on Level 5 TCAM and the operators commands, see the OS/VS TCAM Programmer's Guide, Order No. GC30-2044. Manual, 40 pages /TP/30///5744-AW1,5744-AW2,5742

GC30-2038

-2038 OS/VS TCAM LEVEL 5 COMPONENT RELEASE GUIDE This publication contains changes and additions to OS/VS publications as a result of component releases 2, 4, and 5 of VS TCAM. A vertical line to the left of an entry in this publication indicates a change that corresponds to Component Release 5; all other changes correspond to Component Release 2 or 4. Publications updated by this document are:

OS/VS Message Library: VS1 System Coles - GC38-1003 OS/VS Message Library: VS2 System Coles - GC38-1008 OS/VS Message Library: VS1 System Messages - GC38-1001 OS/VS Message Library: VS2 System Messages - GC38-1002 OS/VS Message Library: Routing and Descriptor Codes -GC38-1004 GC38-1004 OS/VS 1 System Generation Reference - GC26-3791 OS/VS 2 System Generation Reference - GC26-3792 OS/VS 1 Storage Estimates - GC24-5094 OS/VS 2 Storage Estimates - GC28-0604 OS/VS 2 System Data Areas - SY28-0606 OS/VS1 Supervisor Logic - SY24-5155 OS/VS2 TS0 Command Language Reference - GC28-0646 OS/VS2 TS0 Suide - GC28-0644 Manual, 151 pages /TP/30///5744-AW2,5742

GC30-2041

-2041 OS/VS2 TCAM PROGRAMMER'S GUIDE For users of TCAM (Telecommunications Access Method). This book is a coding guide for the programmers who must construct or molify a TCAM message control program (MCP) or write a TCAM - compatible application program. It also explains how to use a variety of auxiliary service facilities. It contains information that might be of use in planning and setting up a teleprocessing system incorporating TCAM/VTAM (Virtual Telecommunications Access Method) and SNA (Systems Network Architecture). The reader should be familiar with OS/VS TCAM Concepts and Facilities, GC30-2042. GC30-2042. Manual, 800 pages /TP/30///5752

GC30-2042

-2042 <u>OS/VS TCAM CONCEPTS AND FACILITIES</u> This publication is an introduction to the Telecommunica-tions Access Method (TCAM) for persons requiring either a general knowledge of TCAM, or a basic unierstanding before studying more detailed documentation. Readers should have a general knowledge of data process-ing and the IBM operating systems. Manual, 60 pages /TP/30///5741,5752

192

-2044 OS/VS TCAM PROGRAMMER'S GUIDE _ PROGRAM NOS. 5744-AWZ, <u>5741-SC1-21</u>, AND 5742-SC1-21 For users of TCAM (Telecommunications Access Method), Level 5 and above; VS1 and VS2. Incorporates TSO (VS2 only). This book is a coding guide for the programmers who must construct or modify a TCAM message control program (MCP) or write a TCAM-compatible application program. It also explains how to use a variety of auxiliary service facilities. It also has information that might be of use in planning and setting up a teleprocessing system incorporating TCAM. The reader should be familiar with OS TCAM Concepts and Facilities, Order No. GC30-2022. Manual, 820 pages /TF/30///5744-AW2,5742

GC30-2045

-2045 <u>OS/VS TCAM USER'S GUIDE</u> The OS/VS TCAM User's Guide is a publication for systems an-alysts and programmers who must design, write and install a TCAM program. It is both a guide for diagnosis and a problem determination handbook. Manual, 350 pages /TP/30///5741,5752

GC30-2047

-2047 <u>OPERATORS LIBRARY: OS/VS1 TCAM</u> The OS/VS1 TCAM Operator's Library is a module in the OS/VS Operator's Library for the operator of teleprocessing sys-tems using the VS1 Operating System and the Telecommunica-tions Access Method (TCAM). If familiarizes the operator with TCAM procedures and commands, and provides a convenient reference. A familiarity with data processing is assumed, however a knowledge of teleprocessing would be helpful. The material in this publication was previously contain-ed in the Operator's Library: OS/VS TCAM, GC30-2037 which was a combination VS1 and VS2 publication. Beginning with VS1 release 3.1 this publication contains VS1 TCAM Operator's Library information, while VS2 TCAM Operator's Library information continues in the publication Operator's Library: Of the commands has been placed at the beginn-ing of this guile for easy reference. Technical terms used in this publication are defined in A bata Processing Glossary, GC20-1699. For more details about OS/VS TCAM and the operator commands, see the OS/VS TCAM Programmer's Guide, GC30-2054. Manual, 30 pages /TP////5744-AW2

GC30-2054

-2054 <u>OS/VSI TCAM PROGRAMMER'S GUIDE</u> <u>OS/VSI TCAM Programmer's Guide</u> - Program No. 5744-AW2 For users of TCAM (Telecommunications Access Method). This book is a coding guide for the programmers who must con-struct or modify a TCAM message control program (MCP) or write a TCAM-compatible application program. It also explains how to use a variety of auxiliary service facilities. It contains information that might be of use in planning and setting up a teleprocessing system incorporating TCAM/VTAM (Virtual Telecommunications Access Method) and SNA (Systems Network Architecture). The reader should be familiar with OS TCAM Concepts and Facilities, Order No. GC30-2042. Manual, 792 pages /TP////5744-AW2

GC30-3001

-3001 <u>IBM 3735 PROGRAMMER'S GUIDE (OS, DOS, AND VS SYSTEMS)</u> This publication provides system programmers, application programmers, and operators with the information they need to use IBM 3735 Programmable Buffered Terminal facilities in a teleprocessing system. All readers should have a general knowledge of System/360 and System/370 data processing techniques in a teleprocessing environment. Those responsible for designing or installing part or all of a system that includes IBM 3735 terminals should have a detailed knowledge of teleprocessing systems. All users of this book should be familiar with the information contained in IBM 3735 Programmable Buffered Terminal Concept and Application, GA27-3043, which describes the operating characteristics and features of the 3735 terminal. Programmer's Guide, 200 pages

Programmer's Guide, 200 pages // 30// 3735/

GC30-3002

-3002 3704 <u>6</u> 3705 <u>COMMUNICATIONS CONTROLLERS, EMULATION PROGRAM</u> <u>GENERATION AND UTILITIES, GUIDE AND REFERENCE MANUAL</u> <u>PROG. NOS.</u> 360H-TX-033,35,36; 5735-SC1; 5744-ANI, 5747-AG1 The purpose of this publication is to provide the information necessary to generate the IBM 3705 Emulation Program using emulation generation macro instructions. The book is intended for analysts and programmers responsible for generation and maintenance of Emulation Programs and for IBM systems engineers and field engineers. The Emulation Program allows the 3705 Communications Controller to operate as an IBM 2701, 2702, or 2703 Transmission Control Unit, or any combination of the three. This publication describes the Emulation Program generation procedure, the loader utility, and the Dump utility. Error

GC 30- 20 44

messages for each program are also provided. The prerequisite publication for this manual is Introduction to the IBM 3705 Communications Controller, GA27-3051. Manual, 84 pages //30//3704,3705/

GC30-3003

3704 AND 3705 COMMUNICATIONS CONTROLLERS ASSEMBLER LANGUAGE This publication is a reference manual for the systems programmer, the systems engineer and the applications programmer coding in the IBM Communications Controller

programmer coding in the IBM Communications Controller Assembler Language. The publication is similar to the IBM System/360 Operating System Assembler Language publication, GC28-6514. The Communications Controller Assembler is similar to the OS Assembler (level P) and the DOS Assembler (level D). The similarity is intended to aid the communications Controller programmer who already has OS or DOS Assembler knowledge. Chapter 1 introduces the assembler language and describes the major differences between the language and the OS and DOS Assembler language. Chapter 2 presents basic assembler language concepts. Chapter 3 describes instruction alignment, machine instruction mnemonics, machine formats and briefly describes the extended mnemonics. mnemonics.

mnemonics. Chapter 4 discusses the instructions to the assemblers, including symbol difinition, data definitions, program sectioning and linkages, symbolic linkages, base register instructions, listing control and program control instructions. Chapter 5 describes the macro language and the procedures for its use. Appendixes A through E contain a summary of assembler instruction fortures and user discusses the isonal describes the ich

Appendixes A through E contain a summary of assembler language features and usage. Appendix F describes the job control language and the storage requirements necessary to produce an assembly, and Appendix G contains messages and codes helpful in debugging a program. Before using this publication, the reader should be familiar with basic programming concepts and techniques. The prerequisite publication is Introduction to the IBM 3705 Communications Controller, GA27-3051. Corequisite to this publication is the IBM 3705 Communications Controller Principles of Operation, GC30-3004. The contents of this publication apply to both OS and DOS users unless noted differently in the text. Manual, 116 pages //30//3704,3705/

GC30-3004

IBM 3704 AND 3705 COMMUNICATIONS CONTROLLERS PRINCIPLES OF OPERATION

DPERATION This publication is the machine reference manual for the IBM 3704 and 3705 Communications Controllers. It provides a direct comprehensive description of (1) the controllers' functional components, (2) the arithmetic, logical, branching, status switching, and input/output operations, and (3) the priority interrupt scheme. It is intended to provide any 3704/3705 user with the knowledge of the controller hardware requirements needed to write or modify a 3704 or 3705 control program. The reader is assumed to have a basic knowledge of lata processing and teleprocessing systems and to have read the Introduction to the IBM 3704 and 3705 Communications Controllers, GA27-3051, which describes the system briefly and describes the features available. features available. Manual, 168 pages //09//3704,3705/

-3005 3704 § 3705 COMMUNICATIONS CONTROLLERS, EMULATION PROGRAM STORAGE § PERFORMANCE REFERENCE MANUAL This publication has two purposes (1) to assist you in determining the storage requirements for the IBM 3705 Emulation Program, and (2) to assist you in determining the 3705 line attachment capability and proper arrangement of lines on the Communications controller's internal priorities for best Emulation Program performance. The publication is intended for systems analysts and systems programmers responsible for defining and generating an Emulation Program, and for IBM systems engineers and salesmen. Chapter 1 summarizes the contents of the book. Chapter 2 defines storage requirements. Chapter 3 defines formulas and procedures for establishing line speeds and priorities for best performance. You should be familiar with the information contained in the IBM 3705 Communications Contoller Emulation Program generation and Utilities, Guide and Reference Manual, GC30-3002. A related publication is the IBM 3705 Communications Controller Principles of Operation, GC30-3004. Manual, 30 pages //30//3704,3705/

GC30-3006

3704 <u>6</u> 3705 NCP STORAGE <u>6</u> PERFORMANCE ESTIMATES (FOR <u>DS/TCAM, OS/VS TCAM, <u>6</u> <u>OS/VS 6</u> <u>DOS/VS VTAM USERS), PROG.</u> <u>NOS. 360H-TX-034</u> (OS), <u>5744-BA1</u> (OS/VS) This publication is to be used for planning a network configuration for the IBM 3705 Communications Controller Noticet Control December 2020 for determine a december of the control</u>

Configuration for the IBM 3/05 Communications Controller Network Control Program and for determining storage requirements for that program. The publication was written for systems analysts, systems programmers, IBM systems engineers, and IBM salesmen who are planning for network control program storage requirements and performance.

The first section of the manual shows how to determine total storage by first determining the individual requirements for base and use coding, line and device support, tables, control blocks, buffers, and optional system functions.

system functions. The second section describes the system generation operands and the various combinations of line speeds and priorities that affect performance. Prerequisite ublication: IBM 3704 and 3705 Communications Controller Network Control Program Generation and Utilities Guide and Reference Manual, GC30-3000. Manual, 44 pages //30//3704,3705/

GC30-3008 <u>IBM 3704 AND 3705 COMMUNICATIONS CONTROLLER NETWORK</u> <u>CONTROL PROGRAM/VS GENERATION AND UTILITIES GUIDE AND</u> <u>REFERENCE MANUAL (FOR 05/VS AND DOS/VS VTAM USER'S) - PRO3.</u> <u>NOS. 5744-BA2, 5747-AJ2</u> Provides the information necessary to (1) define and generate a Network Control Program/VS (Version 3) for a local or remote IBM 3704 or 3705 Communications Controller; (2) load the program into the controller; and (3) dump the contents of controller storage. This publication is directed to the systems analyst or systems programmer responsible for performing the above actions.

Prerequisite to use of this publication is a basic understanding of teleprocessing and teleprocessing access methods. A general knowledge of the purposes of the communications controllers may be obtained from the introduction to the IBM 3704 and 3705 Communications Manual, 350 pages /////5744-BA2, 5747-AJ2

GC30-3009

NCP/TCAM NETWORK USER'S GUIDE - PROG. NO. 5735-SC2 This publication is a guide for the user of a communication network controlled by the IBM Network Control Program (NCP) and the Telecommunications Access Method (TCAM). It describes how to generate an efficient NCP/TCAM network, how NCP/TCAM functions, and how to perform problem isolation when necessary.

when necessary. The user's guide is written primarily for the system programmer who installs a communication network and the IBM field engineering representative who supports its The two major areas of discussion are how a network

- The two major areas of discussion are how a network functions normally and what to do when it fails. These areas are presented in the following sections. Section 1 Introduction to the NCP/TCAM network is an overview of the network and its operation. Section 2 How NCP and TCAM communicate describes the data exchange between NCP in a IBM Communications Controller and TCAM in a host computer. Section 3 How NCP operates the communications controller to handle data and ensure its integrity, as well as how to employ the user's own code in block handling routines.

controller to handle data and ensure its integrity, as well as how to employ the user's own code in block handling routines.
o Section 4 - How NCP/TCAM controls the communication network explains the data exchange between the computer terminal, the lines, line control, terminals, sessions, connections, and line error recovery.
o Section 5 - How to diagnose the NCP/TCAM network offers troubleshooting aids and suggestions of what to lo when there is a network failure.
o Finally, there is a collection of reference data for your convenience -- appendixes containing a sample program, reference codes and formats, and generation macros, and a glossary of network terms.
This guide to the network will enhance your understanding of the options available for optimizing performance in your specific network. It can be useful in generating an efficient system and helpful in diagnosing a failure when it occurs. This publication does not attempt to teach the modification of network software; however, it does explain the tools for performing problem determination and suggests some techniques useful in isolating software problems. Manual, 150 pages // 30// 3704, 3705/

GC30-3020

TELEPROCESSING PREINSTALLATION GUIDE FOR IBM 3704 AND 3705 COMMUNICATIONS CONTROLLERS Teleprocessing Preinstallation Guide for IBM 3704 and 3705

Communications ControlLers GC30-3020) Theleprocessing Preinstallation Guide for IBM 3704 and 3705 Communications Controllers GC30-3020) This publication lists the equipment characteristics of the teleprocessing network and communications controller that the user must specify when coding an emulation program or network control program. The publication consists of a series of tables, one for each type of station supported by the program and one for each type of station supported by the program and one for each type of line set with which the controller can be equipped. Each table gives the appropriate values to code for the station or line set represented. For some characteristics several values are listed, the appropriate choice depending on how the user's station or line to operate. In these cases, accompanying notes suggest where the user may learn the values appropriate for his installation. A companion publication, Teleprocessing Installation

GC30-3005

Record for IBM 3704 and 3705 Communications Controllers Record for IBM 3704 and 3705 Communications Controllers (3C30-3021), is useful for recording the equipment characteristics of a particular teleprocessing installation as a guide for coding programs for the communications controller. Manual, 128 pages //09//3704,3705/

GC30-3021

-3021 <u>TELEPROCESSING INSTALLATION RECORD FOR IBM 3704 AND 3705</u> <u>COMMUNICATIONS CONTROLLERS</u> This publication provides the user with a convenient means for recording the details of his 3704 or 3705 based teleprocessing configuration existing or planned that he must know before coding an emulation program or network control program. As furnished, the publication consists of a series of formatted charts, each of which as appropriately labled spaces representing the information items pertinent to a particular type of communication line (such as a multipoint line) and the stations associated with that line. A chart is also provided for recording the hardware units installed in the communications controller, along with related information such as line interface and subchannel addresses used.

Installed information such as line interface and subchannel addresses used. From the package of charts provided the user selects the number and types appropriate to his teleprocessing configuration. Upon filling in the information indicated and assembling the charts into a binder, he has a convenient record of his configuration that gives much of the information needed to code a program appropriate to his installation. (The charts also contain spaces for related information not needed in coding the program; for example, common-carrier circuit numbers.) A companion publication, Teleprocessing Preinstallation Gide for IBM 3704 and 3705 communications Controllers (GC30-3020), provides guidance in selecting many of the parameters to be documented in the installation recorf. Manual, 20 pages //09//3704,3705/

GC30-3026

JBM 3767 COMMUNICATION TERMINAL SETUP INSTRUCTION Describes the procedures for setting up the IBM 3767 Commun-ication Terminal without the assistance of an IBM Customer Engineer. The publication is directed to terminal operators other persons who will be responsible for setting up the

or other persons who will be responsible for setting up th terminal. Major subjects include checking the decibel level, at-taching cables, attaching features and accessories, and loading forms into the terminal. Prerequisite publication: None. Manual, 24 pages 370//30//3767/

GC33-0001

-0001 <u>OS PL/I OPTIMIZING COMPILER: GENERAL INFORMATION MANUAL</u> <u>PROGRAM NUMBER 5734-PL1</u> This manual introduces and describes the compiler and the associated resident and transient libraries. The information is provided for use as a planing aid only, and is intended to assist both existing and prospective users of PL/I. Topics covered in the manual include: O Design philosophy and performance of the compiler O Optimization facilities provided Comparison with the PL/I (F) Compiler Machine and system requirements of the compiler O Summary of the PL/I language implemented Dibliography of related publications The reader is assumed to be familiar with PL/I and with the Operating System.

Program product manual, 44 pages /////5734-PL3,5734-PL1,5734-LM4,5734-LM5

GC 33-0003

-0003 OS PL/I CHECKOUT COMPILER: GENERAL INFORMATION PROG. NOS. 5734-PL2, 5734-LM5 This manual introduces and describes the compiler and the associated resilent and transient libraries. The information is provided for use as a planning aid only, and is intended to assist both existing and prospective users of PL/I. Topics covered in the manual inclide: O Design philosophy and performance of the compiler Compiler options provided O Summary of the PL/I language implemented O Comparison with the PL/I (F) Compiler Machine and system requirements of the compiler Discussion of the complementary use of the PL/I Checkout and PL/I Optimizing Compilers D Bibliography of related publications The reader is assumed to be familiar with PL/I and with the Operating System. Manual, 58 pages /////5734-LM5,5734-PL2

GC33-0004

DOS PL/I OPTIMIZING COMPILER: GENERAL INFORMATION MANUAL -PROS. PROD. 5736-PL1 This manual introduces and describes the compiler and the information is provided for use as a planning aid only, and is intended to assist both existing and prospective users of PL/I.

Topics covered in the manual include: Covered in the manual include: Design philosophy and performance of the compiler Optimization facilities provided Comparison with the PL/I D Compiler Machine and system requirements of the compiler

- compiler

compler Summary of the PL/I language implemented Bibliography of related publications The reader is assumed to be familiar with PL/I and with the Disk Operating System.

Manual, 48 pages /////5736-LM4,5736-PL1,5736-LM5,5736-PL3

GC33-0005

DOS <u>PL/I OPTIMIZING COMPILER: LANGUAGE REFERENCE</u> <u>MANUAL</u> <u>PROGRAM NOS. 5736-PL1, AND 5736-PL3</u> This publication is the primary source of information on the language implemented by the DOS PL/I Optimizing Compiler. It is a reference manual rather than a tutorial text, and the reader is assumed to have some previous knowledge of pt/r PL/I. The manual contains information on how to write a PL/I

source program. For information on how to compile, link-edit, and execute the program, reference should be made to DOS PL/I Optimizing Compiler: Programmer's Guide (SC33-0008). SRL, 472 pages /////5736-PL1,5736-PL3

SC33-0006

-0006 OS.PL/I OPTIMIZING COMPILER - PROGRAMMER'S GUIDE FROGRAM NUMBERS 5734-PL1, 5734-LM4, 5734-LM5 This manual is a companion volume to OS PL/I Optimizing and Checkout Compilers: Language Reference Manual (SC33-0009) and OS/360 Time Sharing Option: PL/I Optimizing Compiler (SC33-0029). The three manuals form a guide to the writing and execution of PL/I programs using the optimizing compiler and the associated resident and transient libraries in the batch and time-sharing environments of the IBM Operating System. System.

System. The programmer's guide is concerned with the relationship between a PL/I program, the optimizing compiler, and the operating system. It explains how to compile, link-edit, and execute a program in a batch environment, and it introduces job control language, the linkage editor, and the loader, data management, and other operating system features that may be required by a PL/I programmer. SRL Manual, 248 pages /////5734-PL1,5734-LM5,5734-LM4,5734-PL3

SC33-0007 -0007 <u>SYSTEM/360 OPERATING SYSTEM PL/I CHECKOUT COMPILER</u> <u>PROGRAMMER'S GUIDE - PROGRAM NUMBERS 5734-PL2, 5734-LM5</u> This manual is a companion volume to OS PL/I Optimizing and Checkout Compilers: Language Reference Manual, Order No. SC33-0009, and the OS Time Sharing Option: PL/I Checkout Compiler, Order No. SC33-0033. The three manuals form a guide to the writing and execution of FL/I programs using the checkout compiler and the transient library in the batch guide to the writing and execution of PL/I programs using the checkout compiler and the transient library in the batch and time-sharing environments of the IBM Operating System. The programmer's guide is concerned with the relationship between a PL/I program, the checkout compiler, and the operating system. It explains how to use the checkout compiler to run a PL/I program in a batch environment, and introduces job control language, the linkage editor, the loader, data management, and other operating system features that may be required by a PL/I programmer. Programmer's Guide, 216 pages /////5734-PL2,5734-LM5

SC33-0008

-0008 DOS PL/I OPTIMIZING COMPILER: PROGRAMMER'S GUIDE - PROGRAM PRODUCTS 5736-PL1, 5736-LM4 AND 5736-LM5 This manual is a companion volume to the DOS PL/I Optimizing Compiler: Language Reference Manual (Order Number 3C33-0005). The two manuals form a guide to the writing and execution of PL/I programs using the optimizing compiler and the associated resident and transient libraries under the IBM Disk Operating System. The programmer's guide is concerned with the relationships between a PL/I program, the optimizing compiler, and the operating system. It explains how to compile, link-edit, and execute a PL/I program, and it introduces job control language, the linkage editor, data management, and other operating system features that may be required by a PL/I programmer. Manual, 200 pages /////5736-PL1,5736-LM5,5736-LM4,5736-PL3

GC33-0009

-0009 OS PL/I CHECKOUT AND OPTIMIZING COMPILERS: LANGUAGE REFER-ENCE MANUAL, PROG. NOS. 5734-PL1-2, LM4-5 (ALL - 5734-PL3) This publication is the primary source of information on the language implemented by the PS FL/I Optimizing and Checkout Compilers. It is a reference manual rather than a tutorial text, and the reader is assumed to have some previous knowledge of PL/I. The manual contains information on how to write a PL/I

The manual contains information on how to write a PL/I source program. For information on how to compile, link-

edit, and execute the program, reference should be made to the appropriate programmer's guide. Manual, 526 pages /////5734-PL1,5734-PL2,5734-PL3,5734-LM4,5734-LM5

GC33-0010

DOS PL/I OPTIMIZING COMPILER PROGRAM PRODUCT DESIGN OBJECTIVES - PROGRAM NUMBER 5736-PL1 The Program Product Design Objectives (PPDO) describe the design objectives and provide the estimated availability date of the subject Program Product. Flyer, 3 pages 360,370//29/DOS//

GC33-0016

DOS <u>PL/I</u> OPTIMIZING COMPILER PROGRAM PRODUCT SPECIFICATIONS <u>PROGRAM NUMBER 5736-PII</u> The Program Product Specifications (PPS) describe the warranted specifications of the subject Program Product. Two Sheets 360,370//29/DOS//

GC33-0017

DOS PL/I RESIDENT LIBRARY PROGRAM PRODUCT SPECIFICATIONS PROGRAM PRODUCT 5736-LM4 (5736-PL3) The Program Product Specifications (PPS) describe the warranted specifications of the subject Program Product. Single Sheet 360,370//29/DOS//

GC33-0018

DOS PL/I TRANSIENT LIBRARY: PROG. PROD. 5736-LM5 (5736-PL3) <u>SPECIFICATIONS</u> The Program Product Specifications (PPS) describe the warranted specifications of the subject Program Product. Single Sheet 360,370//29/DOS//

SC33-0019

DISK OPERATING SYSTEM/360 PL/I OPTIMIZING COMPILER: EXECUTION LOGIC PROGRAM NUMBERS 5736-PL1, 5736-LM4, 5736-LM5 5/30-LM2 This publication describes the object molile produced by the DOS PL/I Optimizing Compiler, and explains how the compiled code uses subroutines from the resident and transient code uses subroutines from the resident and transient libraries of the optimizing compiler. The topics covered include program initialization, storage management, input/output, error handling, and interlanguage communication. The use of storage dumps for debugging is also explained. The manual is intended primarily for programmers concerned with maintenance of the compiler and its libraries. It will also be useful for applications programmers who require an understanding of the processes of execution (for example, to link PL/I and Assembler-language routines). routines). routines). SRL Manual, 284 pages /////5736-PL1,5736-LM4,5736-LM5

SC33-0020

-0020 <u>DOS PL/I OPTIMIZING COMPILER: INSTALLATION</u> <u>PROBRAM NOS. 5736-PL1,LM4,LM5</u> This publication is primarily for readers who are responsible for the installation of the DOS PL/I Optimizing Compiler, DOS PL/I Resident Library, and DOS PL/I Transient Library. The publication describes how to install the compiler and associated libraries, and provides the storage requirements of the three products. The reader responsible for installation should already be familiar with the IBM Operating Systems and their job control language. be familiar with the IBM Operating systems and their job control language. This publication supplements certain system publications by providing the system-related information which applies particularly to the program products named above. Manual, 40 pages /////5736-PL1,5736-PL3,5736-LM4,5736-LM5 SC33-0021

-0021 DOS PL/I OPTIMIZING COMPILER: MESSAGES MANUAL, PROG. PROD. <u>5736-PL1</u>, <u>5736-LM5</u> This manual lists all the messages that may be issued by the DOS PL/I Optimizing Compiler during processing of a PL/I Program. Where appropriate, explanations, examples, and suggested programmer responses are included. Manual, 160 pages /////5736-PL1,5736-PL3

GC33-0022

SUSTEM/360 OS PL/I OPTIMIZING COMPILER PROBRAM PRODUCT SPECIFICATIONS - PROGRAM NUMBER 5734-PL1 The Program Product Specifications (PPS) describe the warranted specifications of the subject Program Product. Flyer, 2 sheets 360,370//29/0S,0TSO,0ASP,CALL//

SC33

GC33-0023 OS <u>PL/I RESIDENT LIBRARY</u> - <u>PROGRAM PRODUCT</u> <u>SPECIFICATIONS</u> <u>PROGRAM NUMBER 5734-EM4</u> The Program Product Specifications (PPS) describe the warranted specifications of the subject Program Product. Flyer, 1 sheet 360,370//29/0S,0TS0,0ASP,CALL//

GC33-0024

OS <u>PL/I TRANSIENT LIBRARY</u> <u>- PROGRAM PRODUCT SPECIFICATIONS</u> <u>PROGRAM NUMBER 5734-IM5</u> The Program Product Specifications (PPS) describe the warranted specifications of the subject Program Product. Flyer, 1 sheet 360,370//29/0S,0TS0,0ASP,CALL//

SC33-0025

-0025 <u>OS PL/I OPTIMIZING COMPILER: EXECUTION LOGIC PROGRAM NOS.</u> <u>5734-PL1, 5734-LM4 AND 5734-LM5</u> This publication describes the object module produced by the OS PL/I Optimizing Compiler, and explains how the compiled code uses subroutines from the resident and transient libraries of the optimizing compiler. The topics covered include program initialization, storage management, input/output, error handling, and interlanguage communication. The use of storage dumps for debugging is also explained. interlanguage communication. The use of Storage damps to debugging is also explained. The manual is intended primarily for programmers concerned with maintenance of the compiler and its libraries. It will also be useful for applications programmers who require an understanding of the processes of execution (for example, to link PL/I and Assembler-language combined) routines) Systems Library, 364 pages /////5734-PL1,5734-PL3,5734-LM4,5734-LM5

SC33-0026

-0026 OS PL/I OPTIMIZING COMPILER: INSTALLATION - PROGRAM NUMBERS 5734-DL, 5734-LM4, AND 5734-LM5 NOTE: THESE PRODUCTS ARE ALSO DISTRIBUTED AS COMPLETE PACKAGE 5734-PL3 This publication is intended primarily for programmers responsible for installing the OS PL/I Optimizing Compiler and the associated resident and transient libraries. It gives detailed information on Installation Procedures and Storage Estimates. Manual, 130 pages /////5734-PL1,5734-PL3,5734-LM4,5734-LM5

SC33-0027

-0027 <u>OPERATING SYSTEM PL/I OPTIMIZING COMPILER: MESSAGES</u> <u>PROG. NOS. 5734-PLI, 5734-LM5</u> This publication lists all the messages that may be issued by the OS PL/I Optimizing Compiler and the associated transient library during processing of a PL/I program. Bot the long and short forms of each message are listed where applicable. The messages are in three groups: <u>Compilertime messages</u> (depended by the compiler Both

SC33-0029

-0029 OS PL/I OPTIMIZING COMPILER: TSO USER'S GUIDE <u>FROG. NOS. 5734-PL1, -LM4, -LM5 (ALL = 5734-PL3)</u> This book describes how to use the facilities of TSO to create a PL/I program, to compile it using the PL/I Optimizing Compiler, and to execute it. The reader is assumed to be familiar with PL/I but not with TSO. The book contains the difinitive description of the PL/I command. It gives sufficient information for a PL/I programmers to start using TSO effectively without reference to any other publications. Manual, 118 pages /////5734-PL1,5734-PL3,5734-LM4,5734-LM5

GC33-0030

-00 30 OS PL/I CHECKOUT COMPILER - PROGRAM PRODUCT SPECIFICATION3 PROGRAM NUMBER 5734-PL2 The Program Product Specifications (PPS) describe the warranted specifications of the subject Program Product. Program Product Specifications, 4 sides 360, 370//29/0S,0TS0,0ASP,CALL//

SC33-0031 -0031 OS PLJ CHECKOUT COMPILER: INSTALLATION - PROGRAM PRODUCTS 5734-PL2 AND 5734-LM5 This publication is intended primarily for programmers responsible for installing the OS PLJ Checkout Compiler and the associated transient library. It is divided into three parts which give detailed information on Installation Procedures and Storage Estimates. Manual, 72 pages /////5734-PL2,5734-LM5

SYSTEM/360 OPERATING SYSTEM PL/I CHECKOUT COMPILER
EXECUTION LOGIC MANUAL - PROGRAM NUMBERS 5734-PL2
5734-LM5
The PL/I Checkout Compiler operates in two distinct stages:
translation and interpretation. During translation, the
original PL/I source program is converted into an
intermediate code. During interpretation, this code is
interpreted to achieve the effect of object-time execution.
This manual describes those aspects of interpretation
which are common to all PL/I programs processed in this way.
The topics covered include program initialization;
input/output; storage management; error handling;
conversational processing; the use of storage dumps for
debugging; and interlanguage communication.
The manual is intended primarily for programmers
responsible for the maintenance of the compiler and its
library. It will also be useful for application programmers
who require an understanding of the process of execution.
Manual, 280 pages
/////5734-PL2,5734-LM5

SC33-0033

-0033 OS PL/I CHECKOUT COMPILER: TSO USER'S GUIDE - PROGRAM NUMBER 5734-PL2, 5734-LM5 This book describes how to use the facilities of TSO to create a PL/I program, and to debug and execute it using the PL/I Checkout Compiler. The reader is assumed to be familiar with PL/I but not with TSO. The book contains the definitive descriptions of the PLIC command and its subcommands. It gives sufficient information for a PL/I programmer to start using TSO effectively without reference Annual, 252 pages /////5734-PL2,5734-LM5

SC33-0034

-0034 <u>SYSTEM/360 OPERATING SYSTEM PL/I CHECKOUT COMPILER:</u> <u>MESSAGES MANUAL - PROGRAM NUMBERS 5734-PL2, 5734-LM5</u> This manual is an essential source of reference for users of the PL/I checkout compiler in either the batch or TSO environment. It describes the components of the messages that can be produced by the compiler when processing a PL/I program. Then it lists each message and provides additional information in many cases

that can be produced by the complete when proceeding a ter-program. Then it lists each message and provides additional information in many cases. The messages are divided into two groips -- those that can be produced by the compiler during preprocessing, translation, and interpretation (in conjunction with the PL/I Transient Library), and those that can be produced by the PL/I Prompter when invoking the compiler in a TSO

the PL/I Prompter when invoking the compiler in a TSO environment. As users of the PL/I checkout compiler, readers should have an understanding of the information in the PL/I Optimizing and Checkout Compilers Language Reference Manual (SC33-0009), and the PL/I Checkout Compiler Programmer's Suide, (SC33-0007), and also, for TSO users, the manual TSO: PL/I Checkout Compiler (SC33-0033). Manual 180 pages Manual, 180 pages /////5734-PL2,5734-LM5

SC33-0035

DOS PL/I TRANSIENT LIBRARY MESSAGES, PROG. PROD. 5736-LM5 Lists all the messages that may be issued by the DOS PL/1 Transient Library during execution of the program compiled by the DOS PL/1 optimizing complier. Where appropriate, explanations, examples, and suggested programmer responses are included. Manual, 44 pages /////5736-LM5,5736-PL3

GC33-0036

PL/I UNDER CMS - PROGRAM PRODUCT DESIGN OBJECTIVES: PL/I OPTIMIZING COMPILER, PROG. NO. 5734-PL1 PL/I RESIDENT LIBRARY, PROG. NO. 5734-LM4 PL/I TRANSIENT LIBRARY, PROG. NO. 5734-LM5 This flyer spells out the design objectives of PL/I to be

available under CMS.

Flyer, 1 page 360,370//29/08,0TS0,0ASP,CALL//

SC33-0037

OS <u>PL/1</u> <u>OPTIMIZING COMPILER: CMS USERS GUIDE - PROGRAM</u> NUMBER <u>5734-PL1</u> This manual provides the information required to use the OS PL/1 Optimizing Compiler under CMS. Using the OS PL/1 Optimizing Compiler under CMS allows PL/1 source programs to be compiled, debugged, and executed from a terminal with the parameter officiency.

be compiled, debugged, and executed from a terminal with the maximum efficiency. The book is intended for all programmers who use the OS PL/1 Optimizing Compiler under CMS. It contains a brief tutorial introduction followed by reference data covering:

The syntax and options of PLIOPT, the command that invokes the OS PL/1 Optimizing Compiler.
The compile-time and execution-time options that can be used with the OS PL/1 Optimizing Compiler.
The restrictions that apply to PL/1 when it is used under CMS.

Manual, 76 pages /////5734-PL1,5734-PL3,5734-LM4,5734-LM5

OS/ PL/I CHECKOUT COMPILER, VERSION 1 RELEASE 2: PROGRAM <u>PRODUCT 5734-PL2 DESIGN OBJECTIVES</u> The Program Product Design Objectives (PPDO) describe the design objectives and provide the estimated availability date of the subject Program Product. Flyer, 1 page 360,370//29/05,0TS0,0ASP,CALL//

GC33-0046

GC33-0041

-0046 DOS PL/I OPTIMIZING COMPILER, RESIDENT LIBRARY & TRANSIENT LIBRARY: PROG. PRODS. 5736-PL1, LM4, LM5, DESIGN OBJECTIVES The Program Product Design Objectives (PPDO) describe the design objectives and provide the estimated availability date of the subject Program Product. Design objectives, 2 pages 360, 370//29/DDS//

SC33-0047

-0047 OS PL/I CHECKOUT COMPILER: CMS USER'S GUIDE - PROGRAM NUMBERS: 5734-PL2,5734-LM5 This book explains, for the users of the Conversational Monitor System (CMS), how to invoke the PL/I Checkout Compiler and use its conversational facilities. The reader is assumed to have a basic knowledge of PL/I and of CMS. The book provides enough information to allow the reader to enter, compile, debug, and execute a straightforward PL/I program under CMS, together with a full description and examples of how to use the interactive debugging facilities of the checkout compiler. It also contains reference data covering: o The special restrictions and conventions that apply to PL/I when it is compiled by the checkpoint compiler and executed under CMS. o The syntax of the PLIC and PLICR commands, subcommands, and options. o The restrictions and conventions that apply to PL/I statements used in immediate mode.

statements used in immediate mode.

Manual, 204 pages /////5734-PL2,5734-LM5

GC33-0048

OS <u>PL/I CHECKOUT</u> <u>COMPILER, VERSION 1 RELEASE</u> 2 <u>MODIFICATION 1: PROGRAM PRODUCT 5734-PL2 DESIGN OBJECTIVES</u> The Program Product Design Objectives (PDOD) describe the design objectives and provide the estimated availability date of the subject Program Product. Program Product Design Objective, 2 pages 360,370//29/0S,0TS0,0ASP,CALL//

GC33-2004

-2004 1407/1440/1460/DOS EMULATOR ON MODELS 135/145/155 REFERENCE MANUAL - PROGRAM NUMBER 370N-EU-490 This publication describes the 1401/1440/1460 Emulator Program, an "integrated emulator" program executed under control of DOS. It is a multi-purpose document covering several topics related to the emulator. Included is information about Physical Planning, generation and execution of the smulator, data processing, and what is emulated and what is not. The difference between the emulator and the 1400 series program is also explained as well as how to communicate with it. Charts, tables and a glossary are included. Manual, 125 pages 370//35/DOS/1440,1240,1450,1460,1401/

GC33-2005

-2005 <u>1410/7010</u> DOS EMULATOR ON MODELS <u>145/155</u> <u>REFERENCE MANUAL</u> <u>PROGRAM NUMBER 370N-EU-490</u> This publication describes the 1410/1710 Emulator Program, and "integrated emulator" program executed under control of DOS. It is a multi-purpose document covering several topics related to the emulator. Included is information about Physical Planning, considerations, data processing, generation, execution and communications with the emulator. Manual, 106 pages 370//35/DOS/1410,7010/

GC33-2006

-2006 MODEL 20 DOS EMULATOR ON SYSTEM/370 REFERENCE (370N-IC-002) This publication provides information about the System/360 Model 20 Emulator Program for the System/370 Models 135 and 125. The emulator program is executed as a problem program under control of DOS (version 4) on the IBM Compatibility Feature #7520. Using the emulator program and the compatibility feature, the System/370 Model 135 or 125 can execute Model 20 Data Processing System. It also provides information about Device Independence, the ability to execute Model 20 unit record operations using the System/370 tape and disk units. Manual, 74 pages 3115,3125,3135//35/DOS/2020/

GC33-2010

MODEL 20 EMULATOR ON SYSTEM/370 USING DOS AND DOS/VS PLANNING - PROG. NO. 360N-IC-002; COMPONENT NO. 5745-SC-E20 This publication provides planning information about the System/360 Model 20 Emulator Program for the System/370 Models 135, 125, and 115. The emulator program is executed as a problem program under control of DOS or DOS/VS on a

System/370 Model 135, 125, or 115 equipped with the IBM Compatibility Feature Number 7520. Using the emulator program and the compatibility feature, the System/370 Model 135, 125, or 115 can execute programs written for the System/360 Model 20 Data Processing System. It also provides planning information about Device Independence, the ability to execute Model 20 unit record operations using the System/370 tape and disk units, and the Data Interchange program that creates DOS disk files from Disk Programming System files, or the reverse. The information in this publication is intended for installation personnel responsible for selecting, evaluating, and implementing System/370 Model 135, 125, or 115 configurations.

115 configurations.

Manual, 22 pages 3115,3125,3135//35/DOS/2020/

GC 33-2017

-2017 <u>DOS TO OS/VS EMULATOR - REFERENCE, PROG. NO. 5744-AS1</u> The DOS Emulator Program executes under OS/VS1 and OS/VS2. It enables DOS or DOS/VS programs to execute in an OS/VS environment. The emulator may be multiprogrammed with other OS/VS jobs, and it can run the multiprogramming options of DOS and DOS/VS.

OS/VS JODS, and it can function materprogrammers DOS and DOS/VS. This publication provides information for programmers and operators to help them code and run DOS and DOS/VS jobs with the emulator. Emulator operation, requirements, facilities and messages are described, and sample jobstreams

are provided. It is assumed that readers of this piblication are familiar with 05/VS and DOS or DOS/VS. DOS to OS Emulator -Reference, GC26-3777 is now obsolete. Manual

/////5744-AS1

GC33-2018

1401/1440/1460 OS/VS EMULATOR ON SYSTEM/370 - REFERENCE

1401/1440/1460 OS/VS EMULATOR ON SYSTEM/370 - REFERENCE (5744-AH1) This manual describes the IBM 1401/1440/1460 Emulator Program for the IBM System/370 Models 135/145/155/155-II/158, and provides the information needed to use the program. The emulator program runs as a problem program under the OS/VS1 and OS/VS2 control programs and executes programs written for the IBM 1401, 1440, and 1460 Data Processing Systems (the Model 135 must be equipped with IBM Compatibility Feature #4457 or #4458; Model 145 with IBM Compatibility Feature #39500. In addition, this manual describes the 1401/1440/1460 programs to be executed on System/370 Models 135 through 168 under the control of OS/VS1 and OS/VS2, without the need for the compatibility feature (the functions of the compatibility feature are performed by simulator routines). Also describes in this manual are three programs that are distributed with the emulator - the tape preprocessor program. These programs handle compatibility between 1401/1440/1460 data formats and System/370 data formats for tape and disk. The manual contains information for sustem share and the menual for the formation for the manual and the formats and System/370 data formats for tape and disk.

tape and disk.

The manual contains information for system planners and programmers on how to plan, generate, use, and modify the emulator; for programmers on how to process 1401/1440/1460 data and execute the emulator; and for operators on how to communicate with the emulator. All messages issued by the emulator and the data manipulation programs are included as an appendix

emulator and the data management is a appendix. Programmers and planners should be familiar with the IBM 1401/1440/1460 Data Processing Systems and with the appropriate OS control program Manual, 156 pages

GC33-2019

-2019 1410/7010 OS/VS EMULATOR ON SYSTEM/370, REFERENCE - PROG. NO. 5744-AGI This manual describes the IBM 1410/7010 Emulator program for the IBM System/370 Models 145/155/155-I1/158, and provides the information needed to use the program. The emulator program runs as a problem program under the OS/VS1 and OS/VS2 control programs and executes programs written for the IBM 1410 and 7010 Data Processing Systems (the Model 155 with IBM Compatibility Peature #3950). Also described in this manual are three programs that are distributed with the Emulator - the tape preprocessor program, the tape postprocessor program, and the disk formatting program. These programs handle compatibility between 1410/7010 data formats and System/370 data formats for tape and disk.

between 1410/7010 data formats and System/370 data formats for tape and disk. The manual contains information for system planners and programmers on how to plan, generate, use, and modify the emulator; for programmers on how to process 1410/7010 data and execute the emulator, and for operators on how to communicate with the emulator. All messages issued by the emulator and the data manipulation programs are included as an appendix. Programmers and planners should be familiar with the IBM

Programmers and planners should be familiar with the IBM 1410/7010 Data Processing Systems and with the appropriate OS control program. Manual, 152 pages /////5744-AG1

GC33

-2020 <u>DOS EMULATOR - REFERENCE PROGRAM NUMBER 360C-EU-738</u> The DOS Emulator Program executes under OS/MFT and OS/MVT. It enables DOS programs to execute in an OS environment. The emulator may be multiprogrammed with other OS jobs, and it can run the multiprogramming options of DOS. This publication provides information for programmers and operators to help them code and run DOS jobs with the emulator. Emulator operation, requirements, facilities and messages are described, and sample jobstreams are provided. It is assumed that readers of this publication are familiar with DOS and OS/MPT or OS/MVT. Note: DOS to OS Emulator-Reference, GC26-3777 is now obsolete.

obsolete. Manual

3135,3145,3155,3158//35/DOS//

GC33-2021

6033-2020

-2021 1401/1440/1460 OS/MFT AND OS/MVT EMULATOR ON SYSTEM/370 (3605-EU-735) REFERENCE This manual describes the IBM 1401/1440/1460 Emulator Program for the IBM System/370 Models 135/145/155, and provides the information needed to use the program. The emulator program runs as a problem program under the OS/MFT and OS/MVT control programs and executes programs written for the IBM 1401, 1440, and 1460 Data Processing System (the Model 135 must be equipped with the IBM Compatibility Feature #4457; the Model 145 with IBM Compatibility Feature #4457 or #4458; the Model 155 with IBM Compatibility Feature #39500. #3950).

Also described in this manual are three programs that

Also described in this manual are three programs that are distributed with the emulator - the tape preprocessor program, the tape postprocessor program, the and the disk formatting program. These programs handle compatibility between 1401/1440/1460 data formats and System/370 data formats for tape and disk. The manual contains information for system planners and programmers on how to plan, generate, use, and modify the emulator; for programmers on how to process 1401/1440/1460 data and execute the emulator; and for operators on how to communicate with the emulator. All messages issued by the emulator. All messages issued by the emulator and the data manipulation programs rae included as an appendix. Programmers and planners should be familiar with the IBM 1401/1440/1460 Data Processing Systems and with the appropriate 0S control program. Manual, 152 pages 3135,3145,3155//35//1401,1440,1460/

GC33-2022

-2022 <u>1410/7010</u> <u>OS/MFT AND OS/MVT EMULATOR ON SYSTEM/370</u> -<u>REFERENCE, PROG. NO. 360C-EU-736</u> This manual describes the IBM 1410/7010 Emulator program for the Information needed to use the program. The emulator program runs as a problem program under OS/MFT and OS/MVT control programs and executes programs written for the IBM 1410 and 7010 Data Processing Systems (the Model 145 must be equipped with IBM Compatibility Feature #4457 or #4458, the Model 155 with IBM Compatibility Feature #3950). Also described in this manual are three programs that are distributed with the emulator - the tape preprocessor program, the tape postprocessor program, and the disk for-matting program. These programs handle compatibility between 1410/7010 data formats and System/370 data formats for tape and disk.

between 1410/7010 data formats and System/370 data formats for tape and disk. The manual contains information for system planners and programmers on how to plan, generate, use, and modify the emulator, for programmers on how to process 1410/7010 data and execute the emulator, and for operators on how to commu-nicate with the emulator. All messages issured by the emulator and the data manipulation programs are included as an appendix.

Programmers and planners should be familiar with the IBM 1410/7010 Data Processing Systems and with the appropriate OS control program. Manual, 152 pages 3145,3155,3158//35/08,0TS0,0ASP,CALL/1410,7010/

GC33-4010

-4010 <u>OS/VS - DOS/VS - VM/370 ASSEMBLER LANGUAGE</u> <u>COMPONENT NOS. 5749-SC1-03, 5752-SC1-03, 5741-SC1-03, AND</u> <u>5745-SC-ASM</u> Provides the information necessary for programmers responsible for designing and writing programs in either the OS/VS or DOS/VS assembler language, and for programmers running their assembler program under VM/370. The assembler language is a symbolic programming

under VM/370. The assembler language is a symbolic programming language which allows the use of alphabetic and numeric characters to represent machine instructions and related data. Using symbolic language instead of the binary 1s and 0s required when coding in machine language makes coding easier to write, understand, and change. The assembler can process a program written in assembler language to produce output in machine language suitable for link editing and subsequent execution. The book is divided into four parts: part I. Coding and Structure Part II. Function and Coding of Machine Instructions Part IV. The Macro Facility The first part describes the statements, character set,

terms, literals, and expressions that make up the assembler language, and give the rules and conventions for writing code. The second part describes the alignment, statement formats, mnemonic operations codes, and operand entries of machine instructions. The third part describes the assembler instructions used for program sectioning, addressing, symbol and data definition, and controlling the assembler. Finally, the fourth part gives an introduction to the macro facility for beginners, and then describes the macro definition, the macro instruction, and the conditional assembly language, a language that can alter the contents and sequence of the output produced by the assembler. Manual, 468 pages //21///5741, 5745, 5749, 5752

GC33-4015

-4015 IBM SYSTEM/370 MODEL 155 SORT/MERGE TIMING ESTIMATES PLANNING GUIDE PROGRAM NUMBER 3605-5M-023 This publication gives estimated execution times of the sort/merge program (360S-SM-023) on the IBM System/370 Model 155 Central Processing Unit. Fimes are shown for sorting applications using various main-storage sizes and record lengths. The assumptions made in calculating the timing estimates are described. Manual, 28 pages 3155//33///

GC33-4017

-4017 IBM SYSTEM/360 DOS SORT MERGE DESIGN OBJECTIVES <u>PROG. NO. 5743-SM1</u> The Program Product Design Objectives (PPDO) describe the design objectives and provide the estimated availability date of the subject Program Product. Program Product Design Objectives, 2 pages 360,370//33/DOS//

SC33-4018

э

-4018 DOS SORT/MERGE PROGRAMMER'S GUIDE - PROGRAM NUMBER 5743-SM1 This manual enables a programmer to prepare input to perform a sort or merge using program product 5743-XM1, and to link to the program his own assembler-language routines to perform such tasks as summarizing, altering, inserting or deleting records. Specifically, it describes: o Program Organization o Environmental requirements

- Program Organization Environmental requirements Label processing Control statements Program Modification Linking to user routines Efficiency considerations Storage requirements Program initiation Compatibility (conversion a) o
- 0
- ō ο
- о
- ο
- Compatibility/conversion aids
 Compatibility/conversion aids
 It also lists messages produced by the program, and
 describes the appropriate responses.
 The user should have a good understanding of the
 Disk Operating System and its job control language.
- Manual, 134 pages /////5743-SM1

3033-4019

DOS SORT/MERGE SPECIFICATIONS - PROGRAM NUMBER 5743-SM1 Summarizes the functions and hardware requirements of the program, lists reference material, and oitlines compatibility/conversion features. Specifications, 2 pages 360,370//33/DOS//

GC33-4020

-4020 IBM SYSTEM/360 DISK OPERATING SYSTEM SORI/MERGE GENERAL INFORMATION, PROGRAM NUMBER 5743-5M1 This publication provides general information about the IBM System/360 Disk Operating System Sort/Merge Program Product. It describes: o Program Organization o Control Statement Formats o Unar Ent Brailties

- Control Statement Formats
 O User Exit Facilities
 Label Handling Requirements
 Program Performance Characteristics
 Program Product Manual, 20 pages

3033-4021

OS/VS - VM/370 ASSEMBLER PROGRAMMER'S GUIDE COMPONENT NO. 5749-SC1-03 This manual complements OS/VS - DOS/VS - VM/370 Assembler Language, Order No. G23-4010. It is intended for the programmer writing assembler language programs to be run under OS/VS and/or VM/370. The manual contains the following major sections:

is Introduction to OS, VM/370: Introduction, and OS/VS DS/VS - VM/370 Assembler Language. Manual, 168 pages //21///5741, 5749, 5752

SC33-4023

- DOS SORT/MERGE INSTALLATION REFERENCE MANUAL <u>PROGRAM NUMBER 5743-5M1</u> This manual provides the information necessary to install and test program number 5743-5M1:

and test program number 5743-SM1:
a) Hardware requirements
b) Installation procedures, including a list of the relocatable modules and an explanation of the use of the calling books
c) Sample problems: how to use them, and what they do. The user should have a good understanding of the Disk Operating System and of DOS and TOS assembler language. Manual, 52 pages
/////5734-SM1

GC33-4024

-4024 <u>GUIDE TO THE DOS/VS ASSEMBLER - COMPONENT NUMBER 5745-SC-ASM</u> This reference manual enables a user (defined below) to maintain the macro and copy libraries. It explains in detail how the de-editor program (ESERV) works and how it can be used to de-edit and update macros simultaneously. Other sections explain the use of Job Control Language (JCL) statements associated with DOS/VS, how to interpret DOS/VS listings, object deck output, and data files. All assembler and de-editor diagnostic messages are listed and explained. Typical users of this manual are programmers responsible for JCL and the maintenance of the DOS/VS system data files; and FES and CES or system programmers who want information on maintaining files and using the ESERV program. The level of knowledge required for efficient use of this manual is an understanding of DOS/VS assembler language as described in OS/VS and DOS/VS Assembler Language, Order No. GC33-010. No. GC33-4010. Manual, 124 pages //21///5745

GC33-4025

DOS/VS SORT/MERGE SPECIFICATIONS - PROGRAM NUMBER 5746-SM1 Describes briefly the functions and capabilities of the DOS/VS Sort/Merge Program Product (Program Number 5746-SM1). The state of the second state of the state of the second state of

SC33-4026

DOS/VS SORT/MERGE INSTALLATION REFERENCE MANUAL PROG. PROD. 5746-5MI For use by programmers familiar with DOS/VS. Provides DOS/VS information necessary to install Sort/Merge and run sample programs. Manual, 48 pages /////5746-SM1

GC33-4027

DOS/VS SORT/MERGE DESIGN OBJECTIVES - PROGRAM PRODUCT The Program Product Design Objectives (PPDO) describe the design objectives and provide the estimated availability date of the subject Program Product. Flyer, 1 page /////5746-SM1

SC33-4028

DOS/VS SORT/MERGE PROGRAMMER'S GUIDE - PROGRAM PRODUCT 5746-SM1

5/40-5ml This manual is for programmers familiar with DOS/VS. It provides them with descriptions of sort/merge control statements and DOS/VS Job Control statements sufficient to scatements and DOS/VS Job Control statements sufficient (allow them to prepare a Sort/Merge application. It also describes other options of sort/merge programs. Manual, 188 pages /////5746-SM1

SC33-4029

No. 1995 TSO ASSEMBLER PROMPTER INSTALLATION REFERENCE MANUAL PROGRAM NUMBER 5734-CP2 This publication contains information about the installation and operation of the TSO Assembler Prompter. It is intended for personnel responsible for installing and maintaining the for personnel responsible for instance, and prompter. The TSO Assembler Prompter is a program product which provides TSO users with a convenient method of invoking the assembler. It operates only in the TSO foreground and consists of a TSO command processor which constructs the parameter list for the appropriate assembler (OS/MVT or OS/VS), invokes the assembler in the system, and passes the necessary data to it. The main part of this publication is divided into three sections: Storage Requirements

Installation Procedure System Information

Prerequisite Publications Readers are assumed to be familiar with the information in these publications: DS/MVT:

Utilities, Order No. GC28-6586 JCL Reference, Order No. GC28-6704

Utilities, Order No. GC35-0005 JCL Reference, Order No. GC28-0618 os/vs:

Related Publication: OS TSO Assembler Prompter User's Guide, Order No. SC26-3740 SC26-3740 Manual, 24 pages /////5734-CP2

3033-4030

DOS/VS SORT/MERGE GENERAL INFORMATION - PROGRAM NUMBER 5/v0-584 This manual gives general information for use in planning the installation and use of the Program Product DOS/VS Sort/Merge. Manual, 32 pages /////5746-SM1

GC33-4031 -4031 OS/VS SORT/MERGE PROGRAM PRODUCT 5740-SM1 DESIGN OBJECTIVES This document gives the design objectives for the OS/VS Sort/Merge program, which is upward compatible with the OS Sort/Merge program 5734-XM1 except that the minimum main storage requirement is increased to 32K (higher if VSAM data sets are to be used) and that the 2301 and 2311 device cannot be used. OS/VS Sort/Merge has new features and functions, and is designed to operate efficiently in the VS environment. It incorporates an entirely new, high-performance sorting technique, and is alone in supporting the 3330/3333 Model II and 3340 direct access devices. Design Objectives, 2 pages /////5740-SM1

GC33-4032

DS/YS <u>SORT/MERGE: PROG. PROD. 5740-SM1</u> <u>SPECIFICATIONS</u> Provides a specification to the characteristics and p service classification of the Program Product OS/VS program Sort/Merge. Flyer, 2 pages /////5740-SM1

GC33-4033

05/VS SORT/MERGE GENERAL INFORMATION - PROGRAM PRODUCT 5740-SM1 Sives general information for use in planning the installation and use of the Program Product OS/VS Sort/Merge. Manual, 44 pages /////5740-SM1

SC33-4034

-4034 05/VS <u>SORT/MERGE INSTALLATION REPERENCE MANUAL - PROG. PROD.</u> <u>5740-SM1</u> Describes how to generate the OS/VS Sort/Merge Program Product and include in it the current operating system. Includes generation messages and storage requirements. Manual, 40 pages /////5740-SM1

SC33-4035

SUSS SORT/MERGE PROGRAMMER'S GUIDE PROGRAM PRODUCT 5740-SM1 Supplies the information needed to use the installed program, including how to prepare control statements, how to calculate storage requirements, and how to use the program exits. Gives examples of control statements and of routines at program exits. Manual, 176 pages /////5740-SM1

GC33-5004

5004 SYSTEM/360 DOS PLANNING GUIDE FOR PROGRAMMING THE 3330 DIRECT ACCESS STORAGE FACILITY This publication is a planning guide for programmers, programming managers, and systems analysts who are intending to use an IBM System/370 configuration with the IBM 3330 Direct Access Storage Facility under the Disk Operating System.

The information in this document is livided into the following three sections:

- An introduction that explains the functions of the IBM 3330 DASF supported by the Disk Operating э
- o
- A section explaining the changes to DOS IOCS to support the 3330 DASF A section describing the changes required to other programming components ο

This publication explains only the changes to current DOS IOCS, which is described in full in IBM System/360 Disk Operating System, Supervisor and Input/Oitput Macros (GC24-5037) Planning Guide, 8 pages

360,370//30/D05/3330/

GC33-5007

-5007 <u>SYSTEM/370 DISK OPERATING SYSTEM VERSION 4 - MANUAL</u> This manual, DOS Version 4, contains information required by installation managers, systems programmers, applications programmers, and operators who work with DOS Version 4 on an IBM System/370 Model 135, 145, or 155. The manual contains update information to the existing DOS library. The manuals that are updated are:

DOS System Control and Service, GC24-5036

DOS System Control and Service, GC24-5036 DOS Data Management Concetps, GC24-3065 DOS Supervisor ani I/O Macros, GC24-5037 DOS Operating Guide, GC24-5022 DOS and TOS Utility Programs, GC24-3465 DOS and TOS Assembler Language, GC24-3414 System Reference Manual, 155 pages 370//20/DOS//

GC33-5008

- 0 Procedures for generating and for melotaining the Dos system Sample problems for testing the IFM-supplied DOS
- 0

 Sample proteins for testing the the automation by programs
 The information in this publication is of particular interest to anyone responsible for the planning and/or implementation of system generation and maintenance for DDS.
 This includes installation managers, system analysts, programmers, and machine operators. System Library Manual, 428 pages 370//34/DOS//

GC33-5009

-D009
 DOS VERSION 4 MESSAGES, PROG. NO. 370N-CL-453
 This reference publication provides quick access information for operators and programmers who encounter DOS messages and use DOS commands and job control language.
 This publication does not include:

 Any message issued by IBM Program Products.
 Any language message issued during compilation or a ssembla.

- assembly. RPG messages. OLTEP messages.
- o
- ο

 o Differ messages.
 o Emulator messages.
 For detailed DOS operating information, see the companion publication, DOS operating Guide, GC24-5022. For a list of associated publications, refer to the IBM System/360 and System/370 Bibliography, GA22-6822. Manual, 360 pages 370//40/DOS//

GC33-5370

-5370 <u>INTRODUCTION TO DOS/VS - MANUAL</u> This manual is a general summary of the IBM Disk Operating System/Virtual Storage (DOS/VS). Its purpose is to provide new users of DOS with a basic introduction to the system. For users familiar with DOS, it also gives a summary of the features and functions new in DOS/VS. Some of the topics are, functions and facilities, new features, and configurations. An overview of the DOS/VS system control programs (SCP's) and prief descriptions of some of the program products that can be used with the system.

system. Manual //20///5745

GC33-5371

-5371 DOS/VS SYSTEM MANAGEMENT GUIDE This manual is a guide to the IBM Disk Operating System/Virtual Storage (DOS/VS). The system in its entirety is discussed on a conceptual and functional level. System management refers not only to the way DOS/VS is organized, but also to the way the user can efficiently manage the system facilities at his disposal. This manual, therefore, does more than describe the functions and interaction of the system control and system service programs that constitute DOS/VS. It also describes how the systems planner, system programmer, applications programmer, or operator can use DOS/VS to your best alvantage. Manual, 240 pages //34///5745

GC33-5372

-5372 DS/VS DATA MANAGEMENT GUIDE Provides conceptual and functional information about the data management facilities offered by POS/VS. These facilities concern primary items such as record design, file organization, and file processing, as well as secondary items like file labeling, data security, data integrity, and symbolic device names.

The intended audience is a systems designer who has to decide on a certain type of file organization and a method of file maintenance for a given application, and an application programmer who needs general background information about the access methods he will use in his programs. Prerequisite publication: Introduction to DOS/VS, 3C33-5370. Manual, 300 pages

3C33-5373

-5373 <u>DOS/VS</u> SUPERVISOR AND I/O MACROS SRL MANUAL This publication is for the programmer planning to use the DOS/VS Input/Output Control System macro instructions and supervisor macro instructions. These macro instructions can be combined with problem programs to produce generalized or specific file processing programs. The major subjects describe the macro types and their usage, label processing; the IOCS macros for the various access methods (SAM, DAM, ISAM, and VSAM); physical IOCS, supervisor, multitasking, program linkage, and other miscellaneous macros. Manual, 420 pages //30///5745

GC33-5374

-5374 <u>DOS/VS TAPE LABELS MANUAL</u> The types of labels that may be written on magnetic tape by DOS/VS are defined and described in this reference manual. The processing performed by the system, and the specifications that the user must supply to the system, are discussed. The processing of standard, user-standard, and nonstandard labels, are unlabelled files, is explained, primarily in regard to the functions performed for volume, header, and trailer labels when the user gives specifications directly to IOCS through DIF entries. Illustrations of volume layouts depict the various arrangements of labels and data records that can be handled by the four programming systems. Flowcharts show the sequence of events that occur when files with standard, nonstandard, or no labels are opened and closed. For a thorough understanding of this manual, the reader should have a basic knowledge of the Input/Output Control System (IOCS). The manual that provide this information are: DOS/VS Data Management Guide, GC33-5372, and DOS/VS Supervisor and I/O Macros, GC33-5373. Manual, 96 pages //30///5745

GC33-5375

-5375 DOS/VS DASD LABELS RELEASE 29 This manual is intended as a guide for programmers planning to use the DOS/VS Input/Output Control System macro instructions for standard label processing and subroutines for user standard label processing on DASD or Diskette. A glossary and flowcharts are included. For label processing under a high-level programming language or by sort/merge programs, the reader is also referred to the appropriate language reference manuals and sort/merge manuals. Manual, 192 pages //30///5745

GC 33-5376

Dos/vs SYSTEM CONTROL STATEMENTS This reference publication describes the IBM Disk Operating System/Virtual Storage (DOS/VS). DOS/VS is a set of control and processing programs for IBM System/370. Detailed information is given on the following topics:

System Control Programs Initial Program Loader (IPL) Job Control

JOB CONTROL POWER (Priority Output Writers, Execution Processors and Input Readers)

System Service Programs Linkage Editor Librarian

Special Service Program System Buffer Load

Prerequisite for understanding this publication is a basic knowledge of System/370 machine concepts.

For titles and abstracts of associated publications, see the IBM System/360 and System/370 Bibliography, GA22-6822, and the IBM System/370 Advanced Function Bibliography, GC20-1763 Manual, 214 pages //36///5745

GC 33-5377

-5377 <u>DOS/VS SYSTEM GENERATION REFERENCE MANUAL</u> Describes the procedures necessary to generate and to maintain an installation-tailored IBM Disk Operating System/Virtual Storage (DOS/VS) that provides support for IBM-supplied programs you desire, as well as for your own programs. The major topics discussed are: O Procedures for generating and for maintaining DOS/VS

- DOS/VS
- Installation Verification Procedure for testing the IBM-supplied DOS/VS programs Generating a version of POWER э
- 0

The storage requirements for the supervisor and the operational pack(s) are found in their respective sections of this publication. Prerequisites for a thorough understanding and for the effective use of this publication DOS/VS System Management Guide, GC33-5371

DOS/VS System Control Statements (CC3-5376 DOS/VS System Control Statements, GC3-5376 DOS/VS Supervisor & I/O Macros, GC3-5378 DOS/VS Operating Procedures, GC33-5378 DOS/VS Messages, GC33-5379 Manual, 390 pages //34///5745

GC33-5378

-5378 <u>OPERATOR'S LIBRARY DOS/VS OPERATING PROCEDURES</u> This manual contains the information required by system operators to run jobs under DOS/VS. It is intended primarily for system operators who have acquired a basic knowledge of data processing and computer equipment. The introduction of the manual familiarizes the operator with the major concepts and components of DOS/VS and provides the basis that is required to understand the subsequent sections of the manual. The section "Procedures" tells the operator how to run jobs under control of DOS/VS; the procedures are illustrated by examples. The section "Reference Information" contains details of all operator commands, job control statements, POWER and POWER RJE commands. A glossary defines a number of terms frequently used in a DOS/VS system operator's environment. Manual, 274 pages //40///5745

GC33-5379

-5379 <u>SYSTEMS DOS/VS MESSAGES</u> This publication lists and interprets the messages which DOS/VS issues to the operator and to the programmer. It enables both to decide on the action they have to take in reply to the message received. Each message is preceded by an identifying number so that it can easily be found in the book. This method of listing also ensures that messages issued by the same program are grouped together. Not included are: O Any language messages, except assembler messages that cause job termination. O System/370 Emulator messages O ULTEP messages O Subsystem Support Services messages. OLTEP messages
 Subsystem Support Services messages.
 These messages can be removed from the application publications and inserted in this manual, if required.
 A tab is provided for these messages.
 Manual, 540 pages

GC33-5380

-3580 <u>DSXVS SERVICEABILITY AIDS AND DEBUGGING PROCEDURES</u> This manual provides a detailed guide, including diagrams and examples, for operators and programmers who are involved in determining and isolating the cause of system

in determining and isolating the cause of system malfunctions. It shows them when and how to use the IBM-supplied serviceability aids, which are programs designed to collect all relevant information about malfunctions. It contains procedures in the form of flowcharts and checklists for program debugging. It also provides a general description of the DOS/VS supervisor/problem program interface tables, information blocks, and save areas. It shows how to locate these items in a dump, and how to analyze the data during offinie debugging. Operators using this manual must be familiar with: familiar with:

DO/VS Operating Procedures, GC33-5378, and DOS/VS Messages, GC33-5379.

Programmers using this manual for debugging must be familiar with:

IBM System/370 Principles of Operation, GA22-7000, and DOS/VS System Management Guide, GC33-5371. Manual, 512 pages //37///5745

GC 33-5381

DS/VS SYSTEM UTILITIES - COMPONENT NUMBER 5745-SC-UTL This reference publication describes to programmers the use of the IBM DOS/VS System Utilities. The programs described are:

- Assign Alternate Track Data Cell Assign Alternate Track Disk Clear Data Cell Clear Disk ο ō
- ō
- ο
- Clear Disk Copy and Restore Disk or Data Cell Fast Copy Disk Volume Initialize Data Cell Initialize Disk Initialize Tape VTOC Display Print Hardcopy File (PRINTLOG) Deblock
- 0
- o
- 0 ō
- ο n Deblock

For titles and abstracts of other related publications, see the IBM System/360 and System/370 Bibliography, GA22-6822, and the IBM System/370 Advanced Function Bibliography, GC20-1763. Manual, 218 pages

200

3033-5382

-5382 <u>DOS/VS ACCESS METHOD SERVICES USER'S GUIDE</u> This publication describes the use of Access Method Services commands, a group of utility functions vital to VSAM, a new access method. For complete VSAM information consult the DOS/VS Data Management Guide. Readers of this publication are presumed to have a backgound in programmers. Application programmers and system programmers are the two audiences addressed. Manual, 137 pages //30///5745 ess Method Services

GC33-5383

-5383 <u>DOS/VS OLTEP - COMPONENT NUMBER 5745-SC-OLT</u> This reference publication describes the Disk Operating System (DOS) Online Test Executive Program (OLTEP) that controls online testing of I/O units under the DOS/VS supervisor. It explains the functions of the program and gives procedures for running the test programs which are obtained from the IBM Customer Engineer. Supplementary information is contained in the following publications: publications: publications: DOS/VS Operating Procedures, GC33-5378 DOS/VS System Generation, GC33-5377 DOS/VS Tape Labels, GC33-5374 DOS/VS Tape Labels, GC33-5375 DOS/VS Messages, GC33-5379 Manual, 56 pages //37///5745

GC33-5384

-5384 1401/1440/1460 DOS/VS EMULATOR ON SYSTEM/370 REFERENCE MANUAL - COMPONENT NUMBER 5745-SC-EML This publication describes the IBM 1401/1440/1460 Emulator Program for the IBM System/370, Models 115, 125, 135, 145, 155-II, and 158. The emulator program is executed as a problem program under control of the disk operating System Virtual Storage (DOS/VS) on an IBM System/370 equipped with the appropriate compatibility feature. Using the program and the compatibility feature, the System/370 can execute programs written for the IBM 1401, 1440 and 1460 Data Processing Systems. The information in this publication is intended for

The information in this publication is intended for installation personnel, programmers and operators. Manual, 160 pages //35//1401,1440,1460/5745

GC33-5385

1410/7010 DOS/VS EMULATOR ON SYSTEM/370 REFERENCE MANUAL PROGRAM NUMBER 5745-SC-EML This publication describes the IBM 1410/7010 Emulator This publication describes the IBM 1410/7010 Emulator Program for the IBM System/370. The emulator program is executed as a problem program under control of the Disk Operating System/Virtual Storage on an IBM System/370 equipped with the appropriate compatibility feature. Using the program and the compatibility feature, the System/370 can execute programs written for the IBM 1410 and 7010 Data Processing Systems. The information in this publication is intended for

Installation personnel, programmers and operators. Manual, 128 pages //35//1410,7010/5745

GC33-5388

-5388 <u>MODEL 20 DOS/VS EMULATOR ON SYSTEM/370, REFERENCE-COMPONENT</u> <u>NO. 5745-E20</u> This publication describes the program that emulates the System/360 Model 20 on the System/370 Model 125 or 135 using DOS/VS. It provides information for evaluating and implementing the System/370 Modesl 125 and 135, and for preparing and overseeing programs executed using the model Manual, 104 pages //35//2020/5745

GC33-5400

DOS/US PROGRAMMING GUIDE FOR IBM 3340 DASD, ROTATIONAL POSITION SENSING (RPS) AND BLOCK MULTIPLEX CHANNEL SUPPORT This publication is a planning guide for programmers, programming managers, and systems analysts who intend to use a System/370 configuration with IBM 3340 Direct Access Storage Devices (DASD) under DOS/US.

In addition, this publication provides information on Rotational Position Sensing (RPS) and the Block Multiplex

Rotational resident sensing (no) and one consists of planning Channel support. The main part of this publication consists of planning information for the 3340 DASD. The RPS information is integrated in the description of the 3340 and identified by the letters RPS in the margin. The Block Multiplex Channel support is described in a separate section at the end of

Support is described in a separate section at the the off this manual. For the 3340, this publication only points out those places where programming support for existing DASD (2311, 2314, 330, 3330) has been changed to support the 3340. Basic information needed to plan for programming the 3340 is contained in "DOS/VS Supervisor and I/O Macros". Manual, 22 pages //30//3340/5745

GC34-0006

-0006 <u>SYSTEM/7 LINKAGE EDITORS PROG. NOS. 360A-TX-015,025,</u> <u>5744-AC1, 5747-AC1, AND 5707-AF1</u> This manual provides you, the IBM System/7 user, with the information necessary to use the MSP/7 Host Program Preparat Facilities II linkage editor (LINK/7). LINK/7 aids in preparing System/7 modular application programs using an IBM System/360 or System/370 host system operating under control of either System/360 Operating System or Disk Operating System (DOS). LINK/7 aids in the preparation of System/7 programs by

System (DOS). LINK/7 aids in the preparation of System/7 programs by combining modules, resolving external references, relocating programs, adding subroutines, preparing overlay modules and maintaining a load module library. The reader is assumed to be a user (programmer or system analyst) who has a working knowledge of the System/7 assembler (ASM/7) and FORMAI/7. Prerequisite reading for this publication is: IBM System/7 Summary GA34-0002, System/7 Macro Assemblers GC34-0018.

GC34-0018. Prerequisite Publications:

Prerequisite Publications: IBM System/7 Modular System Programs (MSP/7) Host Program Preparation Facilities II on System/360 or System/370: Introduction, GC34-0007 IBM System/7 Macro Assemblers, GC34-0018 Introducing the Enhanced MSP/7: Executive Briefing, Manual, 84 pages 7//31///

GC34-0056

-0056 <u>DISTRIBUTED INTELLIGENCE SYSTEM: GENERAL INFORMATION MANUAL</u> <u>5744-BK1</u> Introductory in nature, this manual serves two purposes. First, it explains a Distributed Intelligence System, in manufacturing terms, to production-line managers and industrial executives. Second, it explains the System, in software terms, to programmers and system designers. A Distributed Intelligence System united all the information-gathering resources of a production-line into one network, with a System/370 as its central computer. Manual, 20 pages /////5744-BK1

GC34-0057

-0057 <u>DISTRIBUTED INTELLIGENCE SYSTEM PROGRAM REFERENCE GUIDE -</u> <u>PROG. PROD. 5744-BK1</u> Describes the Distributed Intelligence System. It tells how to include the code for Distributed Intelligence System functions in System/7 or System/370 programs, for user application programmers, and IBM System Engineers. The manual includes both introductory and reference information on the macros and high-level call statements that are used to transmit information between the System/7 and the System/370. and the System/370. Prerequisite Publications: Distributed Intelligence System General Information Manual, GC34-0056 Distributed Intelligence System: Operations Manual, GC34-0058. Distributed Intelligence System: Operations Manual, GC 34-0058. Manual, 164 pages /////5744-BK1

GC34-0058

DISTRIBUTED INTELLIGENCE SYSTEM OPERATIONS MANUAL PROG. NO.5744-BK1

NO.5744-BAI Contains the information and instructions necessary to install and operate the Distributed Intelligence System of System/370 and System/7. This information is required by people responsible for the following functions in Distributed Intelligence System installations:

- ο
- õ
- 0
- ted Intelligence System installations: Designing and performing an OS/VS1 SYSGEN Installing a Distributed Intelligence System on a System/370 operating under OS/VS1 Coling Distributed Intelligence System nucleus for a System/7 Executing and controlling a Distributed Intelligence System from the System/370 operator console ο
- console

Console
Using Customer Information Control System (CICS) with the Distributed Intelligence System
Using Information Management System (IMS) with the Distributed Intelligence System
Using Distributed Intelligence System tools in program debugging
The Distributed Intelligence System is a system control program that operates under OS/VS1, resides in its own partition in a System/370, and logically connects that System/370 to one or more System/78. Once installed, the Distributed Intelligence System enables all processors in the network to function as if they were a single processor. Prerequisite publications:
Distributed Intelligence System: Program Reference Guide, GC34-0057. OS/VS1 System Generation Reference, GC26-3791.
Manual, 126 pages Manual, 126 pages /////5744-BK1

GC35-0004

DS/VS SYSTEM MANAGEMENT FACILITIES (SMF) This publication provides installation managers, system programmers, and operators with the information required to

plan for, install, and use SMF (System Management Facilities).

Facilities). SMF is an optional feature of the IBM System/370 05/VS that can be selected at system generation. SMF collects system, job-managment, and data-management information and links to user-written routines that can monitor the operation of jobs or job steps. This publication introduces basic SMF concepts; describes SMF record formats, control program exits, and data-management requirements; tells how to plan, write, and test user-written exit routines; tells how to incorporate SMF into the operating system; and describes IPL and data management procedures. Manual, 80 pages //34///5741,5752

GC35-0005

05/VS <u>UTILITIES</u> This publication discusses the capabilities of the OS/VS utility programs and the control statements used with each program. These programs are used by programmers responsible for organizing and maintaining operating system data. Manual, 320 pages //32///5741,5752

GC35-0010

 05/Y52
 USING OS CATALOG MANAGEMENT WITH THE MASTER CATALOG:
 Manua

 CVOL PROCESSOR
 3145,

 This publication is intended for the systems programmer
 3145,

 installing OS/VS2 Release 2.
 The CVOL Processor is supplied

 to lessen your installation considerations when using OS/VS2
 GC38-0025

Release 2. This book describes (1) the purpose and functions supported by the CVOL Processor, (2) how to use the CVOL Processor, and (3) restrictions and limitations of the CVOL

processor. Manual, 16 pages //30///5752

GC35-0011

-0011 OS/VS MASS STORAGE SYSTEM (MSS) PLANNING GUIDE This manual is for data processing managers, system program-mers, and application programmers. It contains general information concerning the physical characteristics of the IBM 3850 Mass Storage System and describes in general the programming support provided by OS/VS2. The prerequisite Publication is: Introduction to the IBM 3850 Mass Storage System (MSS), caracteristics of the Storage Storage System (MSS), caracteristics of the Storage Storage System (MSS), caracteristics of the Storage Storage

GA32-0028. Manual, 79 pages //30//3850,3851/5741,5752

GC35-0013

-0013 <u>OS/VS MASS STORAGE CONTROL TABLE CREATE</u> This book describes the use of the Mass Storage Control Ta-ble Create Program and its commands. Readers of the book must have a background in programming. Those persons responsible for configuring the Mass Storage System and System Programmers are the Audiences addressed. The Prerequisite Publication is: IBM 3850 Mass Storage System (MSS) Installation Guide Manual, 104 pages //30//3850,3851/5741,5752

GC38-0005

-0005
<u>OPERATOR'S LIBRARY: SYSTEM/370 MODEL 135 PROCEDURES</u> This manual provides operating and reference information for operators of the IBM System/370 Model 135 Data Processing System. The reader is assumed to have a working knowledge of "Introduction to IBM Data Processing Systems," GC20-1684, and some previous data processing equipment. This manual describes how to operate the following system hardware and compatibility feature: IBM 3135 Processing Unit -- the system CPU IBM 3046 Power Unit -- the major source of electrical power for the CPU IBM 3210 and 3215 Console Printer-Keyboard Input/output devices that are attached to the CPU integrated adapters. 2314/4430 Compatibility feature -- IPL procedure, direct access storage devices data volume conversion, and feature description.
For operating information on related software and I/O "devices, see IBM System/360 and System/370 Bibliography," GA22-6822.

3038-0015

-0015 <u>IEM SYSTEM/370 MODEL 145 OPERATING PROCEDURES</u> This System Library Manual contains information necessary to operate the following units of the IBM System/370 Model 145: IBM 3145 Processing Unit IBM 3210 Console Printer-Keyboards IBM 3047 Power Unit The reader is assumed to have basic computer knowledge and experience, or computer operating experience on a similar system or other related data processing equipment. The information in this manual is written for all levels of operator experience for training as well as system 20

- operation. This manual has five major sections:
 o System Control Panel Indicators, Switches, and Keys Describes the purpose of individual indicators, switches, and keys. It does not describe the applications of these facilities within operating procedures. Service-personnel usage is not included.
 o Console File Contains location, handling, flexible disk insertions and removal information, and the necessary cautions associated with flexible
 - and the necessary cautions associated with flexible disks. Console Printer-Keyboards - Contains initial setup
 - 0
 - Console Printer-Keyboards Contains initial setup and operator adjustments, 3210 print element clean-ing procedures, associated manual PR-KB operations, and a description of indicators and controls. Operating Procedures Describes in detail procedures necessary for system operation. Initialization and error recovery procedures are included. Operating procedures for System Error Record Editing Program (SEREP) and System Test 370 (ST370) are also in this section. Handling Abnormal Situations Includes text and flowcharts used in analyzing the four major types of abnormal situations encountered: 1. Cannot power system on 2. Cannot start any job 3. Cannot continuously run any job 4. Cannot power system off o
 - 0

Manual, 96 pages 3145//01///

This manual introduces the operator to the Model 158 display console. Subjects describes from an operational level include:

Console Display
 Keyboard
 Console Files
 Console Printer

This publication should be used in conjunction with Operator's Library: 05/VS2 Consoles, GC38-0260, and Operator's Library: 05/VS2 Reference, GC38-0210. A knowledge of IBM System/360 Operating System: Operating Procedures, GC28-6692 is considered a prerequisite.
Manual, 52 pages
3158//01///

GC 38-0030

-0030 <u>SYSTEM/370 MODEL 168 OPERATING PROCEDURES</u> This publication describes the basic procedures performed by the Model 168 operator at the system console. These procedures, in conjunction with corresponding procedures provided in the appropriate operating system reference and console manuals, enables the operator to power the machine system, load and execute control and problem programs, and to receive and issue messages to communicate with the system. system. The anticipated reader is the Model 168 operator who

The anticipated reader is the Model 168 operator who receives the program job, enters it into the production records, enters the program into the system, and returns the completed job to the problem programmers. The reader is assumed to have at least a basic understanding of computers and some preliminary experience in operating a similar system. Manual, 70 pages 3168//01///

GC38-0110

GC38-0120

-0110 <u>OPERATOR'S LIBRARY: 05/VS1 REFERENCE</u> Documents VS1 system operator and RES (remote entry services) commands for the system operator and the operator at the central computer of a RES system. Some sections are of interest to operators at secondary consoles such as those in the tape or disk pool. Documents only operator-initiated commands. Parameters to be issuel in response to messages are documented in the System Messages Manual. Manual. 150 pages

Manual, 150 pages //40///5741

-0120 <u>OPERATOR'S LIBRARY: OS/VS CONSOLE CONFIGURATIONS</u> This introductory and procedural operator publication describes OS/VS support for: o the single console configuration o the multiple console configuration This publication is part of the Operator's Library and is intended for use with: o Operator's Library: OS/VS1 Reference, GC38-0110 o Operator's Library: OS/VS2 Reference, GC38-0210 o Operator's Library: OS/VS2 Reference, GC38-0210 o Operator's Library: OS/VS1 Display Consoles (if applicable), GC38-0255 o Operator's Library: OS/VS2 Display Consoles (if applicable), GC38-0360 OS/VS2 Planning and Use Guide, GC28-0600 Operator instructions for a particular console are contained in the applicable Operating Procedures manual. You should be familiar with OS and System/370 before using this publication. publication. Manual, 28 pages //40///5741,5752

-0210 OPERATOR'S LIBRARY: OS/VS2 REFERENCE This publication provides the basic system information for a system console operator to run a System/370 machine under OS/VS2 with JES2. A knowledge of the information included in the IBM Basic Operator Training Course is assumed. The following topics are discussed in this publication: a general overview of OS/VS2 with JES2; the commands and procedures for starting, stopping, and restarting the system; and discussions on system input, system output, allocating devices, and recording system information. The commands and procedures for controlling jobs and the overall system are also discussed in this book. Manual, 76 pages //40///5752

GC38-0220

A

-0220 <u>OPERATOR'S LIBRARY: 05/V52</u> TSO This publication provides the basic system information necessary for a console operator to run TSO under 05/V52. A knowledge of the information included in the IBM Basic Operator Training Course is assumed. This publication includes the commands and procedures necessary to: start TSO, modify TSO parameters, communicate with terminal users, cancel a terminal session, control the background reader, and stop TSO. Manual, 32 pages Manual, 32 pages //39///5742

GC38-0225

-0225 <u>OPERATORS LIBRARY: OS/VS2 REMOTE TERMINALS</u> This guide is for operators and users of JES2 remote workstations who enter one or more jobs to be sent, using JES2, to a central computer for processing. This book describes input/output quezes and how the workstation user can control them. The workstation commands available to the user are described according to their function. The parameters used for various forms of the commands are explained. For each type of workstation (1130, S/360, S/360 Model 20, 2922, S/3, 3760, 2780, 2770) there is a separate chapter that describes its operation. This part of the book can be tailored to each installation's requirements by removing sections that do not apply. Manual, 120 pages /TP/38///5752

3038-0255

-0255 <u>OPERATOR'S LIBRARY: OS/VS1 DISPLAY CONSOLES</u> Tells system operators how to use cathode ray tube (CRT) display devices as operator consoles to run a VS1 operating system. The display devices supported are: o 2250 Display Unit o 2260 Display Station The book summarizes the basic procedures for operating a system through display consoles and includes detailed instructions for each device telling: o How to start the system o How to delete messages o How to delete messages o How to use the CONTROL command The book must be used in conjunction with Operator's Library: OS/VSI Reference, GC28-1001. Mauual, 80 pages

Manual, 80 pages //40//2250,2260/5741

GC38-0260

-0260 <u>OPERATOR'S LIBRARY: 05/V32 DISPLAY CONSOLES</u> This publication tells system operators how to use cathode ray tube (CRT) display devices as operator's consoles to run the VS2 configuration of the operating system. After summarizing how to use display devices as operator's consoles, the manual describes in detail the operating techniques for each of the devices supported by VS2. Instructions are given for each device telling how to: start the system, enter commands, delete messages and control the screen using the CONTROL command. This book must be used in conjunction with Operator's Library: 0S/VS2 Reference, GC38-0210, which describes overall VS2 operating procedures. Operators Guide, 156 Pages //40//2250,2260/5752

GC38-0305

-0305 <u>OPERATOR'S LIBRARY: OS/VS TCAM - PROGRAM NUMBER 5741-SC1-21</u> Operating commands for Telecommunications Access Method (TCAM) for the Operating System/Virtual Storage (OS/VS) are described for system operators. The commands are grouped by function for easier use. A alphabetical list of keywords from the operands, with definitions of the commands, is Manual, 28 pages /TP/30///5741

GC38-0330

O 330 OPERATOR'S LIBRARY OS/VS1 RES - PROGRAM NUMBER 5741-5C1-BB This book is required by the operator of a central computer that is using RES (Remote Entry Services) under VS1. It explains what functions the central operator can perform under RES. The book describes how the central operator uses the automated IPL option and how he starts and stops RTAM,

the access method used by RES. Included in the book are the commands available to the central operator; these RES commands provide the means for performing such functions as displaying RES information, changing line status, controlling job processing, and sending messages to workstation users. This book is part of the Operator's Library and need be included in the library only when RES is used. It is assumed that the library contains the publication Operator's Library: OS/VSI Reference, Order No. GC38-0110. Manual, 48 pages //38///5741

GC38-0335

-0335 <u>OPERATOR'S LIBRARY: OS/VS1 CRJE</u> This publication contains information pertinent to the central computer operator for starting, stopping, and running Conversational Remote Job Entry (CRJE) under OS/V31. It should be used in conjunction with Operator's Library: OS/V31 Reference, GC38-0110. All the messages received by the operator as a result of CRJE commands are documented in OS/VS Message Library: VS1 Sustem Messages CC38-1001

System Messages, GC38-1001.

Manual // 38///5741

GC38-1001

-1001 OS/VS MESSAGE LIBRARY: VS1 SYSTEM MESSAGES This manual is the basic manual of the message library for OS/VS1 systems. It contains messages for most system control program functions, including scheduler, supervisor, data management, system generation, and checkpoint/restart. VS1 System Messages, when used with other appropriately chosen message library publications, enables effective use of VS1 messages. For messages documented, it contains pertinent data about: o an expanded explanation of the message text, o the resulting action of the system, o the response required of the operator and/or programmer,

- programmer, and how to obtain the information necessary for problem determination.

It is written for operators, programmers, system support personnel - anyone who responds to system messages. Manual, 340 pages //40///5741

GC38-1002

-1002 <u>OS/VS MESSAGE LIBRARY: VS2 SYSTEM MESSAGES</u> This publication lists, explains, and suggests appropriate responses for the messages issued by most OS/VS2 control program functions including scheduler, supervisor, data management, and system generation. Manual, 186 pages //40///5752

GC38-1003

-1003 <u>OS/VS MESSAGE LIBRARY: VS1 SYSTEM CODES</u> This publication lists, explains, and suggests appropriate responses to the system completion codes and wait state codes produced by the IBM supplied components of OS/VS1. The codes are presented in alphameric order. Manual, 72 pages //40///5741

GC38-1004

DO4 <u>05/VS MESSAGE LIBRARY: ROUTING AND DESCRIPTOR CODES</u> This publication lists the routing and descriptor codes of 05/VS messages as they are assigned by IBM. Most messages in the system are issued by the WTO and WTOR macro statements, which have routing and descriptor code

parameters. This is a reference publication for a limited and This is a reference publication for a limited and specific audience, those who wish to alter the code assignments. It can be helpful, for example, to the user whose system has multiple console support (MCS) and who is rerouting messages to certain consoles. In this manual, message identifiers (IDs) are listed in alphameric order; message texts are not given. Descriptor codes appear to the left of the message IDs, and the routing codes to the right. In cases where a message is issued only w VSI or VS2 and not both the system designation follows

by VS1 or VS2 and not both, the system designation follows the ID. Only this reference material is listed in this manual.

For additional information like message texts and explanations, you must refer to other publications in the OS/VS Message Library. Manual, 32 pages //40///5741,5752

GC38-1005

-1005 OS/VS MESSAGE LIBRARY: UTILITIES MESSAGES This publication lists error and diagnostic messages issued by OS/VS Utility programs and describes the actions to be taken in response to them. It is to be used by programmers using the OS/VS Utility programs, and by operators responsible for running them. OS/VS Utilities, GC35-0005, is a prerequisite publication. Manual, 88 pages //32///5741,5752

203

-1006 OS/VS MESSAGE LIBRARY: SERVICE AIDS AND OLTEP MESSAGES This publication lists, explains, and suggests appropriate responses to the messages produced by the OS/VS service aids and OLTEP programs. The messages are grouped by component and listed in alphameric order. Associated publications: OS/VS1 Service Aids, GC28-0665 OS/VS1 SVS1.LOGREC Error Recording, 3C28-0668 OS/VS2 Service Aids, GC28-0674 OS/VS2 Service Aids, GC28-0674 OS/VS2 OLTEP, GC28-0675 Manual, 66 pages //37///5741,5752 GC38-1006

- 3038-1007

DOUT <u>SSYS MESSAGE LIBRARY: LINKAGE EDITOR AND LOADER MESSAGES</u> This publication lists, explains, and suggests appropriate responses for the messages issued by the OS/VS linkage editor and loader programs. The messages are grouped by component and listed in alphameric order.

The associated publication is:

OS/VS Linkage Editor and Loader, GC26-3813 n Manual, 21 pages //31///5741,5752

GC38-1008

-1008 <u>OS/VS MESSAGE LIBRARY: VS2 SYSTEM CODES</u> This publication lists, explains, and suggests appropriate responses to the system completion codes and wait state codes produced by the IBM-supplied components of OS/VS2. The codes are presented in alphameric order. Manual, 60 pages //40///5752

GC38-1009

-1009 OS/VS MESSAGE LIBRARY: VS2 TSO MESSAGES This publication lists, explains, and suggests appropriate responses for the messages issued by the TSO control program and associated routines such as the PL/I and FORRAN IV syntax checkers. Messages are grouped by component and listed in alphameric order. Manual, 58 pages //39///5742

GC38-1010

-1010 OS/VS MESSAGE LIBRARY: VS1 RES RTAM AND ACCOUNT MESSAGES This book is intended for users of RES (Remote Entry Services) under VS1. The book contains messages produced by RTAM (Remote Terminal Access Method) and by the account facility. The messages are presented in message number order. In addition to the text of the message, an explanation of it is given together with the action the system takes and the expected response, if any, of the operator and/or programmer. This book is part of the Message Library and need be included in the library only when RES is used. Manual, 80 pages /TP/30///5741

GC38-1011

-1011 OS/VS MESSAGE LIBRARY SUBSYSTEM SUPPORT SERVICES MESSAGES VS/I RELEASE 4; VS/2 RELEASE 3 This publication lists the system messages produced by IBM-supplied component, Subsystem Support Services. The causes of the messages are explained, the accompanying actions by the operating system are described, and appropriate responses are suggested. The messages are presented in alphameric order. The publication that introduces the concepts and termin-ology relevent to all of these messages is the IBM System/ 370 Subsystem Support Services User's Guide, GC30-3022.

Manual //40///5741,5752

GE20-0312

-0312 <u>PREFACE TO PL/I PROGRAMMING IN SCIENTIFIC COMPUTING</u> In a brief and simple manner, this manual: -Lists some problems arising in industry, business, science, and engineering -Survey the mathematical, statistical, and operations research (OR) by which these problems are solved -Tells how a few of such techniques and models are programmed for computers using the PL/I language language

The major portion of the manual concentrates on PL/I. The essentials are brought out mostly by the many short examples and the summary exhibits. DP Application Manual, 66 pages SLSS - ORDER NO. SUBSCRIPTION ONLY

GF20-8172

BIBLIOGRAPHY OF DATA PROCESSING TECHNIQUES This bibliography provides a selection of IBM publications which, either wholly or in part, describe data processing techniques - generally useful methods and applications, studies in analysis and design, management of a data

processing department, and the like. The listing of a publication in this bibliography does not, however, preclude its appearance in one or more bibliographies for specific

Titles, order numbers, current status, and an abstract Titles, order numbers, current status, and an abstract Titles, order numbers, current status, and an apstract of each item are provided. Titles are listed two ways: by topic, with order number indicated and in order-number sequence with title given. Manual, 8 pages //00///

GH12-5115

-5115 DATA LANGUAGE/I-ENTRY DOS/VS (DL/I-ENTRY DOS/VS) GENERAL INFORMATION MANUAL, PROG. PROD. 5746-XX7 Data Language/I-Entry DOS/VS (DL/I-ENTRY DOS/VS is a data management control system developed to assist the user in implementing data base processing applications. It provides data organization methods that are conducive to the creation of, access to, and maintenance of large common data bases. DL/I-Entry DOS/VS permits the evolutionary expansion of data processing applications from a batch-only environment to a teleprocessing environment through use of the Customer Information Control System DOS/VS. This manual gives a general description of the system, lists its machine configuration requirements, and provides sample applications. It is intended for executives, system administrators, system analysts, system programmers, and application programmers. Application programmers. Manual, 54 pages /////5746-XX7

SH12-5411

-5411 <u>DL/1 DOS/VS APPLICATION PROGRAMMING REFERENCE MANUAL</u> <u>PROGRAM PRODUCT 5746-XX1</u> This manual describes how to write a DL/1 DOS/VS application program for execution in the batch or online environments. It is intended for COBOL, PL/1, or Assembler language application programmers who wish to employ DL/I DOS/VS functions in their programs, and for data base administrators who are designing DL/I DOS/VS applications. DL/I DOS/VS is a data management control system that assists the user in creating, accessing, and maintaining large common data bases. In conjunction with the Customer Information Control System (CICS/DOS/VS), DL/I DOS/VS can be used in an online teleprocessing environment. This manual contains four main sections: an overall view of how a DL/I DOS/VS application program is written and executed, a description of the function codes, the considerations to apply for an online application program, and a description of the advanced programming functions. A glossary of DL/I terms is also included. Readers of this manual must be thoroughly familiar with the use of DOS/VS, and of CICS/DOS/VS if DL/I DOS/VS is to be used in the online environment. Manual, 90 pages /////5746-XX1

SH12-5412

204

DL/1 DOS/VS UTILIFIES AND GUIDE FOR THE SYSTEM PROGRAMMER PROGRAM PRODUCT 5746-XX1 This manual describes each of the DL/I DOS/VS utility programs and explains how to execute them under DOS/VS. This manual is written for data base administrators and system programmers who are concerned with maintaining and recordering data bases and graphing data base conterpol reorganizing data bases and creating data base control DL/I DOS/VS is a lata management control system that

DL/I DOS/VS is a lata management control system that assists the user in creating, accessing, and maintaining large common data bases. In conjunction with the Customer Information System (CICS/DOS/VS), DL/I DOS/VS can be used in an online teleprocessing environment. This manual describes procedures used for creating control blocks and utilities for data base recovery, for data base reorganization, and for the resolution of data base logical relationships. Readers of this manual must be thoroughly familiar with the use of DOS/VS, and of CICS/DOS VS if DL/I DOS/VS is to be used in the online environment. Before using the DL/I DOS/VS utilities and procedures described in this manual, users shoull read DL/I DOS/VS System/Application Design Guide, SH12-5413. Manual, 262 pages /////5746-XX1

-5413 <u>DL/I DOS/VS SYSTEM/APPLICATION DESIGN SUIDE</u> <u>PROGRAM NO. 5746-XX1</u> This manual presents a general description of DL/I DOS/VS and the considerations to apply when designing a DL/I DOS/VS system. It is intended for DP managers who want a general picture of DL/I DOS/VS and for system analysts and data base administrators who are planning and designing a system. DL/I DOS/VS is a data management control system that assists the user in creating, accessing, and maintaining large common data bases. In conjunction with the Customer Information Control System (CICS/DOS/VS), DL/I DOS/VS can be used in an online teleprocessing environment. This manual contains descriptions of planning a DL/I DOS/VS system, designing data base structures, controlling and executing data base systems, designing application programs, selecting an access method and employing the DL/I DOS/VS storage requirements. Readers of this manual must be thououghly familiar with SH12-5413

the use of DOS/VS, and of CICS/DOS/VS if DL/I DOS/VS is to be used in the online environment. Manual, 170 pages /////5746-XX1

SH12-5414

DL/I DOS/VS OPERATOR'S REFERENCE MANUAL & MESSAGES AND CODES, PROG. PROD. 5746-XX1 This publication explains how to execute a DL/I DOS/VS This publication explains how to execute a DL/I DOS/VS application or utility program as a batch job under DOS/VS. It also lists all DL/I DOS/VS messages and status codes. The appendixes identify the messages and status codes issued by each DL/I DOS/VS module. This manual is intended for use by persons operating the DL/I DOS/VS system and by

by persons operating the DL/I DOS/VS system and by application programmers and data base administrators who may need information on messages and status codes. DL/I DOS/VS is a data management control system that assists the user in creating, accessing, and maintaining large common data bases. In conjunction with the Customer Information Control System (CICS/DOS/VS), DL/I DOS/VS can be used in an online teleprocessing environment. Readers of this manual must be thoroighly familiar with the operation of DOS/VS, and of CICS/DOS/VS if DL/I DOS/VS is to be used in the online environment. Manual, 102 pages /////5746-XX1

SH12-5415

DATA LANGUAGE/I-ENTRY DOS/VS (DL/I-ENTRY DOS/VS) APPLICATION PROGRAMMING REFERENCE MANUAL PROG. PROD. 5746-XX7

neroidation PROGRAMMING REFERENCE MANUAL PROG. PROD. 5746-XX7 This book exaplins the application programmer how to work with DL/I-Entry DOS/VS. Using this book, the application programmer can write and run COBOL, RPG IJ, PL/I, or Assembler programs which use DL/I-Entry. The DL/I-Entry data base system makes data handling easier for application programs, and centralizes the data required by more than one application program. Both batch programs running under DOS/VS and online programs running under the Customer Information Control System/DOS/VS (CICS/VS) can use DL/I-Entry. This book introduces DL/I-Entry concepts, explains both the mechanics and the techniques of writing application programs which use DL/I-Entry, tails and the definition of program communication block (PCB) masks are described in detail. A glossary exapling DL/I-Entry terms used in the book. In addition, a reference card summarizing the main application programming conventions is provided at the end of the book.

tne end or the book. Prerequisite to using this book is a knowledge of how to program in COBOL, RPG II, PL/I, or Assembler, and some familiarity with DOS/VS. Online programmers must in addition be familiar with CICS/VS programming conventions. Manual, 158 pages /////5746-XX7

SH18-0007

-0007 TSO 3270 PRINTER SUPPORT PROGRAMMING RPO U946866 DESCRIPTION AND OPERATION MANUAL PROGRAM NUMBER 5799-ALB The TSO 3270 Printer Support Program is designed to provide the user with functions to produce hard copies of his TSO session on the 3277 display station. The hard copies are produced on the 3284 printer. This manual contains information on the functions of TSO 3270 Printer Support Program and the operating procedures necessary to install and use this program. Manual, 74 pages /////5799-ALB

GH19-0082

<u>SENERALIZED INFORMATION SYSTEM DOS/VS, GENERAL INFORMATION</u> <u>PROS. NO. 5799-ALX, PRPO 8T0139</u> This manual surveys the operational concepts and system capabilities of the Generalized Information System for DOS/VS. The manual introduces the language of GIS and describes the data base organization and processing actions

describes the data base organization and processing actions supported by GIS. The Generalized Information System operates on System/370 Virtual Storage Systems and supports a wide variety of applications by providing information handling capabilities against DL/I data base organizations. GIS provides facilities for defining and retrieving data from user DL/I data bases using a language which is English-like structure, and easily taught to non-computer professionals. ////5799-ALX

GH19-0084

-0084 <u>GENERALIZED INFORMATION SYSTEM DOS/VS EXECUTIVE QUERY,</u> <u>REFERENCE</u> <u>PROG. NO. 5799-ALX, PRPQ 8T0139</u> This manual is designed to give a sampling of GIS DOS/VS PRPQ capabilities and to provide a reference for non-data-processing users of GIS DOS/VS PRPQ. It is a basic introduction to GID DOS/VS PRPQ which may be examined by those who are interested in a system designed to make information readily available to decision makers. Manual 62 pages Manual, 62 pages /////5799-ALX

GH20

GH19-7024 -7024 <u>IBM 3277 DISPLAY STATION CUSTOM FEATURE DESC. 1980-C24</u> <u>FRINTER ATTACHMENT RPQ US8950</u> This manual describes the operation of the IBM 1980-C24 Printer when attached to an IBM 3277-001 Display Station. Operating procedures and physical planning information for the 1980 Ticket Printer only is included. The Introduction includes a discussion of the operation of the 3277 Display Station when this RPQ is attached. It is intended mainly for company executives, planners, programmers, and IBM marketing representatives. The 1980 Printer Operating Procedures provide the necessary information to allow an operator to use the printer.

The Physical Planning section provides physical data to

assist installation planners. When this publication is used, it is assumed that the reader is familiar with the 3270 system manuals, applicable

to his needs. An Introduction to the 3270 Information Display System, GA27-2739

Operator's Guide for IBM 3270 Information Display Systems, GA27-2742

IBM 3270 Information Display System Conponent Description, GA27-2749 Manual, 20 pages SLSS - ORDER NO. SUBSCRIPTION ONLY

GH20-0689

-0689 <u>APL/360</u> <u>PRIMER, STUDENT TEXT</u> This primer provides an introduction to the APL/360 system and to the APL programming language. It discusses the mechanics of using the system, and shows how to write representative programs for a variety of applications. The treatment is elementary, and for a discussion of advanced system features and available operations, refer to the APL/360 Near1S Ampual. Course Manual ////5736-XM1,5734-XM1

GH20-0765

-0765 <u>INFORMATION MANAGEMENT SYSTEM/360, VERSION 2, GENERAL</u> <u>INFORMATION MANUAL: PROG. PROD. 5734-XX6</u> The Information Management System/360 is an Operating System/360 processing program designed to facilitate the implementation of medium to large common data bases in a multiapplication environment. This environment is created to accommodate both online message processing and conventional batch processing, either separately or concurrently. The system permits the evolutionary expansion of data processing applications from a batch-only to a teleprocessing environment. This manual includes a general description of the system and its various facilities and programs, lisings of typical and minimum configurations, and sample applications.

Manual, 112 pages /////5734-XX6

GH20-0850

-0850 <u>APL/360 - OS (5734-XM6) AND APL/360 - DOS (5736-XM6)</u> <u>GENERAL INFORMATION MANNAL</u> This publication provides a general introduction to the use, operation, and installation of APL/360. APL/360 is a conversational time-shared terminal system utilizing APL (A Programming Language), a concise notation which makes use of well known mathematical symbols, plus a number of symbols that are used for designating other simple and powerful functions. Because APL is colosely realted to mathematical notation, and its functions operate on sets of information as well as individual data items, the user can write effectively in this language with a minimum of instruction.

Which facilitate the management and operation of an APL/360 System are summarized. Part III describes the items to be considered in planning for the installation of an APL/360 System. Minimum machine requirements and storage requirements are provided. Manual, 65 pages /////5734-XM6,5736-XM6 Minimum

GH20-0892

-0892 <u>IBM GENERALIZED INFORMATION SYSTEM VERSION 2 (GIS/2)</u> <u>APPLICATION DESCRIPTION, PROG. NO. 5734-XX1</u> This manual surveys the operational concepts and system capabilities of the Generalized Information System, Version 2. The manual introduces the language of GIS/2 and describes the file organization and processing actions supported by GIS/2.

GH20

The Generalized Information System operates under control of the Operating System on System/360 and System/370 and supports a wide variety of applications by providing information-handling capabilities against many typical data base organizations. GIS/2 provides facilities for defining, maintaining, and retrieving data from user files under direction of the using installation and its personnel. Program Product Manual, 76 pages /////5734-XX1

GH20-0906

-0906 <u>APL/360-OS (5734-XM6), APL/360-DOS (5736-XM6),</u> <u>USER'S MANUAL</u> This publication provides information necessary to use the APL/360 system. It discusses procedures and equipment required for interacting with the system, how to establish connection between terminal and central computer, how to start and end work sessions, and how to apply system control features. Application of the APL language to user problems is thoroughly discussed, and appendices give both elementary and advanced examples of actual terminal sessions. Program Product Manual, 160 pages /////5734-XM6,5736-XM6,5799-AJF

SH20-0910

-0910 <u>INFORMATION MANAGEMENT SYSTEM/360, VERSION 2</u> <u>SYSTEM/APPLICATION DESIGN GUIDE</u> <u>PROJRAM NUMBER 5734-XX6</u> This manual is a guide for the application analyst or system analyst. Its contents will assist him in the design of an IMS/360 system as well as in the design of the application systems which will run under IMS/360. Program Product Manual, 300 pages ////5734-XX6

SH20-0911

19911 INFORMATION MANAGEMENT SYSTEM/360, VERSION 2 SYSTEM PROGRAMMING REFERENCE MANUAL PROGRAM NUMBER 5734-XX6 This manual provides system programming personnel with installation considerations and details for generation (definition) of an INS/360 system for the user's data The infinition of an insystem system for the user's data processing environment. The security maintenance program is included and message editing capabilities discussed. An IMS/360 sample problem is also provided. Program Product Manual, 276 pages /////5734-XX6

SH20-0912

-0912 INFORMATION MANAGEMENT SYSTEM/360, VERSION 2 APPLICATION PROGRAMMING REFERENCE MANUAL PROSRAM NUMBER 5734-XX6 This manual provides the details needed for an application program to be implemented under IMS/360. This manual is directed to the application programming interface (the coding techniques necessary for implementation of a designed application under the IMS/360 control program). The reader should be familiar with the IBM/360 SYSTEM/APPLICATION DESIGN GUIDE (SR20-0910) before reading this document. Program Product Manual. 120 pages Program Product Manual, 120 pages /////5734-XX6

SH20-0913

-0913 <u>INFORMATION MANAGEMENT SYSTEM/360, VERSION 2,</u> <u>OPERATOR'S REFERENCE MANUAL</u> <u>PROGRAM NUMBER 5734-XX6</u> Information Management System/360 (IMS/360) is a processing program (control system) designed to facilitate the implementation of medium to large common data bases in a multi-application environment. This environment is created to accommodate both on-line message processing and conventional batch processing, either separately or concurrently. The system permits the evolutionary expansion of data processing applications from a batch-only to a teleprocessing environment. This manual provides the operator with the information associated with operating IMS/360 once the system has been established in a user environment. Program Product Manual, 152 pages /////5734-XX6

SH20-0914

-0914 <u>INFORMATION MANAGEMENT SYSTEM/360, VERSION 2,</u> <u>MESSAGES AND CODES REFERENCE MANUAL</u>, <u>PROBRAM NUMBER 5734-XX6</u> Information Management System/360 (IMS/360) is a processing program (control system) designed to facilitate the implementation of medium to large common flat bases in a milti-application environment. This environment is created to accommodate both on-line message processing and conventional batch processing, either separately or concurrently. The system permits the evolutionary expansion of data processing applications from a batch-only to a teleprocessing environment. This manual lists, explains, and suggests appropriate responses to the completion codes, status codes, and messages produced by the IBM-supplied components of the IMS/360 system. Program Product Manual, 104 pages /////5734-XX6

SH20-0915 -0915 INFORMATION MANAGEMENT SYSTEM/360 VERSION 2 UTILITIES REPERENCE MANUAL, PROG. NO. 5734-XX6 This manual explains now to execute the IMS/360 utilities programs under Operating System/360. Described are data base description generation and program specification block generation, data base recovery and data base reorganization, and system log analysis. Program Product Manual, 224 pages /////5736-XX6

GH20

SH20-0938

-0938 <u>APL/360 - DOS OPERATIONS AND INSTALLATION MANUAL,</u> <u>PROGRAM NUMBER 5736-XM6</u> This manual is in three parts. Part I gives instructions for operating the APL/360 time-sharing system. Suggestions for good practice in time-sharing and remote-computing operation are included. Part II gives instructions for operating the APL/360 Utility programs. Part III describes the procedure for incorporating APL into an existing installation. It includes instructions for preparing the HOST system for APL, allocating resources, and restoring the APL distributed library. Common problems encountered during system installation are noted and analyzed. analyzed. Program Product Manual, 80 pages /////5736-XM6

SH20-1007

INFORMATION MANAGEMENT SYSTEM/360 VERSION 2 MASTER INDEX PROGRAM NUMBER 5734-XX6 This is a consolidated alphabetic index to all the documents in the set of eleven IMS/360 Version 2 manuals. The titles of the inlividual manuals, along with abbreviated titles and order numbers, are as follows: General Information Manual - GIM (GH20-0765)

System/Application Design Guide - SADG (SH20-0910)

Application Programming Reference Manual - APRM (SH20-0912)

System Programming Reference Manual - SPRM (SH20-0911)

Operator's Reference Manual OPRM (SH20-0913)

Utilities Reference Manual - UTRM (SH20-0915)

Messages and Codes Reference Manual - M & C (SH20-0914)

System Manual, Volume I - Text - SM (LY20-0629)

System Manual, Volume II - Flowcharts - SM-II (LY20-0630)

System Manual, Volume III - DP Microfiche - SM III (LYB0-0631)

System Manual, Volume IV - DC Microfiche - SM-IV (LYB0-0632)

The reader's attention is called to the fact that many of the commas in the index are used in the SORT program and do not necessarily indicate a reversal of word sequence. Program Product Manual, 60 pages /////5734-XX6

GH20-1027

-10 27 STAT/BASIC FOR SYSTEM/3 MODEL 6, ITF, AND VM/370-CM3: <u>GENERAL INFORMATION, PROG. NOS. 5703-XA1, 5734-XA3</u> STAT/BASIC 1s a comprehensive set of interactive statistical programs for System/3 Model 6 and ITF (DOS, OS, or TSO). It consists of 40 BASIC programs, providing the user with procedures for data generation, elementary statistics, regression and correlation analysis, multivariate analysis, analysis of variance, nonparametric statistics, time series analysis, and biostatistics. The interactive features include instructional messages, flexible control of calculations, extensive error checking, and data editing. This manual provides an overview of STAT/BASIC, describing the program features, usage, maximum problem

describing the program features, usage, maximum problem sizes, precision, timing, system requirements, and customer responsibilities. It also includes a sample problem to illustrate the use of STAT/BASIC. Manual, 40 pages /////5703-XA1,5734-XA3

GH20-1028

-1028 <u>CUSTOMER INFORMATION CONTROL SYSTEM (CICS) DOS-ENTRY</u> (<u>CICS/DOSE</u>) DOS-STANDARD (<u>CICS/DOSS</u>) <u>OS-STANDARD V2</u> (<u>CICS/OSS</u>) <u>GENERAL INFORMATION MANUAL</u> <u>PROGRAM NUMBERS 5734-XX7, 5736-XX7</u> The IBM Customer Information Control System (CICS) is a Transaction-oriented, multiapplication data base/data communication interface between a System/360 or System/370 operating system and user-written application programs. Applicable to most online systems, CICS provides many of the facilities necessary for standard terminal applications: message switching, inquiry, data collection, order entry, and conversational data entry. CICS is available in three systems--two for DOS users and one for OS USERS. Because the two CICS/DOS systems are compatible with each other and with the CICS/DS system, it is possible to start with a small DOS data base/data communication configuration and move up through DOS into O3.

206

This manual is designed for persons interested in a general description of CICS and its data base/data communication capabilities.

Manual, 84 pages /////5734-XX7,5736-XX6,5736-XX7

SH20-1030

-1030 IBM <u>GENERALIZED INFORMATION SYSTEM VERSION 2 (GIS/2)</u> <u>PROGRAM DESCRIPTION MANUAL, VOLUME 1: SYSTEM OVERVIEW</u> <u>AND CONTROL, PROG. PROD. 5734-X11</u> The IBM Generalized Information System, Version 2, abbreviated GIS/2, consists of an integrated set of programs to provide general-purpose information handling. User input statements initiate and direct the system functions of creating, querying, and maintaining formatted data files variously structured. GIS routines are completely coded in the Assembler Language and operate under the overall control of OS with MFT or MVT. This manual is presented in three volumes, the first of which describes the GIS monitor program and the capabilities associated with it. Data Description (file definition) facilities and Procedural Language facilities are specified in Volumes 2 and 3, respectively. Program Product Manual, 40 pages /////5734-XX1

SH20-1032

-1032 <u>IBM SENERALIZED INFORMATION SYSTEM, VERSION 2 (GIS/2)</u> <u>OPERATIONS MANUAL - PROGRAM NUMBER 5734-XX1</u> This manual addresses operations personnel intending to run the Generalized Information System, Version 2 (GIS/2), under the Operating System with Multiprogramming with a Fixed Number of Tasks or Multiprogramming with a Variable Number of Tasks. Contents include SYSGEN procedures, execution procedures, and diagnostic messages available to the system user. under user.

Program Product Manual, 160 pages /////5734-XX1

SH20-1033

-1033 <u>GENERALIZED INFORMATION SYSTEM VERSION 2 (GIS/2)</u> <u>VOLUME 3, PROCEDURAL LANGUAGE - PROGRAM DESCRIPTION MANUAL</u> <u>PROSRAM NUMBER 5734-XX1</u> This manual describes the executive-information handling capabilities of statements written in the procedural language of the Generalized Information System, Version 2 Generic statement formats, examples, and detailed constraints specify the syntax and use of the various task statements. statements.

Although the abbreviated title GIS/2 refers formally to version 2 of an earlier GIS release, the expressions GIS and 3IS/2 are synonymous as they may appear herein. Program Product Manual, 148 pages ////5734-XX1

SH20-1034

-1034 <u>CUSTOMER INFORMATION CONTROL SYSTEM (CICS) OPERATIONS</u> <u>SULDE - PROGRAM NUMBERS DOS-ENTRY 5736-XX6</u> DOS-STANDARD <u>5736-XX7</u> The IEM Customer Information Control System (CICS) is a highly responsive, transaction-oriented, multiapplication data base/data communication interface between a System/360 or System/370 operating system and user-written application programs. In addition to the functions required for inquiry and conversational data entry, this open-ended, table-controlled, event-driven system provides many of the facilities necessary for standard terminal applications such as message switching, broadcasting, data collection, and order distribution. CICS is available in three systems--two for DOS users and one for OS users. Because the two CICS/DOS systems are compatible with each other and with the CICS/OS system, it is possible to start with a small data base/data communication configuration and move up through DOS into OS. This manual provides information necessary to generate and operate CICS. Manual, 80 pages

Manual, 80 pages /////5736-XX6,5736-XX7

SH20-1040

-1040 <u>3ENERALIZED INFORMATION SYSTEM VERSION 2 (GIS/2) VOLUME 2:</u> <u>DATA DESCRIPTION LANGUAGE - PROGRAM DESCRIPTION MANUAL</u> <u>PROGRAM NUMBER 5734-XX1</u> This volume specifies the format and content of computer input statements defining data files to be processed. Data description language facilities are discussed in a sequence generally corresponding to a system user's need for those facilities. Descriptive language statements are illustrated as input lines in keyword format representative of punched-card fields. Program Product Manual, 148 pages /////5734-XX1

SH20-1043 <u>CUSTOMER INFORMATION CONTROL SYSTEM (CICS) SYSTEM</u> <u>PROSRAMMER'S REFERENCE MANUAL PROGRAM NUMBERS</u> <u>DOS-ENTRY 5736-XX6, DOS-STANDARD 5736-XX7,</u> <u>OS-STANDARD V2 5734-XX7</u> The IBM Customer Information Control System (CICS) is a

transaction-oriented, multiapplication data base/data communication interface between a System/360 or System/370 operating system and user-written application programs. Applicable to most on-line systems, CICS provides many of the facilities necessary for standard terminal applications: message switching, inquiry, data collection, order entry, and conversational data entry. CICS is available in three systems--two for DOS users and one for OS users. Because the two CICS/DOS systems are compatible with each other and with the CICS/OS system, it is possible to start with a small data base/data communication configuration and move up through DOS into DS. This manual provides information essential for persons who have the responsibility to define, prepare, and administer CICS in the environment it supports.

Manual, 220 pages /////5734-XX7,5736-XX6,5736-XX7

SH20-1044

-1044 <u>CUSTOMER INFORMATION CONTROL SYSTEM (CICS) TERMINAL</u> <u>OPERATOR'S GUIDE - PROGRAM NUMBERS DOS-ENTRY 5736-XX6,</u> <u>DOS-STANDARD 5736-XX7, OS-STANDARD V2 5734-XX7</u> The IBM Customer Information Control System (CICS) is a transaction-oriented, multiapplication data base/data communication interface between a System/360 or System/370 operating system and user-written application programs. Applicable to most on-line systems, CICS provides many of the facilities necessary for standard terminal applications: message switching, inquiry, data collection, order entry, and conversational data entry. CICS is available in three systems-two for DOS users and one for OS users. Because the two CICS/DOS systems are compatible with each other and with the CICS/OS system, it is possible to start with a small data base/data communications configuration and move up through DOS into OS.

os.

This manual provides information of interest to persons involved with terminal operation. These persons include terminal operators, terminal supervisors, master terminal operators, application programmers, system programmers, and system administration. Manual, 52 pages /////5734-xx7,5736-xx6,5736-xx7

SH20-1047

-1047 <u>CUSTOMER INFORMATION CONTROL SYSTEM (CICS) APPLICATION PROJ-</u> <u>RAMMER'S REFERENCE MANUAL PROGRAM NUMBERS 5736-XX6</u> (DOS-ENTRY) 5736-XX7 (DOS-STANDARD; 5734-XX7 (<u>OS-STANDARD V2</u>) The IBM Customer Information Control System (CICS) is a transaction-oriented, multiapplication data base/data communication interface between a System/360 or System/370 operating system and user-written application programs. Applicable to most online systems, CICS provides many of the facilities necessary for standard terminal applications: message switching, inquiry, data collection, order entry, and conversational data entry. CICS is available in three systems--two for DOS users and one for OS users. Because the two CICS/DOS systems are compatible with each other and with the CICS/OS system, it communication configuration and move up through DOS into J3. This manual provides information of interest to persons defining, designing, and preparing application programs to execute under CICS. Program product manual, 184 pages

Program product manual, 184 pages /////5734-xx7,5736-xx6,5736-xx7

SH20-1048

-1048 <u>CUSTOMER INFORMATION CONTROL SYSTEM (CICS) OPERATING SYSTEM</u> <u>STANDARD VERSION 2 OPERATIONS GUIDE</u> <u>FROGRAM NUMBER 5734-XX7</u> The IBM Customer Information Control System (CICS) is a transaction-oriented, multiapplication data base/data communication interface between a System/360 or System/370 operating system and user written application programs. In addition to the functions required for inquiry and conversational data entry, this open-ended, table-controlled, event-driven system provides many of the facilities necessary for standard terminal applications such as message switching, broadcasting, data collection, and order distribution. CICS is available in three systems - two for DOS users and one for OS users. Because the two CICS/DOS systems are compatible with each other and with the CICS/OS system, it is possible to start with a small data base/data communication configuration and move up through DO3 into 03. This manual provides information of interest to persons responsible for the definition, preparation, and execution of CICS. Included is the information necessary to generate and operate CICS. Manual, 52 pages /////5734-XX7

SH20-1069

-1069 STAT/BASIC FOR SYSTEM/3 MODEL 6, ITF, AND VM/370-CMS: PROGRAM REFERENCE - PROGRAM NUMBERS 5703-XA1, 5734-XA3 STAT/BASIC is a comprehensive set of interactive statistical programs for System/3 Model 6 and ITF. It consists of 40 BASIC programs, providing the user with procedures for data generation, elementary statistics, regression and correlation analysis, multivariate analysis, analysis of variance, non-parametric statistics, time series analysis, and biostatistics. The interactive features include

SH20

instructional messages, flexible control of calculations, extensive error checking, and data editing. This manual provides the details of the STAT/BASIC programs. It covers scope and characteristics, processing descriptions, terminal operation, input/output description, program description, system requirements, and program modification aids.

In this manual, ITF refers to DOS-ITF, OS-ITF, and TSO-ITF. Manual, 220 pages /////5703-XA1,5734-XA3

SH20-1070

1070 <u>STAT/BASIC FOR ITF AND VM/370-CMS: OPERAFIONS GUIDE,</u> <u>PROSRAM NUMBER 5734-XA3</u> This manual provides the information needed to generate, run, and maintain STAT/BASIC. Program Product Manual, 20 pages ////5734-XA3

GH20-1074

-1074 <u>INTERACTIVE QUERY FACILITY (IQF) FOR IMS/360 VERSION 2</u> <u>PROGRAM NUMBER 5734-XX6 = GENERAL INFORMATION MANUAL</u> The Interactive Query Facility (IQF) is provided as a feature for users of the IBM Information Management System (IMS/360) Version 2, Program Product 5734-XX6. IQF offers the capability for spontaneous online query capability, and retrieval and display of data maintained within IMS/360 application program under IMS/360 Version 2 and uses standard IMS/360 resources for describing data, accessing data, and communicating with the user's terminal. This manual provides a general description of IQF and its various facilities and programs, describes the IQF query language and the required IQF-IMS/360 machine configurations, and includes sample applications (examples of terminal queries that a user might employ). IQF operates with all System/360 and System/370 computers supported by IMS/360 version 2. All references to IMS/360 Version 2 in this manual assume Modification Level 1 or higher, with the full Data Base/Data Communication System. This manual has been prepared for both data processing

System

System. This manual has been prepared for both data processing and non-data processing management and personnel. Knowledge of the information contained in the MIS/360 Version 2 Seneral Information Manual (SH20-0765) will be helpful in understanding the relationship of IQF to IMS. Program Product Manual, 54 pages ////5734-XX6

SH20-1103

-1103 5/370 MCGILL UNIVERSITY SYSTEM FOR INTERACTIVE COMPUTING MUSIC RELEASE II PROGRAM DESCRIPTION OPERATIONS MANUAL _ IUP NUMBER 5796-AAT A new release of the MUSIC Timesharing System is now available. It contains system support for S/370 Models 125, 158, 165 and 168, including 3330/3333 Model II, 3704/3705, enhancements to BASIC and APL workspace support. In addition, its interface to VM/370 has been improved to corrected more afficient concrition when running in a Wirtual addition, its interface to VM/370 has been improved to provide more efficient operation when running in a virtual machine under VM/370 control. Programming services have been extended until December 31, 1974. MUSIC offers a high performance and high function timesharing facility previously unavailable to the low entry System/370 user.

Manual ////5796-AAT

SH20-1104

-1104 <u>S/370 MCGILL UNIVERSITY SYSTEM FOR INTERACTIVE COMPUTING</u> <u>MUSIC RELEASE II USER'S GUIDE - LUP NUMBER 5796-AAT</u> A new release of the MUSIC Timesharing System is now available. It contains system support for S/370 Models 125, 158, 165 and 160, including 3330/3333 Model II, 3704/3705, enhancements to BASIC and APL workspace support. In addition, its interface to VM/370 has been improved to provide more efficient operation when running in a virtual machine under VM/370 control. Programming services have been extended until December 31, 1974. MUSIC offers a high performance and high function timesharing facility previously unavailable to the low entry System/370 user.

Manual ////5796-AAT

GH20-1128

-1128 MATH/PASIC FOR SYSTEM/3 MODEL 6, ITF, AND VM/370-CMS GENERAL INFORMATION MANUAL, PROG. NOS. 5703-XM2 (SYSTEM/3) AND 5734-XM8 (ITF AND VM/370-CMS) MATH/PASIC provides easy-to-use powerful mathematics problem-solving tools to the user of BASIC. The program operates on the IBM System/3 Model 6 or inder the Interactive Terminal Facility (ITF) or under VM/370-CMS for System/360 or System/370. It consists of 44 BASIC routines covering the solution of linear questions, matrix eigen problems, polynomial equations, numerical quadrature, numerical differentiation, interpolation, approximation, smoothing, solution of systems of ordinary differential equations, fast Fourier transform, special functions and linear programming. The user can employ any of the programs as stand-alone or can merge one or more of them into his own programs. 20

The modules of MATH/BASIC can be applied to many problems that occur in science, engineering, and related fields. This manual provides an overall view of MATH/BASIC. It describes the program features, usage, maximum problem size, precision, timing, system requirements, and customer responsibilities. Examples are included to illustrate the use of the program. Manual, 21 pages /////5703-XM2,5734-XM8

GH20-1152

RCA 301 EMULATOR ON SYSTEM/370 USING DOS AND DOS/VS (PRPQ) -TRANSITION GUIDE, PROG. NO. 5799-ADR This publication presents areas for consideration while planning and implementing the transition from the floneywell Series 200 to the IBM System/370 Models 135 and 145. It is intended as an aid to management in making a total project intended as an aid to management in making a total project plan. The transition plan discusses the objectives and techniques of transition, schedules, file conversion, program conversion, education, and installation standards. The guide also discusses the use of DOS resources and the differences between a Honeywell system and a IBM IBM System/370. Because of the differences among data processing installations, the guidelines in this publication should be adjusted to fit the reader's particular operating conditions. conditions. Manual, 40 pages

GH20-1153

-1153 <u>HONE VWELL SERIES 200 EMULATOR ON SYSTEM/370 USING DOS AND</u> <u>DOS/VG (PRPO) - TRANSITION GUIDE, PROG. NO. 5799-ADT</u> This publication presents areas for consideration while planning and implementing the transition from the RCA 301 to the IBM System/370 Models 135 and 145. It is intended as an aid to management in making a total project plan. The transition plan discusses the objectives and techniques of transition, schedules, file conversion, program conversion, education, and installation standards. The guide also discusses the use of DOS resources and the differences between an RCA system and an IBM System/370. Because of the differences among data processing installations, the guidelines in this publication should be adjusted to fit the reader's particular operating conditions. conditions. Manual, 40 pages /////5799-ADT

SH20-1157

-1157 MATH/BASIC FOR ITF AND VM/370-CMS: OPERATIONS GUIDE, PROGRAM NUMBER 5734-XM8 This manual provides the information needed to install, run, and maintain MATH/BASIC on System/370. It is assumed that the user has an installed ITF or VM/370-CMS System. Manual, 25 pages /////5734-XM8

SH20-1158

AIDSB MATH/BASIC FOR SYSTEM/3 MODEL 6. ITF AND VM/370-CMS PROGRAM REFERENCE MANUAL, PROG. NOS. 5703-XM2 (S/3) AND 5734-XM8 (ITF-OS/DOS/TSO AND VM/370-CMS) MATH/BASIC is a library of 44 conversational routines covering the most frequent mathematical problems in engineering and science. This manual contains sufficient information needed to understand and use MATH/BASIC. Manual, 244 pages /////5703-XM2,5734-XM8

GH20-1171

-1171 <u>SYSTEM/370 DISTRIBUTED SYSTEM PROGRAM (S/370 DSP) GENERAL</u> <u>INFORMATION MANUAL, PROG. NO.</u> <u>360A-TX-032</u> System/370 Distributed System Program (S/370 DSP) provides the means for operating an IBM System/370 connected to one or more System/7's as a single system with distributed facilities. This manual describes the support that is available to the user of the S/370 DSP. Included are describing of the subroutings available to program available to the user of the \$7370 bSP. Included are descriptions of the subroutines, available to programs resident in System/370, and the macros, available to programs resident in System/7. Manual, 44 pages 360,370/TP/36/OS,0TSO,0ASP,CALL/5010/

-1173 IBM SYSTEM/360 AND SYSTEM/370 ASP VERSION 3 ASYMMETRIC MJLFI PROCESSING SYSTEM: GENERAL INFORMATION MANUAL, PROG. NO. <u>360A-CX-15X</u> The ASP system is a multiprocessing operating system that provides a compatible extension to the Operating System (DS). Designed for the user with a large computer job shop environment, ASP provides increased automation of the computing operation. The ASP system functions as a programmed operator of OS. It provides advanced scheduling facilities for optimizing the total installation production. Manual, 52 pages 360,370//36/OASP// GH20-1173

GH20

-1175 BUSINESS ANALYSIS/BASIC GENERAL INFORMATION MANUAL, PROG. NOS. 5703-XM3 (SYSTEM/3 MODEL 6) AND 5734-XMB (ITF-OS/DOS/ TSO AND VM/370-CMS) BUSINESS ANALYSIS/BASIC is a comprehensive set of interactive routines for use on System/3 Model 6, System/360 or System/370 with ITF (DOS, OS, or TSO) or VM/370-CMS. It consists of 30 routines written in the BASIC language, providing the problem-solving professional with procedures for data generation and maintenance, spread sheet analysis, investment analysis, break-even or cost-volume profit analysis, depreciation analysis, and time series analysis. The program is designed so that a detailed knowledge of programming is not required. Interactive features include instructional messages, flexible control of calculation, extensive error checking and data editing. This manual provides an overview of Business Analysis/BASIC, describing the program features, data file concepts, usage, maximum problem sizes, precision, timing, system requirements, and customer responsibilities. It also includes an "Application Handbook" consisting of a number of case studies illustrating use of the routines. Manual, 60 pages /////5703-XM3,5734-XMB

SH20-1177

PLANNING GUIDE FOR THE PL/1 QUERY SUPPORT FEATURE OF SENERALIZED INFORMATION SYSTEM VERSION 2 (GIS/2) PROGRAM NUMBER 5734-XXI This document describes the use and characteristics of the This document describes the use and characteristics of DL/I (Data Language I) Query Support Feature of the Seneralized Information System, Version 2 (GIS/2). This feature provides the means by which a person can employ the 31S guery language against DL/I data bases of Information Management System/360, Version 2 (IMS). Manual, 32 pages /////5734-XX1

3820-1207

-1207 <u>TELECOMMUNICATIONS CONTROL SYSTEM (TCS) CONCEPTS AND</u> <u>FACILITIES MANUAL - PROGRAM PRODUCT 5734-F31</u> This manual describes the IBM Telecommunications Control System (TCS) Program Product which is a station-and-message control program with easy-to-use complex communication services and with access to a wide variety of standard online application programming services. TCS runs under OS on a System/360 or 370, and uses, modifies, and enhances TCAM while contributing some line controls, a message handling language, reliability features, operator control and retrieval programs, and other functions. This manual covers all major functions under which TCS/TCAM support line speeds up to 50,000 bits per second and various line controls including full-duplex, half-duplex, and freewheeling. Stations supported include: keyboard printers, video display stations, audio units, concentrators, and other CPU's. TCS/TCAM handles messages for switching, data colleciton, remote printing, inquiry, conversational file updating, time sharing, executive query, and so on. and so on.

Conversational file updating, time sharing, executive query, and so on. Concurrently, they can handle different types of terminals, applications, and message types. Each entity can be assigned different options for buffering, line control, queuing (main storage or disk), message handling, and restart. Message handling, consisting of routing and optional header analysis, is specified by the user via a high-level langugae. TCS/TCAM can simultaneously handle messages for application programs running under other control programs (CICS, TSO GIS), and those directly using OS. Any station can access any application. TCS can reside in multiple CPU's connected by leased lines. Any station connected to any CPU can both switch messages to the stations and access the applications of another CPU, all operations being subject to user-designated controls. References to CICS in this manual are valid after December 1972. Manual, 320 pages /////5734-F31

SH20-1208

-1208 <u>TELECOMMUNICATIONS CONTROL SYSTEM (TCS) PROGRAMMER'S GUIDE</u> <u>AND REFERENCE MANUAL - PROGRAM PRODUCT 5734-F31</u> This manual tells the user who to construct and modify a TCS message control program and TCS-compatible application programs. It explains the TCS-provided sample MCP, the differences between TCS and TCAM, and any TCAM functional restrictions caused by TCS modifications. The TCS retrieval and operator control facilities and the edit application program are fully explained and illustrated. The manual should be used in parallel with the OS/MVF and OS/MVT TCAM Programmer's Guide (GC30-2024). References in this manual to the Customer Information Control System (CICS) are valid after December 1972. Manual, 320 pages /////5734-F31

SH20-1209

1209 <u>TELECOMMUNICATIONS CONTROL SYSTEM (TCS) OPERATIONS GUIDE,</u> <u>PROGRAM NUMBER 5734-F31</u> This Operations Guide provides TCS installation and operations information. The installation information includes general information about installing teleprocessing 209

systems and specific considerations for installing the Telecommunications Control System. The operations portion of the manual covers both systems generation and day-to-day

of the manual covers both systems generation and day-to-day operation. Among the subjects covered in the discussion of day-to-day operations are the creation of a securities symbol table, the execution of the TCS message control program, and restart capabilities. Operator control commands and command responses, including those for the order edit application program, are also provided. Finally, there is a section describing main storage requirements. Manual, 152 pages /////5734-F31

GH20-1222 INTERACTIVE QUERY FACILITY (IQF) INTRODUCTION LANSUAGE GJIDE PROGRAM NUMBER 5734-XX6 This publication is designed to acquaint the reader with the capabilities of the Interactive Query Facility (IQF) language. It is written especially for those personnel who need to become familiar with the language so that they can enter queries against their IMS/360 data bases. It is also provided for data processing management personnel who need to evaluate the benefits of IQF as a tool in their IMS/360 Version 2 installations (Modification Level 2 or higher, with the full Data Base/Data Communication System). with the full Data Base/Data Communication System). Manual, 28 pages /////5734-XX6

GH20-1223

-1223 <u>IOF TERMINAL USERS REFERENCE GUIDE (INTERACTIVE QUERY</u> <u>FACILITY) (IMS/360) - PROGRAM NUMBER 5734-XX6</u> The Interactive Query FAcility (IQF) is provided as a feature for users of the IBM Information Management System (MS/360) Version 2, Program Product 5734-XX6. IQF offers the capability for spontaneous online query and retrieval and display of data maintained within IMS/360 data bases

Terrieval and display of data maintained within IMS/360 data bases. IQF analyzes user queries, determines the most efficient search technique for data selection, gathers data, formats the output, and prints it at the inquiring terminal. This guide has been prepared for both data processing and non-data processing management and personnel and provides a quick reference to rules pertaining to use of the IQF query language. A complete listing of IQF diagnostic message is included in appendix A of this publication. Sign-on procedures for IQF-supported terminals are described in Appendix B. This publication assumes that the reader is familiar with the contents of Introduction to the IQF Language (GH20-1222) and knows how to enter queries at his terminal. Manual, 40 apges /////5734-XX6

GH20-1246

-1246 DATA LANGUAGE/I DISK OPERATING SYSTEM/VIRTUAL STORAGE (DL/I DOS/VS) GENERAL INFORMATION MANUAL - PROGRAM NUMBER 5746-xx1 Data Language/I Disk Operating System/Virtual Storage (DL/I DOS/VS) is a data management control system developed to assist the user in implementing data base processing appli-cations. It provides data organization methods that are conducive to the creation of, access to, and maintenance of large common data bases. DL/I DOS/VS permits the evolutionary expansion of data processing applications from a batch-only environment to a teleprocessing environment such as the Customer Information Control System DOS/VS

a batch-only environment to a teleprocessing environment such as the Customer Information Control System DOS/VS (CICS/DOS/VS). This manual includes a general description of the system and its various facilities and programs, listings of typical and minimum configurations, and sample applications. Program Product Manual, 60 pages /////5746-XX1

GH20-1251

-1251 <u>DISPLAY MANAGEMENT SYSTEM II (DMS II) GENERAL INFORMATION</u> <u>MANUAL - PROGRAM PRODUCTS 5734-XC4 AND 5736-XC4</u> The Display Management System II (DMS II) is a set of programs designed to simplify the implementation of online data processing operations using the 3270 Information Display System. The display management, file management, and message handling capabilities offered by DMS II make it possible to implement many new or existing applications in an online environment with little or no user programming. Preprogrammed facilities are provided to perform display operations such as paging and panel selection; file operations such as data entry, inquiry, record update, and file search; and message routing between display stations. Application specification is simplified through the use of DMS II forms on which the user describes data files, designs 3275/77 Display Station images (panels), and describes the utility operations required by the application. The Display Management System II operates under control of the IBM Customer Information Control System (CICS). This manual provides an overview of the Display Management System II functions. Statements of customer responsibilities, programming system requirements, and system configuration are included. Manual, 60 pages /////5734-XC4,5736-XC4

GH20-1260

-1260 INFORMATION MANAGEMENT SYSTEM VIRTUAL STORAGE (IMS/VS) GENERAL INFORMATION MANUAL PROGRAM NUMBER 5740-XX2 IMS/VS is a control system that has been developed to improve the computer user's ability to implement teleprocessing and/or batch-type data processing applications. Its development is within the framework of Operating System/Virtual Storage. This manual includes a general description of the system and its various facilities and programs, listings of typical and minimum configurations, and sample applications. Manual, 98 pages /////5740-XX2

SH20-1262

-1262 BUSINESS ANALYSIS/BASIC FOR ITF AND VM/370-CMS OPERATIONS GUIDE, PROG. NO. 5734-XMB Business Analysis/BASIC contains 30 routines which permit the user to interact with the computer. All routines are written in the BASIC language for implementation on ITF (OS, DOS, TSD) and VM/370-CMS. The routines are designed to ask the user to enter his problem parameters and data and to make decisions at key points in the analysis. Options are provided for enhanced operating convenience and flexibility. This manual provides the information needed to generate, run, and maintain Business Analysis/BASIC. It is assumed that the user has an installed ITF system. Manual, 31 pages

Manual, 31 pages
/////5734-XMB

SH20-1264

BUSINESS ANALYSIS/BASIC PROGRAM REFERENCE MANUAL, PROG. NOS. 5703-XM4 (S/3 MOD 6), 5734-XMB (ITF-OS/DOS/TSO & VM/370-CMS) This marketing support manual describes the CALL-OS business Analysis/BASIC program. Manual

/////5703-XM3,5734-XMA,5734-XMB

GH20-1272

12/12 DATA BASE DESIGN EVALUATION (DBPROTOTYPE) GENERAL INFORMATION MANUAL - IUP NUMBER 5796-PEB This manual contains introductory information about the purpose and capabilities of the six DBPROTOTYPE programs. Manual, 26 pages /////5796-PBB

GH20-1273

-1273 <u>PROGRAMMING LANGUAGE FOR IMS-PLIMS GENERAL INFORMATION</u> <u>MANUAL - IUP NUMBER 5796-PBF</u> PLIMS, a macro language extension of PL/I, is a programming aid designed to reduce the programming effort required to produce IMS batch and/or teleprocessing programs. PLIMS statements are expanded during PL/I prepocessing into the declaratives, statements and procedures necessary to compile a complete IMS application program. This manual summarizes the PLIMS features and facilities, including the PLIMS statements available. Manual, 16 pages /////5796-PBF

GH20-1280

 -1280
 /////

 CUSTOMER INFORMATION CONTROL SYSTEM (CICS/VS)
 SH20

 GENERAL INFORMATION MANUAL
 SH20

 FROSRAM NUMBERS CICS/CS/S 5740-XX1 AND CICS/DS/VS 5746-XX3
 SH20-1303

 The IBM Customer Information Control System (CICS/VS) is a virtual storage transaction oriented multiapplication data
 SH20-1303

 Applicable to most online systems, CICS/VS provides many of the facilities necessary for standard terminal applications:
 Manua

 the facilities necessary for standard terminal applications:
 /////

 and conversational data entry.
 CICS/VS is available in two systems one for DOS/VS users start with a small DOS/VS system, it is possible to DESCE configuration and move up through DOS/VS into OS/VS.
 SH20-1304

 This manual is designed for persons interested in a prod
 prodefine consumication
 FLIME

 Manual, 96 pages
 /////5740-XX1,5746-XX3
 prepr

3820-1289

-1289 <u>ASYMMETRIC MULTIPROCESSING SYSTEM OPERATOR'S MANUAL,</u> <u>PROS. NO. 360A-CX-15X</u> This manual contains instructions that enable the computer operator to run the ASP system. ASP console operations are similar in most respects to those of the System/360 and System/370 Operating System (OS). Therefore, to avoid repetition of documentation, the material in this manual has been prepared with the assumption that the operator is familiar with the IBM Operating System. Details on OS operations are given in IBM System/360 Operating System: Operator's Reference (GC28-6691), IBM System/360 Operating System: Operator's Procedures (GC28-6692), Operator's Library OS/VS2 Reference (GC38-0210), and in their prerequisite and recommended publications. Manual, 204 pages

360,370//36/OASP//

GH20-1290

-1290 <u>ASYMMETRIC MULTIPROCESSING SYSTEM: MESSAGES & CODES MANUAL,</u> <u>PROGRAM NUMBER 360A-CX-15X</u> This manual describes the messages and codes unique to the ASP system. It is designed to provide a reference for use by both the operator and the system programmer. Certain OS messages have been modified by ASP and those Messages are contained in this manual. Manual, 202 pages 360,370//36/OASP//

GH20-1291

1291 ASYMMETRIC MULTIPROCESSING SYSTEM - APPLICATION PROGRAMMER'S MANUAL - PROGRAM NUMBER 360A-CX-15X This manual contains information concerning system concepts programming considerations, control cards, deck setup, and output. OS is the primary operating system used for ASP; therefore, to avoid repetition of documentation, the material in this manual has been prepared on the assumption that the programmer is familiar with OS programming and has previously read the ASP Version 3 General Information Manual GH20-1173. Manual, 75 pages 360,370//36/OASP//

GH20-1292

-1292 <u>IBM \$/360 AND \$/370 ASP VERSION 3 ASYMMETRIC MULTIPROCESSING</u> <u>SYSTEM - SYSTEM PROGRAMME'S MANUAL - PROGRAM NUMBER</u> <u>360A-CX-15X</u> The ASP system is a multiprocessing operating system that provides a compatible extension to the Operating System (3S). Designed for the user with a large computer job-shop environment, ASP provides increased automation of the computing operation. The ASP system functions as a programmed operator of OS. It provides advanced scheduling facilities for optimizing total installation production. This manual contains information on how to generate the ASP system from the distributed tape and how to customzie the ASP system to fill the needs of each specific installation. It also provides a functional description of the ASP program and its many parts. Manual, 368 pages 360, 370//36/OASP//

SH20-1296

PASTER LANGUAGE FACILITY PROGRAM REFERENCE MANUAL AND OPERATIONS GUIDE PROG. NOS. 5740-XX1 (CICS/OS/VS), 5746-XX3 (CICS/DOS/VS) The FASTER Language Facility is a feature of CICS/DOS/VS and CICS/OS/VS which makes possible the running of most FASTER Transaction Processing Descriptions (TPDs) under CICS/VS. The fasture generations (TPDs) under CICS/VS. Transaction Processing Descriptions (TPDs) under CICS/VS. The feature consists of a set of language macros and processing routines designed as a migration aid for users of the five FASTER systems. All language macros present in the FASTER programs are present in the FASTER Language Facility. This manual provides a detailed description of the lan-guage facility's functions and capabilities. In addition it describes the coding of macro instructions and how to implement, test, and maintain the FASTER Language Facility. Manual, 156 pages /////5740-XX1,5746-XX3 SH20-1296

 PBPROTOTYPE PROGRAM DESCRIPTION/OPERATIONS MANUAL - IUP

 NUMBER 5796-PBB

 This manual describes how to use and install the six

 DBPROTOTYPE programs.

 Manual, 162 pages

 /////5796-PBB

-1304 <u>PROGRAMMING LANGUAGE FOR IMS - PLIMS PROGRAM</u> <u>DESCRIPTION/OPERATIONS MANUAL - IUP NUMBER 5796-PBF</u> <u>PLIMS</u>, a macro language extension of PL/I, is a programming aid designed to reduce the programming effort required to produce IMS batch and/or teleprocessing applications. Many teleprocessing functions have been preprogrammed so all the programmer has to do is code the corresponding PLIMS statement. This statement is expanded during PL/I, preprocessing into source statements customized to the application's program specification block (PSB). This manual describes the compilation of a PLIMS program, and the PLIMS statements, program variables, operates and attributes, and control parameters which affect compilation. Manual, 68 pages /////5796-PBF

SH20-1305

-1305 IMSMAP - DATA BASE MAPPING PROGRAMS - PROGRAM DESCRIPTION/ OPERATIONS MANUAL - IUP NUMBER 5796-PBC The IMSMAP - Data Base Mapping Frograms are DBMAP and PSBMAP. DBMAP builds and prints maps of IMS physical and logical data bases; PSBMAP builds and prints maps of IMS physical and logical data bases associated with program specification blocks. This manual describes the programs, their installation into the user's system, required JCL, map formats, several examples of each program, and the error

messages. Manual, 14 pages /////5796-PBC

SH 20-1 306

- listing. Manual, 68 pages /////5796-PBD

SH20-1307

TEST IMS UTILITIES PROGRAM DESCRIPTION/OPERATIONS MANUAL IUP NUMBER 5796-PBE The test IMS utilities include programs to create a test The test TMS utilities include programs to create a test data base, compare an old and a new version of the same data base, list one or more records from a data base, and create an unloaded version of the data base. An integral part of the operation of the utilities is the segment description module, which contains a physical description of each field in every segment of a data base. This manual describes the operation and use of the utilities and the generation, format, and use of the segment description module. module. In addition, installation guidelines are provided, including test cases for all the utilities. Manual, 120 pages /////5796-PBE

SH20-1358

-1358 <u>S/370 CICS ON LINE TEST/DEBUG CON EDISON - IUP 5796-AEF</u> <u>DESCRIPTION/OPERATIONS</u> CICS On-Line Test/Debug provides the programmer with the facilities to test and debug application programs or user files while CICS is operating by entering command statements via a 3270 Information Display System. The features include the ability to display any location in main memory of the machine, alter any location within the CICS job step boundaries, stop the execution of a specific CICS task at a specific address within an application program, display and alter storage records on any data set available to the CICS job step, immediately update changes made to storage records on file, and open or close files on-line. In effect, this program provides a programmer with access to a 3270 the ability to "console debug" programs without interrupting the normal operation of your installation. Manual, 72 pages /////5796-AEF

SH20-1359

5/370 CICS/COBOL CALL INTERFACE NATIONAL BANK OF DETROIT 5796-AEG DESCRIPTION/OPERATIONS Current users of the Customer Information Control System Current users of the Customer Information Control System (CICS) who are writing application programs in ANS COBOL usually with Assembler Language macros in the middle of their application programs. This procedure requires the use of the CICS Preprocessor Program and two compilations of the program, one for the Assembler Language macros and one for

the COBOL. This program provides a COBOL/CICS interface technique which eliminates the use of the CICS Preprocessor Program which eliminates the use of the CICS Preprocessor Program and makes the writing and debugging of ANS COBOL/CICS application programs considerably easier. The system consists of 12 modules, one for each of the CICS management functions, and a Resident Interface Module. When the COBOL application programmer requires a CICS service, rather than write an Assembler Language macro, he simply codes a predefined COBOL CALL statement passing a list of parameters depending upon the service requested. The test CICS macro is then issued in the subsequently called CICS Service Handler and control is returned to the requesting COBOL program upon completion of the CICS service. Manual, 178 pages /////5796-AEG

SH20-1360

-1360 <u>3270 FORMATTING FEATURE FOR BATCH TERMINAL SIMULATOR (BTS)</u> <u>JUP 5796-PBD DESCRIPTION OPERATIONS</u> The 3270 Formatting Feature is an expansion of the Batch Terminal Simulator JUP (5796-PBD); which is described in Availability Notice G320-1523. BTS allows IMS batch, batch message and message processing programs to be tested without having teleprocessing hardware installed. The addition of the 3270 Formatting Feature provides the ability to test applications using the IMS Message Formatting Service (MFS) without the use of 3270 hardware. This means that development of new online applications, or conversion of 21 211 batch programs for online use, can proceed while still in the batch only test/development mode. Manual, 55 pages /////5786-PBD

SH20-1361

-1361 <u>TEST DATA GENERATOR: IUP 5796-PBP DESCRIPTION/OPERATIONS</u> <u>Test Data Generator constructs data used in testing an</u> application program. The user describes the characteristics of the data and supplies the "seed" for a random number generator; the program constructs test files containing randomly generated lata and optionally gives the user a listing of what was generated. The use of Test Data Generator to create data for testing the logic of application programs should provide savings by not having to prepare test data manually, thus reducing programming time and eliminating the heavy volume of keypunching normally required to establish test files. It should also provide less biased data for the actual test. Frequently, it can eliminate or postpone the writing and testing of data file load programs. load programs.

load programs. This manual is intended for use by an application programmer who desires to use the Test Data Generator to construct test files for his program. A general knowledge of System/360 and System/370 concepts is assumed, as well as knowledge of the job control language. Manual, 180 pages /////5796-PBP

-1368 DATA COMMUNICATION ANALYZER (DCANALYZER) IUP 5796-PCA DESCRIPTION/OPERATIONS The Data Communication Analyzer (DCANALYZER) program is designed to assist the user in evaluating design alternatives for IMS data base/data communications systems. It produces relative data on service times and throughput of transactions processed on iterative runs of DCANALYZER under varying design combinations. The user can analyze and compare this data to select the design best suited to his needs. This manual discusses the capabilities of DCANALYZER.

This manual discusses the capabilities of DCANALYZER. This manual discusses the capabilities of DCANALYZER, defines the operating instructions, and lists error messages. In addition, it provides installation guidelines and sample problems. This manual is both a system description and operations reference document. Manual, 63 pages /////5796-PCA

SH20-1390

-1390 <u>3270 SCREEN IMAGE PROCESSOR FOR IMS AND IMS/VS - IUP</u> <u>5796-AFC, DESCRIPTION/OPERATIONS</u> The Screen Image Preprocessor is a productivity aid which simplifies the design and implementation of IMS/3270 applications. Each 3270 screen format added to an IMS system necessitates the preparation of many detailed control statements as input to the Message Format Language Utility. Using a single control statement and only one card image for each line to be represented on the screen, the Preprocessor generates the required IMS input statements. Each line of the screen image is coded exactly as it is to appear on the 3270 screen. Field control information (attribute bytes), position at the beginning of each field, must also be coded to specify the desired field types. The Preprocessor output includes a printed representation of the screen layout in addition to generated control statements which may be printed or passed to the Utility. Manual Manual /////5796-AFC

GH20-1403 -1403 <u>IBM SYSTEM/360 AND SYSTEM/370 ASP VERSION 3 ASYMMETRIC</u> <u>MULTIPROCESSING SYSTEM LOGIC MANUAL - PROGRAM NUMBER</u> <u>360A-cx-15x</u> The ASP System is a multiprocessing operating system that provides a compatible extension to the Operating System (0S). Designed for the user with a large computer job-shop environment, ASP provides increased automation of the computing operation. The ASP system functions as a programmed operator of OS. It provides advanced scheduling facilities for optimizing total installation production. This manual describes the logic of ASP. It is designed for those who maintain and modify the ASP system. Manual 360,370//36/OASP//

-1456 <u>DISPLAY MANAGEMENT SYSTEM II (DMS II) OS/VS OPERATIONS GUIDE</u> <u>PROGRAM NUMBER 5734-XC4</u> The Display Management System II is a set of programs designed to simplify the implementation of online data processing systems. This manual is intended for operations personnel concerned with the operation of the program product. It contains sufficient information to allow the user to generate and incorporate the Display Management System II into a system for subsequent execution under control of the IBM Customer Information Control System. Information is included for system maintenance and terminal operation. Error messages are included. Manual, 64 pages /////5734-XC4 SH20-1456

SH20-1368

SH20

-1457 DISPLAY MANAGEMENT SYSTEM II (DMS II) OS/VS PROGRAM REFERENCE MANUAL - PROGRAM NUMBER 5734-XC4 The Display Management System II is a set of programs designed to simplify the implementation of online data processing systems. The display management, file management, and message handling capabilities of DMS II make it possible to implement many new existing applications in an online environment with little or no user programming. The manual is intended for system analysts and programmers responsible for installing and using the system. The purpose of the manual is to provide sufficient information to enable the user to understand the functions of the system, the programs constituting the system, and the effort required for successful installation. Manual, 224 pages /////5734-XC4

SH20-1460

-1460 <u>APL SHARED VARIABLES (APLSV)</u> <u>USER'S GUIDE (PRPO WE1191)</u> <u>PROG. NO. 5799-AJF</u> This publication describes the APL Shared Variable system (APLSV), an interactive programming system that executes statements and commands written in the APL language. (APL Shared Variables is available as Programming RPQ WEI191). This publication also describes the TSIC auxiliary processor which allows an APL user to perform input and output opera-tions to disks, magnetic tapes, line printers, and other de-vices. The information in this publication is intended to supplement APL Language (Programming RPQ's WE1191 and MF2608) GC26-3847, which is required for full understanding of the use and facilities of APLSV. This publication is intended for all APLSV users. Manual, 60 pages Manual, 60 pages

SH20-1461

APL SHARED VARIABLES (APLSV) PROGRAMMING RPQ WE1191 OPERATIONS GUIDE - PROGRAM NUMBER 5799-AJF This manual contains the information necessary to install, operate and maintain APLSV and TSIO. TSIO is an IBM supplied auxiliary processor which provides access to Operating System data sets from APLSV terminals. The use of

Operating System data sets from APLSV terminals. The use of TSIO is optional. The programming RPQ described in this manual and all licensed materials available for it, are provided by IBM on a special quotation basis only, under the terms of the License Agreement for IBM Program Products. Your local IBM branch office can advise you regarding the special quotation and ordering procedures. Manual, 198 pages /////5799-AJF

GH20-1502

-1502 Manua FASTER LANGUAGE FACILITY FOR THE CUSTOMER INFORMATION ///// CONTROL SYSTEM (CICS/VS) GENERAL INFORMATION MANUAL, PROG. PROD. 5740-XX1 & 5746-XX3 The FASTER Language Facility is a feature of CICS/DOS/VS and SH20-1552 CICS/OS/VS which makes it possible to run many FASTER JOB (Transaction Processing Descriptions (TPDs) under CICS/VS. DESC The feature consists of a set of language macros and The processing routines designed as a conversion aid for users OS/M of the five FASTER programs are present in the FASTER T Language Facility. Instrumentary of the faster of th

The FASTER Language Facility design utilizes CICS/VS facilities wherever possible (example: CICS/VS paging and terminal device independent routines), thus allowing the user to take advantage of CICS/VS functions. This manual is intended for persons interest in a general description of the FASTER Language Facility and its

capabilities. Manual, 20 pages /////5740-XX1, 5746-XX3

GH20-1514

-1514 <u>PASTER TO CICS/VS MIGRATION TECHNIQUES GUIDE</u> This publication is designed to assist current users of FASTER in converting to CICS/OS/VS or CICS/DOS/VS with or without use of the PASTER Language Facility feature of CICS/VS. It provides information for programmers, analysts, and others seeking conversion programming assistance. Manual, 44 pages SLSS - ORDER NO. SUBSCRIPTION ONLY

SH20-1539

-1539 <u>IMSMAP/VS</u> - <u>IUF 5796-PCY</u>, <u>DESCRIPTION/OPERATIONS</u> The Installed User Program IMSMAP/VS is a documentation aid which produces pictorial representations of data base structures. These maps, which are produced on a line printer, grahically represent the many characteristics of an IMS/VS data base. In addition to producing maps, IMSMAP/VS can print a detailed report describing the characteristics of each data base description (DBD). IMSMAP/VS is an extension of the currently available IUP, IMSMAP(VS) - IMSMAP/VS provides both support for IMS/VS data bases and additional features not available in the original IMSMAP IUP.

IMSMAP IUP.

Manual ////5796-PCY

SH20-1540 -1540 <u>BTS/VS - IUP 5796-PCZ, DESCRIPTION/OPERATIONS</u> BTS/VS is a terminal simulator which allows IMS/VS applica-tion programs to be tested without the use of teleprocessing hardware or the IMS DC feature. Extensive de-bugging facilities enable the BTS/VS user to test batch applications, as well as those intended to run in a teleprocessing environment. BTS/VS provides information about each transaction and message as it progresses through the IMS/VS system. The BTS IUP (5796-PED) is a prerequisite for the use of BTS/VS. The 3270 Formatting Feature, offered as a feature of BTS, extends 3270 simulation capability to both BTS and to BTS/VS.

SH20

Manual /////5796-PCZ

SH20-1541

TEST INS/VS UTILITIES - IUP 5796-PDA, DESCRIPTION/OPERATIONS This publication describes the INS/VS support product for the Test IMS Utilities. The prerequisite for the use of this product is the Test IMS Utilities (Program Number 5796-PBE) and the associated Program Description/Operations

This product is the fest frogram Description/Operations Manual (SH20-1307). The Test IMS Utilities include programs to create a test data base, compare an old and a new version of the same data base, list one or more records from a data base, create a unloaded version of the data base, and create a restructures An integral part of the operation of the utilities is the segment description module, which contains a physical description of each field in every segment of a data base. This publication describes the operation and use of the utilities and generation, format, and use of the segment description module. In addition, installation guidelines are provided, including test cases for all the utilities. Appendices provide descriptions of the segment format facility, SDM block format, contents of TIMS.SAMPLE, unloaded data base record formats, control card formats and system flow, and instructions for the installation and use of the IMS/VS support product. Manual, 26 pages Manual, 26 pages

SH20-1542

-1542 <u>DOSMAP - DL/I DATA BASE MAPPING PROGRAMS 5796-PCW,</u> <u>DESCRIPTION/OPERATIONS</u> The DOSMPA-DL/I data base mapping programs are DBDMAP and PSBMAP. DBDMAP builds and prints maps of DL/I data bases and descriptive reports of each data base. PSEMAP builds and prints maps of DL/I data bases associated with program specification blocks. This manual describes the programs, their installation into the user's system, requires JCL, map formats, and includes examples of each program and the error messages. messages. Manual /////5796-PCW

JOB CONTROL LANGUAGE EDITOR - IUP 5796-PDC, DESCRIPTION/OPERATIONS DESCRIPTION OPERATIONS The job Control Language Editor IUP brings to the user of OS/MFT/MVT/VS1/VS2 an easily used batch text editing capability for Job Control Language changes. This manual describes the programs involved with instruction for their installation and use. Manual, 24 pages /////5796-PDC

SH20-1558

-1558 DOS DEDUMP UTILITY PROGRAM FOR VANDL/I AND DL/I - PROG. NO. 5796-AFY DESCRIPTION/OPERATIONS This Program Description/Operations Manual provides the user with sufficient information to understand, install and successfully use the program. Reductions in the amount of personnel time required to test applications can provide significant benefits to data pro-cessing installations. The DEDUMD will be reduced for the personal benefits to data pro-The DBDUMP utility reduces test time requirements by providing the facility to examine, alter, and modify data base records and segments used in both testing and production. Manual, 18 pages /////5796-AFY

SH20-1564

-1564 <u>3525 GENERAL PURPOSE UTILITIES - IUP 5796-AGE, DESCRIPTION/ OPERATIONS</u> The 3525 General Purpose Utilities IUP takes advantage of the capabilities of the IBM 3525 card punch, which when equipped with special features, can read and/or print as well as punch 80-column cards in a single pass. The major functions include interpret, print any data on any card, ledger update, reproduce, gangpunch and resequence. Most industries may have applications which can utilize this IUP. This Program Description/Operations Manual provides the

This Program Description/Operations Manual provides the user with sufficient information to understand, install and successfully use the program. Manual

/////5796-AGE

AUDIT SOURCE CODE COMPARE OS/VS - IUP 5796-PDH, DESCRIPTION/ OPERATIONS

AUGLI SOURCE CODE COMPARE US/VS - 10P 5/96-PDH, DESCRIPTION/ OPERATIONS Audit - Source Code Compare for S/370 OS/VS is an IUP which analyzes the differences between two versions of a program's source code. The variations detected by this audit/control tool are highlighted on a message listing which, in turn, becomes a vehicle the user can use to verify that only authorized changes are made to an installation's sensitive programs. The Audit-Source Code Compare program has been used by the IBM Corporation Information Systems Department audit-control groups as a tool to assure that only authorized changes are made to the installation's programs. This program may be executed under any S/370 VS1 or VS2 sys-tem. Minimum system configuration is a S/370 M135, 64K partition, card reader, printer and 3330. This Program Description/Operations Manual provides the user with sufficient information to understand, install and Manual

Manual

/////5796-PDH

SH20-1572

DISPLAY MANAGEMENT SYSTEM II DOS/VS (DMS II) OPERATIONS GUIDE, PROG. NO. 5736-XC4 This manual contains information to enable the user to Management System II for execution under control of IBM's Customer Information Control System (CICS) DOS/VS. Information is included for system maintenance and terminal operation. All offline and online messages are described. The intended audience is the programming and operations staff. Manual, 103 pages /////5736-XC4

SH 20-1573

-1573 <u>DISPLAY MANAGEMENT SYSTEM II -- DOS/VS (DMS II)</u> <u>PROGRAM REFERENCE MANUAL, PROG. PROD. 5736-XC4</u> DMS II DOS/VS is a set of programs to simplify the implementation of online operations using the 3270 information Display System. Application specification is simplified by means of DMS II forms. Preprogrammed facilities are provided to perform paging and panel selection, file operations and message routing. This manual is intended primarily for panel designers and programmers setting up applications under DMS II. It contains a general description of DMS II functions and features, followed by reference material describing system use. Manual, 258 pages /////5736-XC4

GH20-1574

-1574 DOS/VS REMOTE JOB ENTRY WORKSTATION PROGRAM (PROGRAMMING RPO WF0358) GENERAL INFORMATION MANUAL PROG. NO. 5799-WHX This publication, a general description of the DOS/VS Remote Job Entry Workstation Program, is intended primarily as an aid in evaluating the program and may also serve as a guide in planning the implementation of a DOS/VS workstation. After listing the program's advantages, the manual pre-sents an overview of the program, then discusses its struc-ture and functions, the operation of the workstation, and finally the generation and installation of the program. Manual, 26 pages /////5799-WHX

SH20-1589

DOS/VS REMOTE JOB ENTRY WORKSTATION PROGRAM - PROGRA RPO WF0358 OPERATION & INSTALLATION GUIDE, PROG. NO. 5799-WHX PROGRAMMING

5799-WHX This publication describes the operation and installation of the DOS/VS Remote Job Entry Workstation Program. It is intended for use by the system programmer responsible for installing and maintaining the system and by the operator at the workstation computer. The manual explains the use of commands to control pro-cessing and lists the messages produced by the program. It also defines the generation parameters and describes how to install and generate the program. Manual, 96 pages /////5799-WHX

-1590 DOS/VS REMOTE JOB ENTRY WORKSTATION PROGRAM (PROGRAMMING <u>RPOWF0358</u>) <u>REFERENCE - PROG. NO. 5799-WHX</u> This publication defines and describes the facilities provided by the DOS/VS Remote Job Entry Workstation Program and contains the information necessary to plan for utilization and installation. It is intended for use by the system programmer responsible for installing and maintaining the system. Additional information on the operation and use of the DOS/VS Remote Job Entry Workstation Program is directed to computer data center personnel responsible for operation planning.

operation planning. The manual describes the program, explains the internal structure in terms of functions provided, and discusses the operating procedures. It also describes the device support, storage and programming system requirements, and performance considerations.

Manual, 76 pages /////5799-WHX

GH20

DS/VS REMOTE JOB ENTRY WORKSTATION PROGRAM, LOGIC, PROGRAMMING RPQ WP0358, PROG. NO. 5799-WHX This publication describes the functions of the DOS/VS Remote Job Entry Workstation Program and its relationship to DOS/VS and to the operating system used at the central computer. It is intended primarily for use in maintaining the program computer. It is intended primating for all the program. The manual contains diagrams and supplementary text describing the functional organization of the program, and outlines the key functions of each program module. It also provides a directory to the program code, defines the format of control bytes, and contains information for diagnostic purposes. Manual, 244 pages /////5799-WHX

GH20-1597

SH20-1592

-1597 EXTENDED TELECOMMUNICATIONS MODULES FOR CICS/DOS/VS: <u>GENERAL INFORMATION MANUAL, PROG. PROD.</u> 5746-XXB This manual provides information on the Entry Telecommuni-cations Access Method, which provides linkage between CICS/ DOS/VS 1.0.1 and a telecommunications network for DOS Re-lease 30. The basic function is to establish and support a data flow between a CICS/DOS/VS application and a corresponding user application for the IEM 3600 Finance Communication System (excluding 3614). Manual /////5746-XXB

SH20-1606

-1606 <u>VM/370 SYSTEM FOR ONLINE TAPE AND DISK LIBRARIES - IUP</u> <u>5796-AGN, DESCRIPTION/OPERATIONS</u> The VM/370 System for Tape and Disk Libraries is an IUP for the control of user tape and disk libraries. It works online under CMS with commands to control the assignment and accounting for user volumes. The system operator can add, delete, and modify a record associated with a particular mountable volume. It can make a large pool of tapes and disks accessible to a large number of time sharing users by providing the storage location and accounting information available online. The benefits are improved data security, quicker location of volumes, quicker response to mount. This Program Description/Operations Manual provides the user with sufficient information to understand, install and successfully use the program. successfully use the program. Manual /////5796-AGN

SH20-1618

-1618 <u>PEOPLES GAS LIGHT AND COKE COMPANY SMF GRAPHICAL ANALYSIS</u> <u>IUP 5796-AFP, DESCRIPTION/OPERATIONS</u> This manual describes the function, capabilities and system requirements of the SMF Graphical Analysis Program. Its purpose is to provide sufficient information to enable the reader to determine the applicability and value of the program for his use. Manual, 28 pages /////5796-AFP

GH20-1628

-1628 <u>A GUIDE TO TESTING IN A COMPLEX SYSTEM ENVIRONMENT</u> This document describes the methods, techniques and programs necessary to test in a complex environment. It also gives a description of the various testing environments and of the testing methods to be used in each environment. It is intended both as an introduction to testing for executives and managers, and as an in-depth treatise for those responsible for setting up and executing the tests. Manual, 90 pages SLSS - ORDER NO. SUBSCRIPTION ONLY

GH20-1638

This manual provides an overview and functional description

of SPF. Manual, 24 pages /////5740-XT2

GH20-1639

-1639 DB/DC DRIVER SYSTEM: GENERAL INFORMATION MANUAL, PROG. <u>PROD. 5740-XXA</u> This manual is intended primarily to define the scope of applicability of the DB/DC Driver System for customer executives, system analysts, and programmers. It descril the facilities of the DB/DC Driver System and includes a general discussion of the DB/DC Driver System system It describes

SH20-1590

GH20

configuration, terminal processing, system structure and control, and system support and maintenance facilities, as provided within the DB/DC Driver System Program Product. The DB/DC Driver System provides tools for testing and driving data base/data communications application programs. It is terminal oriented, thereby permitting the online development of test cases. A special language is provided to aid in the creation of test cases; a terminal command language is provided to permit modification of test cases as well as library management operations. In addition, offline utilities can be used to build the DB/DC Driver System, initialize it, and manipulate the driver system data base. Manual, 30 pages /////5740-XXA

GH20-4046

<u>APL/360 DOS: SPECIFICATIONS, PROG. NO. 5736-XM6</u> The Program Product Specifications (PPS) describe the warranted specifications of the subject Program Product. Specification sheet, 2 pages 360,370//22/DOS//

GH20-4047

APL/360 OS SPECIFICATIONS - PROGRAM PRODUCT 5734-XM6 The Program Product Specifications (PPS) describe the warranted specifications of the subject Program Product. Specification sheet, 1 page 360,370//22/OS,OTSO,OASP,CALL//

GH20-4106

"INFORMATION MANAGEMENT SYSTEM/360 (IMS/360) VERSION 2 SPECIFICATIONS - PROGRAM PRODUCT 5734-XX6 The Program Product Specifications (PPS) describe the warranted specifications of the subject Program Product. Specification sheet, 6 pages ////5734-XX6

GH20-4124

4124 <u>GENERALIZED INFORMATION SYSTEM, VERSION 2 (GIS/2)</u> <u>SPECIFICATIONS SHEET PROGRAM NUMBER 5734-XX1</u> The Program Product Specifications (PPS) describe the warranted specifications of the subject Program Product. Specifications Sheet, 4 pages /////5734-XX1

GH20-4131

CICS/DOS ENTRY, PROG. PROD. 5736-XX6 SPECIFICATIONS The Program Product Specifications (PPS) describe the warranted specifications of the subject Program Product. Specification sheets, 4 pages /////5736-XX6

GH20-4134

CICS/DOS STANDARD, PROG. PROD. 5736-XX7 SPECIFICATIONS The Program Product Specifications (PPS) describe the warranted specifications of the subject Program Product. Specification Sheet, 4 pages /////5736-XX7

GH20-4139

*133 'BASIC, PROG. PROD. 5734-XA3 SPECIFICATIONS The Program Product Specifications (PPS) describe the warranted specifications of the subject Program Product. Specification Sheet, 2 pages ////5734-XA3

GH20-4140 -4140 <u>CUSTOMER INFORMATION CONTROL SYSTEM/OS - STANDARD V2</u> <u>(CICS/OS - STANDARD V2) SPECIFICATIONS - PROGRAM PRODUCT</u> <u>5734-XX7</u> The Program Product Specifications (PPS) describe the warranted specifications of the subject Program Product. Specification sheet, 6 pages /////5734-XX7

GH20-4170

-4170 <u>GENERALIZED INFORMATION SYSTEM, VERSION 2 (GIS/2)</u> <u>DESIGN OBJECTIVES - PROGRAM NUMBER 5734-XX1</u> The Program Product Design Objectives (PPDO) describe the design objectives and provide the estimated availability date of the subject Program Product. Design Objectives Sheet, 4 pages /////5734-XX1

GH20-4256

-4256 FASTER LANGUAGE FACILITY FOR CICS/DOS/VS 5746-XX3) AND FOI CICS/OS/VS (5740-XX1): PROG. PROD. DESIGN OBJECTIVES The Program Product Design Objectives (PPDO) describe the design objectives and provide the estimated availability date of the subject Program Product. Program Product Design Objective Sheet, 2 pages /////5740-XX1,5746-XX3 AND FOR

GH20

-4267 <u>INFORMATION MANAGEMENT SYSTEM/VIRTUAL STORAGE (IMS/VS</u> <u>VERSION 1 MODIFICATION LEVEL 1 DESIGN OBJECTIVES</u> <u>PROG. NO. 5740-XX2</u> The Frogram Product Design Objectives (PPDO) describe the design objectives and provide the estimated availability date of the subject Program Product. Program Product Design Objective Sheet, 8 pages /////5740-XX2

GH20-4270

GH20-4267

IBM SYSTEM/370 DATA LANGUAGE/I ENTRY DOS/VS (DL/I ENTRY DOS/VS), PROG. PROD. 5746-XX7 DESIGN OBJECTIVES This Program Product Design Objectives (PPDO) describes the design objectives and provides the estimated availability dat of the subject Program Product. Program Product Design Objective Sheet, 2 pages /////5746-XX7

GH20-4279

-4279 <u>TSO-3270 STRUCTURED PROGRAMMING FACILITY - PROG. NO.</u> <u>5740-XT2, DESIGN OBJECTIVES</u> This Program Product Design Objectives (PPDO) describes the design objectives and provides the estimated availability date of the subject Program Product. FLYER, 4 pages /////5740-XT2

GH20-4281

-4281 <u>THE DATA BASE/DATA COMMUNICATION DRIVER SYSTEM PROG. PROD.</u> <u>5740-XXA, DESIGN OBJECTIVES</u> This Program Product Design Objectives (PPDO) describes the design objectives and provides the estimated availability date of the subject Program Product. Flyer, 4 pages /////5740-XXA

-4283 <u>DATA BASE DESIGN AID (DBDA)</u> <u>DESIGN OBJECTIVES - PROG. NO.</u> <u>5748-XX4</u> This Program Product Design Objectives (PPDO) describes the design objectives and provides the estimated availability date of the subject Program Product. Flyer, 6 pages /////5748-XX4 GH20-4283

GH20-4285

EXTENDED TELECOMMUNICATION MODULES FEATURES OF CICS/DOS/VS -PROG. NO. 5746-XXB, DESIGN OBJECTIVES This Program Product Design Objectives (PPDO) describes the design objectives and provides the estimated availability date of the subject Program Product. Flyer, 4 pages

GH20-4308

MATH/BASIC FOR SYSTEM/3 MODEL 6, ITF (OS, DOS, TSO), AND VM/370-CMS: SPECIFICATIONS, PROG. NOS. 5703-XM2 AND 5734-XM8 The Program Product Specifications (PPS) describe the warranted specifications of the subject Program Product. Specification sheet, 2 pages /////5703-XM2,5734-XM8

GH20-4316

INTERACTIVE QUERY FACILITY (IQF) FOR IMS (5734-XX6) AND IMS/VS (5740-XX2): PROG. PROD. SPECIFICATIONS The Program Product Specifications (PFS) describe the warranted specifications of the subject Program Product. 16525 Specification Sheet, 2 pages /////5734-XX6,5740-XX2

GH20-4320

4320 VANCOUVER DATA LANGUAGE-ONE (VANDL-1) SPECIFICATIONS -PROGRAM NO. 5799-AEY This specification sheet describes the warranted specifications of the PRPQ. PRPQ Specification Sheet, 4 pages /////5799-AEY

GH20-4324

4324 IBM TELECOMMUNICATIONS CONTROL SYSTEM (TCS) SPECIFICATIONS PROGRAM PRODUCT 5734-F31 The Program Product Specifications (PPS) describe the warranted specifications of the subject Program Product. Flyer, 4 pages 360,370/TP/30/OS,OTSO,OASP,CALL//

GH20-4326

BUSINESS ANALYSIS/BASIC FOR SYSTEM/3 MODEL 6, ITF (OS, DOS, TSOJ, AND WW/370-CMS: SPECIFICATIONS, PROG. NOS. 5703-XM3 AND 5734-XMB The Program Product Specifications (PPS) describe the warranted specifications of the subject Program Product. Specification sheet, 2 pages /////5703-XM3,5734-XMB

GH20-4344 JISPLAY MANAGEMENT SYSTEM II (DMS II OS/VS) SPECIFICATIONS <u>PROGRAM PRODUCT 5734-XC4</u>
 The Program Product Specifications (PPS) describe the warranted specifications of the subject Program Product. Specification Sheet, 2 pages ////5734-XC4

GH20-4347

-434/ APL SHARED VARIABLES (APLSV) - PROGRAM NO. 5799-AJF (PRCQ NUMBER WE1191) - <u>SPECIFICATIONS SHEET</u> The Program Product Specifications (PPS) describe the warranted specifications of the subject Program Product. Specification Sheet, 8 pages /////5799-AJF

GH20-4350

DL/I DOS/VS, PROG. PROD. 5746-XX1 SPECIFICATIONS, VERSION 1 MOD 1 The Program Product Specifications (PPS) describe the warranted specifications of the subject Program Product. Program Product Specifications Sheet, 2 pages /////5746-XX1

GH20-4354

CUSTOMER INFORMATION CONTROL SYSTEM OS/VS PROGRAM PRODUCT (5740-XX1) SPECIFICATIONS (VERSION 1, MODIFICATION LEVEL 0) The Program Product Specifications (PPS) describe the warranted specifications of the subject Program Product. Specification Sheet, 8 pages ////5740-XX1

GH20-4355

INFORMATION MANAGEMENT SYSTEM VIRTUAL STORAGE (IMS/V\$) SPECIFICATIONS VERSION 1 MODIFICATION LEVEL 0 PROS. NO. 5740-XX2 The Program Product Specifications (PPS) describe the warranted specifications of the subject Program Product. Program Product Specification Sheet, 8 pages /////5740-XX2

GH20-4359

4359 <u>CUSTOMER INFORMATION CONTROL SYSTEM/DOS/VS</u> <u>VERSION 1, MODIFICATION LEVEL 0, SPECIFICATIONS</u> <u>PROGRAM PRODUCT 5746-XX3</u> The Program Product Specifications (PPS) describe the warranted specifications of the subject Program Product. Specification sheet, 8 pages ////5746-XX3

GH20-4366

-4356 DISPLAY MANAGEMENT SYSTEM II (DMS II DOS/VS) <u>PROGRAM PRODUCT 5736-XC4 SPECIFICATIONS</u> The Program Product Specifications (PPS) describe the warranted specifications of the subject Program Product. Program Product Spedicication Sheet, 4 pages /////5736-XC4

GH20-4367

(GIS/VS) <u>PROG. PROD. 5740-XX7 SPECIFICATIONS</u> This Program Product Specifications (PPS) describes the warranted specifications of the subject Program Product. Program Product Specification Sheet, 4 pages ////5740-XX7

GH20-4370

APL/CMS SPECIFICATIONS - PROG. NO. 5799-ALK, PRPO MF2608 This Program Product Specifications (PPS) describes the warranted specifications of the subject Program Product. Flyer, 4 pages

GH20-4373

 743/3
 FASTER LANGUAGE FACILITY SPECIFICATIONS: FOR CICS/DOS/VS

 PROG. NO. 5746-xX3; FOR CICS/OS/VS PROG. NO. 5740-xX1

 This Program Product Specifications (PPS) describes the warranted specifications of the subject Program Product.

 Flyer, 2 pages ////5740-XX1, 5746-XX3

GH20-4374

--J.4 <u>DOS/VS REMOTE JOB ENTRY WORKSTATION PROGRAM (PROGRAMMING RPO</u> <u>WF03560) - PROGRAM NUMBER 5799-WHX, SPECIFICATIONS</u> This Program Product Specifications (PPS) describes the warranted specifications of the subject Program Product. Specification sheet, 4 pages /////5799-WHX

GH20-4376

3333/3330 <u>DISK STORAGE SERIES MODEL 11 SUPPORT FOR DOS/VS</u> <u>PROGRAM NUMBER 5799-WHZ PRPO EF4346</u> This Program Product Specifications (PPS) describes the warranted specifications of the subject Program Product.

Flyer, 1 page /////5799-WHZ

GH20-4380

TBM <u>SYSTEM/370</u> <u>DATA LANGUAGE/I</u> <u>ENTRY</u> <u>DOS/VS</u> (<u>DL/I-ENTRY</u> <u>DOS/VS</u>), <u>SPECIFICATIONS - PROG. PROD. 5746-XX7</u> This Program Product Specifications (PFS) describes the warranted specifications of the subject Program Product. Flyer, 2 pages

GH20-9001

-9001 <u>CICS/VS CONVERSION PLANNING GUIDE PROG. NOS. 5740-XX1,</u> <u>5746-XX3</u> This publication provides guidelines for current users of CICS who plan to convert to the two IBM Virtual Storage (V3) program products: CICS/OS/VS or CICS/DOS/VS. It also contains planning information for current CICS/VS Version 1, Modification Level 0 users and covers subsequent version and modification Level 0. Users and covers subsequent version and storage considerations. The reader of this publication is referred to the following IBM publications:

- DOS/VS Data Management Guide (GC33-5374) OS/VS Virtual Storage Access Method (VSAM) System Information (GC26-3835) OS/VS Virtual Storage Access Method (VSAM) Planning Guide (GC26-3799) ο 0
- Manual

/////5740-xx1,5746-xx3

SH20-9002

-9002 <u>CUSTOMER INFORMATION CONTROL SYSTEM (CICS/VS)</u> <u>SYSTEM/APPLICATION DESIGN GUIDE PROG. NO.</u> <u>CICS/OS/VS 5740-XX1, CICS/DOS/VS 5746-XX3</u> The IBM Customer Information Control System (CICS/VS) is a This publication provides guidelines for the system analyst and system administrator in the design fo online applications under control of CICS/DOS/VS or CICS/OS/VS. Directed mainly toward the inexperienced CICS/VS user, it presents tutorial information followed by specific design techniques and application examples relevant to the various CICS/VS facilities. The following design topics are covered: covered:

- Introduction to System Design Program Design Data Communication Design o ō
- ο
- ο
- ο
- o
- 0
- Data Communication Design Data Management design Data Base Design Advanced Features Performance Considerations Recovery Restart Testing and Integration Production Cutover and Follow-up Evaluation Application Design

 o Production Cutover and Follow-up Evaluation
 o Application Design
 base/data communication interface between a System/370
 operating system and user-written application programs.
 Applicable to most online systems, CICS/VS provides many of the facilities necessary for standard terminal applications:
 message switching, inquiry, data collection, order entry, and conversational data entry.
 CICS/VS is available in two systems one for DOS/VS users and one for OS/VS users. Because the CICS/DOS/VS system is compatible with the CICS/OS/VS system, it is possible to start with a small DOS/VS data base/data communication configuration and move up through DOS/VS into OS/VS.
 This manual is provided for persons who will design online applications to execute under control of CICS/VS.
 The process of online system design is presented in basically the same chronological sequence as would be experienced in real life. The various factors that should be considered at each step in the design process are Manual, 306 pages Manual, 306 pages
/////5740-XX1,5746-XX3

SH20-9003

215

-9003 <u>CUSTOMER INFORMATION CONTROL SYSTEM/VIRTUAL STORAGE</u> <u>ICICS/VS APPLICATION PROGRAMMER'S REFERENCE</u> <u>MANUAL</u> <u>PROG. NOS. 5740-XX1,5746-XX3</u> This publication contains the detailed information necessary for the design and preparation of application programs to execute under the CICS/DOS/VS and CICS/OS/VS program products. This manual presents both tutorial and reference material intended for use by application programmers, system programmers, system analysts, and system administrators. The format of the manual is designed to facilitate both the general and the detailed approach to application programming under CICS/VS. For further information concerning CICS/VS and related subjects discussed in this manual, the reader is referred to the publications listed in the Bibliography. data/base communication interface between a System/370 operating system and user-written application programs. data/base communication interface between a System/370
operating system and user-written application programs.
Applicable to most online systems, CICS/VS provides many of
the facilities necessary for standard terminal applications:
message switching, inquiry, data collection, order entry,
and conversational and batched data entry.
CICS/VS is available in two systems-one for DOS/VS users
and one for OS/VS users. Because the CICS/DS/VS system is
compatible with the CICS/OS/VS system, it is possible to

start with a small DOS/VS data base/data communication configuration and move up through DOS/VS into OS/VS. This manual provides information of interest to persons defining, designing and preparing application programs to execute under CICS/VS Technical Manual, 500 pages /////5740-XX1,5746-XX3

SH20-9004

CUSTOMER INFORMATION CONTROL SYSTEM/VIRTUAL STORAGE (CICS/VS) SYSTEM PROGRAMMER'S REFERENCE MANUAL _ PROGRAM NUMBERS 5740-XX1, 5746-XX3 This publication contains detailed information necessary to This publication contains detailed information necessary to implement both the CICS/DOS/VS and CICS/DS/VS program products. This manual presents tutorial and reference information designed for system programmers and system analysts who have the responsibility to define, prepare, and administer and maintain CICS/VS management and service programs, and system control and service tables. The publication should be used in conjunction with the appropriate CICS/VS and CICS/VS and CICS/DOS/VS) when generating CICS/VS and when preparing the system tables describing the environment CICS/VS is to support. anđ

application data base/data communication interface between a

application data base/data communication interface between a System/360 or System/370 operating system and user-written application programs. Applicable to most online systems, CICS provides many of the facilities necessary for standard terminal applications: message switching, inquiry, data collection, order entry, and conversational and batched data

collection, order entry, and conversational and batched data entry. CICS/VS is available in three systems - two for DOS users and one for OS users. Because the two CICS/DOS systems are compatible with each other and with the CICS/OS system, it is possible to start with a small data base/data communication configuration and move up through DOS into OS. This manual provides information essential for persons who have the responsibility to define, prepare, and Manual

Manual /////5740-XX1,5746-XX3

SH20-9005

CUSTONER INFORMATION CONTROL SYSTEM/VIRTUAL STORAGE (CIS/VS) TERMINAL OPERATOR'S GUIDE PROGRAM NUMBERS (5740-XX1) AND (5746-XX3) The IBM Customer Information Control System/Virtual Storage

The IBM Customer Information Control System/Virtual Storage (CICS/VS) is a virtual storage transaction-oriented multiapplication data base/data communication interface between a System/370 operating system and user-written application programs. Applicable to most online systems, CICS/VS provides many of the facilities necessary for standard terminal applications: message switching, inquiry, data collection, order entry, and conversational and batched data entry.

data collection, order entry, and conversational and patched data entry. CICS/VS is available in two systems-one for DOS/VS users and one for OS/VS users. Because the CICS/OS/VS system is compatible with the CICS/OS/VS system, it is possible to start with a small DOS/VS data base/data communication configuration and move up through DOS/VS into OS/VS. This manual describes the use of terminals with CICS/VS and is designed for single terminal operators, application programmers, system analysts, and system administrators. Manual

Manual ////5740-XX1,5746-XX3

SH20-9006

CUSTOMER INFORMATION CONTROL SYSTEM/VIRTUAL STORAGE (CICS/VS) SYSTEM ADMINISTRATOR'S GUIDE PROG. NO.'S 5740-XX1, 5746-XX3

The IBM Customer Information Control System/Virtual Storage (CICS/VS) is a virtual storage transaction-oriented multiapplication data base/data communication interface between a System/370 operating system and user-written application programs. Applicable to most online systems, CICS/VS provides many of the facilities necessary for standard terminal applications: message switching, inquiry, data collection, order entry, and conversational and batched data

collection, order entry, and conversational and batcheu uala entry. CICS/VS is available in two systems-one for DOS/VS users and one for OS/VS users. Because the CICS/DOS/VS system is compatible with the CICS/OS/VS system, it is possible to start with a small DOS/VS data base/data communication configuration and move up through DOS/VS into OS/VS. This manual describes system administration considerations for CICS/VS and is designed for system administrators, system analysts, and system programmers. Manual, 86 pages /////5740-XX1,5746-XX3

SH20-9008

CUSTOMER INFORMATION CONTROL SYSTEM/VIRTUAL STORAGE (CICS/VS) MESSAGES AND CODES MANUAL PROG. NOS. 5740-XX1, 5746-XX3 The IBM Customer Information Control System/Virtual Storage

The IBM Customer Information Control System/Virtual Storage (CICS/VS) is a virtual storage transaction-oriented multiapplication data base/data communication interface between a System/370 operating system and user-written application programs. Applicable to most online systems, CICS/VS provides many of the facilities necessary for standard terminal applications: message switching, inquiry, data collection, order entry, and conversational and batched data entry. data entry. CICS/VS is available in two systems-one for DOS/VS users

216

and one for OS/VS users. Because the CICS/DOS/VS system is compatible with the CICS/OS/VS system, it is possible to start with a small DOS/VS data base/data communication configuration and move up through DOS/VS into OS/VS. This manual contains messages unique to CICS/VS and is designed for terminal operators, system programmers, and application programmers. application programmers. Manual, 104 pages /////5740-xx1,5746-xx3

SH20-9011

-9011 <u>CUSTOMER INFORMATION CONTROL SYSTEM/VIRTUAL STORAGE</u> (OS) <u>CICS/VS</u>) <u>OPERATIONS GUIDE, PROG. NO. 5740-XX1</u> The IBM Customer Information Control System/Virtual Storage (CICS/VS) is a transaction-oriented multiapplication data base/data communication interface between a System/370 operating system and user-written application programs. Applicable to most online systems, CICS/VS provides many of the facilities necessary for standard terminal applications such as message switching, broadcasting, data collection, and order distribution. CICS/VS is available in two systems-one for DOS/VS.

CICS/VS is available in two systems-one for DOS/VS, users and one for OS/VS users. Because the CICS/DOS/VS system is compatible with the CICS/OS/VS system, it is possible to start with a small DOS/VS data base/data communication configuration and move up through DOS/VS into os/vs.

This manual provides information of interest to persons responsible for the definition, preparation, and execution of CICS/VS. The information necessary to generate and operate CICS/VS is included. Manual, 70 pages /////5740-XX1

SH20-9012

CUSTOMER INFORMATION CONTROL SYSTEM/VIRTUAL STORAGE (CICS/VS) OPERATIONS GUIDE (DOS) PROG. NO. CICS/DOS/VS 5746-XX3

5746-XX3 The IBM Customer Information Control System/Virtual Storage (CICS/VS) is a transaction oriented multiapplication data base/data communication interface between a System/370 operating system and user-written application programs. Applicable to most online systems, CICS/VS provides many of the facilities necessary for standard terminal applications such as message switching, broadcasting, data collection, and order distribution. CICS/VS is available in two systems - one for DOS/VS users and one for OS/VS users. Because the CICS/DOS/VS system is compatible with the CICS/OS/VS system, it is possible to start with a small DOS/VS data base/data communication configuration and move up through DOS/VS into OS/VS.

OS/VS.

OS/VS. This manual provides information of interest to persons responsible for the definition, preparation, and execution of CICS/VS. The information necessary to generate and operate CICS/DOS/VS is included. Manual, 58 pages /////5746-XX3

SH20-9025

-9025 INFORMATION MANAGEMENT SYSTEM/VIRTUAL STORAGE (IMS/VS) SYSTEM/APPLICATION DESIGN GUIDE, PROG. PROD. 5740-XX2 Provides information required by data base administrators, application planners, and systems programmers in designing Information Management System/Virtual Storage (IMS/VS) Data Base and Data Base/Data Communication Systems. Included are descriptions of data base and data communication concepts and the facilities available in designing IMS/VS storage requirements and the access methods used by IMS/VS. Prerequisite Publication: Information Manual GH20-1260 Manual Manual

/////5740-XX2

SH20-9026

-9026 <u>INFORMATION MANAGEMENT SYSTEM/VIRTUAL STORAGE (IMS/VS)</u> <u>APPLICATION PROGRAMMING REFERENCE MANUAL PROG. NO. 5740-XX2</u> Information Management System/Virtual Storage (IMS/VS) is a processing program (control system) designed to facilitate the implementation of medium to large common data bases in a multiapplication environment. This environment is created to accommodate both online message processing and conventional batch processing, either separately or concurrently. The system permits the evolutionary expansion of data processing applications from a batch-only to a teleprocessing environment. This manual is a guide for the application analyst or system analyst. Its contents will assist him in the design of an IMS/VS system as well as in the design of the application systems which will run under IMS/VS. Manual, 218 pages /////5740-XX2

SH20-9027

-9027 INFORMATION MANAGEMENT SYSTEM/VIRTUAL STORAGE (IMS/VS) SYSTEM PROGRAMMING REFERENCE - PROG, NO. 5740-XX2 This publication provides system programmers with installation considerations and details for generation (definition) of an IMS/VS system to be run under either OS/VS1 or OS/VS2. It describes data base and data communications functions, System/3 and System/7 support security maintenance and IMS/VS service programs.

The 1.0.1 enhancement adds 2260/2265 support and the IMS Trap Code Monitor and its associated print program. Manual /////5740-XX2

SH20-9028

-9028 <u>INFORMATION MANAGEMENT SYSTEM/VIRTUAL STORAGE (IMS/VS)</u> <u>OPERATOR'S REFERENCE - PROG. NO. 5740-XX2</u> Provides the information required to control the online execution of IMS/VS and to establish procedures for the operator of the IMS/VS master terminal and operators of remote terminals attached to IMS/VS. The intended audience is IMS/VS machine operations and systems operation personnel responsible for an IMS/VS installation's operating procedures.

procedures. This publication provides: an overview of the relationship between IMS/VS and OS/VS; a general description of IMS/VS system and terminal functions and how they are used; a description of each terminal supported by IMS/VS; a description of the function and use of each IMS/VS terminal command, including examples; suggested procedures for the online execution of IMS/VS. Manual /////5740-XX2

SH20-9029

-9029 INFORMATION MANAGEMENT SYSTEM/VIRTUAL STORAGE (IMS/VS) UTILITIES REFERENCE MANUAL - PROG. NO. 5740-XX2 This publication is designed for programmers, system analysts and computer operators and describes how to execute the Information Management System/Virtual Storage (IMS/VS) utility programs under the operating system. Individual Chapters provide information on (1) Data Base Description Generation and the control statements used as input to DBDGEN: (2) Program Specification Block Generation and the control statements used as input to BSBGEN; (3) Application Control Block Maintenance Utility in creating and maintaining a consolidated library of data base and program descriptions used by the DB/DC System; (4) Data Base Recovery System utilities in reconstructing a data base; (5) Data Base Reorganization/Load Processing utilities in reorganizing a data base; (6) Message/Format Language Utility execution and how this utility produces the message and device formats required by the IMS/VS Message Format Service (MFS); (7) Message/Format Service utility execution and how this utility is used to introduce additional control of the MFS format control blocks and the manner in which the blocks are accessed by IMS/VS; (8) Statistics and Accounting with respect to system log analysis and how different reports can be produced from the IMS/VS system log through use of the Log Transaction Analysis, Statistical Analysis, and Program Isolation Trace Report utilities; (9) Service utilities which explains use of the Spool SYSOUT Print System Log Recovery, and System Log Terminator utilities; (10) Monitor Report Print utility with respect to how this batch program uses data collected by the IMS/VS Trapcode module and prints summary/distribution reports of the data, and (11) Interactive Query Facility (10F) for spontaneous online query and for retrieval and display of data contained in IMS/VS data bases, and how the IQF utility is used in creating data bases and in generating separate PSBS for IQF.

PSBs for IQF. Appendix A contains output messages and statistics provided by the HISAM Reorganization Unload/Reload utilities and the HD Reorganization Unload/Reload utilities (described in Chapter 5). Appendix B contains sample procedures, including JCL, of commonly used data base operations that can be performed by the utilities described in Chapter 5. The reader should be familiar with the concepts and terminology described in IMS/VS General Information (GH20-1260), System/Application Design Guide (SH30-9025), and Application Programming Reference Manual (SH20-9026). Manual, 370 pages /////5740-XX2

SH20-9030

-9030 <u>INFORMATION MANAGEMENT SYSTEM (IMS/VS) MESSAGES AND CODES</u> <u>REFERENCE MANUAL - PROG. NO. 5740-XX2</u> This publication lists completion codes, status codes, and messages produced by the IBM supplied components of the IMS/VS system. In addition to the explanation that accompanies each code and message, the action (if any) required of the user is provided unless this inforamtion is implicit in the explanation. The publication is thus designed to advise programmers and system analysts of the status of their programs and to alert them of the action required to correct a problem. Manual Manual /////5740-XX2

GH20-9033

-9033 <u>GENERALIZED INFORMATION SYSTEM, VERSION 2 (GIS/2) EXECUTIVE</u> <u>QUERY REFERENCE (BASIC INTRODUCTION), PRG. NO. 5734-XX1</u> This manual is designed to give a sampling of GIS/2 capabilities and to provide a reference for non-data processing users of GIS/2. It is a basic introduction to SIS/2 which may be examined by those who are interested in a system designed to make information readily available to decision makers. decision makers. Manual /////5734-XX1

INFORMATION MANAGEMENT SYSTEM/VIRTUAL STORAGE (IMS/VS) CONVERSION PLANNING GUIDE - PROGRAM NUMBER 5740-XX2 The Information Management System/Virtual Storage (IMS/VS) The Information Management System/Virtual storage (INS/VS) Conversion Planning Guide is intended for current Information Management System/370 (IMS/360) users that are considering conversion to IMS/VS. The planning guide describes the new features available with IMS/VS, and provides information to aid current IMS/360 users in converting to IMS/VS. Manual /////5740-XX2

SH20

GH20-9035

GH20-9034

-9035 <u>GENERALIZED INFORMATION SYSTEM VIRTUAL STORAGE (GIS/VS)</u> <u>GENERAL INFORMATION MANUAL - PROGRAM NUMBER 5740-XX7</u> This manual surveys the operational concepts and system capabilities of the generalized Information system/Virtual Storage. The manual introduces the language of GIS/VS and describes the file organization and processing actions supported by GIS/VS. The Generalized Information System operates on System/370 Virtual Storage Systems and supports a wide variety of applications by providing information handling capabilities against many typical data base organizations. GIS/VS provides facilities for defining, maintaining, and retrieving data from user files under direction of the using installation and its personnel. Manual, 76 pages Manual, 76 pages /////5740-XX7

SH20-9036

-9036 <u>GENERALIZED INFORMATION SYSTEM/VIRTUAL STORAGE (GIS/VS)</u> <u>USER'S GUIDE, PROG. PROD. 5740-XX7</u> The User's Guide contains information to introduce the program to both the technically oriented user and the nontechnical end user and includes instructions for the guidance of both in the use of the Program Product GIS/VS. Manual, 84 pages /////5740-XX7

SH20-9037

-9037 <u>GENERALIZED INFORMATION SYSTEM/VIRTUAL STORAGE (GIS/VS)</u> <u>SYSTEM PROGRAMMER'S REFERENCE MANUAL 5740-XX7</u> Designed for system programmers and data base administrators with responsibility for system and data base planning, design, installation, and details of system operation. Security is discussed in detail, data description for all file types is included, as well as recovery and reorganization techniques, SAM/ISAM to VSAM conversion, and diagnostic aids and techniques to assist in quick diagnosis of problem situations. Manual Manual ////5740-XX7

SH20-9038

-9038 <u>GENERALIZED INFORMATION SYSTEM/VIRTUAL STORAGE (GIS/VS)</u> <u>LANGUAGE REFERENCE MANUAL - 5740-XX7</u> The LRM is a reference manual for users. Procedural language utilities, task input parameters, and terminal command language are described. Language syntax and conventions are detailed, and examples are included to illustrate the proper use of the various language functions. Major functions, such as QUERY, UPDATE/CREATE, MODIFY, DL/I, and IMS/VS terminal entry are discussed. Manual Manual /////5740-XX7

SH20-9039

-9039 <u>GENERALIZED INFORMATION SYSTEM/VIRTUAL STORACE (GIS/VS)</u> <u>MESSAGES AND CODES, PROC. PROD. 5740-XX7</u> This publication lists completion codes, status codes, and messages produced by the IBM supplied components of the GIS/VS system. In addition to the explanation that accompanies each code and message, the action (if any) required of the user is provided unless this information is implicit in the explanation. The publication is thus designed to advise programmers and system analysts of the status of their programs and to alert them of the action required to correct a problem. The information in this manual corresponds to parts of the GIS/2 Operations Manual. Manual, 130 pages /////5740-XX7

SH20-9040

SUGU GENERALIZED INFORMATION SYSTEM/VIRTUAL STORAGE (GIS/VS) PLANNING AND OPERATION GUIDE FOR THE ADVANCED QUERY FEATURE PROS. PROL. 5740-XX7 This document describes the characteristics of the Advanced This document describes the characteristics of the Advanced Query Feature of GIS/VS. This feature provides the means by which a person can employ GIS/VS in conjunction with Information Management System/Virtual Storage (ISM/VS). The user of this feature must have installed either the Data Base System of IMS or the combined Data Base/Data Communication System of IMS. The discussion is at a level sufficient for planning the installation of the feature. The two major sections deal with the AQF Data Base Support and the AQF Terminal Support. The terminal interface is discussed in detail while the command language is only briefly described.

SH20

Manual, 80 pages
/////5740-XX7

GH20-9043

-9043 <u>SENERALIZED INFORMATION SYSTEM/VIRTUAL STORAGE (GIS/VS)</u> <u>EXECUTIVE QUERY REFERENCE MANUAL, PROG. NO. 5740-XX7</u> This manual is designed to give a sampling of GIS/VS cap-abilities and to provide a reference for non-data processing users of GIS/VS. It is a basic introduction to GIS/VS which may be examined by those who are interested in a system designed to make information readily available to decision makers makers. Manual, 96 pages /////5740-XX7

SH 20-9046

-9046 <u>IBM SYSTEM/370 LOW-LEVEL CODE/CONTINUITY CHECK IN DATA</u> <u>LANGUAGE/I DOS/VS PROGRAM REFERENCE AND OPERATIONS MANUAL</u> <u>PROGRAM NUMBER 5746-XX1</u> This manual is intended for application programmers who want to use the services of Low-Level Code/Continuity Check in Data Language/I DOS/VS (LLC/CC in DL/I DOS/VS). It describes the functions and the operation of the system, and contains all the information required to generate and execute LLC/CC in DL/I DOS/VS. Low-Level codes are used primarily in the manufacturing

 contains art the information required to generate and based of the service of the system
 infinite the system
 infinite the system

 Low-Level codes are used primarily in the manufacturing industry to indicate the lowest level at which at particular industry to indicate the lowest level at which at particular industry to indicate the lowest level at which at particular industry to indicate the lowest level at which at particular industry to indicate the lowest level at which at particular industry to indicate the lowest level at which at particular industry to indicate the lowest level at which at particular industry to indicate the lowest level at which at particular industry to indicate the lowest level at which at particular industry to indicate the lowest level at which at particular industry to indicate the lowest level at which at particular industry to indicate the lowest level at which at particular industry to indicate the lowest level at which at particular industry to indicate the lowest level at which at particular industry to indicate the lowest level at which at particular isonal system/virtual storage (DL/I DOS/VS). He should be familiar with the contents of the following publications: 0 DL/I DOS/VS Operator's Reference Manual and Messages and Codes SH12-5414 0 DL/I DOS/VS Utilities and Guide for the System (DSP) Programmers, SH12-5412 knowl
 Manual, 52 Manual, 53 Manual, 54 Manual, 54

Manual, 52 pages /////5746-XX1

SH20-9049

CUSTOMER INFORMATION CONTROL SYSTEM/VIRTUAL STORAGE (CICS/VS) ADVANCED COMMUNICATION GUIDE, PROG. PRODS. 5740-XX1, 5746-XX3 This manual provides essential information for persons who have the responsibility to define, prepare, and administer CICS/VS in support of the IBM Finance 3600 Communication Sugtem System. CICS/VS is a transaction-oriented, multiapplication data

CICS/VS is a transaction-oriented, multiapplication data base/data communication interface between a System/370 oper-ating system and user-written application programs. Applicable to most online systems, CICS/VS provides many of the facilities necessary for standard terminal applications: message switching, inquiry, data collection, order entry, and conversational and batched data entry. CICS/VS is available in two systems, one for DOS/VS users and one for OS/VS users. Because the CICS/DOS/VS system is compatible with the CICS/OS/VS system, it is possible to start with a small data base/data communication configuration and move up through DOS/VS into OS/VS. Information concerning CICS/OS/VS is for planning purposes only. only.

Manual, 225 pages /////5740-XX1,5746-XX3

SH20-9050

-9050 INFORMATION MANAGEMENT SYSTEM/VIRTUAL STORAGE (IMS/VS) PLANNING FOR THE IEM 3600 FINANCIAL COMMUNICATION SYSTEM _ <u>PROS. 5740-XX2</u> This publication provides planning information needed for design, implementation, and operation of a 3600 system that will use IMS/VS. The intended audience is the systems analyst and applications analyst who are responsible for the IMS/VS 3600 installation. Using the facilities of VTAM and the NCP, IMS/VS sup-ports the following 3600 terminals: 3604 Keyboard Display, 3614 Consumer Printer, 3612 Passbook and Document Printer,

3614 Consumer Transaction Facility, and 3618 Administrative

3610 Document Printer, 3612 Passbook and Document Frinter, 3614 Consumer Transaction Facility, and 3618 Administrative Line Printer. The first chapter describes the elements present in an IMS/VS 3600 system and the IMS/VS facilities that have been designed or extended to support a 3600 system. Chapter 2 describes the procedures necessary for the 3601 application program to communication with IMS/VS. Included are discussions of session initiation, normal message flow, error handling, session termination, and restart. Chapter 3 describes IMS/VS support for the 3614. IMS/VS supports the 3614 through either a direct attachment to the 3704/3705 Communication Controller. The fourth chapter describes the IMS/VS system definition macros and Message Format Service control statements required for an IMS/VS 3600 system. A Glossary is included. Prerequisite publications are: Information Management System/Virtual Storage (IMS/VS) General Information Management Summary, GC27-0001; Programming Installation Guide for the

218

IBM 3600 Finance Communication System, GC27-0009; and VTAM Concepts and Planning, GC27-6998. Manual, 164 pages /////5740-XX2

SH20-9051

-9051 <u>CUSTOMER INFORMATION CONTROL SYSTEM/VIRTUAL STORAGE</u> <u>(CICS/VS) INSTALLATION GUIDE (DOS) - PROG. PROD. 5746-XX3</u> This manual is for new users of CICS/DOS/VS. It is intended to assist in the installation of initial CICS applications. The system described is a CICS subset and provides a framework for developing the installed, applications may be expanded to include more advanced functions. The user must have a S/370 operating under DOS/VS. The subset utilizes local or remote 3270 Information Display System, and ISAM data files. The CICS application programs in this manual are written in COBOL. Manual, 240 pages /////5746-XX3

GH20-9500 IBM SYSTEM/370 DISTRIBUTED SYSTEM PROGRAM REFERENCE MANUAL PROGRAM NUMBER 360A-TX-032 This publication describes the functions available in the IBM System/370 Distributed System Program (DSP). This book provides System/360, System/370 and System/7 application programmers with information that enable them to prepare for and install the DSP facilities that most effectively fulfill their application requirements. Manual, 206 pages 360,370/TP/36/OS,OTSO,OASP,CALL/5010/

-9501 <u>SYSTEM/370 DISTRBUTED SYSTEM PROGRAM OPERATIONS GUIDE,</u> <u>PROG. NO. 360A-TX-032</u> This publication describes how to install, operate, and maintain the IBM System/370 Distributed System Program (DSP). This book is intended for system programmers who are knowledgeable in concepts of generation, operation, and maintenance of OS/360 and familiar with the concepts of teleprocessing and the Distributed System Program. Guide 103 naces Guide, 103 pages 360, 370/TP/36/OS,OTSO,OASP,CALL/5010/

GJD1-0001

SYSTEM/370 MODELS 158/168 SYSGEN ICR OS RELEASE 21.6 PROGRAM NO. 3605-05-609 Contains Type I OS program listings as specified in the title. Microfiche SLSS - ORDER NO. SUBSCRIPTION ONLY

GJD1-1100

SYSTEM MODIFICATION PROGRAM LISTINGS, 360S-DN-611 Contains Type I OS program listings as specified in the title. Microfiche SLSS - ORDER NO. SUBSCRIPTION ONLY

GJD1-1480

-1480 <u>IBM OPERATING SYSTEM/360 DOS EMULATOR PROGRAM FOR</u> <u>SYSTEM/370 MODELS 145 AND 155 - PROGRAM NUMBER 360C-EU-738</u> Set of 65 fiche containing source code for 45 modules and 1 index. Modules are used in DOS emulator program for System/370 models 145 and 155. Microfiche SLSS - ORDER NO. SUBSCRIPTION ONLY

GJD1-1640

OP ERATING SYSTEM 370/165 OS-7094 INTEGRATED EMULATOR MICROFICHE LISTINGS - PROGRAM NUMBER 360C-EU-740 This document contains Type I OS program listings and DOS/OS PTF listings. Microfiche SLSS - ORDER NO. SUBSCRIPTION ONLY

GJD1-1641

DS/360/370 OS/360 M16X/7074 EMULATOR LISTINGS -PROG. NO. 360C-EU-739 This document contains Type I OS program listings and DOS/OS PTF listings. Microfiche SLSS - ORDER NO. SUBSCRIPTION ONLY

GJD1-1642 7080 EMULATOR FOR SYSTEM/370 MODEL 165 UNDER OPERATING SYSTEM/360 - MICROFICHE LISTING - PROGRAM NUMBER 360C-EU-737 No abstract available. Microfiche SLSS - ORDER NO. SUBSCRIPTION ONLY

GJD1-1643

MULATOR FOR 7074 ON S/370 MODEL 155 UNDER OS MICROFICHE - PROGRAM NUMBER 360C-EU-741 This document contains Type I OS program listings and DOS/OS

PTF listings. Microfiche SLSS - ORDER NO. SUBSCRIPTION ONLY GJD1-1795 -1795 <u>IBM DISTRIBUTED INTELLIGENCE SYSTEM (DIS) LISTINGS - PROG.</u> <u>PROD. 5744-BK1</u> Contains program listings for OS/VS1 and/or OS/VS2 as specified in the title. Microfiche SLSS - ORDER NO. SUBSCRIPTION ONLY GJD1-2063 DISK OPERATING SYTEM MODEL 155 EMULATOR MICROFICHE LISTINGS - PROGRAM NUMBER 360N-EU-490 These cards contain assembled program listings for the DOS/360 Model 155 Emulator. Microfiche SLSS - ORDER NO. SUBSCRIPTION ONLY GJD1-2100 EMULATOR FOR 1401/1440/1460 ON THE SYSTEM/370 MODEL 155 UNDER OS MICROFICHE LISTING - PROG. NO. 360C-EU-735 Contains Type I OS program listings as specified in the title. Microfiche SLSS - ORDER NO. SUBSCRIPTION ONLY GJD1-2150 EMULATOR FOR THE IBM 1410/7010 ON THE SYSTEM/370 MODEL 155 UNDER OS - PROG. 360C-EU-736, LISTINGS No abstract available. Microfiche SLSS - ORDER NO. SUBSCRIPTION ONLY GJD1-4601 MODEL 20 EMULATOR ON S/370 USING DOS (V4) - PROGRAM NUMBER 370N-IC-002 Microfiche assembly listings of Model 20 Emulator on System/370 using DOS (V4). Microfiche SLSS - ORDER NO. SUBSCRIPTION ONLY GJD1-4602 SY370 USING DOS/VS IBM EMULATOR FOR HW S200, LISTINGS PROG. NO. 5799-ADT Microfiche assembly listings of IBM emulator for Honeywell series 200 on S/370 using DOS/VS. Microfiche SLSS - ORDER NO. SUBSCRIPTION ONLY GJD1-4603 S/370 USING DOS/VS IBM EMULATOR FOR RCA 301, LISTINGS PROG. NO. 5799-ADR Microfiche assembly listings of IBM emulator for RCA 301 on S/370 using DOS/VS. Microfiche SLSS - ORDER NO. SUBSCRIPTION ONLY SJD2-0001 -0001 <u>MICROFICHE FOR OS/VS2 RELEASE 1.6 REFERENCE LISTINGS</u> Contains SCP program listings for OS/VS1 and/or OS/VS2 as specified in the title. Microfiche SLSS - ORDER NO. SUBSCRIPTION ONLY SJD2-0010 OULD OS/VS2 <u>SMF</u> (5742-SC1-02) Contains SCP program listings for OS/VS1 and/or OS/VS2 as specified in the title. Microfiche, 2 cards SLSS - ORDER NO. SUBSCRIPTION ONLY SJD2-0020 -0020 <u>OS/VS2 IEHINITT (5742-SC1-UD)</u> Contains SCP program listings for OS/VS1 and/or OS/VS2 as specified in the title. Microfiche, 5 cards SLSS - ORDER NO. SUBSCRIPTION ONLY

SJD2-0030 OS/VS2 IEHSTATR (5742-SC1-UE) Contains SCP program listings for OS/VS1 and/or OS/VS2 as specified in the title. Microfiche, 2 cards SLSS - ORDER NO. SUBSCRIPTION ONLY

SJD2-0040 OS/VS2 TAPE ERP/VES (5742-SC1-CC) Contains SCP program listings for OS/VS1 and/or OS/VS2 as specified in the title. Microfiche, 11 cards SLSS - ORDER NO. SUBSCRIPTION ONLY

OS/VS2 <u>IEBEDIT (5742-SC1-U9)</u> Contains SCP program listings for OS/VS1 and/or OS/VS2 as specified in the title. Microfiche, 3 cards SLSS - ORDER NO. SUBSCRIPTION ONLY SJD 2- 00 60 OUGO <u>OS/VS2 IEHLIST (5742-SC1-U2)</u> <u>Contains SCP program listings for OS/VS1 and/or OS/VS2 as</u> specified in the title. Microfiche, 5 cards <u>SLSS - ORDER NO. SUBSCRIPTION ONLY</u> SJD2-0070 -0070 <u>OS/VS2 IEHPROGM (5742-SC1-U3)</u> <u>Contains SCP program listings</u> for OS/VS1 and/or OS/VS2 as specified in the title. Microfiche, 6 cards SLSS - ORDER NO. SUBSCRIPTION ONLY SJD2-0080 OS/VS2 CATALOG (5742-SC1-D3) Contains SCP program listings for OS/VS1 and/or OS/VS2 as specified in the title. Microfiche, 12 cards SLSS - ORDER NO. SUBSCRIPTION ONLY SJD2-0090 OS/VS2 SMF SCHEDULER (5742-SC1-00) Contains SCP program listings for OS/VS1 and/or OS/VS2 as specified in the title. Microfiche, 9 cards SLSS - ORDER NO. SUBSCRIPTION ONLY SJD2-0100 Contains SCP program listings for OS/VS1 and/or OS/VS2 as specified in the title. Microfiche, 12 cards SLSS - ORDER NO. SUBSCRIPTION ONLY SJD 2-0110 Contains SCP program listings for OS/VS1 and/or OS/VS2 as specified in the title. Microfiche SLSS - ORDER NO. SUBSCRIPTION ONLY SJD 2-01 20 OL20 OS/VS2 TSO UTILITIES (5742-SC1-T2) Contains SCP program listings for OS/VS1 and/or OS/VS2 as specified in the title. Microfiche, 5 cards SLSS - ORDER NO. SUBSCRIPTION ONLY SJD2-0130 -0130 OS<u>/VS2 TSO TEST (5742-SC1-T1)</u> Contains SCP program listings for OS/VS1 and/or OS/VS2 as specified in the title. Microfiche SLSS - ORDER NO. SUBSCRIPTION ONLY SJD2-0140 -0140 OS<u>/VS2 EXT/PREC/FLT PT SIM (5742-SC1-CP)</u> Contains SCP program listings for OS/VS1 and/or OS/VS2 as specified in the title. Microfiche SLSS - ORDER NO. SUBSCRIPTION ONLY SJD2-0160 Ol60 OS/VS2 <u>IEHMOVE (5742-SC1-UC)</u> Contains SCP program listings for OS/VS1 and/or OS/VS2 as specified in the title. Microfiche, 45 cards SLSS - ORDER NO. SUBSCRIPTION ONLY SJD2-0170

OS/VS2 IEBCOPY (5742-SC1-U6) Ontains SCP program listings for OS/VS1 and/or OS/VS2 as specified in the title. Microfiche, 14 cards SLSS - ORDER NO. SUBSCRIPTION ONLY

SJD2-0180 OS/VS2 IEBGENER (5742-SC1-U7) COntains SCP program listings for OS/VS1 and/or OS/VS2 as specified in the title. Microfiche, 14 cards SLSS - ORDER NO. SUBSCRIPTION ONLY

SJD2-0050

- SJD2-0190 OS/VS2 IEBUPDTE (5742-SC1-U8) Contains SCP program listings for OS/VS1 and/or OS/VS2 as specified in the title. Microfiche, 8 cards SLSS - ORDER NO. SUBSCRIPTION ONLY
- SJD2-0200 OS/VS2 <u>IEBPTPCH</u> (5742-SC1-UA) Contains SCP program listings for OS/VS1 and/or OS/VS2 as specified in the title. Microfiche, 6 cards SLSS - ORDER NO. SUBSCRIPTION ONLY
- SJD2-0210 OS/VS2 IEBCOMPR (5742-SC1-UK) Contains SCP program listings for OS/VS1 and/or OS/VS2 as specified in the title. Microfiche, 8 cards SLSS - ORDER NO. SUBSCRIPTION ONLY
- SJD2-0220 OS/VS2 <u>IEBISAM (5742-SC1-UH)</u> Contains SCP program listings for OS/VS1 and/or OS/VS2 as specified in the title. Microfiche, 10 cards SLSS - ORDER NO. SUBSCRIPTION ONLY
- SJD2-0230 OS/VS2 IEBDG (5742-SC1-UJ) Contains SCP program listings for OS/VS1 and/or OS/VS2 as specified in the title. Microfiche, 13 cards SLSS - ORDER NO. SUBSCRIPTION ONLY
- SJD2-0240 OS/VS2 TSO EDIT (5742-SC1-TO) Contains SCP program listings for OS/VS1 and/or OS/VS2 as specified in the title. Microfiche, 73 cards SLSS - ORDER NO. SUBSCRIPTION ONLY
- SJD2-0250 OS/VS2 IPL (5742-SC1-C1) Contains SCP program listings for OS/VS1 and/or OS/VS2 as specified in the title. Microfiche, 2 cards SLSS - ORDER NO. SUBSCRIPTION ONLY
- SJD2-0260 <u>OS/VS2</u> <u>SUPERVISOR</u> (5742-SC1-C5) Contains SCP program listings for OS/VS1 and/or OS/VS2 as specified in the title. Microfiche, 209 cards SLSS - ORDER NO. SUBSCRIPTION ONLY
- SJD2-0270 OS/VS2 RMS (5742-SC1-CE) Contains SCP program listings for OS/VS1 and/or OS/VS2 as specified in the title. Microfiche, 45 cards SLSS - ORDER NO. SUBSCRIPTION ONLY
- SJD2-0280 <u>OS/VS2 GSP (5742-SC1-07)</u> Contains SCP program listings for OS/VS1 and/or OS/VS2 as specified in the title. Microfiche, 71 cards SLSS - ORDER NO. SUBSCRIPTION ONLY
- SJD2-0290 OS/VS2 GAM (5742-SC1-G0) Contains SCP program listings for OS/VS1 and/or OS/VS2 as specified in the title. Microfiche, 48 cards SLSS - ORDER NO. SUBSCRIPTION ONLY
- SJD2-0300 <u>OS/VS2 DIDOCS (5742-SC1-C4)</u> Contains SCP program listings for OS/VS1 and/or OS/VS2 as specified in the title. Microfiche, 48 cards SLSS - ORDER NO. SUBSCRIPTION ONLY
- SJD2-0310 OS/VS2 DSS (5742-SC1-10) Contains SCP program listings for OS/VS1 and/or OS/VS2 as specified in the title. Microfiche, 3 cards SLSS - ORDER NO. SUBSCRIPTION ONLY

SJD2

SJD 2-0320 OS/VS2 TSO SUPERVISOR (5742-SC1-T7) Contains SCP program listings for OS/VS1 and/or OS/VS2 as specified in the title. Microfiche, 46 cards SLSS - ORDER NO. SUBSCRIPTION ONLY SJD 2-0330 OSJUS SYSTEM RESTART (5742-SC1-B3) Contains SCP program listings for OS/VS1 and/or OS/VS2 as specified in the title. Microfiche, 14 cards SLSS - ORDER NO. SUBSCRIPTION ONLY SJD 2-03 50 OSJU OS/VS2 <u>ALLOCATION (5742-SC1-B4)</u> Contains SCP program listings for OS/VS1 and/or OS/VS2 as specified in the title. Microfiche, 108 cards SLSS - ORDER NO. SUBSCRIPTION ONLY SJD 2-0360 -0360 OS/VS2 <u>Q MANAGER (5742-SC1-B5)</u> Contains SCP program listings for OS/VS1 and/or OS/VS2 as specified in the title. Microfiche, 48 cards SLSS - ORDER NO. SUBSCRIPTION ONLY STD 2-0370 OS/VS2 INITIATOR (5742-SC1-B6) Contains SCP program listings for OS/VS1 and/or OS/VS2 as specified in the title. Microfiche, 44 cards SLSS - ORDER NO. SUBSCRIPTION ONLY SJD 2-0380 OSU OS/VS2 <u>TERMINATION (5742-SC1-B7)</u> Contains SCP program listings for OS/VS1 and/or OS/VS2 as specified in the title. Microfiche, 36 cards SLSS - ORDER NO. SUBSCRIPTION ONLY SJD 2-0390 -0390 <u>OS/VS2 COMMANDS (5742-SC1-B8)</u> <u>Contains SCP program listings</u> for OS/VS1 and/or OS/VS2 as specified in the title. Microfiche, 93 cards SLSS - ORDER NO. SUBSCRIPTION ONLY SJD2-0400 O400 OS/VS2 <u>READER/INTERPRETER</u> (5742-SC1-B9) Contains SCP program listings for OS/VS1 and/or OS/VS2 as specified in the title. Microfiche, 83 cards SLSS - ORDER NO. SUBSCRIPTION ONLY SJD2-0410 Oution <u>OS/VS2 TSO SCHEDULER (5742-SC1-T4)</u> Contains SCP program listings for OS/VS1 and/or OS/VS2 as specified in the title. Microfiche, 307 cards SLSS - ORDER NO. SUBSCRIPTION ONLY SJD 2-04 20 0420 0<u>S/VS2 OBR/SDR/EREP (5742-SC1-CD)</u> Contains SCP program listings for OS/VS1 and/or OS/VS2 as specified in the title. Microfiche, 137 cards SLSS - ORDER NO. SUBSCRIPTION ONLY SJD 2-04 30 -0430 <u>05/VS2 GTF (5742-SC1-11)</u> Contains SCP program listings for OS/VS1 and/or OS/VS2 as specified in the title. Microfiche, 80 cards SLSS - ORDER NO. SUBSCRIPTION ONLY SJD 2-0440 OG400 <u>OS/VS2 AMASPZAP (5742-SC1-12)</u> Contains SCP program listings for OS/VS1 and/or OS/VS2 as specified in the title. Microfiche, 3 cards SLSS - ORDER NO. SUBSCRIPTION ONLY SJD 2- 04 50 OUSOU OS<u>/VS2 AMDPRIMP (5742-SC1-13)</u> Contains SCP program listings for OS/VS1 and/or OS/VS2 as specified in the title. Microfiche, 35 cards SLSS - ORDER NO. SUBSCRIPTION ONLY

SJD2

SJD2-0460 -0460 <u>OS/VS2 AMDSADMP (5742-SC1-15)</u> Contains SCP program listings for OS/VS1 and/or OS/VS2 as specified in the title. Microfiche, 9 cards SLSS - ORDER NO. SUBSCRIPTION ONLY SJD2-0470 OS/VS2 <u>AMAPTFLE (5742-SC1-16)</u> Contains SCP program listings for OS/VS1 and/or OS/VS2 as specified in the title. Microfiche, 6 cards SLSS - ORDER NO. SUBSCRIPTION ONLY SJD2-0480 05/V52 <u>AMDPRDMP/EDIT (5742-SC1-18)</u> Contains SCP program listings for OS/VS1 and/or OS/VS2 as specified in the title. Microfiche, 25 cards SLSS - ORDER NO. SUBSCRIPTION ONLY SJD2-0490 OS/VS2 3735 <u>MACROS/UTILITY (5742-8c1-22)</u> Contains SCP program listings for OS/VS1 and/or OS/VS2 as specified in the title. Microfiche, 4 cards SLSS - ORDER NO. SUBSCRIPTION ONLY SJD2-0530 -0530 <u>OS/VS2 EXTENDED SVC ROUTER (5742-SC1-CF)</u> <u>Contains SCP program listings for OS/VS1</u> and/or OS/VS2 as specified in the title. Microfiche, 2 cards SLSS - ORDER NO. SUBSCRIPTION ONLY SJD2-0540 OS400 OS/VS2 MAPPING MACROS (5742-SC1-01) Contains SCP program listings for OS/VS1 and/or OS/VS2 as specified in the title. Microfiche, 4 cards SLSS - ORDER NO. SUBSCRIPTION ONLY SJD2-0550 Contains SCP program listings for OS/VS1 and/or OS/VS2 as specified in the title. Microfiche, 84 cards SLSS - ORDER NO. SUBSCRIPTION ONLY SJD2-0560 OS/VS2 BTAM (5742-SC1-20) Contains SCP program listings for OS/VS1 and/or OS/VS2 as specified in the title. Microfiche, 115 cards SLSS - ORDER NO. SUBSCRIPTION ONLY SJD2-0570 Contains SCP program listings for OS/VS1 and/or OS/VS2 as specified in the title. Microfiche SLSS - ORDER NO. SUBSCRIPTION ONLY SJD2-0580 -0580 <u>OS/VS2 IEBTCRIN (5742-SC1-UG)</u> Contains SCP program listings for OS/VS1 and/or OS/VS2 as specified in the title. Microfiche, 102 cards SLSS - ORDER NO. SUBSCRIPTION ONLY SJD2-0590 OS/WS2 <u>3505/3525</u> (<u>5742-SC1-DD</u>) Contains SCP program listings for OS/VS1 and/or OS/VS2 as specified in the title. Microfiche, 13 cards SLSS - ORDER NO. SUBSCRIPTION ONLY SJD2-0600 <u>OS/VS2 OCR (5742-SC1-D5)</u> Contains SCP program listings for OS/VS1 and/or OS/VS2 as specified in the title. Microfiche SLSS - ORDER NO. SUBSCRIPTION ONLY SJD2-0640 OS/VS2 OVERLAY SUPERVISOR (5742-SC1-C2) Contains SCP program listings for OS/VS1 and/or OS/VS2 as specified in the title. Microfiche, 3 cards SLSS - ORDER NO. SUBSCRIPTION ONLY SJD2

SJTD 2-06 50 -0650 <u>OS/VS2 FETCH (5742-SC1-C7)</u> <u>Contains SCP</u> program listings for OS/VS1 and/or OS/VS2 as specified in the title. Microfiche, 3 cards SLSS - ORDER NO. SUBSCRIPTION ONLY SJD 2-06 60 -0660 <u>OS/VS2 SAM (5742-SC1-D0)</u> Contains SCP program listings for OS/VS1 and/or OS/VS2 as specified in the title. Microfiche, 196 cards SLSS - ORDER NO. SUBSCRIPTION ONLY SJD 2- 06 70 OS/VS2 PAM (5742-SC1-D2) Contains SCP program listings for OS/VS1 and/or OS/VS2 as specified in the title. Microfiche, 4 cards SLSS - ORDER NO. SUBSCRIPTION ONLY SJD 2-06 80 -0630 <u>OS/VS2 MICR (5742-SC1-D6)</u> <u>Contains SCP program listings for OS/VS1 and/or OS/VS2 as</u> specified in the title. Microfiche, 10 cards SLSS - ORDER NO. SUBSCRIPTION ONLY SJD 2-0690 ObJU OS/VS2 DAM (5742-SC1-D7) Contains SCP program listings for OS/VS1 and/or OS/VS2 as specified in the title. Microfiche, 46 cards SLSS - ORDER NO. SUBSCRIPTION ONLY SJD 2-0700 O/00 <u>05/V52 IOS (5742-SC1-C3)</u> <u>Contains SCP program listings for OS/VS1 and/or OS/VS2 as</u> specified in the title. Microfiche, 12 cards <u>SLSS - ORDER NO. SUBSCRIPTION ONLY</u> SJD 2-0710 OVIO <u>OS/VS2 DASD ERP (5742-SC1-CA)</u> <u>Contains SCP program listings</u> for OS/VS1 and/or OS/VS2 as specified in the title. Microfiche, 2 cards SLSS - ORDER NO. SUBSCRIPTION ONLY SJD 2- 07 20 OS/VS2 UNIT RECORD ERP (5742-SC1-CB) OS/VS2 UNIT RECORD ERP (5742-SC1-CB) Contains SCP program listings for OS/VS1 and/or OS/VS2 as specified in the title. Microfiche, 20 cards SLSS - ORDER NO. SUBSCRIPTION ONLY SJD 2-07 30 -0/30 <u>OS/VS2 TSO SUBRIN TCAM (5742-SC1-T8)</u> <u>Contains SCP program listings for OS/VS1 and/or OS/VS2 as</u> specified in the title. Microfiche, 9 cards SLSS - ORDER NO. SUBSCRIPTION ONLY SJD2-0740 -0/40 <u>OS/VS2 TSO DATA MANAGEMENT (5742-Sc1-T3)</u> Contains SCP program listings for OS/VS1 and/or OS/VS2 as specified in the title. Microfiche, 48 cards SLSS - ORDER NO. SUBSCRIPTION ONLY SJD2-0750 O/30 OS/VS2 IBCDMPRS (5742-SC1-IO) Contains SCP program listings for OS/VS1 and/or OS/VS2 as specified in the title. Microfiche, 4 cards SLSS - ORDER NO. SUBSCRIPTION ONLY SJD2-0760 O'60 OS<u>/VS2 IBCDASDI (5742-SC1-I1)</u> Contains SCP program listings for OS/VS1 and/or OS/VS2 as specified in the title. Microfiche, 3 cards, 90 image SLSS - ORDER NO. SUBSCRIPTION ONLY SJD2-0770 OV/VO OS/VS2 IEHDASDR (5742-SC1-U0) Contains SCP program listings for OS/VS1 and/or OS/VS2 as specified in the title. Microfiche, 32 cards SLSS - ORDER NO. SUBSCRIPTION ONLY

SJD2-0780 -0780 OS/VS2 <u>IEHATLAS (5742-SC1-UF)</u> Contains SCP program listings for OS/VS1 and/or OS/VS2 as specified in the title. Microfiche, 9 cards SLSS - ORDER NO. SUBSCRIPTION ONLY SJD2-0790 -0/90 OS/V52 <u>SYSOUT WRITER (5742-SC1-B2)</u> Contains SCP program listings for OS/VS1 and/or OS/VS2 as specified in the title. Microfiche, 23 cards SLSS - ORDER NO. SUBSCRIPTION ONLY SJD2-0800 Contains SCP program listings for OS/VS1 and/or OS/VS2 as specified in the title. Microfiche, 2 cards, 90 image SLSS - ORDER NO. SUBSCRIPTION ONLY SJD2-0810 OS/VS2 ISAM (5742-SC1-D8) Contains SCP program listings for OS/VS1 and/or OS/VS2 as specified in the title. Microfiche SLSS - ORDER NO. SUBSCRIPTION ONLY SJD2-0820 OS/VS2 <u>CHECKPOINT/RESTART</u> (5742-SC1-09) Contains SCP program listings for OS/VS1 and/or OS/VS2 as specified in the title. Microfiche SLSS - ORDER NO. SUBSCRIPTION ONLY SJD2-0830 -0830 <u>05/V52 OPEN/CLOSE/EOV (5742-SC1-D1)</u> Contains SCP program listings for OS/VS1 and/or OS/VS2 as specified in the title. Microfiche, 271 cards SLSS - ORDER NO. SUBSCRIPTION ONLY SJD2-0840 05/VS2 <u>DADSM (5742-SC1-D4)</u> Contains SCP program listings for OS/VS1 and/or OS/VS2 as specified in the title. Microfiche - ORDER NO. SUBSCRIPTION ONLY SJD2-0850 OS/VS2 <u>LINK LOADGO PROMPTER (5742-SC1-T5)</u> Contains SCP program listings for OS/VS1 and/or OS/VS2 as specified in the title. Microfiche, 7 cards SLSS - ORDER NO. SUBSCRIPTION ONLY SJD2-0860 OSOV OS/VS2 <u>LINKAGE EDITOR (5742-SC1-04)</u> Contains SCP program listings for OS/VS1 and/or OS/VS2 as specified in the title. Microfiche, 24 cards SLSS - ORDER NO. SUBSCRIPTION ONLY SJD2-0870 Contains SCP program listings for OS/VS1 and/or OS/VS2 as specified in the title. Microfiche, 6 cards SLSS - ORDER NO. SUBSCRIPTION ONLY SJD2-0880 -0880 <u>OS/VS2 AMBLIST (5742-SC1-14)</u> Contains SCP program listings for OS/VS1 and/or OS/VS2 as specified in the title. Microfiche, 12 cards SLSS - ORDER NO. SUBSCRIPTION ONLY SJD2-0890 Contains SCP program listings for OS/VS1 and/or OS/VS2 as specified in the title. Microfiche, 46 cards SLSS - ORDER NO. SUBSCRIPTION ONLY SJD2-1190 3330/3333 MODEL #11 SUPPORT LISTINGS <u>COMPONENT NO. 5742-SC1-S1</u> Contains SCP program listings for OS/VS1 and/or OS/VS2 as specified in the title. Microfiche SLSS - ORDER NO. SUBSCRIPTION ONLY

S.TD2

SJD2-2000 IPL 05/VS1 MICROFICHE LISTING - COMPONENT NUMBER 5741-SC1-C1 REL. 2.6 This document contains Type I OS program listings and DOS/OS PTF listings. Microfiche SLSS - ORDER NO. SUBSCRIPTION ONLY

SJD2-2001

DS/05/VS1 MICROFICHE LISTING - COMPONENT NUMBER 5741-SC1-C3 REL. 2.6 This document contains Type I OS program listings and DOS/OS PTF listings. Microfiche

SLSS - ORDER NO. SUBSCRIPTION ONLY

SJD 2- 20 02 SUPERVISOR OS/VS1 MICROFICHE LISTING - COMPONENT 5741-SC1-C5 This document contains Type I OS program listings and DOS/OS Microfiche, 126 cards SLSS - ORDER NO. SUBSCRIPTION ONLY

SJD2-2003

ABPING MACROS OS/VS1 COMPONENT NO. 5741-SC1-01 Assembled listings - 2 modules. Microfiche SLSS - ORDER NO. SUBSCRIPTION ONLY

SJD 2-2004

 Index
 INDEX
 OS/VS1

 (5741-SC1
 COMPONENTS)
 Ontains
 SCP
 Program
 listings
 for OS/VS1
 and/or OS/VS2
 as

 specified
 in the title.
 .
 .
 .
 .
 .
 .
 .
 .
 .
 .
 .
 .
 .
 .
 .
 .
 .
 .
 .
 .
 .
 .
 .
 .
 .
 .
 .
 .
 .
 .
 .
 .
 .
 .
 .
 .
 .
 .
 .
 .
 .
 .
 .
 .
 .
 .
 .
 .
 .
 .
 .
 .
 .
 .
 .
 .
 .
 .
 .
 .
 .
 .
 .
 .
 .
 .
 .
 .
 .
 .
 .
 .
 .
 .
 .
 .
 .
 .
 .
 .
 .
 .
 .
 .
 .
 .
 Microfiche SLSS - ORDER NO. SUBSCRIPTION ONLY

SJD 2- 20 09

SCHEDULER SMF OS/VS1 MICROFICHE LISTING - COMPONENT 5741-SC1-00 This document contains Type I OS program listings and DOS/OS PTF listings. Microfiche, 22 cards SLSS - ORDER NO. SUBSCRIPTION ONLY

SJD 2-2010

UNIT RCD ERP OS/VS1 MICROFICHE LISTING - COMPONENT 5741-SC1-CB This document contains Type I OS program listings and DOS/OS PTF listings. Microfiche SLSS - ORDER NO. SUBSCRIPTION ONLY

SJD2-2014

JECS 05/VS1 MICROFICHE LISTING - COMPONENT NO. 5741-SC1-BO - REL. 2.6 This document contains Type I OS program listings and DOS/OS PTF listings. Microfiche SLSS - ORDER NO. SUBSCRIPTION ONLY

SJD2-2015

I/P STREAM CTL OS/VS1 MICROFICHE LISTING - COMPONENT 5741-SC1-B1 This document contains Type I OS program listings and DOS/OS PTF listings. Microfiche SLSS - ORDER NO. SUBSCRIPTION ONLY

SJD2-2016 <u>O/P STREAM CTL OS/VS1 MICROFICHE LISTING - PROGRAM</u> <u>5741-SC1-B2</u> Contains SCP program listings for OS/VS1 and/or OS/VS2 as specified in the title. Microfiche Microfiche SLSS - ORDER NO. SUBSCRIPTION ONLY

SJD 2- 2017

 $\frac{5757EM}{5741-SC1-B3} \xrightarrow{OS/VS1} \underline{MICROFICHE} \underline{LISTING} \xrightarrow{- COMPONENT} \underline{NUMBER} \\ \frac{5741-SC1-B3}{Contains} \underbrace{SCP}_{Program} \underline{listings} for OS/VS1 and/or OS/VS2 as specified in the title.$ Microfiche SLSS - ORDER NO. SUBSCRIPTION ONLY

SJD2-2018 ALLOCATION OS/VS1 MICROFICHE LISTING - COMPONENT NUMBER 5741-SC1-B4 Contains SCP program listings for OS/VS1 and/or OS/VS2 as specified in the title. Microfiche, 90 cards SLSS - ORDER NO. SUBSCRIPTION ONLY

SJD2 SJD2-2019 SJD 2-20 33 $\frac{2019}{2} \frac{MANAGER OS/VS1}{MICROFICHE LISTING - COMPONENT NUMBER}$ $\frac{2}{5741-SC1-B5}$ Contains SCP program listings for OS/VS1 and/or OS/VS2 as specified in the title. Microfiche SLSS - ORDER NO. SUBSCRIPTION ONLY RMS OS/VS1 MICROFICHE LISTING - COMPONENT NUMBER 5741-SC1-CE Contains SCP program listings for OS/VS1 and/or OS/VS2 as specified in the title. Microfiche SLSS - ORDER NO. SUBSCRIPTION ONLY SJD2-2034 CONVESTING ASSEMBLER COMPONENT NO. 5741-SC1-03 Contains SCP program listings for OS/VS1 and/or OS/VS2 as specified in the title. SJD2-2020 INITIATOR OS/VS1 MICROFICHE LISTING - COMPONENT NUMBER 5741-sc1-b6Contains SCP program listings for OS/VS1 and/or OS/VS2 as specified in the title. Microfiche SLSS - ORDER NO. SUBSCRIPTION ONLY Microfiche SLSS - ORDER NO. SUBSCRIPTION ONLY SJD2-2038 2030 OBK/EREP/RDE OS/VS1 MICROFICHE LISTING - COMPONENT NUMBER 5741-SC1-CD Contains SCP program listings for OS/VS1 and/or OS/VS2 as specified in the title. SJD2-2021 <u>TERMINATION OS/VS1 MICROFICHE LISTING - COMPONENT NUMBER</u> <u>5741-SC1-B7</u> Contains SCP program listings for OS/VS1 and/or OS/VS2 as specified in the title. Microfiche SLSS - ORDER NO. SUBSCRIPTION ONLY Microfiche SLSS - ORDER NO. SUBSCRIPTION ONLY SJD2-2041 GTF OS/VS1 MICROFICHE LISTING - COMPONENT NUMBER 5741-SC1-11 Contains SCP program listings for OS/VS1 and/or OS/VS2 as specified in the title. SJD2-2022 <u>COMMANDS OS/VS1 MICROFICHE LISTING - COMPONENT NUMBER</u> <u>5741-SC1-B8</u> Contains SCP program listings for OS/VS1 and/or OS/VS2 as specified in the title. Microfiche SLSS - ORDER NO. SUBSCRIPTION ONLY Microfiche SLSS - ORDER NO. SUBSCRIPTION ONLY SJD2-2042 2042 <u>HMASPZAP OS/VS1 MICROFICHE LISTING - COMPONENT NUMBER</u> <u>5741-SCI-12</u> Contains SCP program listings for OS/VS1 and/or OS/VS2 as specified in the title. SJD2-2023 <u>INTERPRETER OS/VS1 MICROFICHE LISTING - COMPONENT NUMBER</u> <u>5741-SC1-B9</u> Contains SCP program listings for OS/VS1 and/or OS/VS2 as specified in the title. Microfiche SLSS - ORDER NO. SUBSCRIPTION ONLY Microfiche SLSS - ORDER NO. SUBSCRIPTION ONLY SJD2-2043 <u>HMDPRDMP OS/VS1 MICROFICHE LISTING - COMPONENT NUMBER</u> <u>5741-SC1-13</u> Contains SCP program listings for OS/VS1 and/or OS/VS2 as specified in the title. Microfiche SJD2-2024 OS/VSI <u>RESTART</u> <u>RDR/DSDR PROCESSING</u> (5741-SC1-BD) Contains SCP program listings for OS/VS1 and/or OS/VS2 as specified in the title. SLSS - ORDER NO. SUBSCRIPTION ONLY Microfiche SLSS - ORDER NO. SUBSCRIPTION ONLY SJD 2-20 44 HISADMP OS/VS1 MICROFICHE LISTING - COMPONENT NUMBER 5741-SC1-15 - REL. 2.6 Contains SCP program listings for OS/VS1 and/or OS/VS2 as specified in the title. SJD2-2025 SYSTEM LOG 05/VS1 MICROFICHE LISTING - COMPONENT NUMBER 5741-SC1-BE Contains SCP program listings for 05/VS1 and/or 05/VS2 as specified in the title. Microfiche Microfiche SLSS - ORDER NO. SUBSCRIPTION ONLY SLSS - ORDER NO. SUBSCRIPTION ONLY SJD2-2045 <u>HMAPTFLE OS/VS1 MICROFICHE LISTING - COMPONENT NUMBER</u> <u>5741-SC1-16 - REL. 2.6</u> Contains SCP program listings for OS/VS1 and/or OS/VS2 as specified in the title. Microfiche SLSS - ORDER NO. SUBSCRIPTION ONLY SJD2-2026 WTP OS/VS1 MICROFICHE LISTING - COMPONENT NUMBER 5741-SC1-BF Contains SCP program listings for OS/VS1 and/or OS/VS2 as specified in the title. Microfiche SLSS - ORDER NO. SUBSCRIPTION ONLY SJD 2-2046 OLTEP OS/VS1 MICROFICHE LISTING - COMPONENT NUMBER 5741-SC1-06 Contains SCP program listings for OS/VS1 and/or OS/VS2 as specified in the title. SJD2-2027 MSI OS/VS1 MICROFICHE LISTING - <u>COMPONENT NUMBER 5741-SC1-BG</u> <u>REL 2.6</u> Contains SCP program listings for OS/VS1 and/or OS/VS2 as specified in the title. Microfiche Microfiche, 1 card SLSS - ORDER NO. SUBSCRIPTION ONLY SLSS - ORDER NO. SUBSCRIPTION ONLY SJD2-2047 EXTENDED SVC ROUTER OS/VS1 MICROFICHE LISTING - COMPONENT NUMBER 5741-SC1-CF Contains SCP program listings for OS/VS1 and/or OS/VS2 as specified in the title. SJD2-2028 <u>IMCJ0BOD OS/VS1 MICROFICHE LISTING _ COMPONENT NUMBER</u> 574<u>J-SC1-17 _ RLL. 2.6</u> Contains SCP program listings for OS/VS1 and/or OS/VS2 as specified in the title. Microfiche SLSS - ORDER NO. SUBSCRIPTION ONLY Microfiche SLSS - ORDER NO. SUBSCRIPTION ONLY SJTD2-2048 <u>ZUMO</u> <u>TEHLIST MICROFICHE LISTING</u> <u>COMPONENT NUMBER 5741-SC1-U2</u> Contains SCP program listings for OS/VS1 and/or OS/VS2 as specified in the title. Microfiche SJD2-2031 GAM 0S/VS1 MICROFICHE LISTING - COMPONENT NUMBER 5741-SC1-GO Contains SCP program listings for OS/VS1 and/or OS/VS2 as specified in the title. SLSS - ORDER NO. SUBSCRIPTION ONLY Microfiche SLSS - ORDER NO. SUBSCRIPTION ONLY SJD2-2049 2049 BTAM OS/VS1 MICROFICHE LISTING - COMPONENT NUMBER REL. 2.6 Contains SCP program listings for OS/VS1 and/or OS/VS2 as specified in the title. Microfiche, 85 cards <u>GSP OS/VS1 MICROFICHE LISTING - COMPONENT NUMBER 5741-SC1-07</u> Contains SCP program listings for OS/VS1 and/or OS/VS2 as specified in the title. Microfiche SJD2-2032 SLSS - ORDER NO. SUBSCRIPTION ONLY SLSS - ORDER NO. SUBSCRIPTION ONLY

SJD2

SJD2-2051 <u>OCR OS/VS1 MICROFICHE LISTING - COMPONENT NUMBER 5741-SC1-D5</u> Contains SCP program listings for OS/VS1 and/or OS/VS2 as specified in the title. Microfiche SLSS - ORDER NO. SUBSCRIPTION ONLY

SJD2-2053 <u>IEBTCRIN OS/VS1 MICROFICHE LISTING - COMPONENT NUMBER</u> <u>5741-SC1-UG - REL. 2.6</u> Contains SCP program listings for OS/VS1 and/or OS/VS2 as specified in the title. Microfiche SLSS - ORDER NO. SUBSCRIPTION ONLY

SJD2-2054

<u>CHECKPOINT RESTART OS/VS1 MICROFICHE LISTING - COMPONENT</u> 5741-SC1-09 Contains SCP program listings for OS/VS1 and/or OS/VS2 as specified in the title. Microfiche SLSS - ORDER NO. SUBSCRIPTION ONLY

SJD2-2055

FETCH OS/VS1 MICROFICHE LISTING - COMPONENT NUMBER 5741-SCI-C7 Contains SCP program listings for OS/VS1 and/or OS/VS2 as specified in the title. Microfiche SLSS - ORDER NO. SUBSCRIPTION ONLY

SJD2-2057

SAM <u>OS/VS1 MICROFICHE LISTING</u> - <u>COMPONENT NUMBER</u> 5741-SC1-D0 Contains SCP program listings for OS/VS1 and/or OS/VS2 as specified in the title. Microfiche SLSS - ORDER NO. SUBSCRIPTION ONLY

SJD2-2058 <u>OPEN/CLOSE/EOV OS/VS1 MICROFICHE LISTING - COMPONENT NUMBER</u> <u>5741-SC1-DL</u> Contains SCP program listings for OS/VS1 and/or OS/VS2 as specified in the title. Microfiche SLSS - ORDER NO. SUBSCRIPTION ONLY

SJD2-2059

PAM OS/VS1 MICROFICHE LISTING - COMPONENT NUMBER 5741-SC1-D2 Contains SCP program listings for OS/VS1 and/or OS/VS2 as specified in the title. Microfiche SLSS - ORDER NO. SUBSCRIPTION ONLY

SJD2-2060

DADSM OS/VS1 MICROFICHE LISTING <u>COMPONENT NUMBER</u> 5741-SC1-D4 Contains SCP program listings for OS/VS1 and/or OS/VS2 as specified in the title. Microfiche SLSS - ORDER NO. SUBSCRIPTION ONLY

SJD2-2061 MICR OS/VS1 MICROFICHE LISTING - COMPONENT NUMBER 5741-SC1-D6 Contains SCP program listings for OS/VS1 and/or OS/VS2 as specified in the title. Microfiche SLSS - ORDER NO. SUBSCRIPTION ONLY

SJD2-2062

DAM <u>OS/VS1 MICROFICHE LISTING</u> - <u>COMPONENT NUMBER 5741-SC1-D7</u> Contains SCP program listings for OS/VS1 and/or OS/VS2 as specified in the title. Microfiche SLSS - ORDER NO. SUBSCRIPTION ONLY

SJD2-2063

<u>ISAM OS/VS1 MICROFICHE LISTING - COMPONENT NUMBER</u> <u>5741-SC1-D8</u> Contains SCP program listings for OS/VS1 and/or OS/VS2 as specified in the title. Microfiche SLSS - ORDER NO. SUBSCRIPTION ONLY

SJD2-2064 JAM OS/VS1 MICROFICHE LISTING - COMPONENT NUMBER 5741-SC1-D9 Contains SCP program listings for OS/VS1 and/or OS/VS2 as specified in the title. Microfiche SLSS - ORDER NO. SUBSCRIPTION ONLY

SJD2-2067 DASD ERP OS/VS1 MICROFICHE LISTING - COMPONENT NUMBER 5741-SC1-CA Contains SCP program listings for OS/VS1 and/or OS/VS2 as

224

SJD2

specified in the title. Microfiche SLSS - ORDER NO. SUBSCRIPTION ONLY

SJD2-2068

5741-sc1-04 5741-sc1-04Contains SCP program listings for OS/VS1 and/or OS/VS2 as specified in the title. Microfiche SLSS - ORDER NO. SUBSCRIPTION ONLY

SJD2-2069 LOADER OS/VS1 MICROFICHE LISTING - COMPONENT NUMBER 5741-SC1-05 Contains SCP program listings for OS/VS1 and/or OS/VS2 as specified in the title. Microfiche SLSS - ORDER NO. SUBSCRIPTION ONLY

SJD2-2074

25/VS1 JES COMPATIBILITY INTERFACE (5741-SC1-DB) 5741-SC1-DB Contains SCP program listings for OS/VS1 and/or OS/VS2 as specified in the title. Microfiche SLSS - ORDER NO. SUBSCRIPTION ONLY

SJD2-2076

HUDLIST OS/VS1 MICROFICHE LISTING <u>- COMPONENT NUMBER</u> 5741-SC1-14 Contains SCP program listings for OS/VS1 and/or OS/VS2 as specified in the title. Microfiche SLSS - ORDER NO. SUBSCRIPTION ONLY

SJD 2-2077

<u>IBCOMPRS OS/VS1 MICROFICHE LISTING - COMPONENT NUMBER</u> <u>5741-SC1-IO - REL. 2.6</u> Contains SCP program listings for OS/VS1 and/or OS/VS2 as specified in the title. Microfiche SLSS - ORDER NO. SUBSCRIPTION ONLY

SJD 2-20 78

IBCDASDI MICROFICHE LISTING - COMPONENT NUMBER 5741-SC1-II Contains SCP program listings for OS/VS1 and/or OS/VS2 as specified in the title. Microfiche SLSS - ORDER NO. SUBSCRIPTION ONLY

SJD2-2079

CAPRTEL MICROFICHE LISTING - COMPONENT NUMBER 5741-SC1-12 Contains SCP program listings for OS/VS1 and/or OS/VS2 as specified in the title. Microfiche SLSS - ORDER NO. SUBSCRIPTION ONLY

SJD2-2080

<u>IEHOASDR OS/VS1 MICROFICHE LISTING - COMPONENT NUMBER</u> 5741-SC1-U0 Contains SCP program listings for OS/VS1 and/or OS/VS2 as specified in the title. Microfiche SLSS - ORDER NO. SUBSCRIPTION ONLY

SJD2-2081

<u>IBHLOSUP OS/VS1 MICROFICHE LISTING - COMPONENT NUMBER</u> <u>5741-SC1-U1</u> Contains SCP program listings for OS/VS1 and/or OS/VS2 as specified in the title. Microfiche Microfiche SLSS - ORDER NO. SUBSCRIPTION ONLY

SJD 2-20 82

<u>IERATLAS OS/VS1 MICROFICHE LISTING - COMPONENT NUMBER</u> <u>5741-SC1-UF</u> Contains SCP program listings for OS/VS1 and/or OS/VS2 as specified in the title. Microfiche SLSS - ORDER NO. SUBSCRIPTION ONLY

SJD2-2084

SJD 2-2085

COS4 CRJE OS/VS1 MICROFICHE LISTING - COMPONENT NUMBER 5741-SC1-OA Contains SCP program listings for OS/VS1 and/or OS/VS2 as specified in the title. Microfiche SLSS - ORDER NO. SUBSCRIPTION ONLY

OS/VS1 COMPONENT NO. 5741-SC1-U6, IEBCOPY, LISTINGS 5741-SC1-U6 Solutions SCP program listings for OS/VS1 and/or OS/VS2 as specified in the title.

SJD2

Microfiche SLSS - ORDER NO. SUBSCRIPTION ONLY

SJD2-2086 <u>OS/VS1 COMPONENT NO.</u> 5741-SC1-U7, <u>IEBGENER</u>, <u>LISTINGS</u> Contains SCP program listings for OS/VS1 and/or OS/VS2 as specified in the title. Microfiche SLSS - ORDER NO. SUBSCRIPTION ONLY SJD2-2087 <u>IEBUPDTE OS/VS1 MICROFICHE LISTING - COMPONENT NUMBER</u>

IEBUPDIE OS/VS1 MICROFICHE LISTING - COMPONENT NUMBER 5741-SC1-U8 Contains SCP program listings for OS/VS1 and/or OS/VS2 as specified in the title. Microfiche SLSS - ORDER NO. SUBSCRIPTION ONLY

SJD2-2088 <u>IEBPTPCH 05/VS1 MICROFICHE LISTING - COMPONENT NUMBER</u> <u>5741-SC1-UA</u> Contains SCP program listings for 05/VS1 and/or 0S/VS2 as specified in the title. Microfiche SLSS - ORDER NO. SUBSCRIPTION ONLY

SJD2-2089

OS/VS1 COMPONENT NO. 5741-SC1-UK, IEBCOMPR LISTINGS Contains SCP program listings for OS/VS1 and/or OS/VS2 as specified in the title. Microfiche SLSS - ORDER NO. SUBSCRIPTION ONLY

SJD2-2090

22090 <u>IEBISAM OS/VS1 MICROFICHE LISTING - COMPONENT NUMBER</u> <u>5741-SC1-UH</u> Contains SCP program listings for OS/VS1 and/or OS/VS2 as specified in the title. Microfiche SLSS - ORDER NO. SUBSCRIPTION ONLY

SJD2-2091

2-2091 IEBDG OS/VS1 MICROFICHE LISTING 5741-SC1-UJ Contains SCP program listings for OS/VS1 and/or OS/VS2 as specified in the title. Microfiche SLSS - ORDER NO. SUBSCRIPTION ONLY

SJD2-2092

2-2092 <u>IEHMOVE OS/VS1 MICROFICHE LISTING</u> <u>5741-SCL-UC</u> Contains SCP program listings for OS/VS1 and/or OS/VS2 as specified in the title. Microfiche SLSS - ORDER NO. SUBSCRIPTION ONLY

SJD2-2094

SMF 05/VS1 MICROFICHE LISTING <u>COMPONENT NUMBER - 5741-SC1-02</u> Contains SCP program listings for OS/VS1 and/or OS/VS2 as specified in the title. Microfiche SLSS - ORDER NO. SUBSCRIPTION ONLY

SJD2-2096

OS/VS1 COMPONENT, NO. 5741-SC1-U3, <u>IEHPROGM LISTINGS</u> Contains SCP program listings for OS/VS1 and/or OS/VS2 as specified in the title. Microfiche SLSS - ORDER NO. SUBSCRIPTION ONLY

SJD2-2097

<u>OS/VS1 COMPONENT NO. 5741-SC1-UD IEHINITT, LISTINGS</u> Contains SCP program listings for OS/VS1 and/or OS/VS2 as specified in the title. Microfiche SLSS - ORDER NO. SUBSCRIPTION ONLY

SJD2-2098 OS/VS1 COMPONENT NO. 5741-SC1-UE, IEHSTATR LISTINGS Contains SCP program listings for OS/VS1 and/or OS/VS2 as specified in the title. Microfiche SLSS - ORDER NO. SUBSCRIPTION ONLY

SJD2-2099

-2099 CATALOG OS/VS1 MICROFICHE LISTING 5741-SC1-D3 Contains SCP program listings for OS/VS1 and/or OS/VS2 as specified in the title. Microfiche SLSS - ORDER NO. SUBSCRIPTION ONLY SJD2

SJD 2-21 00 2100 PASSWORD PROTECT <u>OS/VS1 MICROFICHE LISTING</u> <u>COMPONENT NUMBER</u> <u>-</u><u>5741-SC1-DC</u> Contains SCP program listings for OS/VS1 and/or OS/VS2 as specified in the title. Microfiche SLSS - ORDER NO. SUBSCRIPTION ONLY SJD2-2101 TAPE ERP/VES OS/VS1 MICROFICHE LISTING 5741-SC1-CC REL. 3.1 Contains SCP program listings for OS/VS1 and/or OS/VS2 as specified in the title. Microfiche SLSS - ORDER NO. SUBSCRIPTION ONLY SJD2-2102 IEBEDIT OS/VS1 MICROFICHE LISTING Contains SCP program listings for OS/VS1 and/or OS/VS2 as specified in the title. Microfiche SLSS - ORDER NO. SUBSCRIPTION ONLY SJD2-2105 <u>RES (REMOTE ENTRY SYSTEM) RELEASE 2 - PROGRAM NUMBER</u> <u>5741-SCI-BB - REL. 2.6</u> Contains SCP program listings for OS/VS1 and/or OS/VS2 as specified in the title. Microfiche SLSS - ORDER NO. SUBSCRIPTION ONLY STD2-2106 CONVSI <u>5741-SC1-18 MDPRPDMP (EDIT-UTILITY PRINT DUMP)</u> Contains SCP program listings for OS/VS1 and/or OS/VS2 as specified in the title. Microfiche SLSS - ORDER NO. SUBSCRIPTION ONLY STD 2-21 07 <u>REMOTE ENTRY SERVICE ACCOUNT FACILITY RELEASE 2 - PROGRAM</u> <u>NO. 5741-SCI-BC - REL. 2.6</u> Contains SCP program listings for OS/VS1 and/or OS/VS2 as specified in the title. Microfiche SLSS - ORDER NO. SUBSCRIPTION ONLY SJD2-2108 3505/3525 RDR/PCH (READER/PUNCH) - PROGRAM NUMBER 5741-SC1-DD Contains SCP program listings for OS/VS1 and/or OS/VS2 as specified in the title. Microfiche SLSS - ORDER NO. SUBSCRIPTION ONLY SJD2-2110 SILU OS/VS1 5741-SC1-CP EX F/P SIMULATOR - REL. 2.6 Contains SCP program listings for OS/VS1 and/or OS/VS2 as specified in the title. Microfiche SLSS - ORDER NO. SUBSCRIPTION ONLY SJD2-2111 <u>NO. 5741-SC1-C8 - REL. 2.6</u> Contains SCP program listings for OS/VS1 and/or OS/VS2 as specified in the title. Microfiche SLSS - ORDER NO. SUBSCRIPTION ONLY SJD2-2112 <u>S7V31 DES MICROFICHE ASSEMBLY LISTINGS - PROGRAM NUMBER</u> <u>5741-SC1-10</u> Contains SCP program listings for OS/VS1 and/or OS/VS2 as specified in the title. Microfiche SLSS - ORDER NO. SUBSCRIPTION ONLY SJD 2- 2113 Contains SCP program listings for OS/VS1 and/or OS/VS2 as specified in the title. Microfiche SLSS - ORDER NO. SUBSCRIPTION ONLY SJD2-2114 -2114 OS/VS1 IDCAMS MICROFICHE ASSEMBLY LISTINGS, 5741-SCI-DK Contains SCP program listings for OS/VS1 and/or OS/VS2 as specified in the title. Microfiche SLSS - ORDER NO. SUBSCRIPTION ONLY SJD2-2115

OS/VS1 5741-SC1-DF SENECA-3890 DOC. PROCESSOR PROGRAM LISTINGS Contains SCP program listings for OS/VS1 and/or OS/VS2 as specified in the title. Microfiche SLSS - ORDER NO. SUBSCRIPTION ONLY

SJD2-2116 OS/VS1 5741-SC1-DL SHARKS-3886 OCR PROG. LISTINGS Contains SCP program listings for OS/VS1 and/or OS/VS2 as specified in the title. Microfiche SLSS - ORDER NO. SUBSCRIPTION ONLY

- SJD2-2117 OS/VS1 SYSTEM MODULE STATUS PROGRAM LISTINGS This microfiche contains the system module status for OS/VS1 Release 2.6. Microfiche SLSS - ORDER NO. SUBSCRIPTION ONLY
- SJD2-2118 OS/VE1 VSAM, COMPONENT NO. 5741-SC1-DE LISTINGS Contains SCP program listings for OS/VS1 and/or OS/VS2 as specified in the title. Microfiche SLSS - ORDER NO. SUBSCRIPTION ONLY
- SJD2-2119 OS/VS1 DSS, COMPONENT NO. 5741-SC1-10 LISTINGS COntains SCP program listings for OS/VS1 and/or OS/VS2 as specified in the title. Microfiche SLSS - ORDER NO. SUBSCRIPTION ONLY
- SJD2-2121 OS/VS1 POWER WARNING FEATURE, COMPONENT NO. 5741-SC10-E Contains SCP program listings for OS/VS1 and/or OS/VS2 as specified in the title. Microfiche SLSS - ORDER NO. SUBSCRIPTION ONLY
- SJD2-2122 OS/VS1 ISSP, COMPONENT NO. 5741-SC1-BK LISTINGS Contains SCP program listings for OS/VS1 and/or OS/VS2 as specified in the title. Microfiche SLSS - ORDER NO. SUBSCRIPTION ONLY
- SJD2-2124 OS/VS1 TCAM, COMPONENT NO. 5741-SC1-21 LISTINGS Contains SCP program listings for OS/VS1 and/or OS/VS2 as specified in the title. Microfiche SLSS - ORDER NO. SUBSCRIPTION ONLY
- SJD2-2128 OS/VS1 REL. 03.1 PROG. LISTINGS, COMPONENT NO. 5741-SC1-S1 CONTAINS SCP program listings for OS/VS1 and/or OS/VS2 as specified in the title. Microfiche SLSS - ORDER NO. SUBSCRIPTION ONLY
- SJD2-2129 O<u>S/VS1 5741-SC1-19 IMCOSJOD - ASSEMBLER PROG. LISTINGS</u> CONTAINS SCP program listings for OS/VS1 and/or OS/VS2 as specified in the title. Microfiche SLSS - ORDER NO. SUBSCRIPTION ONLY
- SJD2-2134 OS/VS1 REL. 03.1 PROG. LISTINGS, COMPONENT NO. 5741-SC1-0C OS/VS1 Release 03.1 Microfiche listings of component 5741-SC1-0C for use by all subscribers. Microfiche SLSS - ORDER NO. SUBSCRIPTION ONLY
- SJD2-2135 OS/VS1 5741-SC1-BL JOB LIST MGR ASSEMBLER PROG. LISTINGS Program listings of ICR Job List Manager OS/VS1 Rel. 3.0 Microfiche SLSS - ORDER NO. SUBSCRIPTION ONLY
- SJD2-2419 <u>SSP MODULES FOR OS/VS - RELEASE 3.1 LISTINGS - PROG. NO.</u> <u>5744-BA2</u> Contains SCP program listings for OS/VS1 and/or OS/VS2 as specified in the title. Microfiche SLSS - ORDER NO. SUBSCRIPTION ONLY
- GJD2-4002 <u>370 DOS BTAM, MICROFICHE LISTING, PROG. NO. 370N-CQ-469</u> Contains Type I DOS program listings as specified in the title. Microfiche

SLSS - ORDER NO. SUBSCRIPTION ONLY

-4106 3704/5 EMULATOR PRPO P85004 SIX BIT TRANSCODE - PROGRAM NUMBER 5799-AGA This PRPO provides for decoding Six Bit Transcode control characters and performing standard BSC control functions. Also included is the capability of accumulating a special CRC for Six Bit Transcode and the capability for Transparent Mode operation. Sisc. ODDED NO. SUBCONTREVE CONT LJD2-4106 SLSS - ORDER NO. SUBSCRIPTION ONLY LJD2-4107 3705/4 EP PRPO P85007 SPECIAL START-STOP - PROGRAM NUMBER 5799-AGK 5799-AGK This PRPQ provides for support of special start-stop equipment. Operation is in half-duplex mode at 1200 bits/second. Data is transparent; there is no checking for control characters. The Reverse Channel Feature is supported in conjunction with a hardware RPQ to the 3705. Microfiche SLSS - ORDER NO. SUBSCRIPTION ONLY GJD2-4112 <u>3705 USASCII TRNASPARENCY</u> (PRPO P85003) MICROFICHE, <u>PROC. NO. 5799-AFZ</u> Contains program listings as specified in the title. Microfiche SLSS - ORDER NO. SUBSCRIPTION ONLY SJD2-4120 DOS/VS SSP MODULES, LISTINGS - PROG. NO. 5747-AJ2 Contains SCP program listings for DOS/VS as specified in the title. Microfiche SLSS - ORDER NO. SUBSCRIPTION ONLY SJD2-4121 NCP MODULES FOR OS/VS - LISTINGS - PROG. NO. 5744-BA2 Contains SCP program listings for OS/VS1 and/or OS/VS2 as specified in the title. Microfiche SLSS - ORDER NO. SUBSCRIPTION ONLY SJD2-4122 DOS/VS NCP LISTINGS - PROG. NO. 5747-AJ2 Contains SCP program listings for DOS/VS as specified in the title. Microfiche SLSS - ORDER NO. SUBSCRIPTION ONLY SJD2-4200 -4200 <u>TOOLS LIST OS/VS2</u> <u>OS/VS2 RELEASE 2.0</u> Contains SCP program listings for OS/VS1 and/or OS/VS2 as specified in the title. Microfiche SLSS - ORDER NO. SUBSCRIPTION ONLY SJD 2-4201 OS/VS2 <u>RELEASE</u> 02.0 <u>SYSTEM CROSS</u> <u>REFERENCE</u> <u>SAMPLE</u> <u>SYSGEN INDEX</u> <u>Contains SCP</u> program listings for OS/VS1 and/or OS/VS2 as specified in the title. Microfiche SLSS - ORDER NO. SUBSCRIPTION ONLY SJD 2- 42 30 ^{42,30} OS<u>/VS2 RELEASE 020 JES2 5752-SC1-BH</u> Contains SCP program listings for OS/VS1 and/or OS/VS2 as specified in the title. Microfiche SLSS - ORDER NO. SUBSCRIPTION ONLY SJD2-4240 OS/VS2 RELEASE 020 EXTERNAL WRITER 5752-SC1-B2 Contains SCP program listings for OS/VS1 and/or OS/VS2 as specified in the title. Microfiche SLSS - ORDER NO. SUBSCRIPTION ONLY SJD 2- 42 50 v2:50 OS/VS2 RELEASE 020 SCHED RESTART 5752-SC1-B3 Contains SCP program listings for OS/VS1 and/or OS/VS2 as specified in the title. Microfiche V CONDER NO CONCENTRATION OF CONTENTS SLSS - ORDER NO. SUBSCRIPTION ONLY SJD 2-4260 OS/VS2 <u>RELEASE 020 ALLOC/UNALLOCATE 5752-SC1-B4</u> Contains SCP program listings for OS/VS1 and/or OS/VS2 as specified in the title.

226

Microfiche

SLSS - ORDER NO. SUBSCRIPTION ONLY

SJD2-4270 Contains SCP program listings for OS/VS1 and/or OS/VS2 as specified in the title. Microfiche SLSS - ORDER NO. SUBSCRIPTION ONLY SJD2-4280 OS/VS2 RELEASE 020 INCTIATOR 5752-SC1-B6 Contains SCP program listings for OS/VS1 and/or OS/VS2 as specified in the title. MICROFICHE SLSS - ORDER NO. SUBSCRIPTION ONLY SJD2-4300 -4300 <u>OS/VS2 RELEASE 020 MSTR SCHLOR CMDS 5752-SC1-B8</u> Contains SCP program listings for OS/VS1 and/or OS/VS2 as specified in the title. Microfiche SLSS - ORDER NO. SUBSCRIPTION ONLY SJD 2-4310 Contains SCP program listings for OS/VS1 and/or OS/VS2 as specified in the title. Microfiche SLSS - ORDER NO. SUBSCRIPTION ONLY SJD2-4320 -4320 <u>OS/VS2 RELEASE 020 DASD ERP 5752-SC1-CA</u> Contains SCP program listings for OS/VS1 and/or OS/VS2 as specified in the title. Microfiche SLSS - ORDER NO. SUBSCRIPTION ONLY SJD2-4330 -4330 OS/VS2 <u>RELEASE 020 UNIT RECORD ERP 5752-SC1-CB</u> Contains SCP program listings for OS/VS1 and/or OS/VS2 as specified in the title. Microfiche SLSS - ORDER NO. SUBSCRIPTION ONLY STD2-4340 OS/VS2 RELEASE 020 TAPE ERP/VES 5752-SC1-CC Contains SCP program listings for OS/VS1 and/or OS/VS2 as specified in the title. Microfiche SLSS - ORDER NO. SUBSCRIPTION ONLY SJD2-4350 OS/VS2 <u>RELEASE 020 OBR/EREP/RDE 5752-SC1-CD</u> Contains SCP program listings for OS/VS1 and/or OS/VS2 as specified in the title. Microfiche SLSS - ORDER NO. SUBSCRIPTION ONLY SJD2-4360 OS/VS2 RELEASE 020 RMS 5752-SC1-CE Contains SCP program listings for OS/VS1 and/or OS/VS2 as specified in the title. Microfiche SLSS - ORDER NO. SUBSCRIPTION ONLY SJD2-4370 OS/VS2 <u>RELEASE 020 EXTEND SVC</u> ROUTER 5752-SC1-CF Contains SCP program listings for OS/VS1 and/or OS/VS2 as specified in the title. Microfiche SLSS - ORDER NO. SUBSCRIPTION ONLY SJD2-4380 OS/VS2 RELEASE 020 SVC 109 5752-SC1-CG Contains SCP program listings for OS/VS1 and/or OS/VS2 as specified in the title. Microfiche SLSS - ORDER NO. SUBSCRIPTION ONLY SJD2-4390 OS/VS2 RELEASE 020 VIRT STORAGE MAN 5752-SC1-CH Contains SCP program listings for OS/VS1 and/or OS/VS2 as specified in the title. Microfiche SLSS - ORDER NO. SUBSCRIPTION ONLY SJD2-4400 <u>OS/VS2 RELEASE 020 CONTENS SUPER VSR 5752-SC1-CJ</u> Contains SCP program listings for OS/VS1 and/or OS/VS2 as specified in the title. Microfiche SLSS - ORDER NO. SUBSCRIPTION ONLY

SJD2

SJD2-4410

OS/VS2 RELEASE 020 COMMUNICAT TASK 5752-SC1-CK Contains SCP program listings for OS/VS1 and/or OS/VS2 as specified in the title. Microfiche SLSS - ORDER NO. SUBSCRIPTION ONLY SJD2-4420 OS/VS2 RELEASE 020 TASK MAN 5752-SC1-CL Contains SCP program listings for OS/VS1 and/or OS/VS2 as specified in the title. Microfiche SLSS - ORDER NO. SUBSCRIPTION ONLY SJD2-4430 Contains SCP program listings for OS/VS1 and/or OS/VS2 as specified in the title. Microfiche SLSS - ORDER NO. SUBSCRIPTION ONLY SJD 2-4440 Contains SCP program listings for OS/VS1 and/or OS/VS2 as specified in the title. Microfiche SLSS - ORDER NO. SUBSCRIPTION ONLY SJD2-4450 -4450 OS/VS2 <u>RELEASE 020 MF/1 5752-SC1-C0</u> Contains SCP program listings for OS/VS1 and/or OS/VS2 as specified in the title. Microfiche SLSS - ORDER NO. SUBSCRIPTION ONLY SJD 2-4460 -4460 OS/VS2 <u>RELEASE 020 REAL STORAGE MAN 5752-SC1-CR</u> Contains SCP program listings for OS/VS1 and/or OS/VS2 as specified in the title. Microfiche SLSS - ORDER NO. SUBSCRIPTION ONLY SJD2-4470 05/V52 <u>RELEASE 020 REG CONTROL TASK 5752-SC1-CU</u> Contains SCP program listings for OS/VS1 and/or OS/VS2 as specified in the title. Microfiche SLSS - ORDER NO. SUBSCRIPTION ONLY SJTD 2-4480 Contains SCP program listings for OS/VS1 and/or OS/VS2 as specified in the title. Microfiche SLSS - ORDER NO. SUBSCRIPTION ONLY SJD2-4490 OS/VS2 RELEASE 020 AUX STORAGE MAN 5752-SC1-CW Contains SCP program listings for OS/VS1 and/or OS/VS2 as specified in the title. Microfiche SLSS - ORDER NO. SUBSCRIPTION ONLY SJD2-4500 Contains SCP program listings for OS/VS1 and/or OS/VS2 as specified in the title. Microfiche SLSS - ORDER NO. SUBSCRIPTION ONLY SJD2-4510 OS/VS2 <u>RELEASE</u> 020 <u>RASIX</u> <u>PART TREE</u> <u>S</u> <u>5752-SC1-CY</u> Contains SCP program listings for OS/VS1 and/or OS/VS2 as specified in the title. Microfiche SLSS - ORDER NO. SUBSCRIPTION ONLY SJD 2- 45 20 OS/VS2 RELEASE 020 MP RECONFIG 5752-SC1-CZ Contains SCP program listings for OS/VS1 and/or OS/VS2 as specified in the title. Microfiche SLSS - ORDER NO. SUBSCRIPTION ONLY STD2-4540 43540 05/V52 <u>RELEASE 020</u> <u>OVERLAY</u> <u>SUPER VSR 5752-SC1-C2</u> Contains SCP program listings for OS/VS1 and/or OS/VS2 as specified in the title. Microfiche SLSS - ORDER NO. SUBSCRIPTION ONLY

SJD2 SJD2-4550 -4550 OS<u>/VS2 RELEASE 020 IOS 5752-SC1-C3</u> Contains SCP program listings for OS/VS1 and/or OS/VS2 as specified in the title. Microfiche SLSS - ORDER NO. SUBSCRIPTION ONLY SJD2-4560 OS/VS2 <u>RELEASE 020 DIDOCS 5752-SC1-C4</u> Contains SCP program listings for OS/VS1 and/or OS/VS2 as specified in the title. Microfiche SLSS - ORDER NO. SUBSCRIPTION ONLY 45/U OS/VS2 RELEASE 020 SUPERVISOR CONTROL 5752-SC1-C5 Contains SCP program listings for OS/VS1 and/or OS/VS2 as specified in the title. Microfiche SJD2-4570 SLSS - ORDER NO. SUBSCRIPTION ONLY 5.02-4580 OS/VS2 <u>RELEASE</u> 020 <u>EXCP</u> 5752-SC1-C6 Contains SCP program listings for OS/VS1 and/or OS/VS2 as specified in the title. Microfiche SLSS - ORDER NO. SUBSCRIPTION ONLY SJD2-4590 -4590 OS<u>/VS2 RELEASE 020 FETCH 5752-SC1-C7</u> Contains SCP program listings for OS/VS1 and/or OS/VS2 as specified in the title. Microfiche SLSS - ORDER NO. SUBSCRIPTION ONLY SJD2-4600 OS/VS2 RELEASE 024 NIP 5752-SC1-C8 Contains SCP program listings for OS/VS1 and/or OS/VS2 as specified in the title. Microfiche SLSS - ORDER NO. SUBSCRIPTION ONLY SJD2-4610 (4610) 05/VS2 <u>RELEASE 020 IPL 5752-SC1-C9</u> Contains SCP program listings for OS/VS1 and/or OS/VS2 as specified in the title. Microfiche SLSS - ORDER NO. SUBSCRIPTION ONLY SJD2-4620 <u>05/VS2 RELEASE 020 BLOCK PROCESSOR LISTINGS, COMPONENT NO.</u> <u>5752-SCL-DA</u> Contains SCP program listings for OS/VS1 and/or OS/VS2 as specified in the title. Microfiche SLSS - ORDER NO. SUBSCRIPTION ONLY SJD2-4630

COMPONENT NO. 5752-SC1-DB Contains SCP program listings for OS/VS1 and/or OS/VS2 as specified in the title. Microfiche SLSS - ORDER NO. SUBSCRIPTION ONLY

SJD2-4640 COMPONENT NO. 5752-5CL-DC Contains SCP program listings for OS/VS1 and/or OS/VS2 as specified in the title. Microfiche SLSS - ORDER NO. SUBSCRIPTION ONLY

SJD2-4650 4650 <u>OS/VS2 RELEASE 020 3505/3525 READER PUNCH SUPPORT LISTINGS</u> <u>(5752-SC1-DD)</u> Contains SCP program listings for OS/VS1 and/or OS/VS2 as specified in the title. Fiche SLSS - ORDER NO. SUBSCRIPTION ONLY

SJD2-4660 05/VS2 <u>RELEASE 020 VSAM/VSAM CATALOG LISTINGS COMPONENT NO.</u> 5752-SC1-DE Contains SCP program listings for OS/VS1 and/or OS/VS2 as specified in the title. Microfiche SLSS - ORDER NO. SUBSCRIPTION ONLY

SJD2-4670 <u>OS/VS2 RELEASE 020 3890 DOCUMENT PROCESSOR LISTINGS,</u> <u>COMPONENT NO. 5752-SCI-DF</u> Contains SCP program listings for OS/VS1 and/or OS/VS2 as specified in the title. Microfiche

SJD2

SLSS - ORDER NO. SUBSCRIPTION ONLY

SJD 2-4680 GOS<u>VS2</u> <u>RELEASE</u> 020' <u>VBP</u> <u>LISTINGS</u> <u>COMPONENT NO. 5752-SC1-DG</u> Contains SCP program listings for OS/VS1 and/or OS/VS2 as specified in the title. Microfiche SLSS - ORDER NO. SUBSCRIPTION ONLY STD 2-4690 NO. 05/V52 <u>RELEASE 020</u> <u>CATALOG CONTROLLER 3</u> <u>LISTINGS, COMPONENT</u> <u>NO. 5752-SC1-DH</u> Contains SCP program listings for 0S/VS1 and/or 0S/VS2 as specified in the title. Microfiche SLSS - ORDER NO. SUBSCRIPTION ONLY SJD2-4700 -4/00 OS/VS2 RELEASE 020 WINDOW INTERCEPT LISTINGS, <u>COMPONENT No. 5752-SC-DJ</u> Contains SCP program listings for OS/VS1 and/or OS/VS2 as specified in the title. Microfiche SLSS - ORDER NO. SUBSCRIPTION ONLY SJD2-4710 05/VS2 RELEASE 020 ACCESS METHOD SERVICES COMPONENT NO. 5752-SC1-DK Contains SCP program listings for OS/VS1 and/or OS/VS2 as specified in the title. Microfiche SLSS - ORDER NO. SUBSCRIPTION ONLY SJD 2-47 20 -4720 OS/VS2 RELEASE 020 3886 OCR LISTINGS, COMPONENT NO. 5752-SC1-DL Contains SCP program listings for OS/VS1 and/or OS/VS2 as specified in the title. Microfiche SLSS - ORDER NO. SUBSCRIPTION ONLY SJD2-4730 CONTROL RELEASE 020 SAM LISTINGS, COMPONENT NO. 5752-SC1-DO Contains SCP program listings for OS/VS1 and/or OS/VS2 as specified in the title. Microfiche SLSS - ORDER NO. SUBSCRIPTION ONLY SJD2~4740 4740 05/V52 <u>RELEASE</u> 020 <u>OPEN/CLOSE/EOV LISTINGS, COMPONENT NO.</u> <u>5752-SC1-D1</u> Contains SCP program listings for OS/VS1 and/or OS/VS2 as specified in the title. Microfiche SLSS - ORDER NO. SUBSCRIPTION ONLY SJD2-4750 CONVS2 RELEASE 020 PAM LISTINGS, COMPONENT NO. 5752-SC1-D2 Contains SCP program listings for OS/VS1 and/or OS/VS2 as specified in the title. Microfiche SLSS - ORDER NO. SUBSCRIPTION ONLY SJD2-4770 Contains SCP program listings for OS/VS1 and/or OS/VS2 as specified in the title. Microfiche SLSS - ORDER NO. SUBSCRIPTION ONLY SJD2-4780 05/VS2 <u>RELEASE 020 OCR 5752-SC1D5</u> Contains SCP program listings for OS/VS1 and/or OS/VS2 as specified in the title. Microfiche SLSS - ORDER NO. SUBSCRIPTION ONLY SJD 2- 47 90 OS/VS2 RELEASE 020 MICE 5752-SC1D6 Contains SCP program listings for OS/VS1 and/or OS/VS2 as specified in the title. Microfiche SLSS - ORDER NO. SUBSCRIPTION ONLY SJD2-4800 -36003 <u>OS/VS2 RELEASE 020 DAM 5752-SC1-D7</u> Contains SCP program listings for OS/VS1 and/or OS/VS2 as specified in the title. Microfiche

SLSS - ORDER NO. SUBSCRIPTION ONLY

SJD2 SJD2-4810 OS/VS2 RELEASE 020 ISAM 5752-SC1D8 Contains SCP program listings for OS/VS1 and/or OS/VS2 as specified in the title. Microfiche SLSS - ORDER NO. SUBSCRIPTION ONLY SJD2-4820 -4820 O<u>S/V§2 RELEASE 020 GAM 5752-SC1G0</u> Contains SCP program listings for OS/VS1 and/or OS/VS2 as specified in the title. Microfiche SLSS - ORDER NO. SUBSCRIPTION ONLY SJD2-4830 OS/VS2 RELEASE 020 IBCDMPRS 5752-SC110 Contains SCP program listings for OS/VS1 and/or OS/VS2 as specified in the title. Microfiche SLSS - ORDER NO. SUBSCRIPTION ONLY SJD2-4840 -4840 O<u>S/VS2 RELEASE 020 IBCDASDI 5752-SC1-I1</u> Contains SCP program listings for OS/VS1 and/or OS/VS2 as specified in the title. Microfiche SLSS - ORDER NO. SUBSCRIPTION ONLY SJD2-4850 OS/VS2 <u>RELEASE 020 ICAPRTBL 5752-SC1-I2</u> Contains SCP program listings for OS/VS1 and/or OS/VS2 as specified in the title. Microfiche SLSS - ORDER NO. SUBSCRIPTION ONLY SJD2-4860 Solution of the second SLSS - ORDER NO. SUBSCRIPTION ONLY SJD2-4870 05/VS2 RELEASE 020 TSO TEST 5752-SC1-T1 Contains SCP program listings for OS/VS1 and/or OS/VS2 as specified in the title. Microfiche SLSS - ORDER NO. SUBSCRIPTION ONLY SJD2-4880 OS/VS2 <u>RELEASE 020 TSO UTILITIES 5752-SCIT2</u> Contains SCP program listings for OS/VS1 and/or OS/VS2 as specified in the title. Microfiche SLSS - ORDER NO. SUBSCRIPTION ONLY SJD2-4890 05/VS2 RELEASE 020 TSO TIOC 5752-SC1-T3 Contains SCP program listings for OS/VS1 and/or OS/VS2 as specified in the title. Microfiche SLSS - ORDER NO. SUBSCRIPTION ONLY SJD2-4900 OS/VS2 RELEASE 020 TSO SCHEDULER 5752-SC1-T4 Contains SCP program listings for OS/VS1 and/or OS/VS2 as specified in the title. Microfiche SLSS - ORDER NO. SUBSCRIPTION ONLY SJD2-4910 OS/VS2 RELEASE 020 LINK LOADGO PROMP 5752-SC1-T5 Contains SCP program listings for OS/VS1 and/or OS/VS2 as specified in the title. Microfiche SLSS - ORDER NO. SUBSCRIPTION ONLY SJD2-4920 05/VS2 RELEASE 020 TSO TCAM SUBROUTINES Contains SCP program listings for OS/VS1 and/or OS/VS2 as specified in the title. Microfiche - ORDER NO. SUBSCRIPTION ONLY SJD2-4930 OS/VS2 RELEASE 020 DEBPTPCH 5752-SC1-UA Contains SCP program listings for OS/VS1 and/or OS/VS2 as specified in the title. Microfiche SLSS - ORDER NO. SUBSCRIPTION ONLY

SJD 2-49 40 OS/VS2 RELEASE 020 IEHMOVE 5752-SC1-UC Contains SCP program listings for OS/VS1 and/or OS/VS2 as specified in the title. Microfiche SLSS - ORDER NO. SUBSCRIPTION ONLY SJD 2-49 50 -950 OS/VS2 RELEASE 020 IEHINITT 5752-SC1-UD Contains SCP program listings for OS/VS1 and/or OS/VS2 as specified in the title. Microfiche SLSS - ORDER NO. SUBSCRIPTION ONLY SJD 2-4960 -960 OS<u>/VS2 RELEASE 020 IEHSTATE 5752-SC1-UE</u> Contains SCP program listings for OS/VS1 and/or OS/VS2 as specified in the title. Microfiche SLSS - ORDER NO. SUBSCRIPTION ONLY SJD2-4970 -49/0 OS/VS2 <u>RELEASE 020 IEHATLAS 5752-SC1-UF</u> Contains SCP program listings for OS/VS1 and/or OS/VS2 as specified in the title. Microfiche SLSS - ORDER NO. SUBSCRIPTION ONLY SJD 2-4980 OS/VS2 RELEASE 020 IEBTCRIN 5752-SC1-UG Contains SCP program listings for OS/VS1 and/or OS/VS2 as specified in the title. Microfiche SLSS - ORDER NO. SUBSCRIPTION ONLY SJD 2-4990 OS/VS2 <u>RELEASE</u> 020 <u>IEBISAM</u> 5752-SC1-UH Contains SCP program listings for OS/VS1 and/or OS/VS2 as specified in the title. Microfiche SLSS - ORDER NO. SUBSCRIPTION ONLY SJD2-5000 OS/VS2 RELEASE 020 IEBDG 5752-SC1-UJ Contains SCP program listings for OS/VS1 and/or OS/VS2 as specified in the title. Microfiche SLSS - ORDER NO. SUBSCRIPTION ONLY SJD2-5010 -SUIU OS/VS2 <u>RELEASE 020 IEBCOMPR 5752-SC1-UK</u> Contains SCP program listings for OS/VS1 and/or OS/VS2 as specified in the title. Microfiche SLSS - ORDER NO. SUBSCRIPTION ONLY SJD2-5020 OS/VS2 RELEASE 020 IEHUCAT 5752-SC1-UY Contains SCP program listings for OS/VS1 and/or OS/VS2 as specified in the title. Microfiche SLSS - ORDER NO. SUBSCRIPTION ONLY SJD 2- 50 30 -5030 OS/VS2 <u>RELEASE</u> 020 <u>IEHDASDR 5752-SC1-U0</u> Contains SCP program listings for OS/VS1 and/or OS/VS2 as specified in the title. Microfiche SLSS - ORDER NO. SUBSCRIPTION ONLY SJD2-5040 OS/VS2 RELEASE 020 IEBLIST 5752-SC1-U2 Contains SCP program listings for OS/VS1 and/or OS/VS2 as specified in the title. Microfiche SLSS - ORDER NO. SUBSCRIPTION ONLY SJD 2- 50 50 SOVS2 <u>RELEASE 020 IEHPROGM 5752-SC1-U3</u> Contains SCP program listings for OS/VS1 and/or OS/VS2 as specified in the title. Microfiche - ORDER NO. SUBSCRIPTION ONLY SJD2-5060 OS/VS2 <u>RELEASE 020 IEBCOPY 5752-SC1-U6</u> Contains SCP program listings for OS/VS1 and/or OS/VS2 as specified in the title. Microfiche - ORDER NO. SUBSCRIPTION ONLY

SJD2

SJD2-5070 OS/VS2 <u>RELEASE 020 IEBGENER 5752-SC1-U7</u> Contains SCP program listings for OS/VS1 and/or OS/VS2 as specified in the title. Microfiche SLSS - ORDER NO. SUBSCRIPTION ONLY SJD2-5080 OS/VS2 <u>RELEASE 020 IEBUPDTE 5752-SC1-U8</u> Contains SCP program listings for OS/VS1 and/or OS/VS2 as specified in the title. Microfiche SLSS - ORDER NO. SUBSCRIPTION ONLY SJD2-5090 OS/VS2 <u>RELEASE 020 IEBEDIT 5752-SC1U9</u> Contains SCP program listings for OS/VS1 and/or OS/VS2 as specified in the title. Microfiche SLSS - ORDER NO. SUBSCRIPTION ONLY SJD2-5110 Contains SCP program listings for OS/VS1 and/or OS/VS2 as specified in the title. Microfiche SLSS - ORDER NO. SUBSCRIPTION ONLY SJD2-5120 OS/VS2 RELEASE 020 SMF SCHEDULER 5752-SC1-00 Contains SCP program listings for OS/VS1 and/or OS/VS2 as specified in the title. Microfiche SLSS - ORDER NO. SUBSCRIPTION ONLY SJD2-5130 OS/VS2 MAPPING MACROS 5752-SC1-01 OS/VS2 RELEASE 2.0 Contains SCP program listings for OS/VS1 and/or OS/VS2 as specified in the title. Microfiche SLSS - ORDER NO. SUBSCRIPTION ONLY SJD2-5140 OS/VS2 RELEASE 020 SMF 5752-SC1-02 Contains SCP program listings for OS/VS1 and/or OS/VS2 as specified in the title. Microfiche SLSS - ORDER NO. SUBSCRIPTION ONLY SJD2-5150 OS/VS2 RELEASE 020 ASSEMBLER XF 5752-SC1-03 Contains SCP program listings for OS/VS1 and/or OS/VS2 as specified in the title. Microfiche SLSS - ORDER NO. SUBSCRIPTION ONLY SJD2-5160 OS/VS2 <u>RELEASE 020 LINKAGE EDITOR 5752-SC1-04</u> Contains SCP program listings for OS/VS1 and/or OS/VS2 as specified in the title. Microfiche SLSS - ORDER NO. SUBSCRIPTION ONLY SJD2-5170 Contains SCP program listings for OS/VS1 and/or OS/VS2 as specified in the title. Microfiche SLSS - ORDER NO. SUBSCRIPTION ONLY SJD2-5180 Contains SCP program listings for OS/VS1 and/or OS/VS2 as specified in the title. Microfiche SLSS - ORDER NO. SUBSCRIPTION ONLY SJD2-5190 OS/VS2 RELEASE 020 GSP 5752-SC1-07 Contains SCP program listings for OS/VS1 and/or OS/VS2 as specified in the title. Microfiche SLSS - ORDER NO. SUBSCRIPTION ONLY SJD2-5200 -5200 <u>OS/VS2 RELEASE 020 CHK PT/RESTART</u> <u>5752-SC1-09</u> Contains SCP program listings for OS/VS1 and/or OS/VS2 as specified in the title. Microfiche SLSS - ORDER NO. SUBSCRIPTION ONLY SJD3

SJD2-5210 OS/VS2 RELEASE 020 DSS 5752-SC1-10 Contains SCP program listings for OS/VS1 and/or OS/VS2 as specified in the title. Microfiche SLSS - ORDER NO. SUBSCRIPTION ONLY SJD 2- 52 20 05/VS2 <u>RELEASE</u> 020 <u>GTF</u> 5752-SC1-11 Contains SCP program listings for OS/VS1 and/or OS/VS2 as specified in the title. Microfiche SLSS - ORDER NO. SUBSCRIPTION ONLY SJD2-5230 OS/VS2 <u>RELEASE 020 AMASPZAP 5752-SC1-12</u> Contains SCP program listings for OS/VS1 and/or OS/VS2 as specified in the title. Microfiche SLSS - ORDER NO. SUBSCRIPTION ONLY SJD 2- 52 40 05/V52 <u>RELEASE 020 AMDPRDMP 5752-SC1-13</u> Contains SCP program listings for OS/VS1 and/or OS/VS2 as specified in the title. Microfiche SLSS - ORDER NO. SUBSCRIPTION ONLY SJD2-5250 OS/VS2 <u>RELEASE 020 AMBLIST 5752-SC1-14</u> Contains SCP program listings for OS/VS1 and/or OS/VS2 as specified in the title. Microfiche SLSS - ORDER NO. SUBSCRIPTION ONLY SJD 2- 52 60 Contains SCP program listings for OS/VS1 and/or OS/VS2 as specified in the title. Microfiche SLSS - ORDER NO. SUBSCRIPTION ONLY SJD2-5270 52/00 <u>OS/VS2 RELEASE 020 AMAPTFLE 5752-SC1-16</u> Contains SCP program listings for OS/VS1 and/or OS/VS2 as specified in the title. Microfiche SLSS - ORDER NO. SUBSCRIPTION ONLY SJD2-5280 5280 05/VS2 <u>RELEASE</u> 020 <u>AMDPRDMP/EDIT</u> 5752-SC1-18 Contains SCP program listings for OS/VS1 and/or OS/VS2 as specified in the title. Microfiche SLSS - ORDER NO. SUBSCRIPTION ONLY SJD2-5290 -5290 05/V52 <u>RELEASE 020 BTAM 5752-SC1-20</u> Contains SCP program listings for OS/VS1 and/or OS/VS2 as specified in the title. Microfiche SLSS - ORDER NO. SUBSCRIPTION ONLY SJD2-5300 -3300 OS/VS2 <u>RELEASE 020 TCAM 5752-SC1-21</u> Contains SCP program listings for OS/VS1 and/or OS/VS2 as specified in the title. Microfiche SLSS - ORDER NO. SUBSCRIPTION ONLY SJD2-5320 05/VS2 <u>RELEASE 020 VTCAM 5752-Sc1-23</u> Contains SCP program listings for OS/VS1 and/or OS/VS2 as specified in the title. Microfiche SLSS - ORDER NO. SUBSCRIPTION ONLY -5530 <u>OS/VS2 RELEASE 020 SMP 5752-Sc1-30</u> Contains SCP program listings for OS/VS1 and/or OS/VS2 as specified in the title. Microfiche SJD2-5330 Microfiche SLSS - ORDER NO. SUBSCRIPTION ONLY SJD3-0003 PTF NO. 5745-01555 PROGRAM NUMBER 5745-SC-EML COMPONENT OF SBOF-6440 Included are PTF's 5745-01555-A

Microfiche Available via SLSS under BOF. SJD3

SJD3-1000
 PTF NO.
 5745-01403-3
 PROGRAM NUMBER 5745-SC-ASM COMPONENT OF SBOF-6440

 This PTF is a fix generated by the group having maintenance
 control of the program component mentioned in the title. Microfiche Available via SLSS under BOF.

SJD3-1001

 PTF NO.
 5745-00426-3
 PROGRAM NUMBER 5745-SC-ASM COMPONENT OF SBOF-6440

 This PTF is a fix generated by the group having maintenance control of the program component mentioned in the title.
 Microfiche Available via SLSS under BOF.

SJD3-1002

 PTF NO.
 5745-00430-3
 PROGRAM NUMBER 5745-SC-ASM COMPONENT OF SBOF-6440

 This PTF is a fix generated by the group having maintenance control of the program component mentioned in the title. Microfiche
 NUMBER 5745-SC-ASM SOF-6440
 Microfiche Available via SLSS under BOF.

SJD3-1003

 PTF FOR SC-ASM/5745-01405-3
 COMP OF SB0F-6440

 This PTF is a fix generated by the group having maintenance control of the program component mentioned in the title.
 SJD3-2005
 Microfiche Available via SLSS under BOF.

SJD3-1004

This PTF FOR SC-ASM/5745-01406-3 COMP OF SBOF-6440 This PTF is a fix generated by the group having maintenance control of the program component mentioned in the title. Microfiche Available via SLSS under BOF.

SJD3-1006

This PTF is a fix generated by the group having maintenance control of the program component mentioned in the title. Microfiche Available via SLSS under BOF.

SJD3-1009

DOS/VS PTF COMP OF SBOF-6440 PROGRAM ID 5745 Included is PTF number 5745-01410-3. Microfiche Available via SLSS under BOF.

SJD3-1011

DOS/VS PTF COMP OF SBOF-6440 PROGRAM ID 5745 Included is PTF number 5745-01412-3. Microfiche Available via SLSS under BOF.

SJD3-2001

DOSAVS PTF LISTINGS COMPONENT OF SBOF-6440 PROGRAM ID 5745 Included are PTF numbers: 5745-01334-3 5745-01216-3 5745-01379-3 5745-01203-3 5745-01265-3 5745-01367-3 5745-01957-3 5745-01348-3 5745-01381-3 5745-01388-3 5745-01382-3 5745-01811-3 5745-01352-3 Microfiche

STD3-2002

DOS/VS PTF LISTINGS COMPONENT OF SBOF-6440 PROGRAM ID 5745 Included are PTF numbers: 5745-00257-3 5745-00272-3 5745-00272-3 5745-00279-3 5745-00295-3 5745-00315-3 5745-00321-3 5745-00322-3 5745-00323-3 5745-00323-3 5745-01237-A 5745-01245-3 5745-01994-3 Microfiche

Available via SLSS under BOF.

Available via SLSS under BOF.

GL21

SJD3-2004 DOS/VS PTF COMPONENT OF SBOF-6440 PROGRAM ID 5745 This group of microfiche cards contains PTF's: 5745-02126-A 5745-02134-3 5745-02144-3 5745-02161-3 5745-02171-3 5745-02210-3 5745-02225-3 5745-02230-3 5745-02248-3 5745-02250-3 5745-02251-3 5745-02262-3 5745-02265-3 5745-02268-3 5745-02274-3 5745-09028-3 5745-09029-3 5745-09031-3 5745-09034-3 5745-09035-3 5745-09036-3 5745-09037-3 Microfiche Available via SLSS under BOF.
 DOS/VS
 PTF
 COMPONENT OF
 SBOF-6440
 PROGRAM
 ID
 5745

 This group of microfiche contains
 PTF's:
 5745-2054-3
 5745-1285-A
 5745-3074-3

 5745-2054-3
 5745-1323-3
 5745-3074-3
 5745-3090-3
 5745-2058-3
 5745-3090-3

 5745-2058-3
 5745-1331-3
 5745-3090-3
 5745-3090-3
 5745-2058-3
 5745-3090-3
 5745-2062-3 5745-2078-3 5745-2086-3 5745-1878-3 5745-1897-3 5745-1916-3 5745-3100-3 5745-3102-3 5745-3110-3 5745-3112-3 5745-2091-3 5745-2092-3 5745-1977-3 5745-1982-3 5745-3113-3 5745-3118-3 5745-2094-3 5745-2095-3 5745-2096-A 5745-1985-3 5745-1987-3 5745-1995-3 5745-3125-3 5745-3143-3 5745-3153-3 5745-2096-A 5745-2113-3 5745-2155-3 5745-2249-3 5745-3009-3 5745-3012-3 5745-3154-3 5745-3155-3 5745-3022-3 5745-3304-3 5745-2269-3 5745-3041-3 5745-3063-3 5745-3317-3 5745-3334-3 5745-9030-3 Microfiche Available via SLSS under BOF. SJD 3-2006
 DOS/VS
 PTF
 COMPONENT
 OF
 SBOF
 6440
 PROGRAM
 ID
 5745

 5745-02263-3
 5745-03417-3
 5745-03205-3
 5745-03205-3
 5745-03206-3

 5745-03389-3
 5745-02097-3
 5745-03386-3
 5745-03386-3
 5745-03386-3
 5745-0932-A 5745-02301-3 5745-01836-3 5745-01814-3 5745-03331-3 5745-02298-3 5745-03033-3 5745-03314-3 5745-02299-3 5745-03158-3 5745-03310-3 5745-02299-3 5745-03310-3 5745-02321-3 5745-03426-3 5745-03169-3 5745-03426-3 5745-03169-3 5745-03425-3 5745-02313-3 5745-03222-3 5745-02281-3 5745-03222-3 5745-03318-3 5745-03378-3 5745-03318-3 5745-03048-3 Mi crofiche Microfiche Available via SLSS under BOF. SJD3-2007 DOS/VS PTF COMPONENT OF SBOF 6440 PROG. ID 5745 Contains PTF's: 5745-01986-3 5745-03422-3 5745-02006-3 5745-03424-3 5745-02139-3 5745-03441-3 5745-02295-3 5745-03441-3 5745-02295-3 5745-039039-3 5745-02331-3 5745-02342-3 5745-02346-3 5745-03397-3 5745-03414-3 Microfiche Available via SLSS under BOF. SJD3-2751 DOS/VS PTF COMPONENT OF SBOF-6440 PROGRAM ID 5745-SC-BTM Microfiche listing for DOS/VS 5745-SC-BTM, PTF No. 5745-01604. Microfiche Available via SLSS under BOF. GL21-9071 -9071 <u>IBM 2501 CARD READER, MODELS A AND B RPQ FEATURES</u> This publication describes two RPQ features; i.e. second stacker and 51/80 column card features. To use this publication effectively, the reader must be familiar with the operations of the standard IBM 2501 Models A1, A2, B1, and B2. The operations of the 2501 Models A1 and A2 are described in the publication, IBM SYSTEM/360 MODEL 20, 2501 CARD READER, Form A26-5892. The operations of the 2501 Models B1 and B2 are described in the publication, IBM 2501 MODELS B1 AND B2, COMPONENT DESCRIPTION AND OPERATING PROCEDURES, Form A21-9026. Systems Reference Library Manual, 16 pages 360,370//14//2501/

GL21-9225 <u>IBM 7460-4 STUB CARD READER RPQ EE7595</u> INSTALLATION <u>MANUAL-- PHYSICAL PLANNING</u> This manual provides the dimensions, weight, power requirements, operating and non-operating environment, heat output, and a plan view for the IBM 7460 Model 4 Stub Card Reader. Reader. Manual, 4 pages //15//7460/

GL22-6936

-6936 IBM 2914 SWITCHING UNIT MODEL 1, RPQ 880882, CUSTOM FEATURE: INSTALLATION MANUAL - PHYSICAL PLANNING This manual contains physical planning data necessary to install the IBM 2914 Switching Unit Model 1. The planning requirements of this unit are subject to modification by engineering developments. In any multiple-equipment installation, specifications for the most critical unit must be met. Manual, 22 pages //15//2914/

GL22-6937

-6937 <u>SYSTEM/360 AND SYSTEM/370 CUSTOM FEATURE DESCRIPTION:</u> <u>2914 SWITCHING UNIT MODEL 1 - RP0 880882</u> This publication describes the organizational, functional, and operational characteristics of the IBM 2914 Switching Unit Model 1, which attaches to the IBM System/360 Models 25, 30, 40, 44, 50, 65, 67, 75, and 85. Attachment to a System/360 is via the standard System/360 I/O interface of a soluctor or multiplace channel of a selector or multiplexer channel. Manual, 19 pages 360,370//14//2914/

GL22-6979

-6979 <u>IBM 2947 MODEL 4 CHECK COLLECTION CONTROLLER (RPQ 888264)</u> <u>FUNCTIONAL CHARACTERISTICS - REFERENCE MANUAL</u> This publication describes the overall functions, organization, and operation of the IBM 2947 Model 4 Check Collection Controller. Information concerning reader-sorter and printer operations with the required definitions for initialization data, sort control words, printer control and formatting data, and sense and status data are provided. Although generally the information is written to an audience level of a systems engineer, it may be of interest to anyone seeking information about the general characteristics and operation of the 2947 Model 4. In particular, the information required to supplement the Assembly facility User's Guide (LC28-6689) in writing assembly language user programs for the 2947 Model 4 is provided. The reader is assumed to have an understanding of banking data processing and a basic knowledge of the IBM

The reader 15 assumed to have an understanding of banking data processing and a basic knowledge of the IBM 1419 Model 1 Magnetic Character Reader and the IBM 1403 Model N1 Printer as described in IBM 1219 Reader Sorter, II 1419 Magnetic Character Reader (GA24-1499), and IBM 1403 Printer Component Description (GA24-3073). This information is subject to engineering development modification IBM

modification. Systems Library Manual, 68 pages 360,370//14//2947/

 GL22-6982
 SQC7-1948

 IBM 2947 CHECK COLLECTION CONTROLLER MODEL 4 (RPQ 888264)
 DOS/V

 INSTALLATION MANUAL PHYSICAL PLANNING
 This

 This manual contains all physical planning data necessary to install the IBM 2947-4 Check Collection Controller.
 Micro NOT &

 If a unit is to be installed in conjunction with a computer system, specifications for the most critical unit must be met. Similarly, units installed in conjunction with the 2947-4 require specifications to be met for the most critical unit in the installation.
 SQC7-1949

 Data follows the same format and uses the same standardized symbols as IBM System/360 Installation Manual Physical Planning (GC22-6820).
 Morce Manual, 6 pages
 NOT #

GL22-7015

-7015 <u>IBM 7441-1/1980-9 CUSTOM TERMINAL FUNCTIONAL CHARACTERISTICS</u> <u>OPERATING PROCEDURES AND PHYSICAL PLANNING</u> This manual describes the operations, controls and special features of the IBM 7441 Buffered Terminal Control (Model 1) and the IBM 1980 Buffered Terminal (Model 9). The communciations facilities that can be used with the teleprocessing terminal are described. Appendixes containing the physical planning specifications, RPQ numbers, a glossary of terms, terminal service procedures, a problem identification chart and character coding are provided. provided. Manual, 52 pages 360,370//14//7441,1980/

GL22-7025 2914 STORAGE CONTROL INTERFACE SWITCH MODEL 2 (RPO 8P0290) PRODUCT DESCRIPTION AND PHYSICAL PLANNING This publication provides systems engineers with both introductory and reference information about the IBM 2914. introductory and reference information about the IBM 2914. It includes the characteristics, operation, and physical planning information about the 29144, an operator-controlled facility for switching storage devices of the IBM System/360 Model 195 and System/370 Models 115 through 195. Manual, 28 pages 360,370//14//2914/

GL24-3570

-3570 <u>IBM 2946 TERMINAL CONTROL SUBSYSTEM</u> <u>COMPONENT DESCRIPTION AND OPERATING GUIDE</u> This reference publication describes the IBM 2946 Terminal Control Subsystem used with an IBM Programmed Airlines Reservations System (PARS), or equivalent. Subsystem components are: IBM 2946 Terminal Control Unit Model 1 and 2, and 4 (RPQ 810480, RPQ 810491, and RPQ 810555), IBM 4505 Model 22 Keyboard (RPQ 860019), IBM 4505 Model 23 Video Display (RPQ 860016), and IBM 1980 Model C24 Printer (RPQ 888126). Presented for reservations system planners, programmers, and terminal operators are: unit descriptions, line control, message formats, operator controls, and operating procedures. For reservations system operation and terminology, refer to PARS Terminal User's Guide A09-6160, available through the local sales representative. Manual, 32 pages 360, 370//14//2946, 4505/

GL24-3571

-3571 <u>IBM 2946 TERMINAL CONTROL SUBSYSTEM INSTALLATION MANUAL</u> <u>PHYSICAL PLANNING</u> This publication provides physical planning information for the IBM 2946 Terminal Control Unit Models 1, 2, and 4 (RP2 810480, RPQ 810491, and RPQ 810555), and associated input/output units used in an IBM Programmed Airlines Reservation System (PARS): IBM 4505 Model 22 Keyboard (RPQ 860019), IBM 4505 Model 23 Video Display (RPQ 860160, IBM 1980 Model C24 Printer (RPQ 888126), and IBM 7411 Model 1 Remote Terminal Control Unit (RPQ 8K0142). Included are physical specifications and cable, electrical, and environmental requirements.

environmental requirements. For related publications, see IBM System/360 and System/370 Bibliography, GA22-6822. Manual, 20 pages //15//2946/

GL24-3618

2956 MODEL 8 CARD READER RPQ 810582 CUSTOM UNIT DESCRIPTION AND PHYSICAL PLANNING The 2956 Model 8 Card Reader is a punched card input (manual) to the IBM 3270 information display system. This Manual mils Manual describes the 2956 Model 8-its operation and physical planning. The reader should have a basic knowledge of punched cards and the IBM 3277 Display Station. Manual, 8 pages //14//2956/

SQC7-1938

DOS/VS DISK ERP 5745-SC-DKE DOS/VS MICROFICHE RELEASE 2.9 This manual is equivalent to SYC7-1938-1. Microfiche NOT AVAILABLE UNDER SLSS

DOS/VS JCL 5745-SC-JCL DOS/VS MICROFICHE RELEASE 2.9 This manual is equivalent to SYC7-1948-1. Microfiche NOT AVAILABLE UNDER SLSS

DOS/VS LIBRARIAN 5745-SC-LBR DOS/VS MICROFICHE RELEASE 2.9 This manual is equivalent to SYC7-1949-1. Microfiche NOT AVAILABLE UNDER SLSS

DOS/VS LINKAGE EDITOR 5745-SC-LNK DOS/VS MICROFICHE RELEASE 2.9 This manual is equivalent to SYC7-1950-1. Microfiche NOT AVAILABLE UNDER SLSS

SOC7-1954

DOS/VS PDAIDS 5745-SC-PDA DOS/VS MICROFICHE RELEASE 2.8 This manual is equivalent to SYC7-1954-1. Microfiche NOT AVAILABLE UNDER SLSS

SQC7-1956

DOS/VS POWER 5745-SC-PWR DOS/VS MICROFICHE RELEASE 2.9 This manual is equivalent to SYC7-1956-1. Microfiche NOT AVAILABLE UNDER SLSS

SQC7

SQC7-1958 DOS/VS RMSR 5745-RMS DOS/VS MICROFICHE RELEASE 2.9 This manual is equivalent to SYC7-1958-1. Microfiche NOT AVAILABLE UNDER SLSS SQC7-1963 DOS/VS VSAM 5745-SC-VSM DOS/VS MICROFICHE RELEASE 2.8 This manual is equivalent to SYC7-1963-1. Microfiche NOT AVAILABLE UNDER SLSS

SQC7-1964 <u>DOS/VS</u> <u>DOS</u> <u>DISTRIBUTION</u> <u>PROG.</u> <u>5745-SC-DIS</u> <u>DOS/VS</u> <u>MICROFICHE</u> <u>RELEASE</u> <u>2.9</u> This manual is equivalent to SYC7-1964-1. Microfiche NOT AVAILABLE UNDER SLSS

SQC7-1965 <u>DOS/VS MICROFICHE INDEX DOS/VS MICROFICHE</u> <u>RELEASE 2.8</u> This manual is equivalent to SYC7-1965-1. Microfiche NOT AVAILABLE UNDER SLSS

SQD2-2000 <u>OS/VS1 RELEASE 2 5741-SC1-C1 - IPL</u> This manual is equivalent to SJD2-2000-1. Microfiche NOT AVAILABLE UNDER SISS

SQD2-2001 <u>OS/VS1 RELEASE 2 5741-SC1-C3 - IOS</u> This manual is equivalent to SJD2-2001-1. Microfiche NOT AVAILABLE UNDER SLSS

SQD2-2002 <u>OS/VS1 RELEASE 2 5741-SC1-C5 - SUPERVISOR</u> This manual is equivalent to SJD2-2002-1. Microfiche NOT AVAILABLE UNDER SLSS

- SQD2-2009 <u>OS/VS1 RELEASE 2 5741-SC1-00</u> - <u>SCHEDULER</u> This manual is equivalent to SJD2-2009-1. Microfiche NOT AVAILABLE UNDER SLSS
- SQD2-2010 OS/VS1 <u>RELEASE 2 5741-SC1-CB - UNIT RECORD</u> This manual is equivalent to SJD2-2010-1. Microfiche NOT AVAILABLE UNDER SLSS
- SQD2-2014 <u>OS/VS1 RELEASE 2 5741-SC1-B0</u> - JECS This manual is equivalent to SJD2-2014-1. Microfiche NOT AVAILABLE UNDER SLSS
- SQD2-2015 <u>OS/VS1 RELEASE 2 5741-SC1-B1</u> - <u>INPUT STREAM</u> <u>CTL.</u> This manual is equivalent to SJD2-2015-1. Microfiche NOT AVAILABLE UNDER SLSS
- SQD2-2016 OS/VS1 RELEASE 2 5741-SC1-B2 - OUTPUT STREAM CTL. This manual is equivalent to SJD2-2016-1. Microfiche NOT AVALLABLE UNDER SLSS
- SQD2-2017 <u>OS/VS1 RELEASE 2 5741-SC1-B3 - SYS RESTART</u> This manual is equivalent to SJD2-2017-1. Microfiche NOT AVAILABLE UNDER SLSS
- SQD2-2018 OS/VS1 <u>RELEASE 2</u> 5741-SC1-B4 - <u>ALLOCATION</u> This manual is equivalent to SJD2-2018-1. Microfiche NOT AVAILABLE UNDER SLSS
- SQD2-2019 <u>OS/VS1 RELEASE</u> 2 <u>5741-SC1-B5</u> <u>Q MANAGER</u> This manual is equivalent to SJD2-2019-1. Microfiche NOT AVAILABLE UNDER SLSS

SOD 2-20 20 OS/VS1 RELEASE 2 5741-SC1-B6 - INITIATOR This manual is equivalent to SJD2-2020-1. Microfiche NOT AVAILABLE UNDER SLSS SQD 2- 20 21 OS/VS1 RELEASE 2 5741-SC1-B7 - TERMINATION This manual is equivalent to SJD2-2021-1. Microfiche NOT AVAILABLE UNDER SLSS SOD 2-20 22 <u>OS/VS1 RELEASE 2 5741-SC1-B8 - COMMANDS</u> This manual is equivalent to SJD2-2022-1. Microfiche NOT AVAILABLE UNDER SLSS SQD 2- 20 23 OS/VS1 RELEASE 2 5741-SC1-B9 - INTERPRETER This manual is equivalent to SJD2-2023-1. Microfiche NOT AVAILABLE UNDER SLSS SQD 2- 20 24 -2024 <u>CS/V51</u> <u>RELEASE</u> 2 <u>5741-SC1-BD</u> - <u>RESTART PROCESS</u> This manual is equivalent to <u>SJD2-2024-1</u>. Microfiche NOT AVAILABLE UNDER SLSS SQD2-2025 OS/VS1 RELEASE 2 5741-SC1-BE - SYST LOG This manual is equivalent to SJD2-2025-1. Microfiche NOT AVAILABLE UNDER SLSS SQD2-2027 05/VS1 <u>RELEASE</u> 2 <u>5741-SC1-BF</u> - <u>MSI</u> This manual is equivalent to <u>SJD2-2027-1</u>. Microfiche NOT AVAILABLE UNDER SLSS SQD2-2028 OS/VSI RELEASE 2 5741-SC1-17 - INCJOBQD This manual is equivalent to SJD2-2028-1. Microfiche NOT AVAILABLE UNDER SLSS SOD2-2030 OS/VS1 RELEASE 2 5741-SC1-C4 - DIDOCS This manual is equivalent to SJD2-2030-1. Microfiche NOT AVAILABLE UNDER SLSS SOD2-2031 OS/VS1 RELEASE 2 5741-SC1-G0 - GAM This manual is equivalent to SJD2-2031-1. Microfiche NOT AVAILABLE UNDER SLSS SQD2-20 32 OS/VS1 RELEASE 5741-SC1-07 - GSP This manual is equivalent to SJD2-2032-1. Microfiche NOT AVAILABLE UNDER SLSS SQD2-2033 OS/VS1 RELEASE 2 5741-SC1-CE - RMS This manual is equivalent to SJD2-2033-1. NOT AVAILABLE UNDER SLSS SOD 2- 20 34 $\frac{20.3\times}{100}$ <u>RELEASE</u> 2 <u>5741-SC1-03</u> <u>- ASSEMB XF</u> This manual is equivalent to SJD2-2034-1. Microfiche NOT AVAILABLE UNDER SLSS SQD 2-2038 COSTANT RELEASE 5741-SC1-CD - OBR/ERP/RDE This manual is equivalent to SJD2-2038-1. Microfiche NOT AVAILABLE UNDER SLSS SOD 2-20 41

OS/VS1 RELEASE 2 5741-SC1-11 - GTF This manual is equivalent to SJD2-2041-1. Microfiche NOT AVAILABLE UNDER SLSS

SQD2

SQD2-2043 OS/VS1 <u>RELEASE 2</u> 5741-SC1-13 - <u>HMDPRDMP</u> This manual is equivalent to SJD2-2043-1. Microfiche NOT AVAILABLE UNDER SLSS

- SQD2-2044 <u>OS/VS1 RELEASE 2</u> <u>5741-SC1-15</u> - <u>HMDSADMP</u> This manual is equivalent to SJD2-2044-1. Microfiche NOT AVAILABLE UNDER SLSS
- SQD2-2045 OS/VS1 <u>RELEASE</u> 2 5741-SC1-16 - <u>HMAPTFLE</u> This manual is equivalent to SJD2-2045-1. Microfiche NOT AVAILABLE UNDER SISS
- SQD2-2046 OS/VS1 <u>RELEASE</u> 2 5741-SC1-06 - OLTEP This manual is equivalent to SJD2-2046-1. Microfiche NOT AVAILABLE UNDER SLSS
- SQD2-2047 OS/VS1 <u>RELEASE</u> 5741-SC1-CF - <u>EXTENDED</u> SVC This manual is equivalent to SJD2-2047-1. Microfiche NOT AVAILABLE UNDER SLSS
- SQD2-2048 OS/VS1 <u>RELEASE</u> 5741-SC1-U2 - <u>IERLIST</u> This manual is equivalent to SJD2-2048-1. Microfiche NOT AVAILABLE UNDER SLSS
- SQD2-2049 OS/VS1 <u>RELEASE</u> 2 5741-SC1-20 - BTAM This manual is equivalent to SJD2-2049-1. Microfiche NOT AVAILABLE UNDER SLSS
- SQD2-2054 OS/VS2 <u>RELEASE</u> 5741-SC1-09 - <u>CHECK POINT</u> This manual is equivalent to SJD2-2054-1. Microfiche NOT AVAILABLE UNDER SLSS
- SQD2-2055 OS/VS2 <u>RELEASE</u> 5741-SC1-C7 - <u>FETCH</u> This manual is equivalent to SJD2-2055-1. Microfiche NOT AVAILABLE UNDER SLSS
- SQD2-2056 OS/VS1 <u>RELEASE 2 5741-SC1-C2</u> - <u>OVERLAY SUPER</u> This manual is equivalent to SJD2-2056-1. Microfiche NOT AVAILABLE UNDER SLSS
- SQD2-2057 OS/VS1 <u>RELEASE</u> 5741-SC1-D0 - SAM This manual is equivalent to SJD2-2057-1. Microfiche NOT AVAILABLE UNDER SISS
- SQD2-2058 OS/VS1 <u>RELEASE</u> 2 <u>5741-SC1-D1</u> - <u>EOV</u> This manual is equivalent to SJD2-2058-1. Microfiche NOT AVAILABLE UNDER SLSS
- SQD2-2059 <u>OS/VS1 RELEASE 2 5741-SC1-D2 - PAM</u> This manual is equivalent to SJD2-2059-1. Microfiche NOT AVAILABLE UNDER SLSS
- SQD2-2060 OS/VS1 RELEASE 2 5741-SC1-D4 - DADSM This manual is equivalent to SJD2-2060-1. Microfiche NOT AVAILABLE UNDER SISS

- SQD2-2061 <u>OS/VS1 RELEASE</u> 2 <u>5741-SC1-D6</u> - <u>MICR</u> This manual is equivalent to SJD2-2061-1. Microfiche NOT AVAILABLE UNDER SLSS
- SQD 2-2062 <u>OS/VS1 RELEASE</u> 2 <u>5741-SC1-D4</u> - DAM This manual is equivalent to SJD2-2062-1. MicrOfiche NOT AVAILABLE UNDER SLSS
- SQD2-2063 OS/VS1 <u>RELEASE</u> 2 5741-SC1-D8 - ISAM This manual is equivalent to SJD2-2063-1. Microfiche NOT AVAILABLE UNDER SLSS
- SQD2-2064 <u>OS/VS1 RELEASE 2</u> 5741-SC1-D9 - JAM This manual is equivalent to SJD2-2064-1. Microfiche NOT AVAILABLE UNDER SLSS
- SQD2-2068 OS/VS1 <u>RELEASE 2</u> 5741-SC1-04 - <u>LINK EDITOR</u> This manual is equivalent to SJD2-2068-1. Microfiche NOT AVAILABLE UNDER SLSS
- SQD2-2069 OS/VS1 <u>RELEASE</u> 2 5741-SC1-05 - LOADER This manual is equivalent to SJD2-2069-1. Microfiche NOT AVAILABLE UNDER SLSS
- SQD2-2074 OS/VS2 <u>RELEASE</u> 2 5741-SC1-SC1-DB - <u>INTERFACE</u> This manual is equivalent to SJD2-2074-1. Microfiche NOT AVAILABLE UNDER SLSS
- SQD 2-2076 OS/VS1 <u>RELEASE</u> 2 5741-SC1-14 - <u>HMBLIST</u> This manual is equivalent to SJD2-2076-1. Microfiche NOT AVAILABLE UNDER SLSS
- SQD2-2080 OS/VS1 <u>RELEASE</u> 2 5741-SC1-U0 - <u>IEHDASDR</u> This manual is equivalent to SJD2-2080-1. Microfiche NOT AVAILABLE UNDER SLSS
- SQD2-2084 OS/VS1 <u>RELEASE</u> 2 5741-SC1-0A - CRJE This manual is equivalent to SJD2-2084-1. Microfiche NOT AVAILABLE UNDER SLSS
- SQD2-2085 <u>OS/VS1 RELEASE</u> <u>5741-SC1-U6 - IEBCOPY</u> This manual is equivalent to SJD2-2085-1. Microfiche NOT AVAILABLE UNDER SLSS
- SQD2-2086 <u>OS/VS1 RELEASE</u> 2 5741-SC1-U7 - <u>IEBGENER</u> This manual is equivalent to SJD2-2086-1. Microfiche NOT AVAILABLE UNDER SLSS
- SQD2-2087 <u>OS/VS1 RELEASE</u> 2 5741-SC1-U8 - <u>IEBUPDTE</u> This manual is equivalent to SJD2-2087-1. Microfiche NOT AVAILABLE UNDER SLSS
- SQD2-2088 <u>OS/VS1 RELEASE</u> 2 <u>5741-SC1-UA</u> - <u>IEBPTPCH</u> This manual is equivalent to SJD2-2088-1. Microfiche NOT AVAILABLE UNDER SLSS
- SQD2-2089 OS/VS1 <u>RELEASE</u> 2 5741-SC1-UK - <u>IEBCOMPR</u> This manual is equivalent to SJD2-2089-1. Microfiche NOT AVAILABLE UNDER SLSS

SQD2-2090 05/VS1 <u>RELEASE</u> 2 5741-SC1-UA - <u>IEBISAM</u> This manual is equivalent to SJD2-2090-1. Microfiche NOT AVAILABLE UNDER SLSS SQD2-2091 OS/VS1 RELEASE 2 5741-SC1-U5 - IEBDG This manual is equivalent to SJD2-2091-1. Microfiche NOT AVAILABLE UNDER SLSS SOD2-2092 OS/VS1 <u>RELEASE</u> 2 5741-SC1-UC - <u>IEHMOVE</u> This manual is equivalent to SJD2-2092-1. Microfiche NOT AVAILABLE UNDER SLSS SOD2-2096 OS/VS1 RELEASE 5741-SC1-U3 - IEHPROGM This manual is equivalent to SJD2-2096-1. Microfiche NOT AVAILABLE UNDER SLSS SQD2-2097 2097 <u>RELEASE</u> 2 <u>5741-8C1-UD</u> <u>THINITT</u> This manual is equivalent to SJD2-2097-1. Microfiche NOT AVAILABLE UNDER SLSS SOD2-2099 2039 <u>RELEASE</u> 2 <u>5741-SC1-D3</u> <u>CATALOG</u> This manual is equivalent to SJD2-2099-1. Microfiche NOT AVAILABLE UNDER SLSS SOD2-2101 OS/VS1 <u>RELEASE</u> 2 <u>5741-SC1-CC</u> <u>TAPE ERP/VES</u> This manual is equivalent to SJD2-2101-1. Microfiche NOT AVAILABLE UNDER SLSS GO24-5090 OS/VS1 PLANNING AND USE GUIDE RELEASE 2.0, 2.6 Back issue of GC24-5090-1. Manual SLSS - ORDER NO. SUBSCRIPTION ONLY GO24-5093 OS/VS1 DEBUGGING GUIDE, RELEASE 2.0, 2.6 Back issue of GC24-5093-1. Manual SLSS - ORDER NO. SUBSCRIPTION ONLY GQ24-5094 05/V51 STORAGE ESTIMATES - RELEASE 2.0, 2.6 Back issue of GC24-5094-1. Manual SLSS - ORDER NO. SUBSCRIPTION ONLY GQ24-5095 DOS 6 DOS/VS TO OS/VS1 IMPLEMENTATION GUIDE OS/VS1 RELEASE 2.0 6 2.6 This manual is equivalent to GC24-5095-1. Manual SLSS - ORDER NO. SUBSCRIPTION ONLY GO26-3784 -3784 -3784 <u>OS/VS CHECKPOINT/RESTART OS/VS1 RELEASE 3.0 & 3.1 OS/VS2</u> <u>RELEASE 2.0</u> This manual is equivalent to GC26-3784-4. Manual, 88 pages SLSS - ORDER NO. SUBSCRIPTION ONLY GO26-3791 5791 SYSTEM GENERATOR REFERENCE This publication is equivalent to GC26-3791-1 and with TNL'S GN26-0762 and GN26-0764 is for use with OS/VS1 Release 2.0. Manual SLSS - ORDER NO. SUBSCRIPTION ONLY GQ26-3792 -3/92 <u>OS/VS2 SYSTEM GENERATION REFERENCE OS/VS2 RELEASE 1.6</u> This manual is equivalent to GC26-3792 Manual, 34 pages //34///5742 GO26-3819 -3819 05/YS <u>VSAM</u> <u>OPTIONS</u> FOR <u>ADVANCED</u> <u>APPLICATIONS</u> <u>OS/VS1</u> <u>RELEASE</u> <u>3.0 § 3.1</u> This manual is equivalent to GC26-3819-1. Manual GQ33

SLSS - ORDER NO. SUBSCRIPTION ONLY

GQ28-0604 05/V52 <u>STORAGE ESTIMATES</u> <u>OS/V52</u> <u>RELEASE</u> <u>2.0</u> This manual is equivalent to GC28-0604-2. Manual, 220 pages SLSS - ORDER NO. SUBSCRIPTION ONLY GQ28-0617 OS/VS ICL SERVICES This manual is equivalent to GC28-0617-01 and is for use with OS/VS1 Release 1 and VS2 Release 1. Manual, 96 pages SLSS - ORDER NO. SUBSCRIPTION ONLY GQ28-0632 063/VS2 <u>DEBUGGING GUIDE OS/VS2 RELEASE 2.0</u> This manual is equivalent to GC28-0632-1. Manual, 708 pages SLSS - ORDER NO. SUBSCRIPTION ONLY GQ28-0638 -0638 <u>OS/VS2 LOGREC ERROR RECORDING</u> <u>OS/VS2 RELEASE 1.0, 1.6 AND OS/VS1 RELEASE 2.0, 2.6</u> This manual is equivalent to GC28-0638-1. Manual, 37 pages //37///5742 GQ28-0645 OS/VS2 TSO TERMINAL USER'S GUIDE OS/VS2 RELEASE 2.0 This manual is equivalent to GC28-0645-1. Manual, 180 pages SLSS - ORDER NO. SUBSCRIPTION ONLY GO28-0646 05/V52 TSO COMMAND LANGUAGE REFERENCE OS/V52 RELEASE 2.0 This manual is equivalent to GC28-0646-1. Manual, 380 pages SLSS - ORDER NO. SUBSCRIPTION ONLY GQ28-0666 OS/VS1 OLTEP (COMPONENT NO. 5741-SC1-06) OS/VS1 RELEASE 3.0.3.1 This manual is equivalent to GC28-0666-01. Manual SLSS - ORDER NO. SUBSCRIPTION ONLY GQ28-6878 05/VS1 RES SYSTEM PROGRAMMERS GUIDE OS/VS1 RELEASE 3.0 This manual is equivalent to GC28-6878-1. Manual SLSS - ORDER NO. SUBSCRIPTION ONLY GQ30-2034 OS/VS TCAM PROGRAMMER'S GUIDE - PROGRAM NUMBER 5742-SC1-21 This manual is equivalent to GC30-2034-1 and is for use with OS/VS2 Release 1.0. Manual, 635 pages SLSS - ORDER NO. SUBSCRIPTION ONLY G033-5370 INTRODUCTION TO DOS/VS DOS/VS RELEASE 29 & 30 This manual is equivalent to GC33-5370-2. Manual SLSS - ORDER NO. SUBSCRIPTION ONLY GO33-5373 DS/VS SUPERVISOR & I/O MACROS DOS/VS RELEASE 29 & 30 This manual is equivalent to GC33-5373-2. Manual SLSS - ORDER NO. SUBSCRIPTION ONLY GO33-5376 DOS/VS SYSTEM CONTROL STATEMENTS DOS/VS RELEASE 29 & 30 This manual is equivalent to GC33-5376-1. Manual SLSS - ORDER NO. SUBSCRIPTION ONLY GO33-5378 DOS/VS OPERATING PROCEDURES DOS/VS RELEASE 29 & 30 This manual is equivalent to GC33-5378-1. Manual SLSS - ORDER NO. SUBSCRIPTION ONLY G033-5379 DOS/VS MESSAGES DOS/VS RELEASE 29 \$ 30 This manual is equivalent to GC33-5379-2. Manual SLSS - ORDER NO. SUBSCRIPTION ONLY

GQ33-5380 DOS/VS SERVICEABILITY AIDS DEBUGGING PROCEDURES DOS/VS DOS/VS SERVICEABILITY ALLS DEBUGGERS INCLUES AND AND A STREET AND A ST Manual SLSS - ORDER NO. SUBSCRIPTION ONLY GQ33-5382 DOS/VS UTILITIES ACCESS METHOD SERVICES DOS/VS RELEASE 29 $\frac{5}{20}$ This manual is equivalent to GC33-5382-2. Manual SLSS - ORDER NO. SUBSCRIPTION ONLY GQ33-5403 DOS/VS POWER/VS INSTALLATION & OPERATIONS DOS/VS RELEASE 30 This manual is equivalent to GC33-5403-1. Manual SLSS - ORDER NO. SUBSCRIPTION ONLY GO38-0110 OPERATORS LIBRARY, OS/VS1 (RES) REFERENCE, RELEASE 2.0, 2.6 Back issue of GC24-0110-2. Manual SLSS - ORDER NO. SUBSCRIPTION ONLY G038-0120 OPERATOR'S LIBRARY: 05/VS CONSOLE CONFIGURATIONS This manual is equivalent to GC38-0120-00 and is for use with 05/VS1 Release 1 and VS2 Release 1. Manual, 28 pages SLSS - ORDER NO. SUBSCRIPTION ONLY GQ38-0210 OPERATORS LIBRARY: OS/VS2 REFERENCE (JES2) OS/VS2 RELEASE 2.0 This manual is equivalent to GC38-0210-1. Manual, 176 pages SLSS - ORDER NO. SUBSCRIPTION ONLY G038-1001 OS/VS MESSAGE LIBRARY: VS1 SYSTEM MESSAGE, RELEASE 2.0, 2.6 Back issue of GC38-1001-1. Manual SLSS - ORDER NO. SUBSCRIPTION ONLY GQ38-1002 OS/VS MESSAGE LIBRARY: VS2 SYSTEM MESSAGES OS/VS2 RELEASE 2.0 This manual is equivalent to GC38-1002-2. Manual, 187 pages SLSS - ORDER NO. SUBSCRIPTION ONLY GO38-1003 OS/VS1 MESSAGE LIBRARY: SYSTEM CODES, RELEASE 2.0, 2.6 Back issue of GC38-1003-2. Manual SLSS - ORDER NO. SUBSCRIPTION ONLY GQ38-1004 DS/VS MESSAGE LIBRARY: ROUTING AND DESCRIPTOR CODES This manual is equivalent to GC38-1004-01 and is for use with OS/VS1 Release 1 and VS2 Release 1. Manual, 32 pages SLSS - ORDER NO. SUBSCRIPTION ONLY G038-1005 This manual is equivalent to GC38-1005-1 and is for use with OS/VS Release 1.0/1.6. Manual SLSS - ORDER NO. SUBSCRIPTION ONLY GO38-1006 This manual is equivalent to GC38-1006-01 and is for use with OS/VS1 Release 1 and VS2 Release 1. Manual SLSS - ORDER NO. SUBSCRIPTION ONLY GO38-1008 05/VS <u>MESSAGE LIBRARY: VS2</u> <u>SYSTEM CODES</u> <u>OS/VS</u> <u>RELEASE</u> 2.0 This manual is equivalent to GC38-1008-1. Manual, 187 pages SLSS - ORDER NO. SUBSCRIPTION ONLY G038-1010 OS/VS MESSAGE LIBRARY: VS1 RES RTAM AND ACCOUNT MESSAGES OS/VS1 RELEASE 3.0 This manual is equivalent to GC38-1010-1. Manual SLSS - ORDER NO. SUBSCRIPTION ONLY

SQ68

GQ61-0013 -0013 OS/VS1 DATA MANAGEMENT MACRO LOGIC FOR 1285/1287/1288 OS/VS2 RELEASE 1.0, 1.6 AND OS/VS1 1.0,2.0 RELEASE 2.6 This manual is equivalent to GY21-0013-1, GN21-5169 GN 21-7659. Manual, 30 pages SLSS - ORDER NO. SUBSCRIPTION ONLY 8064-5155 05/VS1 SUPERVISOR LOGIC - RELEASE 2.0, 2.6 Back issue of SY24-5155-1. Manual SLSS - ORDER NO. SUBSCRIPTION ONLY SQ64-5156 OS/VS1 I/O SUPERVISOR LOGIC - RELEASE 2.0, 2.6 Back issue of SY24-5156-1. Manual SLSS - ORDER NO. SUBSCRIPTION ONLY SQ64-5159 OS/VS1 CHECKPOINT/RESTART LOGIC - RELEASE 2.0, 2.6 Back issue of SY24-5159-1. SLSS - ORDER NO. SUBSCRIPTION ONLY SO64-5160 OS/VS1 IPL AND NIP LOGIC - RELEASE 2.0, 2.6 Back issue of SY24-5160-1. Manual SLSS - ORDER NO. SUBSCRIPTION ONLY SQ64-5161 -3161 JOB MANAGEMENT LOGIC - RELEASE 2.0, 2.6 Back issue of SY24-5161-1. Manual SLSS - ORDER NO. SUBSCRIPTION ONLY 5066-3785 -3785 OS/YE <u>OPEN/CLOSE/EOV LOGIC</u> This manual is equivalent to SY26-3785-01 and is for use with OS/VS1 Release 1 and VS2 Release 1. Manual, 242 pages SLSS - ORDER NO. SUBSCRIPTION ONLY SQ66-3787 <u>OS/VS DADSM LOGIC - OS/VS2 RELEASE 1.0, 1.6</u> <u>OS/VS1 RELEASE 2.0, 2.6</u> This manual is equivalent to SY26-3787-1. SLSS - ORDER NO. SUBSCRIPTION ONLY SQ66-3820 OS/VS2 CHECKPOINT RESTART LOGIC - OS/VS2 RELEASE 1.6 This manual is equivalent to SY26-3820-1. Manual SLSS - ORDER NO. SUBSCRIPTION ONLY SO66-3823 05/VS2 I/O SUPERVISOR LOGIC - OS/VS2 RELEASE 1.6 This manual is equivalent to SY26-3823-1. Manual SLSS - ORDER NO. SUBSCRIPTION ONLY SQ66-3839 OS/VS1 OPEN/CLOSE EOV LOGIC - COMPONENT NO. 5741-SC1-D1 OS/VS1 RELEASE 3.1 This manual is equivalent to SY26-3839-1. Manual SLSS - ORDER NO. SUBSCRIPTION ONLY SQ67-7239 OS/VS RECOVERY MANAGEMENT SUPPORT LOGIC OS/VS1 RELEASE 2.0, 2.6 OS/VS2 RELEASE 1.6 This manual is equivalent to SY27-7239-1. Manual SLSS - ORDER NO. SUBSCRIPTION ONLY SQ68-0605 OS/VS1 SYSTEM DATA AREAS - RELEASE 2.0, 2.6 Back issue of SY28-0605-1. Manual SLSS - ORDER NO. SUBSCRIPTION ONLY SQ68-0637 OS/VS2 OLTEP LOGIC - OS/VS2 RELEASE 1.0, 1.6 AND OS/VS1 RELEASE 1.0 This manual is equivalent to SY28-0637-1. Manual SLSS - ORDER NO. SUBSCRIPTION ONLY

S068-0639 The student is defined as a typist, secretary or card The student is defined as a cypice, scored, in punch operator. Upon completion of the text and having successfully performed the terminal exercises the student, depending upon the modules selected, should be able to use the TSO Command Language at a 2741 terminal to perform at least one or more of the following jobs: o Enter, save, and list coded source program statements. Modify the program after it has been entered. OS/VS2 SYS1 LOGREC ERROR RECORDING LOGIC OS/VS2 RELEASE 1.0, 1.6 AND OS/VS1 RELEASE 2.0, 2.6 This manual is equivalent to SY28-0639-1. Manual SLSS - ORDER NO. SUBSCRIPTION ONLY S068-0643 005/V52 <u>SERVICE AIDS LOGIC OS/V52 RELEASE 2.0</u> This manual is equivalent to SY28-1643-1. Manual, 314 pages SLSS - ORDER NO. SUBSCRIPTION ONLY Enter, save, and list data, (Names, Addresses, Part Numbers, etc.) Modify the data after it has been entered. 0 Enter, save, and list text. Modify the text after it has been entered. Produce a formatted output of an unformatted text SO68-0650 o OS/VS2 <u>TERMINAL MONITOR PROGRAM & SERVICE ROUTINES LOGIC</u> <u>OS/VS2 RELEASE 2.0</u> This manual is equivalent to SY28-0650-1. Manual, 187 pages SLSS - ORDER NO. SUBSCRIPTION ONLY entry. Terminal Oriented Self-study Text, 170 pages NOT AVAILABLE UNDER SLSS GR20-4260 -4260 INTRODUCTION TO VIRTUAL STORAGE IN SYSTEM/370 STUDENT TEXT This student text explains the concepts of dynamic relocation, dynamic address translation and virtual storage and it defines all related terminology. The student text describes a theoretical virgual storage system that is closely related to the implementation of OS/VS and DOS/VS, and it then describes how virtual storage is implemented in the OS/VS and DOS/VS systems on System/370. Sudent Text, 96 pages SLSS - ORDER NO. SUBSCRIPTION ONLY S068-0652 06/VS2 TSO COMMAND PROCESSOR LOGIC VOL IV OS/VS2 RELEASE 2.0 This manual is equivalent to SY28-0652-1. Manual, 187 pages SLSS - ORDER NO. SUBSCRIPTION ONLY 5068-6849 NO. 5741-SC1-BB OS/VS1 RELEASE 3.0,3.1 This manual is equivalent to SY28-6849-01. SR20-4438 Manual -4438 <u>CMS FOR PROGRAMMERS -- A PRIMER:</u> (VM/370) <u>TERMINAL-ORIENTED</u> <u>SELF-STUDY TEXT</u> This terminal oriented self-study text is intended to be an introduction to CMS the Conversational Monitor System for the programmer who performs the function of coding, testing, debugging, and documenting applications for data processing. It is assumed that the individual using this text already has a knowledge of a programming language (Assembler, COEDL, FORTRAN, or PL/I), an operating familiarity with the terminal to be used, and a VM/370 system with the terminal attached. SLSS - ORDER NO. SUBSCRIPTION ONLY 5073-8548 S348 OS/V52 TSO COMMAND PROCESSOR LOGIC VOL 2: EDIT OS/VS2 <u>RELEASE 2.0</u> This manual is equivalent to SY33-8548-1. Manual, 92 pages SLSS - ORDER NO. SUBSCRIPTION ONLY attached. The text is divided into 5 major areas: Gaining Access to VM/370 Creating and Maintaining Data Files Program Development and Execution Program Debugging SQ73-8551 DOS/VS SUPERVISOR LOGIC DOS/VS RELEASE 29 & 30 This manual is equivalent to SY33-8551-1. Manual SLSS - ORDER NO. SUBSCRIPTION ONLY Program Documentation The sections on Program Development and Program Debugging are futther divided according to the programming language SQ73-8555 selected. Manual, 128 pages NOT AVAILABLE UNDER SLSS DOS/VS IPL & JOB CONTROL LOGIC DOS/VS RELEASE 29 & 30 This manual is equivalent to SY33-8555-1. Manual SLSS - ORDER NO. SUBSCRIPTION ONLY SR20-4460 The system/370 OPERATOR'S REFERENCE GUIDE This manual is intended for System 370 operators of all levels and models. Topics include: problem determination chart, \$/370 5073-8562 DOS/VS LICCS VOL. 4, VSAM LOGIC DOS/VS RELEASE 29 & 30 This manual is equivalent to SY33-8562-1. Manual TOPLCS INCLUDE: Problem determination chart, S/370 general information, CPU manual procedures for Models 115 to 195, operator commands (for OS/VS1 and VS2, DOS/VS and POWER, VM 370, RES, etc.), IPL procedures for DOS/VS and OS/VS1 and VS2, I/O devices information (status and sense bytes, restart procedures, operating hints), and utilities information. Also provided are a glossary, bibliography, and index. SLSS - ORDER NO. SUBSCRIPTION ONLY S075-0003 05/VS <u>CATALOGUE MANAGEMENT LOGIC - COMPONENT NOS.</u> 5741 AND 5742-SC1-D3 - <u>OS/VS2 RELEASE 1.0 AND OS/VS1 1.0</u> This manual is equivalent to SY35-0003-1. and index. Manual, 268 pages 370//40/// Manual SLSS - ORDER NO. SUBSCRIPTION ONLY -4193
TSO COMMAND LANGUAGE FOR APPLICATION PROGRAMMERS - A PRIMER TERMINAL-ORIENTED SELF-STUDY TEXT
A subset of the TSO Command Language related to an applications programmer is presented in this text for use at a terminal by a student having a basic knowledge of FORTRAN, COBOL, or PL/1. The non-professional programmer (problem-solver) should use the ITF:PL/1, ITF:PASIC, or Code-and-Go FORTRAN texts. The teaching strategy is to guide the student through the entire task which he generally performs (create test data, write programs, compile and execute programs, and re-cycle as necessary). Provided for an application programmer who has used at least one programming language. He may or may not be familiar with the Operating System. Prerequisites:

A general knowledge of the higher-level programming language which will be used (FORTRAN, COBOL, or PL/1).
Availability of a terminal on-line to a TSO system. Terminal Oriented Self-study Text, 60 pages -4461 <u>INTRODUCTION TO DATA COMMUNICATIONS SYSTEMS STUDENT TEXT</u> This text provides introductory level information concerning data communications systems. Topics Include: Need for a communication based system, Elements and resources of TP systems, concepts of information flow, communication based applications, communication fundamentals and terminology (data link) control, modems, terminals, communications control units, 370x family of programmable communications controllers, concept of communication based programming consideration and techniques, system control programs and communication based access methods, and communication based system planning. Manual, 152 pages SR 20-4193 SR20-4461

Manual, 152 pages SLSS - ORDER NO. SUBSCRIPTION ONLY

SR 20-4194

A194 TSO COMMAND LANGUAGE FOR ADMINISTRATIVE APPLICATIONS A PRIMER: TERMINAL-ORIENTED SELF-STUDY TEXT The objective of this self-study modular terminal oriented text is to teach the student how to use the TSO Command Language, at an IBM 2741 terminal, for data entry and text editing.

GR29-0296

-0296 <u>IBM 3705 EMULATION - REFERENCE CARD</u> This reference summary will be updated from time to time; however, the basic documentation is the authoritative source and will be the first to reflect changes. Information herein is extracted from the Guide to Using the IBM 3704 Communications Controller Control Panel (GA27-3086), Guide to Using the IBM 3705 Communications Controller Control Panel (GA27-3087), IBM 3704 and 3705 Communications Controller Principles of Operation (GC30-3004), and the IBM 3704 and 3705 Program Reference Handbook (GY30-3012). Reference card, 8 pages //09//3704,3705/

GR29

STB8-0606 OS/VS2 DATA AREAS PROG. NO. 5752 OS/VS2 RELEASE 2.0 This manual is equivalent to SYB8-0606-01. Microfiche NOT AVAILABLE UNDER SLSS STC7-1932 -1932 DOS/VS ATTENTION ROUTINES 5745-SC-AIT DOS/VS MICROFICHE RELEASE 2.0 This manual is equivalent to SYC7-1932-0. Microfiche NOT AVAILABLE UNDER SLSS STC7-1933 -1933 DOS/VS ACCESS METHOD SERVICES 5745-SC-AMS DOS/VS MICROFICHE RELEASE 2.8 This manual is equivalent to SYC7-1933-0. Microfiche NOT AVAILABLE UNDER SISS STC7-1934 DOS/VS ASSEMBLER 5745-SC-ASM This manual is equivalent to SYC7-1934-0. Microfiche NOT AVAILABLE UNDER SLSS STC7-1937 DOS/VS DIRECT ACCESS METHOD 5745-SC-DAM DOS/VS MICROFICHE RELEASE 2.8 This manual is equivalent to SYC7-1937-0. Microfiche NOT AVAILABLE UNDER SLSS STC7-1938 DOS/VS DISK ERP 5745-SC-DKE DOS/VS MICROFICHE RELEASE 2.8 This manual is equivalent to SYC7-1938-0. Microfiche NOT AVAILABLE UNDER SLSS STC7-1939 -1939 DOS/VS DISPLAY OPERATOR CONSOLE 5745-SC-DOC DOS/VS MICROFICHE RELEASE 2.8 This manual is equivalent to SYC7-1939-0. Microfiche NOT AVAILABLE UNDER SLSS STC7-1943 DOS/VS MODEL 20 EMULATOR 5745-SC-E20 DOS/VS MICROFICHE RELEASE 2.8 This manual is equivalent to SYC7-1943-0. Microfiche NOT AVAILABLE UNDER SLSS STC7-1944 DOS/VS COMPILER I/O MODULES 5745-SC-IOM DOS/VS MICROFICHE RELEASE 2.8 This manual is equivalent to SYC7-1944-0. Microfiche NOT AVAILABLE UNDER SLSS STC7-1946 DOS/VS IPL AND BUFFER 5745-SC-IPL DOS/VS MICROFICHE RELEASE 2.8 This manual is equivalent to SYC7-1946-0. Microfiche NOT AVAILABLE UNDER SLSS STC7-1948 DOS/VS JCL 5745-SC-JCL DOS/VS MICROFICHE RELEASE 2.8 This manual is equivalent to SYC7-1948-0. Microfiche NOT AVAILABLE UNDER SLSS STC7-1949 DOS/VS <u>LIBRARIAN 5745-SC-LBR DOS/VS MICROFICHE RELEASE</u> 2.8 This manual is equivalent to SYC7-1949-0. Microfiche NOT AVAILABLE UNDER SLSS STC 7-1950 DOS/VS LINKAGE EDITOR 5745-SC-LNK DOS/VS MICROFICHE RELEASE 2.8 This manual is equivalent to SYC7-1950-0 Microfiche NOT AVAILABLE UNDER SLSS

STC7-1954 <u>DOS/VS PDAIDS 5745-SC-PDA DOS/VS MICROFICHE RELEASE</u> 2.9 This manual is equivalent to SYC7-1954-0. Microfiche NOT AVAILABLE UNDER SLSS STD2

STC7-1956 <u>DOS/VS POWER 5745-SC-PWR</u> This manual is equivalent to SYC7-1956-0. Microfiche NOT AVAILABLE UNDER SLSS

STC7-1958 <u>DOS/VS RMSR</u> <u>5745-SC-RMS DOS/VS MICROFICHE RELEASE</u> 2.8 This manual is equivalent to SYC7-1958-0. Microfiche NOT AVAILABLE UNDER SLSS

STC7-1962 <u>DOS/VS SYSTEM</u> <u>UTILITY PROG.</u> 5745-SC-UTL <u>DOS/VS</u> <u>MICROFICHE</u> <u>RELEASE 2.8</u> This manual is equivalent to SYC7-1962-0. Microfiche NOT AVAILABLE UNDER SLSS

STC7-1963 DOS/VS VSAM 5745-SC-VSM DOS/VS MICROFICHE RELEASE 2.8 This manual is equivalent to SYC7-1963-0. Microfiche NOT AVAILABLE UNDER SLSS

STC7-1964 DOS/VS DOS DISTRIBUTION PROG. 5745-SC-DIS DOS/VS MICROFICHE RELEASE 2.8 This manual is equivalent to SYC7-1964-0. Microfiche NOT AVAILABLE UNDER SLSS

STC7-1965 <u>DOS/VS MICROFICHE INDEX DOS/VS MICROFICHE</u> <u>RELEASE</u> 2.8 This manual is equivalent to SYC7-1965-0. Microfiche NOT AVAILABLE UNDER SLSS

STD2-2000 OS/VS1 <u>RELEASE</u> 1 <u>5741-SC1-C1</u> - <u>IPL</u> This manual is equivalent to SJD2-2000-0. Microfiche NOT AVAILABLE UNDER SLSS

STD2-2001 <u>OS/VS1 RELEASE</u> <u>5741-SC1-C3</u> <u>-</u> <u>IOS</u> This manual is equivalent to SJD2-2001-. Microfiche NOT AVAILABLE UNDER SLSS

STD2-2002 <u>OS/VS1 RELEASE</u> 5741-SC1-C5 - <u>SUPERVISOR</u> This manual is equivalent to SJD2-2002-0. Microfiche NOT AVAILABLE UNDER SLSS

STD2-2009 OS/VS1 RELEASE 1 5741-SC1-00 - SCHEDULER This manual is equivalent to SJD2-2009-0. Microfiche NOT AVAILABLE UNDER SLSS

STD2-2010 OS/VS1 <u>RELEASE</u> 5741-SC1-CB - <u>UNIT</u> <u>REC</u> <u>E</u> <u>R</u> This manual is equivalent to SJD2-2010-0. Microfiche NOT AVAILABLE UNDER SLSS

STD2-2014 <u>OS/VS1 RELEASE</u> 5741-SC1-B0 - JECS This manual is equivalent to SJD2-2014-0. Microfiche NOT AVAILABLE UNDER SLSS

STD 2-2015 OS/VS1 <u>RELEASE</u> <u>1</u> 5741-SC1-B1 - <u>INPUT</u> <u>STREAM</u> <u>CTRL</u> This manual is equivalent to SJD2-2015-0. Microfiche NOT AVAILABLE UNDER SLSS

STD2-2016 OS/VS1 RELEASE 5741-SC1-B2 - OUTPUT STR CTBL This manual is equivalent to SJD2-2016-0. Microfiche NOT AVAILABLE UNDER SLSS

STD2-2017 OS/VS1 <u>RELEASE</u> <u>1</u> 574<u>1-SC1-B3</u> - <u>SYS RESTART</u> This manual is equivalent to SJD2-2017-0. Microfiche NOT AVAILABLE UNDER SLSS STD2-2018 <u>OS/VS1 RELEASE 5741-SC1-B4 - ALLOCATION</u> This manual is equivalent to SJD2-2018-0. Microfiche NOT AVAILABLE UNDER SLSS

- STD2-2019 <u>OS/VS1 RELEASE 1 5741-SC1-B5 - Q MANAGER</u> This manual is equivalent to SJD2-2019-0. Microfiche NOT AVAILABLE UNDER SLSS
- STD2-2020 OS/VS1 <u>RELEASE</u> 5741-SC1-B6 - <u>INITIATOR</u> This manual is equivalent to SJD2-2020-0. Microfiche NOT AVAILABLE UNDER SLSS
- STD2-2021 <u>OS/VS1 RELEASE 1 5741-SC1-B7 - TERMINATION</u> This manual is equivalent to SJD2-2021-0. Microfiche NOT AVAILABLE UNDER SLSS
- STD2-2022 <u>OS/VS1 RELEASE 1</u> <u>5741-SC1-B8</u> - <u>COMMANDS</u> This manual is equivalent to SJD2-2022-0. Microfiche NOT AVAILABLE UNDER SLSS
- STD2-2023 OS/VS1 RELEASE 1 5741-SC1-B9 - INTERPRETER This manual is equivalent to SJD2-2023-0. Microfiche NOT AVAILABLE UNDER SLSS
- STD2-2024 OSVVS1 <u>RELEASE</u> 5741-SC1-BD - <u>RESTART PROCESS</u> This manual is equivalent to SJD2-2024-0. Microfiche NOT AVAILABLE UNDER SLSS
- STD2-2025 <u>OS/VS1 RELEASE 1 5741-SC1-BE - SYST LOG</u> This manual is equivalent to SJD2-2025-0. Microfiche NOT AVALLABLE UNDER SLSS
- STD2-2026 <u>OS/VS1 RELEASE</u> 5741-SC1-BP - WTP This manual is equivalent to SJD2-2026-0. Microfiche NOT AVAILABLE UNDER SLSS
- STD2-2027 <u>OS/VS1 RELEASE 5741-SC1-BG - MS1</u> This manual is equivalent to SJD2-2027-0. Microfiche NOT AVAILABLE UNDER SLSS
- STD2-2028 <u>OS/VS1 RELEASE</u> 5741-SC1-17 - IMCJOBQD This manual is equivalent to SJD2-2028-0. Microfiche NOT AVAILABLE UNDER SLSS
- STD2-2030 <u>OS/VS1 RELEASE</u> 1 <u>5741-SC1-C4</u> - <u>DIDOCS</u> This manual is equivalent to SJD2-2030-0. Microfiche NOT AVAILABLE UNDER SISS
- STD2-2031 <u>OS/VS1 RELEASE</u> <u>1</u> <u>5741-SC1-G0</u> <u>-</u> <u>GAM</u> This manual is equivalent to SJD2-2031-0. Microfiche NOT AVAILABLE UNDER SLSS
- STD2-2032 <u>OS/VS1 RELEASE 1 5741-SC1-07 - GSP</u> This manual is equivalent to SJD2-2032-0. Microfiche NOT AVAILABLE UNDER SLSS
- STD2-2033 OS/VS1 <u>RELEASE</u> 5741-SC1-CE - <u>RMS</u> This manual is equivalent to SJD2-2033-0. Microfiche NOT AVAILABLE UNDER SLSS

- STD2-2034 <u>OS/VS1 RELEASE 2 5741-SC1-03</u> - <u>ASSEMB XF</u> This manual is equivalent to SJD2-2034-0. Microfiche NOT AVAILABLE UNDER SLSS
- STD2-2038 <u>OS/VS1 RELEASE</u> 5741-SC1-CD - <u>OBR/EREP/RDE</u> This manual is equivalent to SJD2-2038-0. Microfiche NOT AVAILABLE UNDER SLSS
- STD2-2041 <u>OS/VS1 RELEASE 1 5741-SC1-11 - GTF</u> This manual is equivalent to SJD2-2041-0. Microfiche NOT AVAILABLE UNDER SLSS
- STD2-2042 <u>OS/VS1 RELEASE</u> <u>1</u> <u>5741-SC1-12</u> <u>- EMASPZAP</u> This manual is equivalent to SJD2-2042-0. Microfiche NOT AVAILABLE UNDER SLSS
- STD2-2043 <u>OS/VS1 RELEASE</u> <u>1</u> <u>5741-SC1-13</u> <u>- HMDPRDMP</u> This manual is equivalent to <u>SJD2-2043-0</u>. Microfiche NOT AVAILAELE UNDER SLSS
- STD2-2044 <u>OS/VS1 RELEASE 1 5741-SC1-15 - HMDSADMP</u> This manual is equivalent to SJD2-2044-0. Microfiche NOT AVAILABLE UNDER SLSS
- STD2-2045 <u>OS/VS1 <u>RELEASE</u> <u>1</u> 574<u>1-SC1-16</u> - <u>HMAPTFLE</u> This manual is equivalent to SJD2-2045-0. Microfiche NOT AVAILABLE UNDER SLSS</u>
- STD2-2046 <u>OS/VS1 RELEASE</u> <u>1</u> <u>5741-SC1-06</u> <u>-</u> <u>OLTEP</u> This manual is equivalent to SJD2-2046-0. Microfiche NOT AVAILABLE UNDER SLSS
- STD2-2047 <u>OS/VS1 RELEASE 1 5741-SC1-CF</u> - <u>EXT SVC</u> This manual is equivalent to SJD2-2047-0. Microfiche NOT AVAILARLE UNDER SLSS
- STD2-2048 <u>OS/VS1 RELEASE 5741-SC1-U2 - IEHLIST</u> This manual is equivalent to SJD2-2048-0. Microfiche NOT AVAILABLE UNDER SLSS
- STD2-2049 <u>OS/VS1 RELEASE</u> <u>1 5741-SC1-20</u> - <u>BRAM</u> This manual is equivalent to SJD2-2049-0. Microfiche NOT AVAILABLE UNDER SLSS
- STD 2-2051 OS/VS1 RELEASE 1 5741-SC1-D5 - OCR This manual is equivalent to SJD2-2051-0. Microfiche NOT AVAILABLE UNDER SLSS
- STD2-2053 <u>OS/VS1 RELEASE</u> <u>5741-SC1-UG - IEBTCRIN</u> This manual is equivalent to SJD2-2053-0. Microfiche NOT AVAILABLE UNDER SLSS This manual is equivalent to SJD2-2053-0.
- STD2-2054 <u>OS/VS1 RELEASE 1</u> 5741-SC1-09 - <u>CHKPT RESTART</u> This manual is equivalent to SJD2-2054-0. Microfiche NOT AVAILABLE UNDER SLSS
- STD2-2055 <u>OS/VS1 RELEASE</u> <u>5741-SC1-C7 - FETCH</u> This manual is equivalent to SJD2-2055-0. Microfiche NOT AVAILABLE UNDER SLSS

STD2-2056 <u>OS/VS1</u> <u>RELEASE</u> <u>5741-SC1-C2</u> - <u>OVERLAY</u> <u>SUPER</u> This manual is equivalent to SJD2-2056-0. Microfiche NOT AVAILABLE UNDER SLSS

- STD2-2057 <u>QS/VS1 RELEASE</u> <u>5741-SC1-D0 - SAM</u> This manual is equivalent to SJD2-2057-0. Microfiche NOT AVAILABLE UNDER SLSS
- STD2-2058 <u>OS/VS1 RELEASE 5741-SC1-D1 - OPEN/CLOSE EOV</u> This manual is equivalent to SJD2-2058-0. Microfiche NOT AVALLABLE UNDER SLSS
- STD2-2059 <u>OS/VS1 RELEASE 5741-SC1-D2 - PAM</u> This manual is equivalent to SJD2-2059-0. Microfiche NOT AVAILABLE UNDER SISS
- STD2-2060 <u>OS/VS1_RELEASE 5741-SC1-D4 - DADSM</u> This manual is equivalent to SJD2-2060-0. Microfiche NOT AVAILABLE UNDER SLSS
- STD2-2061 OS/VS1 <u>RELEASE</u> 5741-SC1-D6 - <u>MICR</u> This manual is equivalent to SJD2-2061-0. Microfiche NOT AVAILABLE UNDER SISS
- STD2-2062 OS/VS1 <u>RELEASE</u> 1 5741-SC1-D7 - DAM This manual is equivalent to SJD2-2062-0. Microfiche NOT AVAILABLE UNDER SLSS
- STD2-2063 OS/VS1 <u>RELEASE</u> 1 5741-SC1-D8 - <u>ISAM</u> This manual is equivalent to SJD2-2063-0. Microfiche NOT AVAILABLE UNDER SISS
- STD2-2064 <u>OS/VS1 RELEASE 1 5741-SC1-D9</u> - JAM This manual is equivalent to SJD2-2064-0. Microfiche NOT AVALLABLE UNDER SLSS
- STD2-2067 <u>OS/VS1 RELEASE</u> 1 <u>5741-SC1-CA</u> - <u>DASD/ERP</u> This manual is equivalent to SJD2-2067-0. Microfiche NOT AVAILABLE UNDER SLSS
- STD2-2068 <u>OS/VS1 RELEASE</u> 5741-SC1-04 - <u>LINK EDITOR</u> This manual is equivalent to SJD2-2068-0. Microfiche NOT AVAILABLE UNDER SLSS
- STD2-2069 <u>OS/VS1 RELEASE</u> 1 <u>5741-SC1-05</u> - <u>LOADER</u> This manual is equivalent to SJD2-2069-0. Microfiche NOT AVAILABLE UNDER SLSS
- STD2-2074 <u>OS/VS1 RELEASE</u> 5741-SC1-DB - JES COMPAT INT This manual is equivalent to SJD2-2074-0. Microfiche NOT AVAILABLE UNDER SLSS
- STD2-2076 <u>OS/VS1</u> <u>RELEASE</u> 5741-SC1-14 - <u>HMBLIST</u> This manual is equivalent to SJD2-2076-0. Microfiche NOT AVAILABLE UNDER SLSS
- STD2-2077 <u>OS/VS1</u> <u>RELEASE 1 5741-SC1-10 - IBCDMPRS</u> This manual is equivalent to SJD2-2077-0. Microfiche NOT AVAILABLE UNDER SLSS

STD2

STD2-2078 <u>OS/VS1 RELEASE</u> <u>1</u> <u>5741-SC1-I1</u> - <u>IBCDASDI</u> This manual is equivalent to SJD2-2078-0. Microfiche NOT AVAILABLE UNDER SLSS STD 2- 2079 OS/VS1 <u>RELEASE</u> 5741-SC1-I2 - <u>ICAPRTBL</u> This manual is equivalent to SJD2-2079-0. Microfiche NOT AVAILABLE UNDER SLSS STD 2-2080 2000 <u>S/VS1 RELEASE 5741-SC1-U0 - IEHDASDR</u> This manual is equivalent to <u>SJD2-2080-0</u>. Microfiche NOT AVAILABLE UNDER SLSS STD 2-2081 OS/VS1 <u>RELEASE</u> 1 5741-SC1-U1 - <u>IEHIOSUP</u> This manual is equivalent to SJD2-2081-0. Microfiche NOT AVAILABLE UNDER SLSS STD 2-2082 OS/VS1 RELEASE 5741-SC1-UF - IEHATIAS This manual is equivalent to SJD2-2082-0. Microfiche NOT AVAILABLE UNDER SLSS STD 2-2084 OS/VS1 <u>RELEASE</u> 5741-SC1-OA - CRJE This manual is equivalent to SJD2-2084-0. Microfiche NOT AVAILABLE UNDER SLSS STD 2-2085

 20051
 RELEASE
 5741-SC1-U6
 IEBCOPY

 This manual is equivalent to
 SJD2-2085-0.

 Microfiche
 NOT AVAILABLE UNDER SLSS

 STD 2-2086 -2086 OS/VSI <u>RELEASE</u> <u>5741-SC1-U7</u> - <u>IEBGENER</u> This manual is equivalent to <u>SJD2-2086-0</u>. Microfiche NOT AVAILABLE UNDER SLSS STD 2-2087 OS/VS1 <u>RELEASE</u> <u>5741-SC1-U8 - IEBUPDATE</u> This manual is equivalent to SJD2-2087-0. Microfiche NOT AVAILABLE UNDER SLSS STD 2-2088 CU88 <u>OS/VSI RELEASE 1 5741-8C1-UA - IEBPTCH</u> This manual is equivalent to SJD2-2088-0. Microfiche NOT AVAILABLE UNDER SLSS STD 2-2089 OS/VS1 RELEASE 1 5741-SC1-UK - IEBCOMPR This manual is equivalent to SJD2-2089-0. Microfiche NOT AVAILABLE UNDER SLSS STD 2-2090 OS/VS1 RELEASE 5741-SC1-UH - IEBISAM This manual is equivalent to SJD2-2090-0. Microfiche NOT AVAILABLE UNDER SLSS STD2-2091 OS/VS1 RELEASE 5741-SC1-U5 - IEBDG This manual is equivalent to SJD2-2091-0. Microfiche NOT AVALLABLE UNDER SLSS STD2-2092 OS/VS1 RELEASE 5741-SC1-UC - IEHMOVE This manual is equivalent to SJD2-2092-0. Microfiche NOT AVAILABLE UNDER SLSS STD2-2094 2057VS1 <u>RELEASE</u> <u>1</u> <u>5741-SC1-02</u> - <u>SMF</u> This manual is equivalent to <u>SJD2</u>-2094-0. Microfiche NOT AVAILABLE UNDER SLSS STD2-2096 <u>OS/VS1 RELEASE</u> 1 5741-SC1-U3 - <u>IEHPROGM</u> This manual is equivalent to SJD2-2096-0. Microfiche NOT AVAILABLE UNDER SLSS

- STD2-2097 <u>OS/VS1 RELEASE</u> 1 <u>5741-SC1-UD</u> - <u>IEHINITT</u> This manual is equivalent to SJD2-2097-0. Microfiche NOT AVAILABLE UNDER SLSS
- STD2-2098 <u>OS/VS1 RELEASE</u> 1 <u>5741-SC1-UE</u> - <u>IEHSTATR</u> This manual is equivalent to SJD2-2098-0. Microfiche NOT AVALLABLE UNDER SLSS
- STD2-2099 OS/VS1 <u>RELEASE</u> 1 5741-SC1-D3 - <u>CATALOG</u> This manual is equivalent to SJD2-2099-0. Microfiche NOT AVAILABLE UNDER SLSS
- STD2-2100 <u>OS/VS1 RELEASE 1 5741-SC1-DC - PASSWORD PROTECT</u> This manual is equivalent to SJD2-2100-0. Microfiche NOT AVAILABLE UNDER SLSS
- STD2-2101 <u>OS/VS1 RELEASE</u> <u>5741-SC1-CC</u> - <u>TAPE ERP/VES</u> This manual is equivalent to <u>SJD2-2101-0</u>. Microfiche NOT AVAILABLE UNDER SLSS
- STD2-2105 <u>OS/VS1 RELEASE</u> 1 <u>5741-SC1-BB</u> - <u>RES</u> This manual is equivalent to SJD2-2105-0. Microfiche NOT AVAILABLE UNDER SLSS
- STD2-2108 <u>OS/VS1</u> <u>RELEASE</u> <u>5741-SC1-DD</u> <u>-</u> <u>3505/3525</u> <u>RDR</u> This manual is equivalent to SJD2-2108-0. Microfiche NOT AVAILABLE UNDER SLSS
- STD2-2111 <u>OS/VS1 RELEASE</u> 5741-<u>SC1-C8 - NIP</u> This manual is equivalent to SJD2-2111-0. Microfiche NOT AVAILABLE UNDER SLSS
- GT00-0042 OS MACHINE CHECK HANDLER FOR S/370 MODEL 155, 165-PLM (PRIOR EDITION) This publication is a prior edition of publication order number GW27-7198 and is used with OS Release 20.1 and Release 20.0.
- Manual NOT AVAILABLE UNDER SLSS GT00-0045 OS MACHINE CHECK HANDLER FOR 5/370 MODELS 135, AND 145 PLM (PRIOR EDITION) This publication is a prior edition of publication order number GY27-7237 and is used with OS Release 20.1.
 - This publication is a prior edition of publication orde number GY27-7237 and is used with OS Release 20.1. Manual NOT AVAILABLE UNDER SLSS
- GT00-0118 OS/VS SYSTEM MANAGEMENT FACILITIES (SMF) This manual is equivalent to GC35-0004-2 and is for use with OS/VS Release 1.0. Manual SLSS - ORDER NO. SUBSCRIPTION ONLY
- GT00-0119 <u>OS/360 MACHINE CHECK HANDLER FOR S/370 MODEL 155, 165 PLM</u> This manual is equivalent to GY27-7198-1 and is for use with OS Release 21.0. Manual NOT AVAILABLE UNDER SLSS
- GT00-0129 OS/VS MESSAGE LIBRARY: SERVICE AIDS AND OLTEP MESSAGES OS/VS1 RELEASE 2.0, 2.6, OS/VS2 RELEASE 1.0, 1.6 This manual is equivalent to GC38-1006-2. Manual //37///5742

GT00-0130 OS/VS MESSAGE LIBRARY: UTILITIES MESSAGES OS/VS1 RELEASE 2.0, 2.6 AND VS2 RELEASE 1.6 This manual is equivalent to GC38-1005-2. Manual //32///5742 GT00-0131 OS/VS1 SYSTEM GENERATION REFERENCE OS/VS1 RELEASE 2.6 This manual is equivalent to GC26-3791-2. Manual SLSS - ORDER NO. SUBSCRIPTION ONLY GT00-0132 VS1 RELEASE 1.0, 2.0,2.6 AND VS2 RELEASE 1.0, 1.6 This manual is equivalent to GC26-3793-2. Manual SLSS - ORDER NO. SUBSCRIPTION ONLY GT00-0133 OS/VS MESSAGE LIBRARY: ROUTING AND DESCRIPTOR CODES OS/VS1 RELEASE 2.0, 2.6 OS/VS2 RELEASE 1.0, 1.6 This manual is equivalent to GC38-1004-2. Manual // 40///5742 GT00-0134 OS/VS SYSTEM MANAGEMENT FACILITIES SMF OS/VS1 RELEASE 2.6 OS/VS2 RELEASE 1.6 This manual is equivalent to GC35-0004-4. Manual //34///5742 GT00-0135 OS/VS <u>SERVICE AIDS REFERENCE SUMMARY</u> OS/VS2 <u>RELEASE 1.0,1.6 AND OS/VS1 RELEASE</u> 1.0,2.0,2.6 This manaul is equivalent to GX28-0634-1. Manual // 37///5742 GT00-0136 OS/VS2 COMMAND LANGUAGE REFERENCE SUMMARY OS/VS2 RELEASE 1.0,1.6,1.7 This manual is equivalent to GX28-0647-0 Manual // 39///5742 GT00-0137 05/VS2 DSS COMMAND LANGUAGE REFERENCE SUMMARY 05/VS2 RELEASE 1.0, 1.6 AND 05/VS1 RELEASE 2.0, 2.6 This manaul is equivalent to GX28-0690-0. Manual //37///5742 ST00-0138 OS/VS OPEN/CLOSE/EOV LOGIC OS/VS2 RELEASE 1.0, 1.6 OS/VS1 RELEASE 2.0, 2.6 This manual is equivalent to SY26-3785-2. Manual SLSS - ORDER NO. SUBSCRIPTION ONLY GT00-0140 -0140 OS/VS JCL SYNTAX REFERENCE SUMMARY OS/VS2 RELEASE 1.0, 1.6 OS/VS1 RELEASE 1.0, 2.0, 2.6 This card is equivalent to GX28-0619-1. Reference Summary SLSS - ORDER NO. SUBSCRIPTION ONLY GT00-0141 OS/VS JCL SERVICES OS/VS2 RELEASE 1.0,1.6,1.7, OS/VS1 - 1.0,2.0,2.6 This manual is equivalent to GC28-0617-2. Manual // 36///5742 GT00-0144 OI 44 OP <u>FERIOR'S LIBRARY: OS/VS1</u> <u>REFERENCE OS/VS1</u> <u>RELEASE 3.0</u> This manual is equivalent to GC38-0110-3. Manual SLSS - ORDER NO. SUBSCRIPTION ONLY GT00-0147 -0147 <u>OS/VS1</u> <u>PLANNING & USER GUIDE OS/VS1</u> <u>RELEASE 3.0</u> This manual is equivalent to GC24-5090-2. Manual SLSS - ORDER NO. SUBSCRIPTION ONLY GT00-0148

- OS/VS MESSAGE LIBRARY: VS1 SYSTEM MESSAGES RELEASE 3.0 This manual is equivalent to GC38-1001-2. Manual SLSS - ORDER NO. SUBSCRIPTION ONLY
- 241

- GT00-0150 OS/VS MESSAGE LIBRARY: ROUTING & DESCRIPTOR CODES OS/VS1 RELEASE 3.0 This manual is equivalent to GC38-1004-3. Manual
 - SLSS ORDER NO. SUBSCRIPTION ONLY
- ST00-0151 0151 05/V51 SUPERVISOR LOGIC <u>05/V51 RELEASE 3.0</u> This manual is equivalent to SY24-5155-2. Manual SLSS - ORDER NO. SUBSCRIPTION ONLY
- ST00-0152 CS/VS1 I/O SUPERVISOR LOGIC OS/VS1 RELEASE 3.0 This manual is equivalent to SY24-5156-2. Manual SLSS - ORDER NO. SUBSCRIPTION ONLY
- GT00-0153 05/VS1 SYSTEM GENERATION REFERENCE OS/VS1 RELEASE 3.0 This manual is equivalent to GC26-3791-3. Manual SLSS - ORDER NO. SUBSCRIPTION ONLY
- GT00-0154 OS/VS1 STORAGE ESTIMATES OS/VS1 RELEASE 3.0 This manual is equivalent to GC24-5094-2. Manual SLSS - ORDER NO. SUBSCRIPTION ONLY
- ST00-0155 OS<u>/VS1 JOB MANAGEMENT LOGIC OS/VS1 RELEASE 3.0</u> This manual is equivalent to SY24-5161-2. Manual SLSS - ORDER NO. SUBSCRIPTION ONLY
- GT00-0156
- OS/VS1 PLANNING AND USE GUIDE PROG. NO. 5741 OS/VS1 RELEASE 3.1 This manual is equivalent to GC24-5090-03. Manual SLSS - ORDER NO. SUBSCRIPTION ONLY
- GT00-0158
- 05/VS1 STORAGE ESTIMATES PROG. NO. 5741 OS/VS1 RELEASE 3.1 This manual is equivalent to GC24-5094-03. Manual SLSS - ORDER NO. SUBSCRIPTION ONLY
- GT00-0159
 - OPERATOR'S LIBRARY: OS/VS1 REFERENCE PROG. NO. 5741 OS/VS1 RELEASE 3.1 This manual is equivalent to GC38-0110-04. Manua 1 - ORDER NO. SUBSCRIPTION ONLY
- GT00-0160 OS/VS MESSAGE LIBRARY: VS1 SYSTEM MESSAGES PROG. NO. 5741 OS/VS1 RELEASE 3.1 This manual is equivalent to GC38-1001-03. Manual SLSS - ORDER NO. SUBSCRIPTION ONLY
- GT00-0161
 - OS/VS MESSAGE LIBRARY: ROUTING & DESCRIPTOR CODES OS/VS1 RELEASE 3.1 & OS/VS2 RELEASE 2.0 This manual is equivalent to GC38-1004-4. Manual, 214 pages SLSS - ORDER NO. SUBSCRIPTION ONLY
- ST00-0162
- 05/VS1 SYSTEM DATA AREA COMPONENT NO. 5741 OS/VS1 RELEASE 3.0.3.1 This manual is equivalent to SY28-0605-02. Manual SLSS - ORDER NO. SUBSCRIPTION ONLY
- ST00-0163
- OS/VS1 SUPERVISOR LOGIC COMPONENT No. 5741-SC1-C5 OS/VS1 RELEASE 3.1 This manual is equivalent to SY24-5155-03. Manual SLSS - ORDER NO. SUBSCRIPTION ONLY

ST00

- ST00-0164 05/VS1 IPL AND NIP LOGIC COMPONENT NOS. 5741-SC1-C8 5741-SC1-C1 05/VS1 RELEASE 3.0,3.1 This manual is equivalent to SY24-5160-02. Manual SLSS - ORDER NO. SUBSCRIPTION ONLY
- ST00-0165
 - 05/VS1 JOB MANAGEMENT LOGIC COMPONENT NUMBERS 5741-SC1-B6, B4,B7,00,C4,BD, OS/VS1 RELEASE 3.0 This manual is equivalent to SY24-5161-03. Manual SLSS - ORDER NO. SUBSCRIPTION ONLY
- GT00-0166
 - CION OS/VS SERVICE AIDS REFERENCE SUMMARY OS/VS2 RELEASE 2.0 This manual is equivalent to GX28-0634-2. Manual, 201 pages SLSS ORDER NO. SUBSCRIPTION ONLY
- GT00-0167 OS/VS2 TSO COMMAND LANGUAGE REFERENCE SUMMARY OS/VS2 RELEASE 2.0 This manual is equivalent to GX28-0647-1. Manual, 187 pages SLSS - ORDER NO. SUBSCRIPTION ONLY
- GT00-0168 DOS/VS POWER & POWER/RJE REFERENCE SUMMARY DOS/VS RELEASE 29 & 30 This manual is equivalent to GX33-9004-0. Manual SLSS - ORDER NO. SUBSCRIPTION ONLY
- GT00-0169
 - $\frac{\text{DOS/VS}}{\text{This manual is equivalent to } \frac{\text{DOS/VS}}{\text{GC33-5372-2.}} \xrightarrow{\text{ReLEASE}} \frac{29}{5} \xrightarrow{\underline{4}} \frac{30}{30}$ Manual SLSS - ORDER NO. SUBSCRIPTION ONLY
- GT00-0170
- -0170 05/VS <u>SYSTEM MANAGEMENT</u> FACILITIES <u>05/VS2</u> <u>RELEASE</u> 2.0 <u>05/VS1</u> <u>RELEASE</u> <u>3.0</u> <u>6</u> <u>3.1</u> This manual is equivalent to GC35-0004-5. Manual, 180 pages SLSS ORDER NO. SUBSCRIPTION ONLY
- GT00-0171
 - DOS/VS SYSTEM MANAGEMENT GUIDE DOS/VS RELEASE 30 This manual is equivalent to GC33-5371-3. Manual SLSS - ORDER NO. SUBSCRIPTION ONLY
- GT00-0172
- OS/VS1 PROGRAMMER'S REFERENCE DIGEST OS/VS1 RELEASE 3.0 & 3.1 This manual is equivalent to GC24-5091-3. Manual SLSS - ORDER NO. SUBSCRIPTION ONLY
- GT00-0173
 - OS/VS1 DEBUGGING GUIDE COMPONENT NO. 5741 OS/VS1 RELEASE <u>3.0,3.1</u> This manual is equivalent to GC24-5093-02. SLSS - ORDER NO. SUBSCRIPTION ONLY
- GT00-0174
- 01/4 05/VS <u>MESSAGE LIBRARY:</u> <u>UTILITIES MESSAGES</u> <u>05/VS2</u> <u>RELEASE</u> 2.0 <u>6</u> <u>05/VS1</u> <u>RELEASE</u> 3.0 <u>6</u> <u>3.1</u> This manual is equivalent to GC38-1005-3. Manual, 108 pages SLSS ORDER NO. SUBSCRIPTION ONLY
- GT00-0175
 - OS/VS2 SYS. PROGRAMMING LIBRARY: SYS. GEN. REF. COMPONENT NO. <u>5752-SC1-BH</u>, UX OS/VS2 <u>RELEASE</u> 2.0 This manual is equivalent to GC26-3792-03. Manual SLSS - ORDER NO. SUBSCRIPTION ONLY
- GT00-0176
 - 01/6 05/VS <u>MESSAGE LIBRARY: LINKAGE EDITOR & LOADER MESSAGES</u> 05/VS2 <u>RELEASE 2.0 OS/VS1 RELEASE 3.0 & 3.1</u> This manual is equivalent to GC38-1007-3. Manual, 28 pages SLSS ORDER NO. SUBSCRIPTION ONLY
- ST00-0179 01/92 <u>I/O</u> <u>SUPERVISOR LOGIC OS/VS2 RELEASE</u> <u>2.0</u> This manual is equivalent to <u>SY26-3823-2</u>. Manual, 192 pages SLSS - ORDER NO. SUBSCRIPTION ONLY

GT00

GT00-0180

05/VS MESSAGE LIBRARY: <u>VS1 SYSTEMS CODES COMPONENT NO.</u> 5741 OS/VS1 RELEASE 3.1 This manual is equivalent to GC38-1003-04. Manual SLSS - ORDER NO. SUBSCRIPTION ONLY ST00-0181 05/VS1 CATALOG MANAGEMENT LOGIC PROG. NOS. 5741-SC1-D3, 5742-SC1-D3, 05/VS2 REL. 1.0,1.6,1.7 05/VS1 RELEASE 2.0, 2.6,3.0,3.1 This manual is equivalent to SY35-0003-02. Manual SLSS - ORDER NO. SUBSCRIPTION ONLY GT00-0182 OS/VS1 SYSM GEN. COMPONENT NO. 5741-SC1-S1 OS/VS1 RELEASE 3.1 This manual is equivalent to GC26-3791-04. Manual SLSS - ORDER NO. SUBSCRIPTION ONLY ST00-0183 -0183 05/VS2 <u>CHECKPOINT/RESTART LOGIC OS/VS2 RELEASE</u> 2.0 This manual is equivalent to SY26-3820-2. Manual, 116 pages SLSS - ORDER NO. SUBSCRIPTION ONLY GT00-0184 OS/VS UTILITIES OS/VS2 RELEASE 2.0 & OS/VS1 RELEASE 3.0 & This manual is equivalent to GC35-0005-4. Manual, 484 pages SLSS - ORDER NO. SUBSCRIPTION ONLY ST00-0185 -0185 05/V51 <u>CHECKPOINT/RESTART LOGIC COMPONENT NO. 5741-SC2-09</u> 05/V51 <u>RELEASE 3.0.3.1</u> This manual is equivalent to SY24-5159-02. Manual SLSS - ORDER NO. SUBSCRIPTION ONLY GT00-0187 DOS/VS SYSTEM GENERATION DOS/VS RELEASE 30 This manual is equivalent to GC33-5377-2. Manual SLSS - ORDER NO. SUBSCRIPTION ONLY ST00-5000 This manual is equivalent to SJD2-2000-2. Microfiche NoT AVAILABLE UNDER SLSS ST00-5001 JOS 5741-SC1-C3 OS/VS1 MICROFICHE RELEASE 2.6 This manual is equivalent to SJD2-2001-2. Microfiche NOT AVAILABLE UNDER SLSS ST00-5002 SUPERVISOR 5741-SC1-C5 OS/VS1 MICROFICHE RELEASE 2.6 This manual is equivalent to SJD2-2002-2. Microfiche NOT AVAILABLE UNDER SLSS ST00-5003 MAPPING MACROS 5741-SC1-01 OS/VS1 MICROFICHE RELEASE 2.6 This manual is equivalent to SJD2-2003-0. Microfiche NOT AVAILABLE UNDER SLSS ST00-5004 1004 INDEX OS/VS1 MICROFICHE RELEASE 2.6 This manual is equivalent to SJD2-2004-1. Microfiche NOT AVAILABLE UNDER SLSS ST00-5005 SCHEDULER - SMF 5741-SC1-00 OS/VS1 MICROFICHE RELEASE 2.6 This manual is equivalent to SJD2-2009-2. Microfiche NOT AVAILABLE UNDER SLSS ST00-5006 UNIT/RCD/ERP 5741-SC1-CB OS/VS1 MICROFICHE RELEASE 2.6 This manual is equivalent to SJD2-2010-2. Microfiche NOT AVAILABLE UNDER SLSS

ST00-5007 JECS 5741-SC1-B0 OS/VS1 MICROFICHE RELEASE 2.6 This manual is equivalent to SJD2-2014-2. Microfiche NOT AVAILABLE UNDER SLSS ST00-5008 I/P STREAM CTL 5741-SC1-B1 OS/VS1 MICROFICHE RELEASE 2.6 This manual is equivalent to SJD2-2015-2. Microfiche NOT AVAILABLE UNDER SLSS ST00-5009 O/P STREAM CTL 5741-SC1-B2 OS/VS1 MICROFICHE RELEASE 2.6 This manual is equivalent to SJD2-2016-2. Microfiche NOT AVAILABLE UNDER SLSS ST00-5010 SYSTEM RESTART 5741-SC1-B3 OS/VS1 MICROFICHE RELEASE 2.6 This manual is equivalent to SJD2-2017-2. Microfiche NOT AVAILABLE UNDER SLSS ST00-5011 ALLOCATION <u>5741-SC1-B4</u> OS/VS1 <u>MICROFICHE RELEASE</u> 2.6 This manual is equivalent to SJD2-2018-2. Microfiche NOT AVAILABLE UNDER SLSS ST00-5012 SWADS MANAGER 5741-SC1-B5 OS/VS1 MICROFICHE RELEASE 2.6 This manual is equivalent to SJD2-2019-2. Microfiche NOT AVAILABLE UNDER SLSS ST00-5013 JUIJI INITIATOR 5741-SC1-B6 OS/VS1 MICROFICHE RELEASE 2.6 This manual is equivalent to SJD2-2020-2. Microfiche NOT AVAILABLE UNDER SLSS ST00-5014 TERMINATION 5741-SC1-B7 OS/VS1 MICROFICHE RELEASE 2.6 This manual is squivalent to SJD2-2021-2. Microfiche NOT AVAILABLE UNDER SLSS ST00-5015 <u>COMMANDS</u> 5741-SC1-B8 OS/V\$1 MICROFICHE RELEASE 2.6 This manual is equivalent to SJD2-2022-2. Microfiche NOT AVAILABLE UNDER SLSS ST00-5016 INTERPRETER 5741-SC1-B9 OS/VS1 MICROFICHE RELEASE 2.6 This manual is equivalent to SJD2-2023-2. Microfiche NOT AVAILABLE UNDER SLSS ST00-5017 RESTART RDR/DSDR PROCESSING 5741-SC1-BD OS/VS1 MICROFICHE RELEASE 2.6 This manual is equivalent to SJD2-2024-2. Microfiche NOT AVAILABLE UNDER SLSS ST00-5018 SUSTEM LOG 5741-SCI-BE OS/VS1 MICROFICHE RELEASE 2.6 This manual is equivalent to SJD2-2025-2. Microfiche NOT AVAILABLE UNDER SLSS ST00-5019 WTP 5741-SC1-BF OS/VS1 MICROFICHE RELEASE 2.6 This manual is equivalent to SJD2-2026-1. Microfiche NOT AVAILABLE UNDER SLSS ST00-5020 MSI 5741-SC1-BG OS/VS1 MICROFICHE RELEASE 2.6 This manual is equivalent to SJD2-2027-2. Microfiche NOT AVAILABLE UNDER SLSS ST00-5021 TMC JOEOD 5741-SC1-17 OS/VS1 MICROFICHE RELEASE 2.6 This manual is equivalent to SJD2-2028-2. Microfiche NOT AVAILABLE UNDER SLSS

ST00

ST00-5023

GAM 5741-SC1-G0 OS/VS1 MICROFICHE RELEASE 2.6 This manual is equivalent to SJD2-2031-2. Microfiche NOT AVAILABLE UNDER SLSS

- ST00-5024 <u>GSP 5741-SC1-07 OS/VS1 MICROFICHE RELEASE 2.6</u> This manual is equivalent to SJD2-2032-2. Microfiche NOT AVAILABLE UNDER SLSS
- ST00-5025 <u>RMS 5741-SC1-CE OS/VS1 MICROFICHE RELEASE 2.6</u> This manual is equivalent to SJD2-2033-2. Microfiche NOT AVAILABLE UNDER SLSS
- ST00-5026

TUJ-5020 <u>SYSTEM ASSEMBLER 5741-SC1-03 OS/VS1 MICROFICHE RELEASE 2.6</u> This manual is equivalent to SJD2-2034-2. Microfiche NOT AVAILABLE UNDER SLSS

- ST00-5027
- ORB/EREP/RDE 5741-SC1-CD OS/VS1 MICROFICHE RELEASE 2.6 This manual is equivalent to SJD2-2038-2. Microfiche NOT AVAILABLE UNDER SLSS
- ST00-5028
 - GTF 5741-SC1-11 OS/VS1 MICROFICHE RELEASE 2.6 This manual is equivalent to SJD2-2041-2. Microfiche NOT AVAILABLE UNDER SLSS
- ST00-5029

HMASPZAP 5741-SC1-12 OS/VS1 MICROFICHE RELEASE 2.6 This manual is equivalent to SJD2-2042-2. Microfiche NOT AVAILABLE UNDER SLSS

- ST00-5030
- HMDPRDMP 5741-SC1-13 OS/VS1 MICROFICHE RELEASE 2.6 This manual is equivalent to SJD2-2043-2. Microfiche NOT AVALLABLE UNDER SLSS
- ST00-5031
 - HMDSADMP 5741-SC1-15 OS/VS1 MICROFICHE RELEASE 2.6 This manual is equivalent to SJD2-2044-2. Microfiche NOT AVAILABLE UNDER SLSS
- ST00-5032

HU-5032 HMAPTFLE 5741-SC1-16 OS/VS1 MICROFICHE RELEASE 2.6 This manual is equivalent to SJD2-2045-2. Microfiche NOT AVAILABLE UNDER SLSS

- ST00-5033
- OLTEP 5741-SC1-06 OS/VS1 MICROFICHE RELEASE 2.6 This manual is equivalent to SJD2-2046-2. Microfiche NOT AVAILABLE UNDER SLSS
- ST00-5034
 - <u>IEHLIST 5741-SC1-U2 OS/VS1 MICROFICHE RELEASE 2.6</u> This manual is equivalent to SJD2-2048-2. Microfiche NOT AVAILABLE UNDER SLSS
- ST00-5035
 - BTAM 5741-SC1-20 OS/VS1 MICROFICHE RELEASE 2.6 This manual is equivalent to SJD2-2049-2. Microfiche NOT AVAILABLE UNDER SLSS
- ST00-5036 <u>OCR 5741-SC1-D5</u> OS/VS1 <u>MICROFICHE RELEASE</u> 2.6 This manual is equivalent to SJD2-2051-1. Microfiche NOT AVALLABLE UNDER SLSS

- ST00-5038 <u>CHX/RSTRT 5741-SC1-09 OS/VS1 MICROFICHE RELEASE 2.6</u> This manual is equivalent to SJD2-2054-2. Microfiche NOT AVAILABLE UNDER SLSS
- ST00-5039 <u>FETCH 5741-SC1-C7 OS/VS1 MICROFICHE RELEASE 2.6</u> This manual is equivalent to SJD2-2055-2. Microfiche NOT AVAILABLE UNDER SLSS
- ST00-5040 <u>OVERLAY SUPERVISOR 5741-SC1-C2 OS/VS1 MICROFICHE RELEASE 2.6</u> This manual is equivalent to SJD2-2056-2. Microfiche NOT AVAILABLE UNDER SLSS
- ST00-5041 <u>SAM 5741-SC1-D0 OS/VS1 MICROFICHE RELEASE 2.6</u> This manual is equivalent to SJD2-2057-2. Microfiche NOT AVAILABLE UNDER SLSS
- ST00-5042 <u>OPEN/CLOSE/DOV</u> 5741-SC1-D1 OS/VS1 MICROFICHE RELEASE 2.6 This manual is equivalent to SJD2-2058-2. Microfiche NOT AVAILABLE UNDER SLSS
- ST00-5043 <u>PAM 5741-SC1-D2 OS/VS1 MICROFICHE RELEASE 2.6</u> This manual is equivalent to SJD2-2059-2. Microfiche NOT AVAILABLE UNDER SLSS
- ST00-5044 <u>DADSM 5741-SC1-D4 OS/VS1 MICROFICHE RELEASE 2.6</u> This manual is equivalent to SJD2-2060-2. Microfiche NOT AVAILABLE UNDER SLSS
- ST00-5045 <u>MICR 5741-SC1-D6 OS/VS1 MICROFICHE RELEASE 2.6</u> This manual is equivalent to SJD2-2061-2. Microfiche NOT AVAILABLE UNDER SLSS
- ST00-5046 <u>DAM 5741-SC1-D7 OS/VS1 MICROFICHE RELEASE 2.6</u> This manual is equivalent to SJD2-2062-2. Microfiche NOT AVAILABLE UNDER SLSS
- ST00-5047 <u>ISAM</u> 5741-SC1-D8 OS/VS1 MICROFICHE RELEASE 2.6 This manual is equivalent to SJD2-2063-2. Microfiche NOT AVAILABLE UNDER SLSS
- ST00-5048 <u>JAM 5741-SC1-D9 OS/VS1 MICROFICHE RELEASE 2.6</u> This manual is equivalent to SJD2-2064-2. Microfiche NOT AVAILABLE UNDER SLSS
- ST00-5049 <u>DASD-ERP - 5741-SC1-CA OS/VS1 MICROFICHE RELEASE 2.6</u> This manual is equivalent to SJD2-2067-1. Microfiche NOT AVAILABLE UNDER SLSS

ST00-5050 <u>LINKAGE EDITOR 5741-SC1-04 OS/VS1 MICROFICHE RELEASE 2.6</u> This manual is equivalent to SJD2-2068-2. Microfiche NOT AVAILABLE UNDER SLSS

ST00-5051 <u>LOADER</u> 5741-SC1-05 OS/VS1 <u>MICROFICHE RELEASE</u> 2.6 This manual is equivalent to SJD2-2069-2. Microfiche NOT AVAILABLE UNDER SLSS

ST00-5052 <u>JESCOMPATINT 5741-SC1-DB</u> OS/VS1 MICROFICHE RELEASE 2.6 This manual is equivalent to SJD2-2074-2. Microfiche NOT AVAILABLE UNDER SLSS

```
ST00-5053

<u>HMBLIST 5741-SC1-14 OS/VS1 MICROFICHE RELEASE 2.6</u>

This manual is equivalent to SJD2-2076-1.

Microfiche

NOT AVALLABLE UNDER SLSS
```

- ST00-5054
 - -5034 <u>IBCDMPRS</u> <u>5741-SC1-IO</u> <u>OS/VS1</u> <u>MICROFICHE</u> <u>RELEASE</u> <u>2.6</u> This manual is equivalent to SJD2-2077-1. Microfiche NOT AVAILABLE UNDER SLSS
- ST00-5055
 - -5055 <u>IBCDASDI 5741-SC1-I1 OS/VS1 MICROFICHE RELEASE</u> 2.6 This manual is equivalent to SJD2-2078-1. Microfiche NOT AVAILABLE UNDER SLSS
- ST00-5056
 - IEMDASDR 5741-SC1-U0 OS/VS1 MICROFICHE RELEASE 2.6 This manual is equivalent to SJD2-2080-2. Microfiche NOT AVAILABLE UNDER SLSS
- ST00-5057
 - TERIATLAS 5741-SC1-UF OS/VS1 MICROFICHE RELEASE 3.0 This manual is equivalent to SJD2-2082-1. Microfiche NOT AVAILABLE UNDER SLSS
- ST00-5058
 - CRJE 5741-SC1-0A OS/VS1 MICROFICHE RELEASE 3.0 This manual is equivalent to SJD2-2084-2. Microfiche NOT AVAILABLE UNDER SLSS
- ST00-5059
 - IEBCOPY 5741-SC1-U6 OS/VS1 MICROFICHE RELEASE 2.6 This manual is equivalent to SJD2-2085-2. Microfiche NOT AVAILABLE UNDER SLSS
- ST00-5060
 - <u>IEBGENER 5741-SC1-U7 OS/VS1 MICROFICHE RELEASE 2.6</u> This manual is equivalent to SJD2-2086-2. Microfiche NOT AVAILABLE UNDER SLSS
- ST00-5061
- <u>IEBUPDTE 5741-SC1-U8 OS/VS1 MICROFICHE RELEASE 2.6</u> This manual is equivalent to SJD2-2087-2. Microfiche NOT AVAILABLE UNDER SLSS
- ST00-5062
 - <u>IEBPTCH 5741-SC1-UA OS/VS1 MICROFICHE RELEASE</u> 2.6 This manual is equivalent to SJD2-2088-2. Microfiche NOT AVAILABLE UNDER SLSS
- ST00-5063
 - **TEBCOMPR 5741-SC1-UK OS/VS1 MICROFICHE RELEASE 2.6** This manual is equivalent to SJD2-2089-2. Microfiche NOT AVAILABLE UNDER SLSS
- ST00-5064
 - **IEBISAM 5741-SCI-UH OS/VSI MICROFICHE RELEASE 2.6** This manual is equivalent to SJD2-2090-2. Microfiche NOT AVAILABLE UNDER SLSS
- ST00-5065
 - <u>IEBD6</u> 5741-SC1-UJ OS/VS1 MICROFICHE RELEASE 2.6 This manual is equivalent to SJD2-2091-2. Microfiche NOT AVAILABLE UNDER SLSS
- ST00-5066 <u>IEHMOVE 5741-SC1-UC OS/VS1 MICROFICHE RELEASE 2.6</u> This manual is equivalent to SJD2-2092-2. Microfiche NOT AVAILABLE UNDER SLSS
- ST00-5067 <u>SMF 5741-SC1-02 OS/V51 MICROFICHE RELEASE</u> 2.6 This manual is equivalent to SJD2-2094-1 Microfiche NOT AVAILABLE UNDER SLSS

```
ST00
```

ST00-5068 <u>IEHPROGM 5741-SC1-U3 OS/VS1 MICROFICHE RELEASE 2.6</u> This manual is equivalent to SJD2-2096-2. Microfiche NOT AVAILABLE UNDER SLSS ST00-5069 <u>IEHINITT 5741-SC1-UD OS/VS1 MICROFICHE RELEASE 2.6</u> This manual is equivalent to SJD2-2097-2. Microfiche NOT AVAILABLE UNDER SLSS ST00-5070 TEHSTARE 5741-SC1-UE OS/VS1 MICROFICHE RELEASE 2.6 This manual is equivalent to SJD2-2098-1. Microfiche NOT AVAILABLE UNDER SLSS ST00-5072 TAPE ERP/VES 5741-SC1-CC OS/VS1 MICROFICHE RELEASE 2.6 This manual is equivalent to SJD2-2101-2. Microfiche NOT AVAILABLE UNDER SLSS ST00-5073 RES 5741-SC1-BB OS/VS1 MICROFICHE RELEASE 2.6 This manual is equivalent to SJD2-2105-1. Microfiche NOT AVAILABLE UNDER SLSS ST00-5074 HMDPRDMP EDIT 5741-SC1-18 OS/VS1 MICROFICHE RELEASE 2.0 & 2.6 This manual is equivalent to SJD2-2106-0. Microfiche NOT AVAILABLE UNDER SLSS ST00-5075 -5075 <u>RES ACCT. FACILITY 5741-SC1-BC OS/VS1 MICROFICHE RELEASE 2.6</u> This manual is equivalent to SJD2-2107-0. Microfiche NOT AVAILABLE UNDER SLSS ST00-5076 3505/3525 RDR/PCH - 5741-SC1-DD OS/VS1 MICROFICHE RELEASE 2.6 This manual is equivalent to SJD2-2108-1. Microfiche NOT AVAILABLE UNDER SLSS ST00-5077 EX F/P SIMULATOR 5741-SC1-CP OS/VS1 MICROFICHE RELEASE 2.0 6 2.6 This manual is equivalent to SJD2-2110-0. Microfiche NOT AVAILABLE UNDER SLSS ST00-5078 <u>NIP 5741-SC1-C8 OS/VS1 MICROFICHE RELEASE 2.6</u> This manual is equivalent to SJD2-2111-1. Microfiche NOT AVAILABLE UNDER SLSS ST00-5080 DICAMS 5741-SC1-DK OS/VS1 MICROFICHE RELEASE 2.6 This manual is equivalent to SJD2-2114-0. Microfiche NOT AVAILABLE UNDER SLSS ST00-5081 STATUS 5741-SC1-DL OS/VS1 MICROFICHE RELEASE 2.6 This manual is equivalent to SJD2-2117-0. Microfiche NOT AVAILABLE UNDER SLSS ST00-5082 VSAM 5741-SC1-DE MICROFICHE OS/VS1 RELEASE 2.6 This manual is equivalent to SJD2-2118-0. Microfiche NOT AVAILABLE UNDER SLSS ST00-5100 JOU 5741-SC1-C3 OS/VS1 MICROFICHE RELEASE 3.0 This manual is equivalent to SJD2-2001-3. Microfiche NOT AVAILABLE UNDER SLSS ST00-5101 SUPERVISOR 5741-SC1-C5 OS/VS1 MICROFICHE RELEASE 3.0 This manual is equivalent to SJD2-2002-3. Microfiche NOT AVAILABLE UNDER SLSS

ST00-5102 MAPPING MACROS 5741-SC1-01 OS/VS1 MICROFICHE RELEASE 3.0 This manual is equivalent to SJD2-2003-1. Microfiche NOT AVAILABLE UNDER SLSS

- ST00-5103 INDEX 05/VS1 MICROFICHE RELEASE 3.0 This manual is equivalent to SJD2-2004-2. Microfiche NOT AVAILABLE UNDER SLSS
- ST00-5104 SCHEDULER - SMF 5741-SC1-00 OS/VS1 MICROFICHE RELEASE 3.0 This manual is equivalent to SJD2-2009-3. Microfiche NOT AVAILABLE UNDER SLSS
- ST00-5105 UNIT/RCD/ERP 5741-SC1-CB OS/VS1 MICROFICHE RELEASE 3.0 This manual is equivalent to SJD2-2010-3. Microfiche NOT AVAILABLE UNDER SLSS
- ST00-5106
 - JECS 5741-SC1-B0 OS/VS1 MICROFICHE RELEASE 3.0 This manual is equivalent to SJD2-2014-3. Microfiche NOT AVAILABLE UNDER SLSS
- ST00-5107
 - I/P STREAM CTL 5741-SC1-B1 OS/VS1 MICROFICHE RELEASE 3.0 This manual is equivalent to SJD2-2015-3. Microfiche NOT AVAILABLE UNDER SLSS
- ST00-5108
 - O/P STREAM CTL 5741-SC1-B2 OS/VS1 MICROFICHE RELEASE 3.0 This manual is equivalent to SJD2-2016-3. Microfiche NOT AVAILABLE UNDER SLSS
- ST00-5109
 - SYSTEM RESTART 5741-SC1-B3 OS/VS1 MICROFICHE RELEASE 3.0 This manual is equivalent to SJD2-2017-3. Microfiche NOT AVAILABLE UNDER SLSS
- ST00-5110
 - ALLOCATION 5741-SC1-B4 OS/VS1 MICROFICHE RELEASE 3.0 This manual is equivalent to SJD2-2018-3. Microfiche NOT AVAILABLE UNDER SLSS
- ST00-5111
 - SHILS MANAGER 5741-SC1-B5 OS/VS1 MICROFICHE RELEASE 3.0 This manual is equivalent to SJD2-2019-3. Microfiche NOT AVAILABLE UNDER SLSS
- ST00-5112

INITIATOR 5741-SC1-B6 OS/VS1 MICROFICHE RELEASE 3.0 This manual is equivalent to SJD2-2020-3. Microfiche NOT AVAILABLE UNDER SLSS

- ST00-5113
 - TERMINATION 5741-SC1-B7 OS/VS1 MICROFICHE RELEASE 3.0 This manual is equivalent to SJD2-2021-3. Microfiche NOT AVAILABLE UNDER SLSS
- ST00-5114

COMMANDS 5741-SC1-B8 OS/VS1 MICROFICHE RELEASE 3.0 This manual is equivalent to SJD2-2022-3. Microfiche NOT AVAILABLE UNDER SLSS

ST00-5115

INTERPRETER 5741-SC1-B9 OS/VS1 MICROFICHE RELEASE 3.0 This manual is equivalent to SJD2-2023-3. Microfiche NOT AVAILABLE UNDER SLSS

ST00-5116

RESTART RDR/DSDR PROCESSING 5741-SC1-BD OS/VS1 MICROFICHE RELEASE 3.0 This manual is equivalent to SJD2-2024-3. Microfiche NOT AVAILABLE UNDER SLSS

ST00

ST00-5117 SYSTEM LOG 5741-SC1-BE OS/VS1 MICROFICHE RELEASE 3.0 This manual is equivalent to SJD2-2025-3. Microfiche NOT AVAILABLE UNDER SLSS

ST00-5118 <u>WTP 5741-SC1-BF OS/VS1</u> <u>MICROFICHE RELEASE</u> 3.0 This manual is equivalent to SJD2-2026-2. Microfiche NOT AVAILABLE UNDER SLSS

- ST00-5119 DIDCS 5741-SC1-C4 OS/VS1 MICROFICHE RELEASE 2.6 This manual is equivalent to SJD2-2030-3. Microfiche NOT AVAILABLE UNDER SLSS
- ST00-5120 GAM 5741-SC1-G0 OS/VS1 MICROFICHE RELEASE 3.0 This manual is equivalent to SJD2-2031-3. Microfiche NOT AVAILABLE UNDER SLSS
- ST00-5121 GSP 5741-SC1-07 OS/VS1 MICROFICHE RELEASE 3.0 This manual is equivalent to SJD2-2032-3. Microfiche NOT AVAILABLE UNDER SLSS
- ST00-5122 RMS 5741-SC1-CE OS/VS1 MICROFICHE RELEASE 3.0 This manual is equivalent to SJD2-2033-3. Microfiche NOT AVAILABLE UNDER SLSS
- ST00-5123 SYSTEM ASSEMBLER 5741-SC1-03 OS/VS1 MICROFICHE RELEASE 3.0 This manual is equivalent to SJD2-2034-3. Microfiche NOT AVAILABLE UNDER SLSS
- ST00-5124 OREVEREP/RDE 5741-SC1-CD OS/VS1 MICROFICHE RELEASE 3.0 This manual is equivalent to SJD2-2038-3. Microfiche NOT AVAILABLE UNDER SLSS
- ST00-5125 CIL25 CTF 5741-SC1-11 OS/VS1 MICROFICHE RELEASE 3.0 This manual is equivalent to SJD2-2041-3. Microfiche NOT AVAILABLE UNDER SLSS
- ST00-5126 HMASPZAP 5741-SC1-12 OS/VS1 MICROFICHE RELEASE 3.0 This manual is equivalent to SJD2-2042-3. Microfiche NOT AVAILABLE UNDER SLSS
- ST00-5127 <u>HMDPRDMP 5741-SC1-13 OS/VS1 MICROFICHE RELEASE 3.0</u> This manual is equivalent to SJD2-2043-3. Microfiche NOT AVAILABLE UNDER SLSS
- ST00-5128 OLTEP 5741-SC1-06 OS/VS1 MICROFICHE RELEASE 3.0 This manual is equivalent to SJD2-2046-3. Microfiche NOT AVAILABLE UNDER SLSS
- ST00-5129 TEHLIST 5741-SC1-U2 OS/VS1 MICROFICHE RELEASE 3.0 This manual is equivalent to SJD2-2048-3. Microfiche NOT AVAILABLE UNDER SLSS
- ST00-5130 BTAM 5741-Sc1-20 OS/VS1 MICROFICHE RELEASE 3.0 This manual is equivalent to SJD2-2049-3. Microfiche NOT AVAILABLE UNDER SLSS
- ST00-5131 OCR 5741-SC1-D5 OS/VS1 MICROFICHE RELEASE 3.0 This manual is equivalent to SJD2-2051-2. Microfiche NOT AVAILABLE UNDER SLSS

ST00-5132 CHK/RSTRT 5741-SC1-09 OS/VS1 MICROFICHE RELEASE 3.0 This manual is equivalent to SJD2-2054-3. Microfiche NOT AVAILABLE UNDER SLSS

- ST00-5133
 - <u>FETCH 5741-SC1-C7 OS/VS1 MICROFICHE RELEASE 3.0</u> This manual is equivalent to SJD2-2055-3. Microfiche NOT AVAILABLE UNDER SLSS
- ST00-5134
 - -3134 <u>OVERLAY SUPERVISOR 5741-SC1-C2 OS/VS1 MICROFICHE RELEASE</u> 3.0 This manual is equivalent to SJD2-2056-3. Microfiche NOT AVAILABLE UNDER SLSS
- ST00-5135
 - SAM 5741-SC1-D0 OS/VS1 MICROFICHE RELEASE 3.0 This manual is equivalent to SJD2-2057-3. Microfiche NOT AVAILABLE UNDER SLSS
- ST00-5136 OPEN/CLOSE/EOV 5741-SC1-D1 OS/VS1 MICROFICHE RELEASE 3.0 This manual is equivalent to SJD2-2058-3. Microfiche NOT AVAILABLE UNDER SLSS
- ST00-5137
 - -513/ PAM 5741-SC1-D2 OS/VS1 MICROFICHE RELEASE 3.0 This manual is equivalent to SJD2-2059-3. Microfiche NOT AVAILABLE UNDER SLSS
- ST00-5138
 - DADSM 5741-SC1-D4 OS/VS1 MICROFICHE RELEASE 3.0 This manual is equivalent to SJD2-2060-3. Microfiche NOT AVAILABLE UNDER SLSS
- ST00-5139 <u>MICR 5741-SC1-D6 OS/VS1 MICROFICHE RELEASE</u> 3.0 This manual is equivalent to SJD2-2061-3. Microfiche NOT AVAILABLE UNDER SLSS
- ST00-5140 <u>DAM 5741-SC1-D7</u> OS/VS1 MICROFICHE RELEASE 3.0 This manual is equivalent to SJD2-2062-3. Microfiche NOT AVAILABLE UNDER SLSS
- ST00-5141
- This manual is equivalent to SJD2-2063-3. Microfiche NOT AVAILABLE UNDER SLSS
- ST00-5142 JAM 5741-SC1-D9 OS/VS1 MICROFICHE RELEASE 3.0 This manual is equivalent to SJD2-2064-3. Microfiche NOT AVAILABLE UNDER SLSS
- ST00-5143 DASD-ERP - <u>5741-SC1-CA OS/VS1 MICROFICHE</u> <u>RELEASE</u> <u>3.0</u> This manual is equivalent to SJD2-2067-2. Microfiche NOT AVAILABLE UNDER SLSS
- ST00-5144 LINKAGE EDITOR 5741-SC1-04 OS/VS1 MICROFICHE RELEASE 3.0 This manual is equivalent to SJD2-2068-3. Microfiche NOT AVAILABLE UNDER SLSS
- ST00-5145 LOADER 5741-SC1-05 OS/VS1 MICROFICHE RELEASE 3.0 This manual is equivalent to SJD2-2069-3. Microfiche NOT AVAILABLE UNDER SLSS
- ST00-5146 J146 JESCOMPATINT 5741-SC1-DB OS/VS1 MICROFICHE RELEASE 3.0 This manual is equivalent to SJD2-2074-3. Microfiche NOT AVAILABLE UNDER SLSS

- ST00-5147
 Instruct
 This manual is equivalent to SJD2-2076-2.
 Microfiche NOT AVAILABLE UNDER SLSS
- ST00-5148 The <u>DMPRS 5741-8c1-10</u> <u>OS/VS1 MICROFICHE RELEASE</u> 3.0 This manual is equivalent to SJD2-2077-2. Microfiche NOT AVAILABLE UNDER SLSS
- ST00-5149 <u>IBCDASDI</u> <u>5741-SC1-I1</u> <u>OS/VS1</u> <u>MICROFICHE RELEASE</u> <u>3.0</u> This manual is equivalent to SJD2-2078-2. Microfiche NOT AVAILABLE UNDER SLSS
- ST00-5150 <u>TEMDASDR 5741-SC1-U0 OS/VS1 MICROFICHE RELEASE 3.0</u> This manual is equivalent to SJD2-2080-3. Microfiche NOT AVAILABLE UNDER SLSS
- ST00-5151 TEHATLAS <u>5741-SC1-UF OS/VS1 MICROFICHE RELEASE</u> <u>3.0</u> This manual is equivalent to SJD2-2082-2. Microfiche NOT AVAILABLE UNDER SLSS
- ST00-5152 <u>CRJE 5741-SC1-0A OS/VS1 MICROFICHE RELEASE 3.0</u> This manual is equivalent to SJD2-2084-3. Microfiche NOT AVAILABLE UNDER SLSS
- ST00-5153 TEBCOPY 5741-SC1-U6 OS/VS1 MICROFICHE RELEASE 3.0 This manual is equivalent to SJD2-2085-3. Microfiche NOT AVAILABLE UNDER SLSS
- ST00-5154 -3154 <u>IEBGENER 5741-SC1-U7 OS/VS1 MICROFICHE RELEASE</u> 3.0 This manual is equivalent to SJD2-2086-3. Microfiche NOT AVAILABLE UNDER SLSS
- ST00-5155 <u>IEBUPDTE</u> 5741-SC1-U8 OS/VS1 MICROFICHE RELEASE 3.0 This manual is equivalent to SJD2-2087-3. Microfiche NOT AVAILABLE UNDER SLSS
- ST00-5156 This manual is equivalent to SJD2-2088-3. Microfiche NOT AVAILABLE UNDER SLSS
- ST00-5157 <u>IEBCOMPR 5741-SC1-UK OS/VS1 MICROFICHE RELEASE 3.0</u> This manual is equivalent to SJD2-2089-3. Microfiche NOT AVAILABLE UNDER SLSS
- ST00-5158 This manual is equivalent to SJD2-2090-3. Microfiche NoT AVAILABLE UNDER SLSS
- ST00-5159 This manual is equivalent to SJD2-2091-3. Microfiche NOT AVAILABLE UNDER SLSS
- ST00-5160 This manual is equivalent to SJD2-2092-3. Microfiche NOT AVAILABLE UNDER SLSS
- ST00-5161 -3161 <u>IEHPROGM 5741-SC1-U3 OS/VS1 MICROFICHE RELEASE 3.6</u> This manual is equivalent to SJD2-2096-3. Microfiche NOT AVAILABLE UNDER SLSS

ST00-5162 <u>IEHINITT 5741-SC1-UD OS/VS1</u> <u>MICROFICHE RELEASE</u> 3.0 This manual is equivalent to SJD2-2097-3. Microfiche NOT AVAILABLE UNDER SLSS

- ST00-5163 <u>IEBSTATR 5741-SC1-UE OS/VS1</u> <u>MICROFICHE RELEASE</u> 3.0 This manual is equivalent to SJD2-2098-2. Microfiche NOT AVAILABLE UNDER SLSS
- ST00-5164 <u>CATALOG 5741-SC1-D3 OS/VS1 MICROFICHE RELEASE 3.0</u> This manual is equivalent to SJD2-2099-3. Microfiche NOT AVAILABLE UNDER SLSS
- ST00-5165 PASSWORD PROTECT 5741-SC1-DC OS/VS1 MICROFICHE RELEASE 2.6 § 3.0 This manual is equivalent to SJD2-2100-1. Microfiche NOT AVALLABLE UNDER SLSS
- ST00-5166 <u>TAPE ERP/VES 5741-SC1-CC OS/VS1 MICROFICHE RELEASE 3.0</u> This manual is equivalent to SJD2-2101-3. Microfiche NOT AVAILABLE UNDER SLSS
- ST00-5167 <u>IEBEDIT 5741-SC1-U9 OS/VS1 MICROFICHE RELEASE</u> 2.6 § 3.0 This manual is equivalent to SJD2-2102-0. Microfiche NOT AVAILABLE UNDER SLSS
- ST00-5168 <u>RES 5741-SC1-BB</u> <u>OS/VS1 MICROFICHE RELEASE</u> <u>3.0</u> This manual is equivalent to SJD2-2105-2. Microfiche NOT AVAILABLE UNDER SLSS
- ST00-5169 <u>HMDPRDMP EDIT 5741-SC1-18 OS/VS1 MICROFICHE</u> RELEASE 3.0 This manual is equivalent to SJD2-2106-2. Microfiche NOT AVAILABLE UNDER SLSS
- ST00-5170 <u>RES ACCT. FACILITY 5741-SC1-BC OS/VS1 MICROFICHE RELEASE 3.0</u> This manual is equivalent to SJD2-2107-1. Microfiche NOT AVAILABLE UNDER SLSS
- ST00-5171 <u>3505/3525 RDR/PCH 5741-SC1-DD OS/VS1 MICROFICHE RELEASE</u> 3.0 This manual is equivalent to SJD2-2108-2. Microfiche NOT AVAILABLE UNDER SLSS
- ST00-5172 <u>NIP 5741-SC1-C3 OS/VS1 MICROFICHE RELEASE 3.0</u> This manual is equivalent to SJD2-2111-2. Microfiche NOT AVAILABLE UNDER SLSS
- ST00-5173 <u>IDCAMS 5741-SC1-DK OS/VS1 MICROFICHE RELEASE</u> 3.0 This manual is equivalent to SJD2-2114-1. Microfiche NOT AVAILABLE UNDER SLSS
- ST00-5174 <u>3890 - DOC PROC 5741-SC1-DF OS/VS1 MICROFICHE RELEASE 3.0</u> This manual is equivalent to SJD2-2115-0. Microfiche NOT AVAILABLE UNDER SISS
- ST00-5175 <u>3886</u> OCR 5741-SC1-DL OS/VS1 MICROFICHE RELEASE 3.0 This manual is equivalent to SJD2-2116-0. Microfiche NOT AVAILABLE UNDER SLSS
- ST00-5176 <u>STATUS 5741-SC1-DL MICROFICHE OS/VS1 RELEASE</u> 3.0 This manual is equivalent to SJD2-2117-1. Microfiche NOT AVALLABLE UNDER SLSS

ST00

ST00-5177 VSAM 5741-SC1-DE MICROFICHE OS/VS1 RELEASE 3.0 This manual is equivalent to SJD2-2118-1. Microfiche NOT AVAILABLE UNDER SLSS ST00-5178 DES 5741-SC1-10 MICROFICHE OS/VS1 RELEASE 3.0 This manual is equivalent to SJD2-2119-1. Microfiche NOT AVAILABLE UNDER SLSS ST00-5179 POWER WARNING ICR 5741-SC1-OE MICROFICHE OS/VS1 RELEASE 3.0 This manual is equivalent to SJD2-2121-0. Microfiche NOT AVAILABLE UNDER SLSS ST00-5180 This manual is equivalent to SJD2-2122-0. Microfiche NOT AVAILABLE UNDER SLSS ST00-5181 TCAM 5 5741-SC1-21 MICROFICHE OS/VS1 RELEASE 3.0 This manual is equivalent to SJD2-2124-0. Microfiche NOT AVAILABLE UNDER SLSS ST00-5182 (IMCOSJOD) <u>5741-SC1-19</u> <u>MICROFICHE</u> <u>OS/VS1</u> <u>RELEASE</u> <u>3.0</u> This manual is equivalent to SJD2-2129-0. Microfiche NOT AVAILABLE UNDER SLSS ST00-5184 -3184 JOB LIST MGR 5741-SC1-BJ MICROFICHE OS/VS1 RELEASE 3.0 This manual is equivalent to SJD2-2140-0. Microfiche NOT AVAILABLE UNDER SLSS ST00-5200 TPL COMPONENT 5741-SC1-C1 OS/VS1 RELEASE 3.1 This manual is equivalent to SJD2-2000-03. Microfiche NOT AVAILABLE UNDER SLSS ST00-5201 <u>IOS</u> <u>COMPONENT NO. 5741-SC1-C3</u> <u>OS/VS1</u> <u>RELEASE</u> <u>3.1</u> This manual is equivalent to SJD2-2001-04. Microfiche NOT AVAILABLE UNDER SLSS ST00-5202 SUPERVISOR COMPONENT NO. 5741-SC1-C5 OS/VS1 RELEASE 3.1 This manual is equivalent to SJD2-2002-04. Microfiche NOT AVAILABLE UNDER SLSS ST00-5203 MAPPING MACROS COMPONENT NO. 5741-SC1-01 OS/VS1 RELEASE 3.1 This manual is equivalent to SJD2-2003-03. Microfiche NOT AVAILABLE UNDER SLSS ST00-5204 <u>SCHEDULER SMF COMPONENT NO. 5741-SC1-00 OS/VS1 RELEASE 3.1</u> This manual is equivalent to SJD2-2009-04. Microfiche NOT AVAILABLE UNDER SLSS ST00-5205 JECS COMPONENT NO. 5741-SC1-B0 OS/VS1 RELEASE 3.1 This manual is equivalent to SJD2-2014-04. Microfiche NOT AVAILABLE UNDER SLSS ST00-5206
 JUPUT STREAM CTL COMPONENT NO. 5741-SC1-B1 OS/VS1 RELEASE

 3.1

 This manual is equivalent to SJD2-2015-04.
 Microfiche NOT AVAILABLE UNDER SLSS ST00-5207 <u>3.1</u> This manual is equivalent to SJD2-2016-02.

Microfiche NOT AVAILABLE UNDER SLSS ST00

- ST00-5209
 - ALLOCATION COMPONENT NO. 5741-SCI-B4 OS/VS1 RELEASE 3.1 This manual is equivalent to SJD2-2018-04. Microfiche NOT AVAILABLE UNDER SLSS
- ST00-5210 QUEUE MGR. SWADS COMPONENT NO. 5741-SC1-B5 OS/VS1 RELEASE 3.1 This manual is equivalent to SJD2-2019-04.
 - Microfiche NOT AVAILABLE UNDER SLSS
- ST00-5211 INITIATOR COMPONENT NO. 5741-SC1-B6 OS/VS1 RELEASE 3.1 This manual is equivalent to SJD2-2020-04. Microfiche NOT AVAILABLE UNDER SLSS
- ST00-5212 TERMINATION COMPONENT NO. 5741-SC1-B7 OS/VS1 RELEASE 3.1 This manual is equivalent to SJD2-2021.-04. Microfiche NOT AVAILABLE UNDER SLSS
- ST00-5213
- -2213 COMMANDS COMPONENT No. 5741-SC1-B8 OS/VS1 RELEASE 3.1 This manual is equivalent to SJD2-2022-04. Microfiche NOT AVAILABLE UNDER SLSS
- ST00-5214 INTERPRETER COMPONENT NO. 5741-SCI-B9 OS/VSI RELEASE 3.1 This manual is equivalent to SJD2-2023-04. Microfiche NOT AVAILABLE UNDER SLSS
- ST00-5215
- RESTART RDR/DASDR PROCESS COMPONENT NO. 5741-SC1-BD OS/VS1 RELEASE 3.1 This manual is equivalent to SJD2-2024-04. Microfiche NOT AVAILABLE UNDER SLSS
- ST00-5216
 - ->216 WTP <u>COMPONENT NO. 5741-SC2-BF</u> OS/VS1 <u>RELEASE</u> <u>3.1</u> This manual is equivalent to SJD2-2026-03. Microfiche NOT AVAILABLE UNDER SLSS
- ST00-5217 <u>MSI COMPONENT NO. 5741-SC1-BG OS/VS1 RELEASE</u> 3.1 This manual is equivalent to SJD2-2027-03. Microfiche NOT AVAILABLE UNDER SLSS
- ST00-5218 -2218 <u>HMASPZAP</u> <u>COMPONENT NO. 5741-SC1-12 OS/VS1 RELEASE</u> <u>3.1</u> This manual is equivalent to SJD2-2042-04. Microfiche NOT AVAILABLE UNDER SLSS
- ST00-5219 <u>OCR COMPONENT NO. 5741-SC1-D5 OS/VS1 RELEASE</u> 3.1 This manual is equivalent to SJD2-2051-03. Microfiche NOT AVAILABLE UNDER SLSS
- ST00-5220 -5220 IEBTCRIN COMPONENT NO. 5741-SC1-UG OS/VS1 RELEASE 3.1 This manual is equivalent to SJD2-2053-02. Microfiche NOT AVAILABLE UNDER SLSS
- ST00-5221 CHK/RSTRT COMPONENT NO. 5741-SC1-09 OS/VS1 RELEASE 3.1 This manual is equivalent to SJD2-2054-04. Microfiche NOT AVAILABLE UNDER SLSS
- ST00-5222 <u>J212</u> <u>FETCH COMPONENT NO. 5741-SC1-C7 OS/VS1 RELEASE 3.1</u> This manual is equivalent to SJD2-2055-04. Microfiche NOT AVAILABLE UNDER SLSS

- ST00 ST00-5223 PAM COMPONENT NO. 5741-SC1-D2 OS/VS1 RELEASE 3.1 This manual is equivalent to SJD2-2059-04. Microfiche NOT AVAILABLE UNDER SLSS ST00-5224 LINK EDITOR COMPONENT NO. 5741-SC1-04 OS/VS1 RELEASE 3.1 This manual is equivalent to SJD2-2068-04. Microfiche NOT AVAILABLE UNDER SLSS ST00-5225 <u>IBCOMPRS</u> COMPONENT NO. <u>5741-SC1-IO OS/VS1</u> <u>RELEASE</u> <u>3.1</u> This manual is equivalent to SJD2-2077-03. Microfiche NOT AVAILABLE UNDER SLSS ST00-5226 <u>JECDASDI COMPONENT NO. 5741-SC1-II OS/VS1 RELEASE 3.1</u> This manual is equivalent to SJD2-2078-03. Microfiche NOT AVAILAELE UNDER SLSS ST00-5229 This manual is equivalent to SJD2-2098-03. Microfiche NOT AVAILABLE UNDER SLSS ST00-5230 PASSWORD PROTECT COMPONENT NO. 5741-SC1-DC OS/VS1 RELEASE 3.1 This manual is equivalent to SJD2-2100-02. Microfiche NOT AVAILABLE UNDER SLSS ST00-5231 RES COMPONENT NO. 5741-SC1-CC OS/VS1 RELEASE 3.1 This manual is equivalent to SJD2-2101-04. Microfiche NOT AVAILABLE UNDER SLSS ST00-5232 TEBEDIT COMPONENT NO. 5741-SC1-U9 OS/VS1 RELEASE 3.1 This manual is equivalent to SJD2-2102-01. Microfiche NOT AVAILABLE UNDER SLSS
- ST00-5233 RES COMPONENT NO. 5741-SC1-BB OS/VS1 RELEASE 3.1 This manual is equivalent to SJD2-2105-03. Microfiche NOT AVAILABLE UNDER SLSS
- ST00-5234 EX F/P SIMULATOR COMPONENT NO. 5741-SC1-CP OS/VS1 RELEASE 3.1 This manual is equivalent to SJD2-2110-02. Microfiche NOT AVAILABLE UNDER SLSS
- ST00-5235 MIP <u>COMPONENT NO. 5741-SC1-C8 OS/VS1 RELEASE</u> 3.1 This manual is equivalent to SJD2-2111-03. Microfiche NOT AVAILABLE UNDER SLSS
- ST00- 5236 VIAM COMPONENT NO. 5741-SC1-23 OS/VS1 RELEASE 3.1 This manual is equivalent to SJD2-2113-00. Microfiche NOT AVAILABLE UNDER SLSS
- ST00-5237 <u>IDCAMS COMPONENT NO. 5741-SC1-DK OS/VS1 RELEASE 3.1</u> This manual is equivalent to SJD2-2114-02. Microfiche NOT AVAILABLE UNDER SLSS
- ST00-5238 3890 DOC PROC COMPONENT NO. 5741-SC1-DG OS/VS1 RELEASE 3.1 This manual is equivalent to SJD2-2115-01. Microfiche NOT AVAILABLE UNDER SLSS
- ST00-5239 <u>3886 OCR COMPONENT NO. 5741-SC1-DL OS/VS1 RELEASE</u> 3.1 This manual is equivalent to SJD2-2116-01. Microfiche NOT AVAILABLE UNDER SLSS

- ST00-5240 <u>VSAM COMPONENT NO. 5741-SC1-DE OS/VS1 RELEASE 3.1</u> This manual is equivalent to SJD2-2118-00. Microfiche
 - NOT AVAILABLE UNDER SLSS
- ST00-5241 <u>HMASMP</u> <u>COMPONENT NO. 5741-SC1-30</u> OS/VS1 <u>RELEASE</u> 3.1 This manual is equivalent to SJD2-2120-01. Microfiche NOT AVAILABLE UNDER SLSS
- ST00-5242 <u>ISSP COMPONENT NO. 5741-SC1-BK OS/VS1 RELEASE 3.1</u> This manual is equivalent to SJD2-2122-01. Microfiche NOT AVAILABLE UNDER SLSS
- ST00-5243 <u>TCAM</u> COMPONENT NO. 5741-SC1-21 OS/VS1 RELEASE 3.1 This manual is equivalent to SJD2-2124-01. Microfiche NOT AVAILABLE UNDER SLSS
- ST00-5244 <u>SYS. GEN. COMPONENT NO. 5741-SC1-S1 OS/VS1 RELEASE</u> 3.1 This manual is equivalent to SJD2-2128-00. Microfiche NOT AVAILABLE UNDER SISS
- ST00-5245 <u>IMCOSJQD COMPONENT NO. 5741-SC1-19 OS/VS1 RELEASE 3.1</u> This manual is equivalent to SJD2-2129-01. Microfiche NOT AVAILABLE UNDER SLSS
- ST00-5246 SSS HOST SUPPORT COMPONENT NO. 5741-SC1-SS OS/VS1 RELEASE 3.1 This manual is equivalent to SJD2-2133-0. Microfiche NOT AVAILABLE UNDER SLSS
- ST00-5247 <u>JOB LIST MGR. COMPONENT NO. 5741-SC1-BJ OS/VS1 RELEASE 3.1</u> This manual is equivalent to SJD2-2140-01. Microfiche NOT AVAILABLE UNDER SLSS
- ST00-5248 <u>MODULE/MACRO TOTAL SYSTEM INDEX (5741-SC1 COMPONENTS)</u> <u>OS/VS1 RELEASE 3.1</u> This manual is equivalent to SJD2-2004-04. Microfiche NOT AVAILABLE UNDER SLSS
- ST00-5249 <u>SYSTEM LOG. COMPONENT NO. 5741-SC1-BE OS/VS1 RELEASE 3.1</u> This manual is equivalent to SJD2-2025-04. Microfiche NOT AVAILABLE UNDER SLSS
- ST00-5250 <u>SYSTEM STATUS COMPONENT NO. 5741 OS/VS1 RELEASE</u> 3.1 This manual is equivalent to SJD2-2117-03. Microfiche NOT AVAILABLE UNDER SLSS
- ST00-5275 <u>ACCESS METHOD SERVICES, LISTINGS - DOS/VS RELEASE 30</u> <u>COMPONENT NO. 5745-SC-AMS</u> This manual is equivalent to SYC7-1933-01. Microfiche NOT AVALLABLE UNDER SLSS
- ST00-5276 <u>DISK ERP LISTINGS - DOS/VS RELEASE</u> <u>30 - COMPONENT NO.</u> <u>5745-SC-DKE</u> This manual is equivalent to SYC7-1938-02. Microfiche NOT AVAILABLE UNDER SLSS
- ST00-5277 <u>DISPLAY OPERATOR CONSOLE LISTINGS - DOS/VS RELEASE 30</u> <u>- COMPONENT NO. 5745-SC-DOC</u> This manual is equivalent to SYC7-1939-01. Microfiche NOT AVAILABLE UNDER SLSS
- ST00-5278 JOB CONTROL LISTINGS - DOS/VS RELEASE 30 - COMPONENT NO. 5745-SC-JCL This manual is equivalent to SYC7-1948-02.

ST00

Microfiche NOT AVAILABLE UNDER SLSS

ST00-5279 <u>LIBRARIAN LISTINGS - DOS/VS RELEASE 30</u> <u>- COMPONENT NO. 5745-SC-LBR</u> This manual is equivalent to SYC7-1949-02. Microfiche NOT AVAILABLE UNDER SLSS

ST00-5280 <u>LINKAGE EDITOR LISTINGS - DOS/VS RELEASE 30</u> <u>- COMPONENT NO. 5745-SC-LNK</u> This manual is equivalent to SYC7-1950-02. Microfiche NOT AVAILABLE UNDER SLSS

ST00-5281 <u>P D AIDS LISTINGS - DOS/VS RELEASE 30 - COMPONENT NO.</u> <u>5745-SC-PDA</u> This manual is equivalent to SYC7-1954-02. Microfiche NOT AVAILABLE UNDER SLSS

ST00-5282 <u>RMSR LISTINGS - DOS/VS RELEASE 30 - COMPONENT NO.</u> <u>5745-SC-RMS</u> This manual is equivalent to SYC7-1958-02. Microfiche NOT AVAILABLE UNDER SLSS

- ST00-5283 <u>SYSTEM UTILITY PROGRAM LISTINGS - DOS/VS RELEASE 30</u> <u>- COMPONENT NO. 5745-SC-UTL</u> This manual is equivalent to SYC7-1962-02. Microfiche NOT AVAILABLE UNDER SLSS
- ST00-5284 <u>VSAM LISTINGS - DOS/VS RELEASE 30 - COMPONENT NO.</u> <u>5745-SC-VSM</u> This manual is equivalent to SYC7-1963-02. Microfiche NOT AVAILABLE UNDER SLSS
- ST00-5285 DOS <u>DISTRIBUTION PROGRAM LISTINGS</u> <u>-</u> <u>DOS/VS</u> <u>RELEASE</u> 30 <u>-</u> <u>COMPONENT NO. 5745-SC-DIS</u> This manual is equivalent to SYC7-1964-02 Microfiche NOT AVAILABLE UNDER SLSS
- ST00-5286 <u>MICROFICHE INDEX LISTINGS - DOS/VS RELEASE 30</u> <u>- COMPONENT NO. 5745</u> This manual is equivalent to SYC7-1965-03. Microfiche NOT AVAILABLE UNDER SLSS
- ST00-5287 <u>VTAM LISTINGS - DOS/VS RELEASE 30</u> <u>- COMPONENT NO.</u> 5745-SC-VTM This manual is equivalent to SYC7-1968-00. Microfiche NOT AVAILABLE UNDER SLSS
- ST00-5288 <u>TOLTEP LISTINGS - DOS/VS RELEASE</u> 30 - <u>COMPONENT NO. 5745-SC-TLT</u> This manual is equivalent to SYC7-1969-00. Microfiche NOT AVAILABLE UNDER SLSS
- ST00-5289 <u>SUBSYSTEM SUPPORT SERVICES LISTINGS</u> - DOS/VS RELEASE 30 <u>- COMPONENT NO. 5745-SC-SSS</u> This manual is equivalent to SYC7-1970-01. Microfiche NOT AVAILABLE UNDER SLSS
- ST00-5290 <u>3600 FINANCE COMM. SYSTEM LISTINGS - DOS/VS RELEASE 30</u> <u>- COMPONENT NO. 5745-SC-124</u> This manual is equivalent to SYC7-1971-00. Microfiche NOT AVAILABLE UNDER SLSS
- ST00-5291 <u>POWER/VS LISTINGS - DOS/VS RELEASE 30</u> <u>- COMPONENT NO. 5745-SC-PWR</u> This manual is equivalent to SYC7-1976-01. Microfiche NOT AVAILABLE UNDER SLSS

GT21-5097 OS AND OS/VS PROGRAMMING SUPPORT FOR IBM 3505 CARD READER AND 3525 CARD PUNCH OS/VSI RELEASE 2.0, 2.6, 3.0, 3.1 OS/VS2 RELEASE 1.0, 1.6, 1.7, 2.0 This manual is equivalent to GC21-5097-00. Manual SLSS - ORDER NO. SUBSCRIPTION ONLY GT24-5090 05/V51 PLANNING AND USE GUIDE - PROGRAM NUMBER 5741 This manual is equivalent to GC24-5090-00 and is for use with OS/VS1 Release 1. Manual, 240 pages SLSS - ORDER NO. SUBSCRIPTION ONLY GT24-5091 05/VS PROGRAMMER'S REFERENCE DIGEST 05/VS2 RELEASE 1.0, 1.6 AND 05/VS1 RELEASE 2.0, 2.6 Back issue of GC24-5091-2. Reference Digest SLSS - ORDER NO. SUBSCRIPTION ONLY GT24-5093 OS/VS1 DEBUGGING GUIDE This manual is equivalent to GC24-5093-00 and is for use with OS/VS1 Release 1. Manual, 168 pages SLSS - ORDER NO. SUBSCRIPTION ONLY GT24-5094 OS/VS1 STORAGE ESTIMATES This manual is equivalent to GC24-5094-00 and is for use with OS/VS1 Release 1. Manual, 168 pages SLSS - ORDER NO. SUBSCRIPTION ONLY GT24-5095 DOS TO OS/VS1 IMPLEMENTATION GUIDE This manual is equivalent to GC24-5095-00 and is for use with OS/VS1 Release 1. Manual, 309 pages SLSS - ORDER NO. SUBSCRIPTION ONLY GT24-5099 OS/VS1 JCL REFERENCE COMPONENT NO. 5741-SC1-DK OS/VS1 RELEASE 3.0,3.1 This manual is equivalent to GC24-5099-00. Manual SLSS - ORDER NO. SUBSCRIPTION ONLY GT24-5100 OS/VS1 JCL SERVICES COMPONENT NO. 5741-SC1-DK OS/VS1 RELEASE 3.0,3.1 This manual is equivalent to GC24-5100-00. Manual SLSS - ORDER NO. SUBSCRIPTION ONLY GT24-5103 CS/VS1 SUPERVISOR SERVICES & MICRO INSTRUCTIONS OS/VS1 RELEASE 3.0 This manual is equivalent to GC24-5103. Manual SLSS - ORDER NO. SUBSCRIPTION ONLY GT24-5106 OS/VS1 3540 PROGRAMMER'S REF. COMPONENT NO. 5741-SC1-DN OS/VS1 RELEASE 1.0,2.0,3.0,3.1 This manual is equivalent to Gc24-5106-00. Manual SLSS - ORDER NO. SUBSCRIPTION ONLY GT24-5107 OS/VS2 3540 PROGRAMMER'S REF. OS/VS2 RELEASE 1.0, 1.6, 1.7, $\frac{2.0}{1}$ This manual is equivalent to GC24-5107-00. Manual SLSS - ORDER NO. SUBSCRIPTION ONLY GT26-3783 OS/VS DATA MANAGEMENT SERVICE GUIDE OS/VS1 RELEASE 1.0, 2.0, 2.6, OS/VS2 RELEASE 1.0, 1.6 This manual is equivalent to GC26-3783-2. Manual //30///5742 GT26-3784 OS/VS CHECKPOINT/RESTART OS/VS1 RELEASE 2.0, 2.6 OS/VS2 RELEASE 1.0, 1.6 This manual is equivalent to GC26-3784-2. Manual //36///5742

GT28

OS/VS SYSTEM GENERATION INTRODUCTION OS/VS1 RELEASE 1.0, 2.0

GT26-3790

 $\frac{6}{2.6}$ This manual is equivalent to GC26-3790-1. Manual SLSS - ORDER NO. SUBSCRIPTION ONLY GT26-3791 -3791 OS/VSI <u>SYSTEM GENERATION REFERENCE</u> This publication is equivalent to GC26-3791-00 and is for use with OS/VSI Release 1. Manual, 236 pages SLSS - ORDER NO. SUBSCRIPTION ONLY GT26-3792 OS/VS2 SYSTEM GENERATOR REFERENCE This manual is equivalent to GC26-3792-0 and is for use with OS/VS Release 1.0/1.6. Manual SLSS - ORDER NO. SUBSCRIPTION ONLY GT26-3795 OS/VS1 TAPE LABELS - RELEASE 1.0, 2.0, 2.6 Back issue of GC26-3795-1. Manual // 30///5742 GT26-3813 OS/VS LINKAGE EDITOR AND LOADER OS/VS1 RELEASE 1.0, 2.0, 2.6 OS/VS2 RELEASE 1.6 This manual is equivalent to GC26-3813-1. Manual //31///5742 GT26-3818 OS/VS VSAM PROGRAMMER*S GUIDE OS/VS1 RELEASE 1.6 - OS/VS2 RELEASE 2.6 This manual is equivalent to GC26-3818-0. Manual SLSS - ORDER NO. SUBSCRIPTION ONLY GT26-3819 SOS/VS1 ACCESS METHOD (VSAM) OPTION FOR ADVANCED APPLICATIONS RELEASE 2.0, 2.6 Back issue of GC26-3819-0. Manual //30///5742 GT26-3830 OS/VS2 DATA MANAGEMENT OS/VS2 RELEASE 2.0 This manual is equivalent to GC26-3830-0. Manual, 124 pages SLSS - ORDER NO. SUBSCRIPTION ONLY GT26-3837 OS/VS1 DATA MANAGEMENT FOR SYSTEM PROGRAMMERS OS/VS1 RELEASE 3.0 This manual is equivalent to GC26-3837-0. Manual SLSS - ORDER NO. SUBSCRIPTION ONLY GT26-3838 OS/VS VSAM PROGRAMMER'S GUIDE OS/VS2 RELEASE 2.0 OS/VS1 RELEASE 3.0 6 3.1 This manual is equivalent to GC26-3838-0. Manual SLSS - ORDER NO. SUBSCRIPTION ONLY GT27-6979 OS/V52 SUPERVISOR SERVICES AND MACRO INSTRUCTIONS OS/V52 RELEASE 1.6 AND OS/V51 RELEASE 1.0,2.0,2.6 This manual is equivalent to GC27-6972-2. Manual, 36 pages // 36///5742 GT27-6980 OS/VS BTAM This manual is equivalent to GC27-6980-0, GN27-1397-0. Manual SLSS - ORDER NO. SUBSCRIPTION ONLY GT28-0601 OS/VS2 <u>RELEASE 1</u> <u>GUIDE</u> This manual is equivalent to GC28-0601-0 and is for use with OS/VS Release 1.0. Manual SLSS - ORDER NO. SUBSCRIPTION ONLY GT28-0604 OS/VS2 STORAGE ESTIMATES OS/VS2 RELEASE 1.0,1.6 This manual is equivalent to GC28-0604-0. Manual //34///5742

251

GT28-0618 OS/VS JCL REFERENCES OS/VS2 RELEASE 1.0,1.6,1.7 OS/VS1 - 1.0,2.0,2.6 This manual is equivalent to GC28-0618-2. Manual //36///5742

- GT28-0631 OS/VS DATA MANAGEMENT FOR SYSTEM PROGRAMMERS OS/VS2 RELEASE 1.6,1.7 OS/VS1 - 1.0,2.0,2.6 This manual is equivalent to GC28-0631-2. Manual //30///5742
- GT28-0632 OS/VS2 DEBUGGING GUIDE OS/VS2 RELEASE 1.0,1.6,1.7 This manual is equivalent to GC28-0632-1,TNL GN28-2560-0. Manual //37///5742
- GT28-0633 OS/VS2 SYSTEM PROGRAMMING LIBRARY SERVICE AIDS OS/VS2 RELEASE 1.0, 1.6 AND OS/VS1 RELEASE 1.0,2.0,2.6 This manaul is equivalent to GC28-0633-1, GN28-2540. Manual //37///5742
- GT28-0636 OS/VS OLTEP This manual is equivilant to GC28-0636-00 and is for use with OS/VS1 Release 1. Manual, 76 pages SLSS - ORDER NO. SUBSCRIPTION ONLY
- GT28-0638 OS/VS, SYS1.LOGREC ERROR RECORDING This manual is equivalent to GC28-0638-00 and is for use with OS/VS1 Release 1. Manual, 84 pages SLSS - ORDER NO. SUBSCRIPTION ONLY
- GT28-0640 OS/VS DYNAMIC SUPPORT SYSTEM OS/VS2 RELEASE 1.0, 1.6 OS/VS1 RELEASE 2.0, 2.6 This manual is equivalent to GC28-0640. Manual //37///5742
- GT28-0644 <u>OS/VS2 TSO GUIDE OS/VS2 RELEASE 1.0, 1.6</u> This manual is equivalent to GC28-0644-0 Manual //39///5742
- GT28-0645 OS/VS2 TSO TERMINAL USER'S GUIDE OS/VS2 RELEASE 1.0,1.6 This manaul is equivalent to GC28-0645-0. Manual //39///5742
- GT28-0646 OS/VS2 TSO COMMAND LANGUAGE REFERENCE OS/VS2 RELEASE This manual is equivalent to GC28-0646-0, GN28-2537. Manual //39///5742
- GT28-0648 OS/VS2 TSO GUIDE TO WRITING A TERMINAL MONITOR PROGRAM OR A COMMAND PROCESSOR OS/VS2 RELEASE 1.0,1.6 This manual is equivalent to GC28-0648-0. Manual //39///5742
- GT28-0666 <u>OS/VS1</u> <u>OLTEP - RELEASE 2.0, 2.6</u> Back issue of GC28-0666-0. Manual SLSS - ORDER NO. SUBSCRIPTION ONLY
- GT28-0667 OS/VS2 PLANNING AND USE GUIDE OS/VS2 RELEASE 1.0, 1.6 This manual is equivalent to GC20-0667-0. Manual, 34 pages //34///5742
- GT28-0668 <u>OS/VS1 SYS1.LOGREC ERROR RECORDING OS/VS1 RELEASE</u> 3.0 This manual is equivalent to GC28-0668-0. Manual SLSS - ORDER NO. SUBSCRIPTION ONLY

GT28-0677 OS/VS2 SYSTEM PROGRAMMING LIBRARY: SYS. 1 LOGREC ERROR RECORDING OS/VS2 RELEASE 2.0 This manual is equivalent to GC28-0677-0. Manual, 124 pages SLSS - ORDER NO. SUBSCRIPTION ONLY

GT28-0681

OS/VS2 INITIALIZATION & TUNING GUIDE OS/VS2 RELEASE 2.0 This manual is equivalent to GC28-0681-0. Manual, 187 pages SLSS - ORDER NO. SUBSCRIPTION ONLY

GT28-0682

- <u>OS/VS2 JOB MANAGEMENT, SUPERVISOR, § TSO OS/VS2 RELEASE 2.0</u> This manual is equivalent to GC28-0682-0. Manual, 187 pages SLSS - ORDER NO. SUBSCRIPTION ONLY
- GT28-0691 OS/VS2 TSO ENHANCEMENTS OS/VS2 RELEASE 1.6.1.7 This manual is equivalent to GC28-0619-0. Manual SLSS - ORDER NO. SUBSCRIPTION ONLY

GT28-0692

05/05/25 JCL 05/VS2 RELEASE 2.0 This manual is equivalent to GC28-0692-0. Manual, 187 pages SLSS - ORDER NO. SUBSCRIPTION ONLY

GT28-6762

OS/WVT AND OS/VS2 TSO TERMINALS MANUAL This manual is equivalent to GC28-6762-0 and is for use with OS Release 20.1 and 21. Manual, 60 pages NOT AVAILABLE UNDER SLSS

GT28-6878

OS/VS1 RES SYSTEM PROGRAMMER'S GUIDE VS1 RELEASE 2.0 AND 2.6 This manual is equivalent to GC28-6878-0. Manual, 173 pages SLSS - ORDER NO. SUBSCRIPTION ONLY

GT28-6879

OS/VS1 RES WORKSTATION USERS GUIDE, RELEASE 2.0, 2.6 Back issue of GC28-6879-0. Manual SLSS - ORDER NO. SUBSCRIPTION ONLY

GT30-2025

OS TCAM USER'S GUIDE - PROG. NO. 360S-CQ-548 OS/VS2 RELEASE 1.0 and OS/VS1 RELEASE 1.0, 2.0 This manual is equivalent to GC30-2025-0. Manual, 238 pages SLSS - ORDER NO. SUBSCRIPTION ONLY

GT33-4010

05/4010 05/452, DOS/VS AMD VM/370 ASSEMBLER LANGUAGE 05/452 RELEASE 1.0,1.6,1.7, OS/451 - 1.0,2.0,2.6 DOS/VS - 28,29 This manual is equivalent to GC33-4010-1 and TMLS GN33-8166-0 GN33-8168-0. Manual //21///5742

GT33-4021 OS/VS

OS/VS AND VM/370 ASSEMBER PROGRAMMER'S GUIDE OS/VS2 RELEASE 1,6,1.7 OS/VS1 1.0,2.0,2.6 This manual is equivalent to GC33-4021-1. Manual //21///5742

GT33-4024 <u>GUIDE TO THE DOS/VS ASSEMBLER</u> - <u>RELEASE 28</u> Back issue of GC33-4024-0. Manual SLSS - ORDER NO. SUBSCRIPTION ONLY

- GT33-5370 <u>INTRODUCTION TO DOS/VS - RELEASE 28</u> Back issue of GC33-5370-1. Manual SLSS - ORDER NO. SUBSCRIPTION ONLY
- GT33-5371 <u>DOS/VS</u> <u>SYSTEM MANAGEMENT GUIDE - RELEASE 28</u> Back issue of GC33-5371-1. Manual SLSS - ORDER NO. SUBSCRIPTION ONLY

GT33

GT33-5372 DOS/VS DATA MANAGEMENT GUIDE - RELEASE 28 Back issue of GC33-5372-1. Manual SLSS - ORDER NO. SUBSCRIPTION ONLY GT33-5373 DOS/VS SUPERVISOR AND 1/0 MACROS - RELEASE 28 Back issue of GC33-5373-1. Manual SLSS - ORDER NO. SUBSCRIPTION ONLY GT33-5375 DOS/VS DASD LABELS - RELEASE 28 Back issue of GC3305375-0. Manual SLSS - ORDER NO. SUBSCRIPTION ONLY GT33-5376 DOS/VS SYSTEM CONTROL STATEMENTS - RELEASE 28 Back issue of GC33-5376-0. Manual SLSS - ORDER NO. SUBSCRIPTION ONLY GT33-5377 DOS/VS SYSTEM <u>GENERATION</u> - <u>RELEASE</u> 28 Back issue of GC33-5377-0. Manual SLSS - ORDER NO. SUBSCRIPTION ONLY GT33-5378 DOS/VS OPERATING PROCEDURES - RELEASE 28 Back issue of GC33-5378-0. Manual SLSS - ORDER NO. SUBSCRIPTION ONLY GT33-5379 DOS/VS MESSAGE - RELEASE 28 Back issue of GC33-5379-1. Manual SLSS - ORDER NO. SUBSCRIPTION ONLY GT33-5380 DOS/VS SERVICEABILITY AIDS DEBUGGING PROCEDURES RELEASE 28 Back issue of GC33-5380-0. Manual SLSS - ORDER NO. SUBSCRIPTION ONLY GT33-5381 DOS/VS SYSTEM UTILITIES - RELEASE 28 Back issue of GC33-5381-0. Manual SLSS - ORDER NO. SUBSCRIPTION ONLY GT33-5382 DOS/VS UTILITIES ACCESS METHOD SERVICES - RELEASE 28 Back issue of GC33-5382-0. Manual SLSS - ORDER NO. SUBSCRIPTION ONLY GT33-5388 MODEL 20 DOS/VS EMULATOR ON SYSTEM/370 - REFERENCE RELEASE 28 Back issue of GC33-5388-0. Manual SLSS - ORDER NO. SUBSCRIPTION ONLY GT33-5403 DOS/VS PLANNING GUIDE TO POWER/VS RELEASE 2.9 This manual is equivalent to GC33-5403-0. Manua 1 SLSS - ORDER NO. SUBSCRIPTION ONLY GT35-0005 OS/VS UTILITIES - OS/VS1 RELEASE 1.0, 2.0, 2.6 OS/VS2 RELEASE 1.0, 1.6 This manual is equivalent to GC35-0005-1. Manual //32///5742 GT35-0009 OS/VS ACCESS METHOD SERVICES OS/VS2 RELEASE 1.6,1.7 OS/VS1 - 2.0,2.6 This manual is equivalent to GC35-0009-0. Manual, 20 pages SLSS - ORDER NO. SUBSCRIPTION ONLY GT38-0110 OPERATORS LIBRARY: OS/VS1 REFERENCE MANUAL This document is equivalent to GC38-0110-01 and is for use with OS/VS1 Release 1.

Manual

ST64

SLSS - ORDER NO. SUBSCRIPTION ONLY

GT38-0120 OP ERATORS LIBRARY OS/VS CONSOLE CONFIGURATIONS OS/VS1 RELEASE 2.0, 2.6 OS/VS2 RELEASE 1.0, 1.6 This manual is equivalent to GC38-0120-2. Manual // 40///5742 GT38-0210 OS/VS2 <u>REFERENCE - OS/VS2</u> <u>RELFASE 1.0,1.6</u> This manual is equivalent to GX38-0210-0 Manual // 40///5742 GT38-0255 OPERATOR'S LIBRARY: OS/VS1 DISPLAY CONSOLES This manual is equivalent to GC38-0255-00 and is for use with OS/VS1 Release 1. Manual, 80 pages SLSS - ORDER NO. SUBSCRIPTION ONLY GT38-0260 OS/VS2 OPERATOR'S GUIDE DISPLAY CONSOLES - OS/VS2 RELEASE 1.0,1.6 This manual is equivalent to GC38-0260-0,GN27-1431 Manual // 30///5742 GT38-1001 This manual is equivalent to GC38-1001-00 and is for use with OS/VS1 Release 1. Manual, 260 pages SLSS - ORDER NO. SUBSCRIPTION ONLY GT38-1002 NOS/VS2 <u>MESSAGE LIBRARY:VS2 SYSTEM MESSAGES - OS/VS2</u> <u>RELEASE 1.6</u> This manual is equivalent to GC38-1002-1 Manual // 40///5742 GT38-1003 OS/VS MESSAGE LIBRARY: SYSTEM CODES This manual is equivalent to GC38-1001-00 and is for use with OS/VS1 Release 1. Manual SLSS - ORDER NO. SUBSCRIPTION ONLY GT38-1007 OS/VS <u>MESSAGE LIBRARY: LINKAGE EDITOR AND LOADER MESSAGES</u> OS/VS1 <u>RELEASE</u> 2.0, 2.6 <u>OS/VS2</u> <u>RELEASE</u> 1.0, 1.6 This manual is equivalent to GC38-1007-2. Manual //31///5742 GT38-1008 DS/VS2 <u>MESSAGE LIBRARY:VS2</u> <u>SYSTEM CODES - OS/VS2 RELEASE</u> <u>1.0,1.6</u> This manual is equivalent to GC38-1008-0,GN28-2558 Manual // 40///5742 GT38-1010 SLSS - ORDER NO. SUBSCRIPTION ONLY ST63-8041 05/VS <u>AND</u> VM/370 <u>ASSEMBLER</u> <u>LOGIC</u> <u>05/VS2</u> <u>RELEASE</u> <u>1.0,1.6,1.7</u> <u>05/VS1</u> - <u>1.0,2.0,2.6</u> This manual is equivalent to SY33-8041-0, TNLS SN33-8152-0 SN33-8158. Logic Manual SLSS - ORDER NO. SUBSCRIPTION ONLY ST64-5155 OS/VS1 SUPERVISOR LOGIC This manual is equivalent to SY24-5155-00 and is for use with OS/VS1 Release 1. Manual, 300 pages SLSS - ORDER NO. SUBSCRIPTION ONLY ST64-5156 This manual is equivalent to SY24-5156-00 and is for use with OS/VSI Release 1. Manual, 184 pages SLSS - ORDER NO. SUBSCRIPTION ONLY

ST64-5159 DS/VS CATALOG MANAGEMENT LOGIC This manual is equivalent to SY24-5159-00 and is for use with OS/VS1 Release 1. Manual, 36 pages SLSS - ORDER NO. SUBSCRIPTION ONLY ST64-5160 OS/VS1 IPL AND NIP LOGIC This manual is equivalent to SY24-5160-00 and is for use with OS/VS1 Release 1. Manual, 152 pages SLSS - ORDER NO. SUBSCRIPTION ONLY ST64-5161 05/VS1 JOB MANAGEMENT LOGIC This manual is equivalent to SY24-5161-00 and is for use with OS/VS1 Release 1. Manual, 450 pages SLSS - ORDER NO. SUBSCRIPTION ONLY ST66-3786 OS/VS ISAM LOGIC OS/VS2 RELEASE 1.0, 1.6 OS/VS1 RELEASE 1.0, 2.0, 2.6 This manual is equivalent to SY26-3786-2. Manual SLSS - ORDER NO. SUBSCRIPTION ONLY ST66-3787 DS/VS DADSM LOGIC THis manual is equivalent to SY26-3787-00 and is for use with OS/VS1 Release 1. Manual SLSS - ORDER NO. SUBSCRIPTION ONLY ST66-3788 OS/VS SAM LOGIC - OS/VS2 RELEASE 1.0, 1.6 OS/VS1 RELEASE 1.0, 2.0, 2.6 This manual is equivalent to SY26-3788-2. Manual SLSS - ORDER NO. SUBSCRIPTION ONLY ST66-3789 OS/VS BDAM LOGIC - OS/VS2 RELEASE 1.0, 1.6 OS/VS1 RELEASE 1.0, 2.0, 2.6 This manual is equivalent to SY26-3789-1. Manual SLSS - ORDER NO. SUBSCRIPTION ONLY ST66-3817 OS/VS2 ACCESS METHOD (VSAM) LOGIC COMPONENT NO. 5741-SC1-DE, 5742-SC1-DF OS/VS2 RELEASE 1.6 and OS/VS1 2.6 RELEASE This manual is equivalent to SV26-3817 Manual SLSS - ORDER NO. SUBSCRIPTION ONLY ST66-3820 OS/VS2 CHECKPOINT/RESTART PLM This manual is equivalent to SY26-3820-0 and is for use with OS/VS2 Release 1. Manual SLSS - ORDER NO. SUBSCRIPTION ONLY ST66-3823 05/V52 I/O SUPERVISOR LOGIC This manual is equivalent to SY26-3823-0 and is for use with OS/VS2 Release 1.0. Manual SLSS - ORDER NO. SUBSCRIPTION ONLY ST66-3826 OS/VS2 CATALOG MANAGEMENT LOGIC OS/VS2 RELEASE 2.0 This manual is equivalent to SY26-3826-0. Manual, 224 pages SLSS - ORDER NO. SUBSCRIPTION ONLY ST66-3828 <u>OS/VS2</u> <u>DADSM LOGIC</u> <u>OS/VS2</u> <u>RELEASE</u> 2.0 This manual is equivalent to SY26-3828-0. Manual, 156 pages SLSS - ORDER NO. SUBSCRIPTION ONLY ST66-3832 OS/VS2 SAM LOGIC OS/VS2 RELEASE 2.0 This manual is equivalent to SY26-3832-0. Manual, 224 pages SLSS - ORDER NO. SUBSCRIPTION ONLY

ST68

SLSS - ORDER NO. SUBSCRIPTION ONLY

ST66-3839 OS/VS1 OPEN/CLOSE/EOV LOGIC OS/VS1 RELEASE 3.0 This manual is equivalent to SY26-3839-0. Manual SLSS - ORDER NO. SUBSCRIPTION ONLY ST66-3840 OS/VS1 SAM LOGIC COMPONENT NO. 5741-SC1-D0 OS/VS1 RELEASE 3.0.3.1 This manual is equivalent to SY26-3840-0. Manual SLSS - ORDER NO. SUBSCRIPTION ONLY ST66-3841 05/VS1 VSAM LOGIC COMPONENT NO. 5741-SC1-DE OS/VS1 RELEASE 3.0.3.1 This manual is equivalent to SY26-3841-0. Manual SLSS - ORDER NO. SUBSCRIPTION ONLY ST67-7239 05/V3 RECOVERY MANAGEMENT SUPPORT LOGIC COMPONENT NOS. 5741-SCI-CE AND 5742-SCI-CE This manual is equivalent to SY27-7239-00 and is for use with OS/VSI Release 1. Manual SLSS - ORDER NO. SUBSCRIPTION ONLY ST67-7246 OS/VS <u>BTAM LOGIC</u> - <u>OS/VS1</u> <u>RELEASE</u> <u>1.0</u>, <u>2.0.</u> <u>2,6</u> <u>OS/VS2</u> <u>RELEASE</u> <u>1.0</u>, <u>1.6</u> This manual is equivalent to SY27-7246-0. Manual SLSS - ORDER NO. SUBSCRIPTION ONLY ST68-0605 0605 05/V51 SYSTEM DATA AREAS This manual is equivalent to SY28-0605-00 and is for use with OS/VS1 Release 1. Manual, 260 pages SLSS - ORDER NO. SUBSCRIPTION ONLY ST68-0635 OS/VS1 SERVICE AIDS LOGIC - RELEASE 1.0, 2.0, 2.6 Back issue of SY28-0635-0. Manual SLSS - ORDER NO. SUBSCRIPTION ONLY ST68-0639 05/V5 SYS1.LOGREC ERROR RECORDING LOGIC This manual is equivalent to SY28-0639-00 and is for use with OS/VS1 Release 1. Manual, 148 pages SLSS - ORDER NO. SUBSCRIPTION ONLY ST68-0641 OS/VS2 DYNAMIC SUPPORT SYSTEM LOGIC COMPONENT NOS. 5741-SC1-10, 5742-SC1-10 - OS/VS2 RELEASE 1.0 1.6 AND OS/VS1 RELEASE 2.0, 2.6 This manual is equivalent to ST28-0641-0 Manual SLSS - ORDER NO. SUBSCRIPTION ONLY ST68-0643 OS/VS2 SERVICE AIDS LOGIC - OS/VS2 RELEASE 1.0, 1.6 This manual is equivalent to SY28-0643-0 Manual SLSS - ORDER NO. SUBSCRIPTION ONLY ST68-0649 OS/VS2 TSO CONTROL PLM OS/VS2 RELEASE 1.0, 1.6 This manual is equivalent to SY28-0649-0 Manual SLSS - ORDER NO. SUBSCRIPTION ONLY ST68-0650 05/V52 TERMINAL MONITOR PROGRAM AND SERVICE ROUTINES LOGIC OS/V52 RELEASE 1.0, 1.6 This manual is equivalent to SY28-0650-0 Manual SLSS - ORDER NO. SUBSCRIPTION ONLY ST68-0651 OS/VS2 TSO COMMAND PROCESSOR LOGIC VOLUME 1: ACCOUNT OS/VS2 RELEASE 1.0, 1.6 This manual is equivalent to SY28-0651-0. Manual

SLSS - ORDER NO. SUBSCRIPTION ONLY

OS/VS1 DADSM LOGIC COMPONENT NO. 5741-SC1-D4 OS/VS1 RELEASE 3.0,3.1 This manual is equivalent to SY26-3837-0. Manual

ST66-3837

ST68

ST75

ST73-8557 ST68-0652 05/V52 <u>COMMAND</u> <u>PROCESSOR LOGIC VOLUME IV - OS/V52</u> <u>RELEASE</u> <u>1.0, 1.6</u> This manual is equivalent to SY28-0652-0 DOS/VS LIBRARIAN LOGIC - RELEASE 28 Back issue of SY33-8557-0. Ma nna 1 SLSS - ORDER NO. SUBSCRIPTION ONLY Manual SLSS - ORDER NO. SUBSCRIPTION ONLY ST73-8559 DOS/VS LICCS VOL. I GENERAL INFORMATION & IMPERATIVE MACROS LOGIC - RELEASE 28 Back issue of SY33-8559-0. ST68-0654 05/V52 <u>TERMINAL MESSAGES</u> <u>DIRECTORY</u> <u>OS/V52</u> <u>RELEASE</u> 2.0 This manual is equivalent to SY28-0654-0. Manual, 187 pages SLSS - ORDER NO. SUBSCRIPTION ONLY Manual SLSS - ORDER NO. SUBSCRIPTION ONLY ST73-8560 ST68-0662 OS/VS1 OLTEP LOGIC - RELEASE 2.0, 2.6 Back issue of SY28-0662-0. DS/VS LIOCS VOL. 2 SAM LOGIC - RELEASE 28 Back issue of SY33-8560-0. Manual SLSS - ORDER NO. SUBSCRIPTION ONLY Manual SLSS - ORDER NO. SUBSCRIPTION ONLY ST68-0669 ST73-8562 05/VS1 SYS1.LOGREC ERROR RECORDING LOGIC OS/VS1 RELEASE 3.0 This manual is equivalent to SY28-0669-0. Back issue of SY33-8562-0. Manual SLSS - ORDER NO. SUBSCRIPTION ONLY Manual SLSS - ORDER NO. SUBSCRIPTION ONLY ST73-8564 ST68-0678 OS/VS SYS. 1 LOGREC ERROR RECORDING LOGIC OS/VS2 RELEASE 2.0 This manual is equivalent to SY28-0678-0. DOS/VS UTILITIES ACCESS METHOD SERVICES LOGIC DOS/VS RELEASE 28, 29 6 30 This manual is equivalent to SY33-8564-1. Manual, 258 pages SLSS - ORDER NO. SUBSCRIPTION ONLY Manual SLSS - ORDER NO. SUBSCRIPTION ONLY ST68-6849 OS/VS1 RES RTAM AND WORKSTATION SUPPORT LOGIC RELEASE 2.0, 2.6 Back issue of SY28-6849-0. ST73-8565 DOS/VS POWER PROGRAM LOGIC - RELEASE 28 Back issue of SY33-8565-0. Manual SLSS - ORDER NO. SUBSCRIPTION ONLY Manual SLSS - ORDER NO. SUBSCRIPTION ONLY ST70-2039 ST73-8566 DS/VS TCAM LOGIC This manual is equivalent to SY30-2039-1 and is for use with OS/VS Release 1.0. DSJVS POWER RJE PROGRAM LOGIC - RELEASE 28 Back Issue of SY33-8566-0. Manual Manual SLSS - ORDER NO. SUBSCRIPTION ONLY SLSS - ORDER NO. SUBSCRIPTION ONLY ST73-8570 DOS/VS POWER/VS LOGIC DOS/VS RELEASE 30 This manual is equivalent to SY33-8570-0. ST70-3017 S/370 SUBSYSTEM SUPPORT SERVICES LOGIC OS/VS1 RELEASE 3.1 OS/VS2 REL. 2.0 This manual is equivalent to SY30-3017-01. Manual SLSS - ORDER NO. SUBSCRIPTION ONLY Manual SLSS - ORDER NO. SUBSCRIPTION ONLY ST73-8571 DOS/VS <u>HANDBOOK - RELFASE 28</u> Back issue of SV33-8571-0. Reference Summary SLSS - ORDER NO. SUBSCRIPTION ONLY ST73-8548 05/V52 COMMAND PROCESSOR LOGIC VOLUME II: ECLIS - 05/V52 RELEASE 1.0, 1.6 This manual is equivalent to SY35-8548-0 Manual SLSS - ORDER NO. SUBSCRIPTION ONLY ST75-0004 OS/VS2 TSO COMMAND PROCESSOR LOGIC VOLUME III: TEST OS/VS2 RELEASE 1.0, 1.6 This manual is equivalent to SY35-0004 ST73-8551 DOS/VS SUPERVISOR LOGIC - RELEASE 28 Back issue of SY33-8551-0. Manual SLSS - ORDER NO. SUBSCRIPTION ONLY Manual SLSS - ORDER NO. SUBSCRIPTION ONLY ST73-8552 <u>DOS/VS</u> ERROR RECOVERY & RECORDING TRANSIENTS LOGIC ST75-0005 OS/VS1 UTILITIES LOGIC - RELEASE 1.0, 2.0, 2.6 Back issue of SY35-0005-0. RELEASE 28 Back issue of SY33-8552-0. Manual Manual SLSS - ORDER NO. SUBSCRIPTION ONLY SLSS - ORDER NO. SUBSCRIPTION ONLY ST75-0008 -0008 OS/VS ACCESS METHOD SERVICES LOGIC COMPONENT NOS. 5752-SC1-DK, 5741-SC1-DK, 5742-SC1-DK, OS/VS2 REL. 1.6,1.7, 2.0 OS/VS1 RELEASE 2.0.2.6(3.0,3.0,3.1) This manual is equivalent to SY35-0008-0. Manual SLSS - ORDER NO. SUBSCRIPTION ONLY ST73-8553 DOS/VS LOGICAL TRANSIENTS LOGIC - RELEASE 28 Back issue of SY33-8553-0. Manual SLSS - ORDER NO. SUBSCRIPTION ONLY ST73-8554 DOS/VS SYSTEM SERVICEABILITY - RELEASE 28 Back issue of SY33-8554-0. Manual SLSS - ORDER NO. SUBSCRIPTION ONLY ST75-0010 OS/VS2 ACCESS METHOD SERVICES LOGIC OS/VS2 RELEASE 2.0 This manual is equivalent to SV35-0010-0. Manual, 624 pages SLSS - ORDER NO. SUBSCRIPTION ONLY ST73-8555 DOS/VS IPL AND JOB CONTROL LOGIC - RELEASE 28 Back issue of SY33-8555-0. ST75-0011 OS/VS2 CVOL PROCESSOR LOGIC OS/VS2 RELEASE 2.0 This manual is equivalent to SY35-0011-1. Manual, 224 pages SLSS - ORDER NO. SUBSCRIPTION ONLY Manual SLSS - ORDER NO. SUBSCRIPTION ONLY ST73-8556 DOS/VS LINKAGE EDITOR LOGIC - RELEASE 28 Back issue of SY33-8556-0. Manual SLSS - ORDER NO. SUBSCRIPTION ONLY

255

GX09-1000 -1000 <u>IEM 129-3270 OPERATOR'S REFERENCE SUMMARY</u> This Operator's Reference Summary is a handy compendium of the most frequently needed information for operating the 129-3270 attachment. This summary is for the use of 129-3270 operators; also IBM FE and Marketing personnel. Fanfold Card 3-2/3 x 8-1/2 inches //14//3270,3271,3272,3275,3277,3284,3286,3288,0129/

GX09-1001

-1001 <u>IBM 129-3270 (RPQ 8T0105) OPERATOR'S REFERENCE SUMMARY</u> This Operator'S Reference Summary is a handy compendium of the information needed for operating the key entry attachment to the 129-3270. This summary is for the use of 129-3270 operators; also IBM FE and Marketing personnel. Fanfold Card, 3-2/3 x 8-1/2 inches //14//3270,3271,3272,3275,3277,3284,3286,3288,0129/

GX20-1701

GENERAL PURPOSE SYSTEMS SIMULATOR CODING FORM PROG. NOS. 5734-XS1, XS2, 5736-XS1, XS3, 360A-CS-17X, 19X This form is used in conjunction with the construction of Into form 15 used in conjunction with the construction of models with the GPSS III Simulator. It provides the field formats required by the program as input. Padded Form, 25 sheets, 8 $1/2 \times 11$ NOT AVAILABLE UNDER SLSS

GX20-1702

-1702 <u>PROPORTIONAL RECORD LAYOUT FORM</u> The front side of this form consists of the Proportional Record Layout Form. It is suitable for card, tape, and disk records. Positional markings are 00-99 and 01-100 in decimal notation, and 00-63 and 01-64 in hexadecimal notation. The back side of the form is the record format form. This form permits record layouts to be prepared without the space limitations of positional markings. Spac is also provided for reference data. These are general-purpose forms and may be used for all systems. Padded Form, 25 Sheets, 11 by 16 1/2 NOT AVAILABLE UNDER SLSS Space

GX20-1705

-1705 2311 MODEL 1 DISK STORAGE DRIVE CAPACITY AND TRANSMISSION TIME: REFERENCE SUMMARY A capacity and transmission time reference card arranged in a tabular format. Formulas and examples of how to use the card are included. Reference Card, 3 folds 360,370//07//2311/

GX20-1710

-1710 IBM 2314 DIRECT ACCESS STORAGE FACILITY CAPACITY AND TRANSMISSION TIME REFERENCE CARD This reference card provides a convenient reference and several informative examples for planning and programming purposes. Tables include timing and capacity with and without keys. Reference Card, 3 folds 360,370//07//2314/

GX20-1711

-1711 <u>IEM SYSTEM/360 RECORD LAYOUT WORKSHEET</u> Padded forms showing double word, word, halfword and byte boundaries. Bytes marked to accommodate packed-decimal digits. Provides for two records of 256 positions each, both in hexadecimal and decimal numbering. Padded form, 11 x 6-1/2 inches, 50 sheets per pad NOT AVAILABLE UNDER SLSS

GX 20-1 741

1/41 <u>IBM 1287 OPTICAL READER DOCUMENT TRACING GUIDE</u> This card is a forms-design guide for assisting the 1287 user in the physical layout of input documents. Card, 6 1/4 x 9 1/4 SLSS - ORDER NO. SUBSCRIPTION ONLY

GX 20-1751 This <u>2260 DISPLAY</u> FORMAT This coding sheet is used in designing displays for the 2260. The form provides space for a display to be transmitted from System/360 to a 2260, and expected operator response. Padded Form, 25 sheets, 8 1/2" x 11" NOT AVAILABLE UNDER SLSS

GX20-1759

-1759 <u>IEM 1287 OPTICAL READER DESIGN FORMATS</u> This sheet contains formats for laying out forms to be read by the 1287. The form includes standard mark-read column designs, hand-print blocks from two to seven digits, and optical reference marks. Padded Form, 25 sheets, 8 1/2" x 11" NOT AVAILABLE UNDER SLSS

ATHEMATICAL PROGRAMMING INPUT FORM <u>SYSTEM/360 - 1130</u> This is a Mathematical Programming Input Form 25 sheets The road, 8 1/2 x 11, 3 hole punch. Padded Form, 25 sheets, 8 1/2" x 11" NOT AVAILABLE UNDER SLSS

GX20-1787

GX20-1761

-1787 <u>DEBUGGING AID</u> <u>DIRECT EVALUATION OF FLOATING POINT NUMBERS IN HEXADECIMAL</u> The following tables can be used to evaluate a floating point number represented in hexadecimal form. The technique uses a table lookup in the hexadecimal integer table, and a table lookup in the hexadecimal fraction table. The user unites the integer from the first table with the fraction from the second table, to form one number, and then performs a calculation to obtain the value of the floating point number. number. Pocket-size Booklet 360//01///

GX20-1850

-1850 <u>SYSTEM/370 REFERENCE SUMMARY CARD</u> This reference card is intended primarily for use by S/370 assembly language programmers. It contains basic machine information summarized from the System/370 Principles of Operation (GA22-7000), frequently used information from OS/VS and DOS/VS Assembler Language (GC33-4010), command codes for various I/O devices, and a multi-code translation table. Reference card, accordion-folded 370//01///

GX20-1878

-1878 <u>IBM 3270 INFORMATION DISPLAY</u> <u>SYSTEM REFERENCE SUMMARY</u> This publication is intended for planning purposes only. It will be updated to reflect system changes. The reader is cautioned that the authoritative source for this booklet is the IBM 3270 Information Display System Component Description Manual (GA27-2749). Reference summary, 48 pages //09//3270,3271,3272,3275,3277,3284,3286,3288/ It

GX20-1920

IBM <u>3330</u> <u>SERIES</u> <u>DISK</u> <u>STORAGE</u> (<u>3333</u> <u>MODELS</u> <u>1</u> <u>AND</u> <u>11</u>, <u>3330</u> <u>MODELS</u> <u>1</u>, <u>2</u> <u>AND</u> <u>11</u>): <u>REFERENCE</u> <u>SUMMARY</u> This reference summay summarizes device characteristics and provides a capacity table for records with and without keys. Summary, <u>2</u> folds <u>370//07//3330,3333/</u>

GX20-1924

-1924 <u>IBM VIRTUAL MACHINE FACILITY/370: BASIC LANGUAGE REFERENCE</u> <u>SUMMARY - PROGRAM PROD 5749</u> The Basic Language Reference Summary, Order No. GX20-1924, gives essential details of the IBM VM/370 BASIC language including brief examples of VM/370 BASIC commands, program execution, correction statements, and lists the various elements of the language. For a complete description of VM/370 BASIC refer to the publication IBM Virtual Machine Bacility(270, BASIC refer to the publication North Anguage North Angu Yar336 DASIC FEFET to the publication FBM Virtual Machin Facility/370: BASIC Language Reference Manual, Order No. GC20-1803. Summary, 8 cards //23///5749

GX20-1926 <u>IBM VIRTUAL MACHINE FACILITY/370: QUICK GUIDE FOR USERS</u> <u>REFERENCE SUMMARY - PROG. PROD. 5749</u> This publication describes the essential VM/370 operations for the new user. It also provides a brief description of all VM/370 commands for the experienced user. Only a limited amount of prior VM/370 knowledge is assumed for the section on VM/370 operations. See the "Preface" for prerequisite publications. The user of the command descriptions section should have a thorough understanding of VM/370 command syntax and usage. Summary booklet, 200 pages //20///5749

GX20-1927

-1927 ASP VERSION 3 ASYMMETRIC MULTIPROCESSING SYSTEM: OPERATORS REFERENCE BOOKLET - PROG. NO. 360A-CX-15X This publication is a pocket-size reference summary of all commands and dynamic support programs (DSP) names, descriptions and commands. Handbook, 14 pages 360, 370//36/0ASP//

GX20-1961 SUMMARY OF VM/370 CP AND CMS COMMANDS A reference summary supplement to the Quick Guide (GX20-1926) that gives command descriptions as well as command formats for the CP and CMS environment within the Virtual Machine Pocket size fanfold //20///5749

GX20

GX20-1972 -1972 <u>IEM 3890 DOCUMENT PROCESSOR REFERENCE SUMMARY</u> This summary card is intended for 3890 users and program-mers. Information in this publication is extracted from the 3890 Document Processor Machine and Programming Description (GA24-3612), which is the authoritive reference source and will be the first to reflect changes. Reference Card, 3-5/8 x 8-1/2 inches, 8 panels 370//04//3890/

GX20-8020

-8020 <u>FLOWCHARTING TEMPLATE</u> This plastic template provides cut-out shapes for drawing standard symbols used frequently in flowcharting computer systems and programs. It is enclosed in an envelope outlining definitions of symbols and use of the template. More details are given in the Data Processing Techniques manual on FLOWCHARTING TECHNIQUES (GC20-8152). Techniques. 10 to a set Template, 10 to a set NOT AVAILABLE UNDER SLSS

GX21-9011

TIEM 1062 PROGRAM TAPE LAYOUT SHEET Sheet used to code 1062 Program Tape. Padded Form, 8 1/2 x 11, one side, 50 sheets NOT AVAILABLE UNDER SLSS

GX21-9017 <u>IBM 1062 TERMINAL RECORD TAPE, DOCUMENT PEED,</u> <u>PRINTER PLANNING CHART</u> Form used for planning terminal record tape, document feed and printer output. Padded Form NOT AVAILABLE UNDER SLSS

GX21-9030

This template gives a scaled representation of the physical planning specifications of the IBM 1030 Data Collection System System. Template, 8 1/2 x 11, 1 page //15//1030,1031,1032/

GX21-9090

RPG <u>OUTPUT-FORMAT SPECIFICATIONS (FORM)</u> This is a form for coding RPG output-format specifications for the IBM System/3, System/360, and 1130. It is printed in reproduceable green ink. Padded Form, 50 sheets NOT AVAILABLE UNDER SLSS

GX21-9091

RPG EXTENSIONS AND LINE COUNTER SPECIFICATIONS SHEET This form is provided as an aid to the programmer writing an RPG program for the IBM System/3, System/360, and 1130. It is printed in reproducible green ink. Padded Form, 50 sheets NOT AVAILABLE UNDER SLSS

GX21-9092 -9092 <u>RPG CONTROL CARD AND FILE DESCRIPTION SPECIFICATIONS FORM</u> This form is provided as an aid to the programmer writing ar RPG program for the IBM System/3, System/360, and 1130. It is printed in reproduceable green ink. Padded form, 25 sheets NOT AVAILABLE UNDER SLSS

GX21-9093 RPG <u>CALCULATION SPECIFICATIONS SHEET</u> This is a form for coding RPG calculation specifications for the IBM System/3, System/360, and 1130. It is printed in reproduceable green ink. Padded Form, 50 sheets NOT AVAILABLE UNDER SLSS

GX21-9094

9094 <u>RPG INPUT SPECIFICATIONS FORM</u> This form is provided as an aid to the programmer writing an RPG program for the IBM System/3. It is printed in reproduceable green ink. Padded Form, 50 sheets NOT AVAILABLE UNDER SLSS

GX21-9106 5106 JEM 1288 DOCUMENT GAUGE FOR MACHINE SETUP An illustrated and descriptive document - alignment and machine-setup instruction folder. Reference Card, 2 pages 360,370//04//1288/

GX21-9129 RFG DEBUGGING TEMPLATE This template is a quick tool for programmers debugging RPG. Template SLSS - ORDER NO. SUBSCRIPTION ONLY

GX22 GX21-9155 This template is for those people responsible for the physical planning layout of a 3740 Data Entry System installation. Template //15//3740,3741,3742,3747,3713/ GX21-9171 This <u>3747</u> <u>DATA CONVERTER REFERENCE CARD</u> This reference card is provided as an aid to the operation when an error occurs on the 3747 Data Converter. It contains the message codes for the messages which will occur most often. Card, 4 pages //08//3747/ GX21-9172 -9172 <u>IBM 3741/3742 REFERENCE CARD</u> This reference card is provided as an aid to the operator using the 3741 Data Station or 3742 Dual Data Station. It contains error codes, program codes, required data set label fields, and status line. Card, 4 pages //08//3741,3742/ GX 21-91 85 The JT47 DATA CONVERTER RUN SHEET The IBM 3747 Data Converter Run Sheet is used to provide the operator with the necessary information for running a job on the 3747 data converter. It contains a description of the job (disk to tape, etc.), disk ID numbers, and job statistics. Padded form, 50 per pad NOT AVAILABLE UNDER SLSS GX21-9186
 IBM 3740 JOB INSTRUCTIONS FORM
 The IBM 3740 Job Instructions sheet is a two-sided form
 which is used to provide the operator with the necessary
 information for running a job on the 3740 System. The front
 side is used for explaining how to run the job, disposition
 of documents, what fields are included. The reverse side
 lists the program codes for the 3740 System and explains
 their function.
 Padded form, 1 page, printed on both sides
 NOT AVAILABLE UNDER SLSS

 GX21-9187 The <u>IBM 3740 SYSTEM PRINT CHART</u> The IBM 3740 System Print Chart is used by the operator for specifying how printing is to be performed on the 3740 System. Padded form, 1 page NOT AVAILABLE UNDER SLSS GX21-9204 TEM 3741 PROGRAMMABLE WORK STATION MODELS 3-4 <u>REFERENCE CARD</u> The reference card is intended to provide a quick look up of

an

The reference card is intended to provide a duick look up of correct coding in an ACL (Application Control Language) program. The control statements in ACL are described on the card. The card is intended for ACL programmers. Reference Card, 1 page, both sides, 7 x 9 inches //08//3741/

GX22-6834

-6834 <u>PUNCHED CARD AND TAPE I/O AND PRINTERS, FOR SYSTEM/360 AND</u> <u>SYSTEM/370: IBM PHYSICAL PLANNING TEMPLATE</u> Equipment templates on 8-1/2 by 11 inch acetate sheets, four pages, for planning machine room layouts. Scale: 1/4 inch equals one foot. Includes one 1017, one 1018, three 1403-2,3,7's, three 1403-N1's, one 1404-2, one 1442-N1,N2, one 1442 abutted to one 1443, one 1443-N1 or 1445-N1, one 2501-B1,B2, one 2520-B1,B2,B3, three 2540-1's, one 2560-A1, one2671, two 2821-1,2,4,6's, two 2821-3,5's, one 2822, one 2826-1, two 3211's, two 3505-B1,B2's, two 3525-P1,P2,P3's, and two 3811's. 8-1/2 x 11 inch acetate templates, 4 pages 360,370//15///

GX22-6837 2401 - 2404 <u>AND 2415 MAGNETIC TAPE UNITS</u> This pocket-size reference folder is to assist in estimating tape processing times and block (record) capacity per full reel. Reference Card, 7-1/4 x 14, 3 folds 360,370//05//2401,2404,2415/

GX22-6855 -6855 <u>IBM PHYSICAL PLANNING TEMPLATE:</u> <u>SYSTEM/360 AND SYSTEM/370</u> <u>MAGNETIC TAPE UNITS AND CONTROLS</u> Equipment template on 1-1/2 x 11 inch acetate sheet, 1 page for planning machine room layouts. Scale: 1/4 inch equals 1 foot. Includes all models of following magnetic tape units/ controls; 2402, 2403, 2404, 3410, 3411. 8-1/2" x 11" acetate template, 4 pages //15//2402,2403,2404/ GY22+6857

-6857 IBM PHYSICAL PLANNING TEMPLATE: SYSTEM/360 AND SYSTEM/370 COMMUNICATIONS EQUIPMENT Equipment templates on 8-1/2 by 11 inch acetate sheets, two pages, for planning machine room layouts. Scale: 1/4 inch equals one foot. Includes four 2701's, two 2702's, one 2703, one 2711, one 2715-1,2, two 7770-3's, and one 7772-3. $6-1/2 \times 11$ inch acetate templates, 2 pages //15//2701,2702,2703,2711,7770,7772,3704,3705/

GX22-6858

-6858 IBM PHYSICAL PLANNING TEMPLATE: SYSTEM/360 AND SYSTEM/370 DATA STORAGE DEVICES Equipment templates on 8-1/2 x 11 inch acetate sheets, six pages, for planning machine room layouts. Scale: 1/4 inch equals one foot. Includes four 2301-1's, two 2302-3,4's, four 2303-1's, two 2305-1,2's (shown on two facilities), eight 2311-1's, one 2312-A1, two 2313-A1's, one 2314-A1, one 2314-B1, one 2314-1, two 2319-A1's, two 2319-A2's, one 2319-B1, two 2319-B2's, four 2321-1's (with two shown abutted), one 2820-1, two 2835-1,2's, four 2841-1's, two 2844's, six 3330's (two on one facility and four on another), and two 3830's. 8-1/2 x 11 inch acetate templates, six pages //15//2301,2302,2303,2305,2311,2314,2321,3333/

GX22-6859

-6859 IBM PHYSICAL PLANNING TEMPLATE: SYSTEM/360 AND SYSTEM/370 <u>CONSOLES AND TERMINALS</u> Equipment templates on 8-1/2 x 11 inch acetate sheets, two pages, for planning machine room layouts. Scale: 1/4 inch equals one foot. Includes two 2150's, two 2250-1's, two 2250-3's, two 2260's with keyboards, two 2260's without keyboards, one 2285, two 2840-2's, four 2848's (two of both types), one 3210-1, one 3210-2, and one 3215-1. 8-1/2 x 11 inch acetate templates, two pages //15//2250,2150/

GX22-6860

-6860 IBM PHYSICAL PLANNING TEMPLATE: SYSTEM/360 AND SYSTEM/370 MAGNETIC AND OFFICAL CHARACTER READERS Equipment templates on 8-1/2 x 11 inch acetate sheets, two pages, for planning machine room layouts. Scale: 1/4 inch Includes: 1231 Model NI 1255 Models 1, 2, and 3 1259 Model 2 1255 Model 1

1285 Model 1 1285 Models 1 1287 Models 1 to 5 1288 Models 1 to 5 1412 Models 1 1418 Models 1 to 3 1419 Model 1 1428 Models 1 to 3 8-1/2 x 11 inch acetate templates, two pages //15//1285,1231,1418,1428,1287,1288,1412,1255,1259/

GX22-6925 <u>IBM PHYSICAL PLANNING TEMPLATE: SYSTEM/360 AND SYSTEM/370</u> <u>FIELD ENGINEERING FURNITURE AND TEST EQUIPMENT</u> Furniture and test equipment templates on 8-1/2 x 11 inch acetate sheet, for planning FE room layouts. Scale: 1/4 inch equals one foot. .Includes one desk, one workbench, one study table, one bookcase, one card file, one microfiche viewer, one tool and test equipment cart, one BSM cart, one FE/DAU, one BSM analyzer, and two shelf cabinets, two parts cabinets, two book carts, and three file cabinets. 8-1/2 x 11 inch acetate templates, one page 360,370//15/// 360,370//15///

GX22-6981

-6981 <u>IBM PHYSICAL PLANNING TEMPLATE SYSTEM/360 MODEL 195</u> Equipment templates on 8-1/2 x 11 inch acetate sheets, 5 pages, for planning machine room layouts. Scale: 1/ inch equals 1 foot. Includes one composite 3195 Model J and K, one composite 3195 Model KJ and L, one 3060-1, one 3085, one 3086, three 3080s, two 2860s, two 2870s, and four 2880s. Acetate Template, 5 pages 3195//15///

GX22-6984

-6984 IBM SYSTEM/370 MODEL 165 OPERATORS REFERENCE CARD This reference card highlights necessary operating procedures and abbreviated step-by-step instructions for operating the System/370 Model 165. The information is condensed from the IBM System/370 Model 165 Operating Procedures (GA22-6969). Reference card 3165//01///

GX22-6985 -6985 IEM <u>PHYSICAL PLANNING TEMPLATE:</u> <u>SYSTEM/360</u> <u>AND SYSTEM/370</u> <u>CHANNELS:</u> 2860, 2870, <u>AND 2880</u> Equipment templates on two 8-1/2 x 11-inch acetate sheets, for planning machine room layouts. Scale: 1/4 inch equals one foot. Includes three 2860's, three 2870's, and four 2880-1,2's. Acetate Templates, 8-1/2 x 11 inches, 2 pages

Acetate Templates, 8-1/2 x 11 inches, 2 pages //15//2860,2870,2880/

-7005 <u>IBM PHYSICAL PLANNING TEMPLATE: SYSTEM/370 MODEL 145</u> Equipment template on 8-1/2 x 11 inch acetate sheet, 2 pages for planning machine room layout. Scale: 1/4 inch equals 1 foot. Includes 3145 Processing Unit Models GE, GFD, H, HG, I, H2, HG2, I2, H2 and J2. Also includes 3046 Power Unit Model 1, 3047 Power Unit Model 1, 3210 Console Printer-Keyboard Model 2, and 3345 Storage and Control from Models 1 to 5 °5. Template, 2 pages 3145//15///

GX22-7006

GX22-7005

-7006 <u>IBM PHYSICAL PLANNING TEMPLATE SYSTEM/370 MODEL 155</u> Equipment templates on 8-1/2 x 11 inch acetate sheets, 2 pages, for planning machine room layouts. Scale: 1/4 inch equals 1 foot. Includes one 3155 composite of Models H-J, one 3155 composite of Models JI and K, and one 3210-2. Positioning is also shown for 3210-1 and 3215. Acetate Template, 2 pages 31.55//15///

GX22-7007

1007 <u>IBM PHYSICAL PLANNING TEMPLATE: SYSTEM/370 MODEL 165</u> Equipment templates on 8-1/2 x 11 inch acetate sheets, three pages, for planning machine room layouts. Scale: 1/4 inch equals one foot. Includes one composite 3165 Models I and J with 3360's, one composite 3165 Models JI and K with 3360's, one composite 3165 Model KJ with 3360's, one 3066-1, and one 2067 3067.

8-1/2 x 11 inch acetate templates, three pages 3165//15///

GX22-7008

-7008 <u>IBM PHYSICAL PLANNING TEMPLATE: SYSTEM/370 MODEL 135</u> Equipment template on 8-1/2 x 11 inch acetate sheet, 1 page, for planning machine room layouts. Scale: 1/4 inch equals one foot. Includes one 3135 with five attached disk storage drives and one 3046-1. Acetate template, 8-1/2 x 11 inches, 1 page 3135//15///

GX22-7018

-7018 <u>3270 INFORMATION DISPLAY SYSTEM: PHYSICAL PLANNING TEMPLATE</u> Equipment templates on 8-1/2 x 11 inch acetate sheets 1 page, for planning machine room layouts. Scale: 1/4 inch equals one foot. Includes all models of system: <u>3271 MODELS 1, 2, 11, 12</u> <u>3275 MODELS 1, 2, 11, 12</u> <u>3275 MODELS 1, 2, 11, 12</u> <u>3284 MODELS 1, 2, 3</u> <u>3286 MODELS 1, 2, 3</u> <u>3288 MODEL 2</u> Template, 1 page

Template, 1 page //15//3270,3271,3272,3275,3277,3284,3286,3288/

GX22-7021

-7021 <u>IBM PHYSICAL PLANNING TEMPLATE: SYSTEM/370 MODEL 125</u> Equipment template on 8-1/2 x 11 inch acetate sheet, 1 page for planning machine room layouts. Scale: 1/4 inch equals 1 foot. Includes configurations of 3125 with 5425 and 3203 and 3125 with 3203. 8-1/2 x 11 inch acetate template 3125//15///

GX 22-70 22

IBM PHYSICAL PLANNING TEMPLATE: SYSTEM/370 MODEL 168 AND IBM PHYSICAL PLANNING TEMPLATE: SYSTEM/370 MODEL 168 AND MODEL 166 MULTPROCESSING Equipment template on 8-1/2 x 11 inch acetate sheet, 1 page for planning machine room layout. Scale: 1/4 inch equals 1 foot. Includes 3168 Frocessing Unit, 3168 Multiprocessing Unit, 3066 System Console Model 2, 3067 Power and Coolant Distribution Unit Model 2 (SN Below 61000), 3067 Power and Coolant Distribution Unit Model 2 (SN 61000 and above), and 3068 Multisystem Communication Unit Model 1. Acetate template, 3 pages 3168//15///

GX22-7023 <u>IBM PHYSICAL PLANNING TEMPLATE: SYSTEM/370 MODEL 158</u> Equipment template on 8-1/2 x 11 inch acetate sheet, 2 pages for planning machine room layouts. Scale: 1/4 inch equals 1 foot. Includes 3158 Processing Unit and 3158 Multiprocessing Units. Acetate template, 2 pages 3158//15///

GX22-7029 7029 3340 DISK STORAGE MODELS A2, B1, AND B2, FOR SYSTEM/370: IBM PHYSICAL PLANNING TEMPLATE Equipment template on 8-1/2 x 11 inch acetate sheet, 1 page for planning machine room layouts. Scale: 1/4 inch equals 1 foot. Includes 3340 Disk Storage Modes A2, B1, and B2. Template, 1 page //15//3340/

GX22

-7031 <u>IBM PHYSICAL PLANNING TEMPLATE 3890 DOCUMENT</u> <u>PROCESSOR</u> Equipment template on 8-1/2 x 11 inch acetate sheet (2 pages) for planning machine room layouts. Scale: 1/4 inch equals one foot Includes: Models A1-A6 and B1-B6 Microfilm Frame 8-1/2 x 11 inch acetate template, 2 pages //15//3890/ GX22-7031

GX22-7032

7032 3704 COMMUNICATIONS CONTROLLER FOR SYSTEM/370: <u>IBM PHYSICAL PLANNING TEMPLATE</u> Equipment template on 8-1/2 x 11 inch acetate sheet, 1 page for planning machine room layout. Sale: 1/4 inch equals 1 foot. Includes 3704 Communications Controller Model 1. Acetate template, 1 page //15//3704/

GX22-7035

-7035 <u>3410 MAGNETIC TAPE UNIT MODELS 1 TO 3 AND 3411 MAGNETIC TAPE</u> <u>UNIT AND COMTROL MODELS 1 TO 3 FOR SYSTEM/370: IBM PHYSICAL</u> <u>PLANNING TEMPLATE</u> Equipment template on 8-1/2 x 11 inch acetate sheet, 1 page for planning machine room layouts. Scale: 1/4 inch equals 1 foot. Includes 3410 Magnetic Tape Unit Models 1, 2, and 3, and 3411 Magnetic Tape Unit and Control Models 1, 2, and 3. Acetate template, 1 page //15//3410,3411/

GX22-7037

2401 MAGNETIC TAPE UNIT MODELS 1 TO 6 AND 8, FOR SYSTEM/370: IEM PHYSICAL PLANNING TEMPLATE Equipment template on 8-1/2 x 11 inch acetate sheet, 1 page for planning machine room layouts. Scale: 1/4 inch equals 1 foot. Includes 2401 Magnetic Tape Unit Models 1 to 6 and 8. Acetate template, 1 page (15/1001/ //15//2401/

7038 2415 MAGNETIC TAPE UNIT AND CONTROL MODELS 1 TO 6, FOR SYSTEM/370: IBM PHYSICAL PLANNING TEMPLATE Equipment template on 8-1/2 x 11 inch acetate sheet, 1 page for planning machine room layouts. Scale: 1/4 inch equals 1 foot. Includes 2415 Magnetic Tape Unit and Control Models 1 to 6. GX22-7038 Acetate template, 1 page //15//2415/

GX22-7039

-7039 <u>2420 MAGNETIC TAPE UNIT MODELS 5 AND 7, FOR SYSTEM/370:</u> <u>IBM PHYSICAL PLANNING TEMPLATE</u> Equipment Lemplate on 8-1/2 x 11 inch acetate sheet, 1 page for planning machine room layouts. Scale: 1/4 inch equals 1 foot. Includes 2420 Magnetic Tape Unit Models 5 and 7. Acetate template, 1 page //15//2420/

GX22-7041 -7041 2495 TAPE CARTRIDGE READER MODEL 1, FOR SYSTEM/370: IEM PHYSICAL PLANNING TEMPLATE Equipment template on 8-1/2 x 11 inch acetate sheet, 1 page for planning machine room layouts. Scale: 1/4 inch equals 1 foot. Includes 2495 Tape Cartridge Reader Model 1. Acetate template, 1 page //15//2495/

GX22-7042 -7042 2803 TAPE CONTROL MODELS 1 TO 3, FOR SYSTEM/370: IEM PHYSICAL PLANNING TEMPLATE Equipment template on 8-1/2 x 11 inch acetate sheet, 1 page for planning machine room layouts. Scale: 1/4 inch equals 1 foot. Includes 2803 Tape Control Models 1 to 3. Acetate template, 1 page //15//2803/

-7043 <u>2804 TAPE CONTROL MODELS 1 TO 3, FOR SYSTEM/370:</u> <u>IBM PHYSICAL PLANNING TEMPLATE</u> Equipment template on 8-1/2 x 11 inch acetate sheet, 1 page for planning machine room layouts. Scale: 1/4 inch equals 1 foot. Includes 2804 Tape Control Models 1 to 3. Acetate template, 1 page //15//2804/ GX22-7043

-7044 2816 SWITCHING UNIT MODEL 1, FOR SYSTEM/370: IBM PHYSICAL PLANNING TEMPLATE Equipment template on 8-1/2 x 11 inch acetate sheet, 1 page for planning machine room layouts. Scale: 1/4 inch equals 1 foot. Includes 2816 Switching Unit Model 1. Acetate template, 1 page //15//2816/ GX22-7044

GX24

GX22-7045

7045 3540 <u>DISKETTE INPUT/OUTPUT UNIT MODELS B1 AND B2 FOR</u> <u>SYSTEM/370: IBM PHYSICAL PLANNING TEMPLATE</u> Equipment template on 8-1/2 x 11 inch acetate sheet, 1 page for planning machine room layout. Scale: 1/4 inch equals 1 foot. Includes 3540 Models B1 and B2. Template, 1 page //15//3540/ GX22-7046 <u>3830 STORAGE CONTROL MODELS 1, 2 AND 3 FOR SYSTEM/370</u> <u>IBM PHYSICAL PLANNING TEMPLATE</u> Equipment template on 8-1/2 x 11 inch acetate sheet (1 page) for planning machine room layouts. Scale: 1/4 inch equals one foot. Includes: All models (1,2, and 3) 8-1/2 x 11 inch acetate template, 1 page //15//3830/ GX22-7047 -7047 IBM PHYSICAL PLANNING TEMPLATE: 3330 DISK STORAGE MODELS 1, 2, AND 11, 3333 DISK STORAGE & CONTROL MODELS 1 and 11 Equipment template on 8-1/2 x 11 inch acetate sheet (2 pages) for planning machine room layouts. Scale: 1/4 inch equals one foot. Includes: 3330 Models 1,2 and 11 3333 Models 1 and 11 8-1/2 x 11 inch acetate template, 2 pages //15//3330/ GX22-7051 <u>3705 COMMUNICATIONS CONTROLLER FOR SYSTEM/370:</u> <u>PHYSICAL PLANNING TEMPLATE</u> Equipment template on 8-1/2 x 11 inch acetete sheet for planning machine layouts. Scale: 1/4 inch equals one foot; includes 3705 Communications Controller and 3705 Expansion Module. 8-1/2 x 11 inch acetate template, 1 page //15//3705/ GX22-7052 MODELS 1 TO 3 AND 3886 OPTICAL CHARACTER READER MODELS 1 TO 3 AND 3886 OPTICAL CHARACTER READER MODELS 1 AND \overline{E} quipment template on 8-1/2 x 11 inch acetate page for plan-Aufpment complete on 5-1/2 x 11 inch at ning machine room layouts. Scale: 1/4 inch equals one foot. Includes: 3881 Models 1 to 3 3886 Models 1 and 2 Acetate Template, 1 page //15//3881,3886/ GX22-7053 -7053 IBM PHYSICAL PLANNING TEMPLATE 3851 MASS STORAGE FACILITY FOR S/370 Equipment template for planning machine room layouts. Scale: 1/4 inch equals one foot Includes: 3851 Models A1 to A4 and B1 to B4. Acetate Template/ 1 page //15//3850,3851/ GX24-3092 1092 IBM 1050 DATA COMMUNICATIONS SYSTEM TRANSMISSION - LIMITED MAXIMUM-MESSAGE-RATE GRAPH Graph used to plot message rate of system. Padded Form, 8 1/2 x 11, 1 side, 25 sheets NOT AVAILABLE UNDER SLSS GX24-3124 -3124 <u>PLANNING CHART, IBM 1050 DATA COMMUNICATION SYSTEM</u> This chart provides space for the planning of problems on the IBM 1050 Data Communication System. Padded Form, 17 x 11, 2 sides, 25 sheets NOT AVAILABLE UNDER SLSS GX24-3139 DISO DATA COMMUNICATION SYSTEM, OPERATOR INSTRUCTION SHEET This chart provides space for entering data for operating instructions for the IBM 1050 Data Communication System. Padded Form, 8 1/2 x 11, 2 sides, 25 sheets NOT AVAILABLE UNDER SLSS GX24-3285 $^{-3285}_{-1285}$ IBM 1030 DATA COLLECTION SYSTEM, IBM 1031 PROGRAM CHART This chart provides space for entering data on the IBM 1031 Program for the IBM 1030 Data Collection System. Padded Form, 11 x 17, 1-1/2 sides, 25 sheets NOT AVAILABLE UNDER SLSS

GX24-3381

259

IBM PHYSICAL PLANNING TEMPLATE, 1050 DATA COMMUNICATIONS SYSTEM This template gives a scaled representation of the physical planning specifications for the IBM 1050 Data Communication System Template, 8 1/2 x 11, 1 page

//15//1050,1051,1052,1053,1054,1055,1056,1058/

GX26-1587

This chart is used to convert decimal numbers to hexadecimal and hexadecimal numbers to decimal. anu nexadecimal numbers to decimal. The chart covers the range of integers from 0000 to 4095. Additional instructions are provided to convert decimal and hexadecimal numbers beyond this range. Reference Summary, 8-1/2 x 3-5/8" folded, 7 folds, 2 sides SLSS - ORDER NO. SUBSCRIPTION ONLY

GX26-1588

DECIMAL/HEXADECIMAL FRACTION CONVERSION CHART This chart is used to convert decimal fractions to hexadecimal and hexadecimal fractions to decimal. The chart covers the range of fractions from 0.00000000 to 0.00075586. Additional instructions are provided to convert decimal and hexadecimal fractions beyond this range. Reference Summary, 8-1/2 x 3-5/8" folded, 7 folds, 2 sides SLSS - ORDER NO. SUBSCRIPTION ONLY

GX26-1618

-1618 <u>IBM 2730 TRANSACTION VALIDATION TERMINAL - REFERENCE CARD</u> Inexperienced operators and maintenance personnel will find easy reference to installation, operation and problem determination material for the 2730 Transaction Validation Terminal. Functional checks are also included. Experienced operators will find the summary an easy reference source under operating conditions. Packaging and shipping information is included. Operators and maintenance personnel should be familiar with the Credit Card System Component Description: IBM 2730 Model 1 Transaction Validation Terminal, IBM 2968 Model 9 Reference Card, 8 pages Reference Card, 8 pages 360,370//14//2730/

SX26-3700

-3700 <u>CICS/VS REFERENCE SUMMARY: MASTER TERMINAL OPERATOR</u> This card is intended primarily for users of CICS/OS/VS and CICS/DOS/VS Version 1, Modification Level 0; however some portions may be used by pre-VS users of CICS. The information presented here is extracted from the Customer Information Control System/Virtual Storage (CICS/VS) System Administrator's Guide (SH20-9006-0). This reference summary will be updated from time to time; however, the basic documentation is the authoritative source and will be the first to reflect changes. Examples of transactions CSW7, CSST, and CSOT are shown, indicating the minimum input needed. Where appropriate, longer forms of the input are indicated to conform with earlier releases of CICS. Fanfold Card, 15 sections /////5740-XX1, 5746-XX3

GX27-0024

-0024 <u>VTAM REFERENCE SUMMARY</u> This reference summary contains information extracted from other VTAM publications. It describes macro instructions, operator commands RPL return codes, and the VTAM publications series. Primary users will be application programmers, network operators, and system programmers. 16 Panel Cards, 8-1/2 x 3-5/8 inches /TP/30///5741,5745,5752

GX27-2900

This template gives a scaled representation of the physical planning specifications for the IBM Communications Terminals. Template, 8 1/2 x 11, 1 page //15//2790,2791,2798,2715,2792,2793,2795,2796,2797/

GX27-2901

IMAGE PLANNING CHART - 2760 OPTICAL IMAGE UNIT, REGISTRATION <u>PUNCHING ACME</u> This form is one of two charts that are used to define the response positions for the IBM 2760 Optical Image Unit. o GX27-2901 - ACME o GX27-2902 - OXBERRY They are for use in the preparation of preliminary sketches and final artwork. Instruction for use of this form is included in manual, GA27-3011. Padded Form, 25 per pad NOT AVAILABLE UNDER SLSS

GX27-2902

-2902 <u>IMAGE PLANNING CHART - 2760 OPTICAL IMAGE UNIT REGISTRATION</u> <u>FUNCHING OXBERRY</u> This form is one of two charts that are used to define the response positions for the IBM 2760 Optical Image Unit. o GX27-2901 - ACME o GX27-2902 - OXBERRY They are for use in the preparation of preliminary sketches and final artwork. Instruction for use of this form is included in manual GA27-3011

included in manual GA27-3011.

GX28

Padded Form, 25 per pad NOT AVAILABLE UNDER SLSS

GX27-2903

2760 LAYOUT GUIDE (REGISTRATION PUNCHING-ACME) This is a transparent layout guide for 2760 - Acme. Plastic Sheet, 14 x 11 SLSS - ORDER NO. SUBSCRIPTION ONLY

GX27-2904

2760 LAYOUT GUIDE (OXBERRY) This layout guide is for registration punching - Oxberry Type.

Transparent Layout Guide SLSS - ORDER NO. SUBSCRIPTION ONLY

GX27-2905

IBM 2760 OPTICAL IMAGE LIMIT AUXILIARY SCREEN OVERLAY GUIDE This form is used by the 2760 operator for Auxiliary Screen Form, 7-1/2 x 9-1/4, 1 sheet SLSS - ORDER NO. SUBSCRIPTION ONLY

GX27-2909 PHYSICAL PLANNING TEMPLATE IBM 2770 DATA COMMUNICATION SYSTEM This equipment template on acetate sheet is for the 2770 Data Communication System. Its scale is 1/4 inch equals 1 inch. Template //15//2770,2772/

GX27-2917

2917 DATA COMMUNICATION SYSTEM PHYSICAL PLANNING TEMPLATE This template contains plan views for the machines that make up the 3770 Data Communication System. Included are: o 3771-3773-3774-3775 Communication Terminals

- 3782 Card Attachment Unit 3784 Line Printer 3501 Card Reader
- o
- 0

Template // 15// 3770,3771,3773,3774,3775/

GX 27-2950

2250 <u>DISPLAY LAYOUT SHEET</u> Sheet used to plan locations, on 2250 Display screen, of output areas. Padded Form, 17 x 18 1/2, 1 side, 25 sheets NOT AVAILABLE UNDER SLSS

GX27-2951

IBM <u>3270</u> INFORMATION DISPLAY SYSTEM LAYOUT SHEET Card layout sheet for the 3270 Information Display System. Pad, 25 sheets per pad NOT AVAILABLE UNDER SLSS

GX28-0647

-0647 <u>OS/VS2 TSO COMMAND LANGUAGE REFERENCE SUMMARY</u> This card is intended for reference use at a terminal. It outlines the syntax of TSO commands and is based on the publication OS/VS2 TSO Command Language Reference, GC28-0646 Since the command descriptions are brief and only the syntax is presented, the user should have an understanding of the TSO commands and of using a terminal. Card, 12 sides //39///5752

GX28-0684

OS AND OS/VS SMP REFERENCE SUMMARY - PROG. NO. 3605-DN-611 AND VS COMPONENT NOS. 5741-SC1-30, 5742-SC1-30 This reference card provides information about the System Modification Program (SMP). This information is intended for use by IBM personnel and system programmers responsible for changing and redesigning the installation's operating system.

system. This card contains formats and descriptions of the SMP control statements, the update control language (UCL) state-ments, and the modification format control statements. It also has an SMP data set requirements chart plus sample JCL statements for the SMP data sets. Reference Summary, 14 pages //37///5741,5752

GX28-0690

OS/VS DSS COMMAND LANGUAGE REFERENCE SUMMARY CARD This reference card summarizes Dynamic Support System command syntax, the purposes of DSS commands, the uses of DSS keyword operands, and the use of the RESTART key. The card is intended for maintenance personnel who are authorized to use DSS and have read OS/VS Dynamic Support System, GC28-0640. Reference Card //37///5741,5752

GX 28

GX28-1464 COBOL CODING FORM This form is used for COBOL coding. Form, 8-1/2 x 11, one side, one sheet NOT AVAILABLE UNDER SLSS

GX28-1520

1520 <u>IBM REFERENCE CARD - COBOL</u> This reference card is used for COBOL. Reference Card, 7-1/2 x 3-1/4, 2 folds 360,370//24/0S,0TSO,0SAP,CALL//

GX28-6384

-6384 <u>IBM FORTRAN IV REFERENCE CARD</u> This reference card contains FORTRAN IV information for IBM 1130 System and IBM 1800 System (1130/1800), IBM System/360 Operating System (G, H, G1, H Extended, and Code and Go), IBM System/360 Time Sharing System (TSS/360), IBM Call/360-OS (CALL/360), American National Standard FORTRAN, X3.10-1966, and American National Standard Basic FORTRAN, X3.10-1966. This card is intended to be used as a secondary reference. The basic program documentation is the authori-tative source and will be the first to reflect any changes and improvements to the FORTRAN IV language. Fanfold Card, 8 panels, 3-3/4 x 8-1/2 folded size 3,1130,1800,360,370//25///

SX28-6385

-6385 <u>SYSTEM/370 VS BASIC (TSO REFERENCE SUMMARY)</u> <u>PROG. NO. 5748-XX1</u> This is a digest of the VS BASIC language and the requirements for its use under the TSO system. It assumes the reader is familiar with the language and system details described in System/370 VS BASIC Language, Order No. GC28-8303, and System/370 BASIC TSO Terminal User's Guide, Order No. SC28-8304, respectively. Reference Summary, 14 panels /////5748-XX1

GX28-6506

This form is designed to assist programmers in coding programs in the IBM System/360 special support basic assembler language, as described in (GC28-6503) Padded Form, 25 to a Pad, 8-1/2 x 11 NOT AVAILABLE UNDER SLSS

GX28-6507

1507 IBM <u>SYSTEM/360</u> BASIC <u>ASSEMBLER LONG CODING FORM</u> This form is designed to assist programmers in coding programs in the IBM System/360 special support basic assembler language, as described in (GC28-6503) Padded Forms, 25 to a Pad NOT AVAILABLE UNDER SLSS

GX28-6509

DOD9 <u>IBM SYSTEM/360 ASSEMBLER CODING</u> FORM <u>Coding form for entry of source</u> data to be keypunched for Assembler programs. Padded Form, 25 sheets, 8 1/2 x 14, one side NOT AVAILABLE UNDER SLSS

SX28-6813

IBM SYSTEM/360 OS/DOS ITF: PLI REFERENCE CARD PROGRAM NUMBERS 5734-RC1, 5736-RC1 A 12-page folder containing the keys to symbols in formats, system information and ITF:PL/I Language. Program Product Reference Card ////5734-RC1,5736-RC1

SX28-6814

IBM SYSTEM/360 OS/DOS ITF: BASIC, REFERENCE CARD, PROG. NOS. 5734-RC3 AND 5736-RC2 Reference card containing information on system and ITF: BASIC Reference Card ////5734-RC2,5734-RC4

GX28-7327

This is a form for coding FORTRAN statements. Padded Form, 8 1/2 x 14, one side, 25 sheets NOT AVAILABLE UNDER SLSS

5X28-8193 <u>IBM FORTRAN INTERACTIVE DEBUG FOR OS (TSO) AND VM/370 (CMS)</u> <u>REFERENCE CARD - PROGRAM NUMBER 5734-F05</u> This reference card contains: Notation conventions for TESTFORT Subcommands. Instructions for compiling a program for FORTRAN Interactive debug. Requirements for programs used as input to TESTFORT. Instructions for invoking TESTFORT under CMS or TSO. TESTFORT subcommands and their formats. Reference Summary, 12 panels, fanfold /////5734-F05

GX38

SX28-8194 <u>IBM OS COBOL INTERACTIVE DEBUG REFERENCE CARD - PROGRAM</u> <u>PRODUCT 5734-CB4</u> This card contains reference information for using COBOL Interactive Debug. Card, 12 pages /////5734-CB4

GX28-8195

-8195 <u>IBM GUIDE TO AMERICAN NATIONAL STANDARD COBOL REFERENCE CARD</u> This reference summary provides a condensed version of essential information concerning American National Standard COBOL Program Products: DOS Subset, DOS Full, OS Full versions 3 and 4, System/3, 1130, TSO Prompter, and Interactive Debug. For each, it includes operation system core requirements for compiler, data set compatibility, device support, preogram number, monthly fee, debugging aids, availability, particular audience, documentation numbers and other important details. Fanfold card, five panels, pocket size SLSS - ORDER NO. SUBSCRIPTION ONLY

SX33-6001

-6001 <u>DISK OPERATING SYSTEM/360 REFERENCE CARD PL/I OPTIMIZING</u> <u>COMPILER KEYWORDS</u> This reference card contains information to readily assist the user of the DOS PL/I Optimizing Compiler. Keywords, their use and examples are included. The information is extracted from the IBM System/360 Disk Operating System PL/I Optimizing Compiler Language Reference Manual, Order Number SC33-0005. Reference Card /////5734-PL1

SX33-6002

-6002 OS PL/I CHECKOUT AND OPTIMIZING COMPILERS: KEYWORDS REFERENCE SUMMARY, PROG. NOS. 5734-PL1, -PL2, -PL3 Contains a full list of the PL/I keywords implemented by the OS PL/I checkout and optimizing compilers. The keywords are arranged in alphabetical order and each has a Brief Description of its use. Reference Card, 16 sides /////5734-PL1,5734-PL2,5734-PL3

SX33-6005

0005 OS PL/I CHECKOUT AND OPTIMIZING COMPILERS: TERMINAL COMMANDS AND COMPILER OPTIONS REFERENCE SUMMARY-PROG. NOS. 5734-PLI, PL2, PL3 Contains the CMS (Conversational Monitor System) and TSO Contains the CMS (Conversational Monitor System) and TSO (Time Sharing Option) commands and subcommands most likely to be used by a PL/1 programmer when using the OS PL/1 checkout and optimizing compilers in conversational mode. It also contains a full list of the options applicable to both compilers. The commands, subscommands, and options are arranged in alphabetical order, and each has a brief description of its use, and in the case of the commands and subcommands, examples. Reference Summary (Card), 3-5/8 x 8-1/2, 10 slides ////5734-PL1,5734-PL2,5734-PL3

SX33-8001

SUGI OS/VS <u>SORT/MERGE REFERENCE SUMMARY PROG. PROD. 5740-SM1</u> Provides a summary of the information needed to prepare program and job control statements for the OS/VS Sort/Merge program product. The information is summarized from the Programmer's Guide, SC33-4035 which is the authoritative source. Fanfold card /////5740-SM1

GX33-9004 -9004 <u>SYSTEM/370 DOS/VS POWER AND POWER RJE</u> <u>COMPONENT NO. 5745-SC-PWR REPERENCE SUMMARY</u> Intended as quick reference for programmers and operators using POWER and/or POWER RJE. Shows the formats and summarizes the functions of all POWER JECL statements and of all POWER and POWER RJE commands. Reference card, 12 panels, 3-5/8 x 8-1/2 //38///5745

GX35-5001 -5001 <u>IBM SYSTEM/360/370 REFERENCE DATA 2401-2404, 2415, 2420,</u> <u>AND 3420 MAGNETIC TAPE UNITS</u> This pocket-size reference card assists in estimating tape processing times and block capacities per full reel for all IBM tape systems currently in production. This card obsoletes X22-6037. Reference Card, 5 folds; pocket size 360,370//05//2401,2404,2415,2420,3420/

GX38-0227 -0227 OPERATOR'S LIBRARY: 05/VS2 (JES2) COMMAND LANGUAGE <u>REFERENCE</u> SUMMARY This reference card shows the syntax of operator commands for a system console operator running a System/370 under 05/VS2 with JES2. Before using this card, the reader must be familiar with Operator's Library: 05/VS2 Reference (JES2), 6C38-0210. Reference Card

261

- LYB0-0626

 - APL/360 DOS ASSEMBLY LISTINGS, PROGRAM NUMBER 5736-XM6, FEATURE CODE 8065, FE SERVICE NUMBER 200157 This set of microfiche cards contains the assembly listings of the APL/360 DOS Program. Microfiche
 - SLSS ORDER NO. SUBSCRIPTION ONLY

LYB0-0631

- -0631 INFORMATION MANAGEMENT SYSTEM (IMS/360) VERS. 2 DATA BASE LISTINGS, VOL. 3, PROG. PROD. 5734-XX6 MAINTENANCE RELEASE OF IMS/360 TO 2.4.1 One microfiche listing of this licensed program is available from Mechanicsburg to each licensee under the licensing agreement. This listing is also available to IBMers on a need-to-know basis. Microfiche SLSS ORDER NO. SUBSCRIPTION ONLY
- LYB0-0632
 - -0632 INFORMATION MANAGEMENT SYSTEM/360, VERSION 2, VOLUME 4, DATA COMMUNICATION LISTINGS, MICROFICHE FROG. PROD. 5734-XX6, FEATURE CODE 8083 MAINTENANCE RELEASE OF INS/360 TO 2.4.1 One microfiche listing of this licensed program is available from Mechanicsburg to each licensee under the licensing agreement. This listing is also available to IBMers on a need-to-know basis. Microfiche SLSS ORDER NO. SUBSCRIPTION ONLY

LYB0-0724

CUSTOMER INFORMATION CONTROL SYSTEM/DOS - ENTRY (CICS/DOS-ENTRY) LISTINGS, PROG. PROD. 5736-XX6 One microfiche listing of this licensed program is available from Mechanicsburg to each licensee under the licensing agreement. This listing is also available to IBMers on a need-to-know basis. Microfiche

SLSS - ORDER NO. SUBSCRIPTION ONLY

LYB0-0735

-0735 <u>CUSTOMER INFORMATION CONTROL SYSTEM/DOS STANDARD (CICS/DOS-</u> <u>STANDARD) LISTINGS, PROG. PROD. 5736-XX7</u> One microfiche listing of this licensed program is available from Mechanicsburg to each licensee under the licensing from Mechanicsburg to each licensed program is availad agreement. This listing is also available to IEMers on a need-to-know basis. Microfiche SLSS - ORDER NO. SUBSCRIPTION ONLY

LYB0-0781

CUSTOMER INFORMATION CONTROL SYSTEM/OPERATING SYSTEM STANDARD (CICS/OS-STANDARD) VERSION 2 PROGRAM LISTINGS MICROFICHE - PROGRAM NUMBER 5734-XX7 This microfiche publication contains the assembly listings for Version 2 of the CICS/OS - Standard Program. Microfiche SLSS - ORDER NO. SUBSCRIPTION ONLY

LYB0-0834

US34 INTERACTIVE QUERY FEATURE (IQF) TO IMS/360: MICROFICHE LISTINGS - PROGRAM NUMBER 5734-XX6 Maintenance Release of IMS/360 TO 2.4.6 One microfiche listing of this licensed program is available from Mechanicsburg to each licensee under the licensing agreement. This listing is also available to IBMers on a need-to-need basis. Microfiche

SLSS - ORDER NO. SUBSCRIPTION ONLY

LYB0-0839

DATA LANGUAGE/I DOS/VS LISTING - PROG. NO. 5746-XX1 One microfiche listing of this licensed program is available from Mechanicsburg to each licensee under the licensing agreement. This listing is also available to IBMers on a need-to-know basis. Microfiche SLSS - ORDER NO. SUBSCRIPTION ONLY

GYB0-0854

1895/360, 370 ASYMMETRIC MULTIPROCESSING SYSTEM (ASF VERSION 3): LISTINGS MICROFICHE PROGRAM NUMBER 360A-CX-15X No abstract available. Microfiche SLSS - ORDER NO. SUBSCRIPTION ONLY

GYB0-0856

S/370 <u>HASP II VERSION 4 MICROFICHE - PROGRAM NUMBER</u> <u>370H-TX-001</u> Contains SCP program listings for OS/VS1 and/or OS/VS2 as specified in the title.

Microfiche SLSS - ORDER NO. SUBSCRIPTION ONLY

LYB0-0864

0864 <u>GENERALIZED INFORMATION SYSTEM VERSION 2 (GIS/2) BASIC</u> <u>RETRIEVAL SYSTEM MICROFICHE - PROGRAM NUMBER 5734-XX1</u> One microfiche listing of this licensed program is available from Mechanicsburg to each licensee under the licensing agreement. This listing is also available to IBMers on a need-to-know basis. Microfiche

SLSS - ORDER NO. SUBSCRIPTION ONLY

LYB 0- 08 65

Generalized INFORMATION SYSTEM VERSION 2 (GIS/2) ARIFHMETIC STATEMENT FEATURE MICROFICHE - PROGRAM NUMBER 5734-XX1 One microfiche listing of this licensed program is available from Mechanicsburg to each licensee under the licensing agreement. This listing is also available to IBMers on a need-to-know basis. Microfiche SLSS - ORDER NO. SUBSCRIPTION ONLY

LYB0-0866

-0866 <u>GENERALIZED INFORMATION SYSTEM VERSION 2 (GIS/2)</u> <u>TELEPROCESSING SUPPORT FEATURE MICROFICHE - PROGRAM NUMBER</u> <u>5734-XX1</u> <u>One microfiche listing of this licensed program is available</u> from Mechanicsburg to each licensee under the licensing agreement. This listing is also available to IBMers on a need-to-know basis. Microfiche SLSS - ORDER NO. SUBSCRIPTION ONLY

LYB0-0867

GENERALIZED INFORMATION SYSTEM VERSION 2 (GIS/2) CONTROL STATEMENT FRATURE MICROFICHE - PROGRAM NUMBER 5734-XX1 One microfiche listing of this licensed program is available from Mechanicsburg to each licensee under the licensing agreement. This listing is also available to IBMers on a need-to-know basis. Microfiche

SLSS - ORDER NO. SUBSCRIPTION ONLY

LYB0-0868

0868 <u>GENERALIZED INFORMATION SYSTEM VERSION 2 (GIS/2) PROCESSING</u> <u>STATEMENT FEATURE MICROFICHE - PROGRAM NUMBER 5734-XX1</u> One microfiche listing of this licensed program is available from Mechanicsburg to each licensee under the licensing agreement. This listing is also available to IBMers on a need-to-know basis. Microfiche SLSS - ORDER NO. SUBSCRIPTION ONLY

LYB0-0869

-0869 <u>GENERALIZED INFORMATION SYSTEM VERSION 2 (GIS/2) FORMAL</u> <u>REPORT FEATURE MICROFICHE - PROGRAM NUMBER 5734-XX1</u> One microfiche listing of this licensed program is available from Mechanicsburg to each licensee under the licensing agreement. This listing is also available to IBMers on a need-to-know basis. Microfiche SLSS - ORDER NO. SUBSCRIPTION ONLY

LYB0-0870

-0870 <u>GENERALIZED INFORMATION SYSTEM VERSION 2 (GIS/2)</u> <u>HIERARCHICAL FILE SUPPORT FEATURE MICROFICHE - PROGRAM</u> <u>NUMBER 5734-XX1</u> One microfiche listing of this licensed program is available from Mechanicsburg to each licensee under the licensing agreement. This listing is also available to IBMers on a need-to-know basis. Microfiche

SLSS - ORDER NO. SUBSCRIPTION ONLY

LYB0-0871

<u>GENERALIZED INFORMATION SYSTEM VERSION 2 (GIS/2) UPDATE AND CREATE FEATURE MICROFICHE - PROGRAM NUMBER 5734-XX1</u> One microfiche listing of this licensed program is available from Mechanicsburg to each licensee under the licensing agreement. This listing is also available to IBMers on a need-to-know basis. Microfiche

SLSS - ORDER NO. SUBSCRIPTION ONLY

LYB0-0872

GENERALIZED INFORMATION SYSTEM VERSION 2 (GIS/2) UTILITY FEATURE MICROFICHE - PROGRAM NUMBER 5734-XX1 One microfiche listing of this licensed program is available from Mechanicsburg to each licensee under the licensing agreement. This listing is also available to IBMers on a need-to-know basis. Microfiche SLSS - ORDER NO. SUBSCRIPTION ONLY

T.Y B0

GENERALIZED INFORMATION SYSTEM VERSION 2 (GIS/2) EDIT AND <u>SENCODE FEATURE MICROFICHE - PROGRAM NUMBER 5734-XX1</u> One microfiche listing of this licensed program is available from Mechanicsburg to each licensee under the licensing agreement. This listing is also available to IBMers on a need-to-know basis. Microfiche

SLSS - ORDER NO. SUBSCRIPTION ONLY

LYB0-0874

<u>GENERALIZED INFORMATION SYSTEM VERSION 2 (GIS/2) FILE MODIFY</u> <u>FEATURE MICROFICHE - PROGRAM NUMBER 5734-XX1</u> One microfiche listing of this licensed program is available from Mechanicsburg to each licensee under the licensing agreement. This listing is also available to IBMers on a need-to-know basis. Microfiche SLSS - ORDER NO. SUBSCRIPTION ONLY

LYB0-0875

-0875 <u>GENERALIZED INFORMATION SYSTEM VERSION 2 (GIS/2) DATA</u> <u>LANGUAGE/1 QUERY SUPPORT FEATURE MICROFICHE - PROGRAM</u> <u>NUMBER 5734-XX1</u> One microfiche listing of this licensed program is available from Mechanicsburg to each licensee under the licensing agreement. This listing is also available to IBMers on a need-to-know basis.

Microfiche SLSS - ORDER NO. SUBSCRIPTION ONLY

LYB0-0876

-0876 <u>SENERALIZED INFORMATION SYSTEM VERSION 2 (GIS/2) EXTENDED</u> <u>MULTI-FILE SUPPORT FEATURE MICROFICHE - PROGRAM NUMBER</u> <u>5734-XX1</u> One microfiche listing of this licensed program is available from Mechanicsburg to each licensee under the licensing agreement. This listing is also available to IBMers on a need-to-know basis. Microfiche SLSS - ORDER NO. SUBSCRIPTION ONLY

SYB0-0900

15M YM/370: CP MICROFICHE - PROGRAM NUMBER 5749-010
 This publication is the microfiche of the VM/370 Control
 Program. It is divided into four sections:

 The table of contents and index
 The assembler listings of the Control Program

- modules The label cross reference for CP
- з. 4. The PTFs

For convenience, OS/VS1 EREP Assembler Listings are also included.

Microfiche SLSS - ORDER NO. SUBSCRIPTION ONLY

SYB0-0901

This publication is the VM/370 CMS microfiche. It is divided into six sections:

- Into Six sections: The Table of Contents and Index The Assembler Listings of the CMS Modules The Assembler Listings of the System Assembler The Assembler Listings of VM/370 BASIC The Label Cross-reference for CMS 1. 2.
- 3.
- 5.

The PTFs

Microfiche SLSS - ORDER NO. SUBSCRIPTION ONLY

LVB0-2010

A <u>PROGRAMMING</u> LANGUAGE SHARED VARIABLE LISTINGS (APLSV) <u>PRPQ 5799-AJF</u> One microfiche listing of this licensed program is available from Mechanicsburg to each licensee under the licensing agreement. This listing is also available to IBMers on a need-to-know basis.

Microfiche SLSS - ORDER NO. SUBSCRIPTION ONLY

LYB0-2046

PASTER LANGUAGE PACILITY VERSION 1.0 (FLF/CICS/VS): LISTINGS PROG. NOS. 5740-XX1 (OS), 5746-XX3 (DOS) This Microfiche Publication contains the listings for the FLF/CICS/VS Program. Microfiche SLSS - ORDER NO. SUBSCRIPTION ONLY

LYB0-8008

CUSTOMER INFORMATION CONTROL SYSTEM/VIRTUAL STORAGE (CICS/VS) LISTINGS (OS) PROG. PROD. 5740-XX1 One microfiche listing of this licensed program is available from Mechanicsburg to each licensee under the licensing agreement. This listing is also available to IBMers on a need-to-know basis. Microfiche - ORDER NO. SUBSCRIPTION ONLY

SYC0

LYB0-8009 CUSTOMER INFORMATION CONTROL SYSTEM/VIRTUAL STORAGE (CICS/VS) LISTINGS (DOS) PROG. PROD. 5746-XX3 Customer Information Control System - DOS/VS title. Microfiche

SLSS - ORDER NO. SUBSCRIPTION ONLY

LYB0-8016

-8016 <u>INFORMATION MANAGEMENT SYSTEM/VIRTUAL STORAGE (IMS/VS)</u> <u>DATA BASE LISTINGS - SYSTEM MANUAL VOL III</u> <u>PROG. PROD. 5740-XX2</u> One microfiche listing of this licensed program is available from Mechanicsburg to each licensee under the licensing agreement. This listing is also available to IBMers on a need-to-know basis. Microfiche SLSS - ORDER NO. SUBSCRIPTION ONLY

LYB0-8017

-8017 <u>INFORMATION MANAGEMENT SYSTEM/VS (IMS/VS)</u> <u>DATA COMMUNICATION LISTINGS FEATURE SYSTEM MANUAL VOL. IV</u> <u>PROG. PROD. 5740-XX2</u> One microfiche listing of this licensed program is available from Mechanicsburg to each licensee under the licensing agreement. This listing is also available to IBMers on a need-to-know basis. Microfiche SLSS - ORDER NO. SUBSCRIPTION ONLY

T.YB0-8018

-8018 INFORMATION MANAGEMENT SYSTEM/VS (IMS/VS) INTERACTIVE QUERY FACILITY (IOF) SYSTEM MANUAL VOL. VI - PROG. FROD. 5740-XX2 One microfiche listing of this licensed program is available from Mechanicsburg to each licensee under the licensing agreement. This listing is also available to IBMers on a need-to-know basis. Microfiche SLSS - ORDER NO. SUBSCRIPTION ONLY

LYB0-8023

<u>GENERALIZED INFORMATION SYSTEM/VIRTUAL STORAGE (GIS/VS)</u> <u>LISTINGS FOR BASIC QUERY FEATURE PROG. PROD. 5740-XX7</u> This microfiche publication contains the assembly listings for the Basic Query Feature of the GIS/VS. Microfiche SLSS - ORDER NO. SUBSCRIPTION ONLY

LYB0-8024

GENERALIZED INFORMATION SYSTEM/VIRTUAL STORAGE (GIS/VS) LISTINGS FOR ADVANCED QUERY FEATURE PROG. PROD. 5740-XX7 This microfiche publications contains the assembly listings for the Advanced Query Feature of GIS/VS. Microfiche SLSS - ORDER NO. SUBSCRIPTION ONLY

LYB0-8025

GENERALIZED INFORMATION SYSTEM/VIRTUAL STORAGE (GIS/VS) LISTINGS FOR MODIFY FEATURE PROS. PROD. 5740-XX7 This microfiche publication contains the assembly listings for the Modify feature of GIS/VS. Microfiche SLSS - ORDER NO. SUBSCRIPTION ONLY

LYB0-8026

GENERALIZED INFORMATION SYSTEM/VIRTUAL STORAGE (GIS/VS) LISTINGS FOR THE UPDATE/CREATE FEATURE FROG. NO. 5740-XX7 This microfiche publication contains the assembly listings for the Update/Create Feature of GIS/VS. Microfiche SLSS - ORDER NO. SUBSCRIPTION ONLY

GYB 0-85 01

NUMBER 360A-TX-032 Program assembly listings for all source modules excluding macros. Microfiche SLSS - ORDER NO. SUBSCRIPTION ONLY

LYB1-0450

Sy360 DOS RPG II COMPILER, LISTINGS, PROG. PROD. 5736-RG1 One microfiche listing of this licensed program is available from Mechanicsburg to each licensee under the licensing agreement. This listing is also available to IBMers on a need-to-know basis. Microfiche SLSS - ORDER NO. SUBSCRIPTION ONLY

SYC0-9000

The <u>WM/370</u> <u>RSCS LISTINGS</u>, <u>PROGRAM NO. 5749-010</u> This publication is for the VM/370 <u>Remote Spooling</u> Communi-cation Subsystem, (RSCS), Microfiche Program Listings. Contains SCP program listings for VM/370 as specified in the title. Microfiche

SLSS - ORDER NO. SUBSCRIPTION ONLY

LYC7-0901

-0901 DOS 01-0 SORT/MERGE LISTINGS - PROGRAM PRODUCT 5743-SM1 The microfiche cards contain program listings of all the modules of DOS Sort/Merge, 5734-SM1. The program itself includes all functions, facilities and options of the 5736-SM1 Program Product and The Type 1 360N-SM-483 Sort/Merge program such as ASCII support and support of the COBOL Sort Verb besides the following: (a) support of the COBOL Sort Verb besides the following: (a) support of the 3330 DASF and the 3400-series tape devices for input, output and work data sets, (b) reduction in main storage requirements from 22K to 10K when sorting on 2314/2319 DASF. Allow sorting in 10K for all DASD and DASF supported (c). Increased security through an option to erase work data sets (except 2400-series tape devices (d) a facility to specify and programmer logical unit number for input, output, and work data sets. Microfiche SLSS - ORDER NO. SUBSCRIPTION ONLY

LYC7-0903

DOS/US SORT/MERGE 1.0 LISTING - PROGRAM PRODUCT 5746-SM1 This set of microfiche cards contains program listings of all the modules of DOS/VS SORT/MERGE, 5746-SM1. Together with the program logic manual for DOS/VS SORT/MERGE Order No. LY33-3038, they are intended for use by field engineering in support of the program. Microfiche SLSS - ORDER NO. SUBSCRIPTION ONLY

LYC7-0904

05/VS <u>SORT/MERGE</u>, <u>LISTING</u> <u>PROG. PROD.</u> <u>5740-SM1</u> The microfiche cards contain program listings of all modules of 05/VS Sort/Merge, 5740-XM1. Together with the by PTF 5740-SM1-F-0010. Together with the program logic manual for 05/VS Sort/Merge, Order No. LY33-8042, they are intended for use by field engineering in support of the program. Microfiche - ORDER NO. SUBSCRIPTION ONLY SLSS

SYC7-1117

SYSTEM/370 OS MULTIFONT PREPROCESSOR SUPPORT LISTINGS PROGRAM NUMBER 360A-TX-031 System/370 OS Preprocessor Support assembly listings. Microfiche SLSS - ORDER NO. SUBSCRIPTION ONLY

SYC7-1118

SYSTEM/370 OS/VS MULTIFONT PREPROCESSOR SUPPORT LISTINGS PROGRAM NUMBER 5744-AE1 System/370 OS/VS Preprocessor Support assembly listings. Microfiche SLSS - ORDER NO. SUBSCRIPTION ONLY

SYC7-1119

SYSTEM/370 DOS MULTIFONT PREPROCESSOR SUPPORT LISTINGS PROGRAM NUMBER 360A-TX-031 System/370 DOS Preprocessor Support assembly listings. Microfiche SLSS - ORDER NO. SUBSCRIPTION ONLY

SYC7-1120

SYSTEM/370 DOS/VS PREPROCESSOR SUPPORT LISTINGS - PROGRAM NUMBER 5747-AA1 System/370 DOS/VS Preprocessor Support assembly listings. Microfiche SLSS - ORDER NO. SUBSCRIPTION ONLY

LYC7-1317

IBM DISK OPERATING SYSTEM REPORT PROGRAM GENERATOR II AUTO REPORT FEATURE - PROGRAM LISTINGS - PROGRAM NUMBER 5736-RGI Contains Type I DOS program listings as specified in the

title. Microfiche SLSS - ORDER NO. SUBSCRIPTION ONLY

- GYC7-1900
 SY370
 DISK
 OPERATING
 SYSTEM
 ASSEMBLER
 D
 ASSEMBLY
 LISTINGS

 PROGRAM
 NUMBER
 370N-AS-465
 Image: State of the state of title. Microfiche SLSS - ORDER NO. SUBSCRIPTION ONLY

GYC7-1901

- SYSTEM/370 <u>DISK OPERATING SYSTEM MICROFICHE ASSEMBLY</u> <u>LISTINGS SYSTEM CONTROL/BASIC IOCS PROGRAM</u> <u>NUMBER 370N-CL-453</u> Contains Type I DOS program listings as specified in the
- title. Microfiche SLSS - ORDER NO. SUBSCRIPTION ONLY

GYC7-1902

DOS 27.1 DIRECT ACCESS METHOD, ASSEMBLY LISTINGS, PROG. No. 370N-10-454 Contains Type I DOS program listings as specified title. DOS program listings as specified in the Microfiche

SLSS - ORDER NO. SUBSCRIPTION ONLY

GYC7-1903

DOS 27 <u>SEQUENTIAL DISK IOCS MICROFICHE LISTINGS - PROGRAM</u> <u>NUMBER 370N-IO-455</u> Contains Type I DOS program listings as specified in the +itle Microfiche deck SLSS - ORDER NO. SUBSCRIPTION ONLY

GYC7-1904

NUMBER <u>370N-IO-456</u> Contains Type I DOS program listings as specified in the title. Microfiche deck SLSS - ORDER NO. SUBSCRIPTION ONLY

GYC7-1905

DOS 27 ISFMS MICROFICHE LISTING - PROGRAM NUMBER 370N-IO-457 Contains Type I DOS program listings as specified in the title. Microfiche deck SLSS - ORDER NO. SUBSCRIPTION ONLY

GYC 7-1906

DOS-27 PAPER TAPE IOCS - MICROFICHE LISTINGS PROGRAM NUMBER 360N-IO-458 These microfiche cards contain listings of program mentioned in title. Microfiche

SLSS - ORDER NO. SUBSCRIPTION ONLY

GYC7-1907

DOS 27 SYSTEM UTILITY PROGRAMS, 370N-UT-491 MICROFICHE LISTING Contains Type I DOS program listings as specified in the title.

Microfiche SLSS - ORDER NO. SUBSCRIPTION ONLY

GYC 7-1908

S/370 DISK OPERATING SYSTEM ENVIRONMENTAL RECORDING AND EDITING PROGRAM 370N-UT-492 Contains Type I DOS program listings as specified in the title. Microfiche, 3 cards SLSS - ORDER NO. SUBSCRIPTION ONLY

GYC7-1909

SY370 DISK OPERATING SYSTEM BASIC TELECOMMUNICATIONS ACCESS METHOD ASSEMBLY LISTINGS, PROGRAM NUMBER 370N-CQ-469 Contains Type I DOS program listings as specified in the title. Microfiche, 9 cards SLSS - ORDER NO. SUBSCRIPTION ONLY

GYC7-1910

5/370 DISK OPERATING SYSTEM QUEUED TELECOMMUNICATIONS ACCESS METHOD ASSEMBLY LISTINGS, PROGRAM NUMBER 370N-CQ-470 Contains Type I DOS program listings as specified in the title. Microfiche SLSS - ORDER NO. SUBSCRIPTION ONLY

GYC7-1911

SYSTEM/370 DISK OPERATING SYSTEM MICROFICHE ASSEMBLY LISTINGS 3735 TERMINAL SUPPORT - PROGRAM NUMBER 370N-CQ-493 Microfiche assembly listings of System/370 Disk Operating System, Release 27 3735 Terminal Support, 370N-CQ-493. Microfiche SLSS - ORDER NO. SUBSCRIPTION ONLY

GYC 7-1912 SYSTEM/370 DISK OPERATING SYSTEM MICROFICHE ASSEMBLY LISTINGS OLTEP - PROGRAM NUMBER 370N-DN-481 Microfiche assembly listings of System/370 Disk Operating System, Release 27 OLTEP, 370N-DN-481. Microfiche SLSS - ORDER NO. SUBSCRIPTION ONLY

GYC7-1913 S/370 DISK OPERATING SYSTEM SYSTEM/370 EMULATOR ASSEMBLY LISTINGS - PROGRAM NUMBER 370N-EU-490 Contains Type I DOS program listings as specified in the title. Microfiche, 10 cards SLSS - ORDER NO. SUBSCRIPTION ONLY

GYC7

GYC7 GYC7-1914 SYSTEM/370 DISK OPERATING SYSTEM MICROFICHE ASSEMBLY LISTINGS COMPTLER I/O MODULES - PROGRAM NUMBER 370N-IO-476 Contains Type I DOS program listings as specified in the title. Microfiche, 44 cards SLSS - ORDER NO. SUBSCRIPTION ONLY GYC7-1915 5/370 DISK OPERATING SYSTEM MAGNETIC CHARACTER READER LOCS 370N-10-477 ontains Type I DOS program listings as specified in the title Microfiche SLSS - ORDER NO. SUBSCRIPTION ONLY GYC7-1916 2/370 DISK OPERATING SYSTEM OPTICAL CHARACTER READER IOCS ASSEMBLY LISTINGS - PROGRAM NUMBER 370N-IO-478 Contains Type I DOS program listings as specified in the title Microfiche, 1 card SLSS - ORDER NO. SUBSCRIPTION ONLY GYC7-1917 SYSTEM/370 DISK OPERATING SYSTEM MICROFICHE ASSEMBLY LISTINGS MICROFICHE INDEX Microfiche Index Release 27 of DOS/370. Microfiche SLSS - ORDER NO. SUBSCRIPTION ONLY GYC7-1918 DOS <u>27 ASSEMBLER F - MICROFICHE</u> <u>LISTING</u> <u>PROGRAM NUMBER 360N-AS-466</u> This document contains Type I OS program listings and DOS/OS PTF listings. Microfiche SLSS - ORDER NO. SUBSCRIPTION ONLY GYC7-1919 DOS 27 COBOL D - MICROFICHE LISTING <u>PROGRAM NUMBER 360N-CB-452</u> This document contains Type I OS program listings and DOS/OS PTF listings. Microfiche SLSS - ORDER NO. SUBSCRIPTION ONLY GYC7-1920 DOS 27 ANS COBOL - MICROFICHE LISTING PROGRAM NUMBER 360N-CB-482 This document contains Type I OS program listings and DOS/OS PTF listings. Microfiche SLSS - ORDER NO. SUBSCRIPTION ONLY GYC7-1921 2/370 DISK OPERATING SYSTEM LANGUAGE CONVERSION PROGRAM ASSEMBLY LISTINGS, PROGRAM NUMBER 360N-CV-489 Contains Type I DOS program listings as specified in the title. Microfiche SLSS - ORDER NO. SUBSCRIPTION ONLY

GYC7-1922 S/370 <u>DISK OPERATING SYSTEM FORTRAN IV</u> <u>ASSEMBLY LISTINGS - PROGRAM NO. 360N-FO-479</u> Contains Type I DOS program listings as specified in the tit Microfiche SLSS - ORDER NO. SUBSCRIPTION ONLY

GYC7-1923

DOS 27 FORTRAN LIBRARY SUB PROGRAM MICROFICHE LISTINGS PROGRAM NUMBER 360N-IM-480 This document contains Type I OS program listings and DOS/OS PTF listings. Microfiche SLSS - ORDER NO. SUBSCRIPTION ONLY

GYC7-1924

5/370 DISK OPERATING SYSTEM PL/1 ASSEMBLY LISTINGS, PROGRAM NUMBER 360N-PL-464 Contains Type I DOS program listings as specified in the title. Microfiche SLSS - ORDER NO. SUBSCRIPTION ONLY

GYC7-1925

DOS 27 <u>DISK SORT/MERGE-MICROFICHE LISTINGS - PROGRAM</u> <u>NUMBER 360N-SM-450</u> This document contains Type I OS program listings and DOS/OS PTF listings. Microfiche SLSS - ORDER NO. SUBSCRIPTION ONLY

SYC7

GYC7-1926 2/370 DISK OPERATING SYSTEM MODULAR SORT/MERGE ASSEMBLY LISTINGS PROGRAM NUMBER 360N-SM-483 Contains Type I DOS program listings as specified in the title. Microfiche SLSS - ORDER NO. SUBSCRIPTION ONLY GYC 7-1927 DOS 27 <u>UTILITIES GROUP I - MICROFICHE LISTINGS - PROGRAM</u> <u>NUMBER 360N-UT-461</u> Contains Type I DOS program listings as specified in the title. Microfiche SLSS - ORDER NO. SUBSCRIPTION ONLY GYC 7-1928 <u>\$/370 DISK OPERATING SYSTEM GROUP 2 UTILITIES TAPE</u> <u>360N-UT-462</u> Contains Type I DOS program listings as specified in the title. Microfiche SLSS - ORDER NO. SUBSCRIPTION ONLY GYC 7-19 30 -1930 DOS 27.1 UTILITIES GROUP 3 MICROFICHE LISTING - PROGRAM NUMBER 360N-UT-463 Contains Type I DOS program listings as specified in the title. Microfiche, 2 cards SLSS - ORDER NO. SUBSCRIPTION ONLY GYC7-1931 X/370 DISK OPERATING SYSTEM MPS UTILITY MACROS MICROFICHE ASSEMBLY LISTINGS, PROG. NO. 360N-UT-471 Contains Type I DOS program listings as specified in the title. Microfiche - 1 card SLSS - ORDER NO. SUBSCRIPTION ONLY SYC7-1932 DISK OPERATING SYSTEM/VIRTUAL STORAGE ATTENTION ROUTINES LISTINGS - COMPONENT NUMBER 5745-SC-AIT Contains SCP program listings for DOS/VS as specified in the title. Microfiche SLSS - ORDER NO. SUBSCRIPTION ONLY SYC7-1933 DISK OPERATING SYSTEM/VIRTUAL STORAGE ACCESS METHOD SERVICES PROG PROD 5745-SC-AMS Contains SCP program listings for DOS/VS as specified in the title. Microfiche SLSS - ORDER NO. SUBSCRIPTION ONLY SYC7-1934 DOS/VS ASSEMBLER LISTINGS, COMPONENT NO. 5745-SC-ASM Contains SCP program listings for DOS/VS as specified in the title. Microfiche SLSS - ORDER NO. SUBSCRIPTION ONLY SYC7-1935 DISK OPERATING SYSTEM/VIRTUAL STORAGE BTAM LISTINGS COMPONENT NUMBER 5745-SC-BTM Microfiche assembly listings of DOS/VS BTAM, 5745-SC-BTM. Microfiche SLSS - ORDER NO. SUBSCRIPTION ONLY SYC7-1936 DISK OPERATING SYSTEM/VIRTUAL STORAGE CHECKPOINT/RESTART LISTINGS - COMPONENT NUMBER 5745-SC-CKR Contains SCP program listings for DOS/VS as specified in the title. Microfiche SLSS - ORDER NO. SUBSCRIPTION ONLY 1937 <u>DISK OPERATING SYSTEM/VIRTUAL STORAGE DIRECT ACCESS METHOD</u> <u>LISTINGS - COMPONENT NUMBER 5745-SC-DAM</u> Contains SCP program listings for DOS/VS as specified in the title. SYC7-1937 Microfiche SLSS - ORDER NO. SUBSCRIPTION ONLY SYC 7-1938 DISK OPERATING SYSTEM/VIRTUAL STORAGE DISK ERP LISTINGS COMPONENT NUMBER 5745-SC-DKE Contains SCP program listings for DOS/VS as specified in the title.

Microfiche SLSS - ORDER NO. SUBSCRIPTION ONLY

SYC7-1939

DISK OPERATING SYSTEM/VIRTUAL STORAGE DISPLAY OPERATOR CONSOLE LISTINGS - COMPONENT NUMBER 5745-SC-DOC Contains SCP program listings for DOS/VS as specified in the title... DISK OPERATING SYSTEM/VIRTUAL STORAGE MAGNETIC CHARACTER READER IOCS LISTINGS - COMPONENT NUMBER 5745-SC-MCR Contains SCP program listings for DOS/VS as specified in the title... Microfiche Microfiche SLSS - ORDER NO. SUBSCRIPTION ONLY SLSS - ORDER NO. SUBSCRIPTION ONLY SYC7-1940 SYC 7-1952 DISK OPERATING SYSTEM/VIRTUAL STORAGE SEQUENTIAL DISK IOCS LISTINGS - COMPONENT NUMBER 5745-SC-DSK Contains SCP program listings for DOS/VS as specified in the DISK OPERATING SYSTEM/VIRTUAL STORAGE OPTICAL CHARACTER READER IOCS LISTINGS - COMPONENT NUMBER 5745-SC-OCR Contains SCP program listings for DOS/VS as specified in the title. title. Microfiche SLSS - ORDER NO. SUBSCRIPTION ONLY Microfiche SLSS - ORDER NO. SUBSCRIPTION ONLY SYC7-1941 SYC7-1953 <u>DISK OPERATING SYSTEM/VIRTUAL STORAGE EMULATOR</u> 1401/1440/1460/1410/7010 <u>LISTINGS - COMPONENT NUMBER</u> 5745-SC-EML Contains SCP program listings for DOS/VS as specified in the DISK OPERATING SYSTEM/VIRTUAL STORAGE OLTEP LISTINGS COMPONENT NUMBER 5745-SC-OLT Contains SCP program listings for DOS/VS as specified program listings for DOS/VS as specified in the title. Microfiche title. Microfiche SLSS - ORDER NO. SUBSCRIPTION ONLY SLSS - ORDER NO. SUBSCRIPTION ONLY SYC 7-19 54 DISK OPERATING SYSTEM/VIRTUAL STORAGE PDAIDS LISTINGS COMPONENT NUMBER 5745-SC-PDA Contains SCP program listings for DOS/VS as specified in the SYC7-1942 DISK OPERATING SYSTEM/VIRTUAL STORAGE EREP LISTINGS COMPONENT NUMBER 5745-SC-ERP Contains SCP program listings for DOS/VS as specified in the title. title Microfiche SLSS - ORDER NO. SUBSCRIPTION ONLY Microfiche SLSS - ORDER NO. SUBSCRIPTION ONLY SYC 7-1955 DISK OPERATING SYSTEM/VIRTUAL STORAGE PAPER TAPE LOCS LISTINGS - COMPONENT NUMBER 5745-SC-PTP Contains SCP program listings for DOS/VS as specified in the SYC7-1943 DISK OPERATING SYSTEM/VIRTUAL STORAGE MODEL 20 EMULATOR LISTINGS - COMPONENT NUMBER 5745-SC-E20 Contains SCP program listings for DOS/VS as specified in the title. Microfiche title. Microfiche SLSS - ORDER NO. SUBSCRIPTION ONLY SLSS - ORDER NO. SUBSCRIPTION ONLY SYC7-1956 DISK <u>OPERATING SYSTEM/VIRTUAL STORAGE</u> POWER LISTINGS <u>COMPONENT NUMBER 5745-SC-PWR</u> Ontains SCP program listings for DOS/VS as specified in the SYC7-1944 DISK OPERATING SYSTEM/VIRTUAL STORAGE COMPILER 1/0 MODULES LISTINGS - COMPONENT NUMBER 5745-SC-IOM Contains SCP program listings for DOS/VS as specified in the title. Microfiche SLSS - ORDER NO. SUBSCRIPTION ONLY title Microfiche SLSS - ORDER NO. SUBSCRIPTION ONLY SYC 7-1957 DISK OPERATING SYSTEM/VIRTUAL STORAGE OTAM LISTINGS COMPONENT NUMBER 745-SC-OTM Contains SCP program listings for DOS/VS as specified in the SYC7-1945 <u>INDEPENDENCE LISTINGS - COMPONENT NUMBER 5745-SC-IOX</u> Contains SCP program listings for DOS/VS as specified in the title. title. Microfiche SLSS - ORDER NO. SUBSCRIPTION ONLY Microfiche SLSS - ORDER NO. SUBSCRIPTION ONLY DISK OPERATING SYSTEM/VIRTUAL STORAGE RMSR LISTINGS <u>COMPONENT NUMBER 5745-SC-RMS</u> Contains SCP program listings for DOS/VS as specified in the title. SYC 7-1958 SYC7-1946 DISK OPERATING SYSTEM/VIRTUAL STORAGE IPL AND BUFFER LOAD LISTINGS - COMPONENT NUMBER 5745-SC-IPL Contains SCP program listings for DOS/VS as specified in the title. Microfiche Microfiche SLSS - ORDER NO. SUBSCRIPTION ONLY SLSS - ORDER NO. SUBSCRIPTION ONLY SYC 7-19 59 DISK OPERATING SYSTEM/VIRTUAL STORAGE SUPERVISOR LISTINGS COMPONENT NUMBER 5745-SC-SUP Contains SCP program listings for DOS/VS as specified in the SYC7-1947 DISK OPERATING SYSTEM/VIRTUAL STORAGE ISAM LISTINGS COMPONENT NUMBER 5745-SC-ISM Contains SCP program listings for DOS/VS as specified in the title. title. Microfiche Microfiche SLSS - ORDER NO. SUBSCRIPTION ONLY SLSS - ORDER NO. SUBSCRIPTION ONLY SYC 7-1960 DISK OPERATING SYSTEM/VIRTUAL STORAGE MAGNETIC TAPE LOCS LISTINGS - COMPONENT NUMBER 5745-SC-TAP Contains SCP program listings for DOS/VS as specified in the SYC7-1948 DISK OPERATING SYSTEM/VIRTUAL STORAGE JOB CONTROL LISTINGS COMPONENT NUMBER 5745-SC-JCL Contains SCP program listings for DOS/VS as specified in the title. Microfiche title. Microfiche SLSS - ORDER NO. SUBSCRIPTION ONLY SLSS - ORDER NO. SUBSCRIPTION ONLY SYC7-1961 DISK <u>OPERATING SYSTEM/VIRTUAL STORAGE TAPE ERP LISTINGS</u> <u>COMPONENT NUMBER 5745-SC-TPE</u> Contains SCP program listings for DOS/VS as specified in the SYC7-1949 DISK OPERATING SYSTEM/VIRTUAL STORAGE LIBRARIAN LISTINGS COMPONENT NUMBER 5745-SC-LBR Contains SCP program listings for DOS/VS as specified in the title. title Microfiche SLSS - ORDER NO. SUBSCRIPTION ONLY Microfiche SLSS - ORDER NO. SUBSCRIPTION ONLY SYC7-1962 DISK OPERATING SYSTEM/VIRTUAL STORAGE SYSTEM UTILITY PROGRAMS LISTINGS - COMPONENT NUMBER 5745-SC-UTL Contains SCP program listings for DOS/V3 as specified in the DISK OPERATING SYSTEM/VIRTUAL STORAGE LINKAGE EDITOR LISTINGS - COMPONENT NUMBER 5745-SC-LNK Contains SCP program listings for DOS/VS as specified in the title. SYC7-1950 title. Microfiche SLSS - ORDER NO. SUBSCRIPTION ONLY Microfiche SLSS - ORDER NO. SUBSCRIPTION ONLY 266

SYC7-1951

SYC7

SYC7-1963 Microfiche DISK OPERATING SYSTEM/VIRTUAL STORAGE VSAM LISTINGS COMPONENT NUMBER 5745-SC-VSM Contains SCP program listings for DOS/VS as specified in the SLSS - ORDER NO. SUBSCRIPTION ONLY title. LYC7-2501 DISK OPERATING SYSTEM/360 PL/I RESIDENT LIBRARY - ASSEMBLY LISTING MICROFICHE PROGRAM NUMBER 5736-LM4 Microfiche of Assembly Listings. Microfiche SLSS - ORDER NO. SUBSCRIPTION ONLY Microfiche SLSS - ORDER NO. SUBSCRIPTION ONLY SYC7-1964 <u>DISK OPERATING SYSTEM/360 PL/I TRANSIENT LIBRARY</u> <u>ASSEMBLY LISTING MICROFICHE - PROGRAM NUMBER 5736-LM5</u> Microfiche of Assembly Listings. Microfiche SLSS - ORDER NO. SUBSCRIPTION ONLY title Microfiche SLSS - ORDER NO. SUBSCRIPTION ONLY SYC7-1965 DISK OPERATING SYSTEM/VIRTUAL STORAGE MICROFICHE MASTER <u>INDEX</u> Microfiche assembly listings of DOS/VS microfiche index LYC7-2503 DISK OPERATING SYSTEM/360 PL/I OPTIMIZING COMPILER ASSEMBLY LISTING MICROFICHE - PROGRAM NUMBER 5736-PL1 Microfiche of Assembly Listings. Microfiche SLSS - ORDER NO. SUBSCRIPTION ONLY Microfiche SLSS - ORDER NO. SUBSCRIPTION ONLY SYC7-1968 DISK OPERATING SYSTEM/VIRTUAL STORAGE VIAM 5745-SC-VIM Microfiche Assembly Listings of DOS/VS VIAM Routines, 5745-SC-VIM. Microfiche, 417 cards SLSS - ORDER NO. SUBSCRIPTION ONLY LYC7-2504 SISTEM/360 OPERATING SYSTEM PL/I RESIDENT LIBRARY MICROFICHE - PROGRAM NUMBER 5734-LM4 One microfiche listing of this licensed program is available from Mechanicsburg to each licensee under the licensing SYC7-1969 need-to-know basis. DOS/VS TOLTEP Microfiche assembly listings of DOS/VS TOLTEP Routines, Microfiche SLSS-ORDER NO. SUBSCRIPTION ONLY 5745-52-TLT. Microfiche, 42 cards SLSS - ORDER NO. SUBSCRIPTION ONLY LYC7-2505 OS PL/I TRANSIENT LIBRARY - MICROFICHE, PROG. NO. 5734-LM5 One microfiche listing of this licensed program is available from Mechanicsburg to each licensee under the licensing agreement. This listing is also available to IBMers on a SYC7-1972 YTAM & <u>3600 SYSTEM INDEX</u> Microfiche Assembly - Listings Index to be used to locate individual modules and macros in the following components: 5745-SC-VTAM, 5745-SC-TIT, 5745-SC-SSS, 5745-SC-124, (i.e. Form Nos. SYC7-1968, SYC7-1969, SYC7-1970-1, SYC7-1971 agreement. This lis need-to-know basis. Microfiche SLSS-ORDER NO. SUBSCRIPTION ONLY 1971 respectively. Microfiche SLSS - ORDER NO. SUBSCRIPTION ONLY LYC7-2506 2506 SISTEM/360 OPERATING SYSTEM PL/I OPTIMIZING COMPILER MICROFICHE LISTINGS - PROGRAM NUMBER 5734-PL1 One microfiche listing of this licensed program is available from Mechanicsburg to each licensee under the licensing agreement. This listing is also available to IBMers on a need-to-know basis. SYC7-1976 DISK OPERATING SYSTEM/VIRTUAL STORAGE POWER/VS 5745-SC-PWR Contains SCP program listings for OS/VS1 and/or OS/VS2 as specified in the title. Microfiche SLSS - ORDER NO. SUBSCRIPTION ONLY Microfiche SLSS - ORDER NO. SUBSCRIPTION ONLY LYC7-5013 LYC7-2101 IBM DOS/360 ITF PL/I, LISTINGS - PROG. PROD. 5736-RC1 This microfiche contains the assembly listings of the modules that make up the DOS ITF Release II, PL/I, program DOS EMULATOR VERSION 2 - LEVEL 2 Microfiche assembly listings of DOS Emulator under VS1 and product. Microfiche VS2. Microfiche SLSS - ORDER NO. SUBSCRIPTION ONLY SLSS - ORDER NO. SUBSCRIPTION ONLY GYC7-2102 LYC7-5014 -2102 <u>1410/7010 OS/VS EMULATOR ON SYSTEM/370 LISTINGS, PROG. NO.</u> <u>5744-761</u> This document contains assembler or macro listings for all emulator modules. This document is intended for use by IBM personnel for the correction of program design errors. Microfiche SLSS - ORDER NO. SUBSCRIPTION ONLY DOS ITF RELEASE II - SHARED ASSEMBLY LISTINGS - MICROFICHE This microfiche contains the assembly listings of the modules that make up the DOS ITF Release II, SHARED, program product Microfiche SLSS - ORDER NO. SUBSCRIPTION ONLY LYC7-5015 <u>DOS ITF RELEASE II - BASIC ASSEMBLY LISTINGS - MICROFICHE</u> <u>PROG. PROD. 5736-RC2</u> This microfiche contains the assembly listings of the modules that make up the DOS ITF Release II, BASIC, program LYC7-2300 ASSEMBLY LISTING MICROFICHE FOR TSO DATA UTILITIES - PROGRAM PRODUCT 5734-UTI One microfiche listing of this licensed program is available from Mechanicsburg to each licensee under the licensing agreement. This listing is also available to IBMers on a need-to-know basis. product. Microfiche SLSS - ORDER NO. SUBSCRIPTION ONLY Microfiche SLSS - ORDER NO. SUBSCRIPTION ONLY LYC7-5016 <u>IBM 05/360 ITF PL/I LISTINGS, PROG. PROD. 5734-RC1</u> Microfiche of program product 5734-RC1 assembly listings. LYC7-2301 SUSTEM/360 OPERATING SYSTEM ASCII UTILITIES ASSEMBLY LISTING MICROFICHE - PROGRAM PRODUCT - PROGRAM NUMBER 5734-UT2 No abstract available. Assembly Listing Microfiche SLSS - ORDER NO. SUBSCRIPTION ONLY Microfiche SLSS - ORDER NO. SUBSCRIPTION ONLY LYC7-5017 IBM <u>05/360 ITF SHARED - PROG. PROD. 5734-RC1/RC3</u> One microfiche listing of this licensed program is available Mechanicsburg to each licensee under the licensing agreement LYC7-2500 2500 <u>SYSTEM/360</u> <u>OPERATING SYSTEM PL/I CHECKOUT COMPILER</u> <u>PROGRAM LISTING - PROGRAM NUMBER 5734-PL2</u> One microfiche listing of this licensed program is available from Mechanicsburg to each licensee under the licensing is also available to IBMers on a need-to-know basis. Microfiche - ORDER NO. SUBSCRIPTION ONLY agreement. This listing is also available to IBMers on a need-to-know basis. 267

LYC7

LYC7-5018 SUIS SYSTEM 360 OPERATING SYSTEM INTERACTIVE TERMINAL FACILITY -BASIC MODULES - MICROFICHE LISTINGS - PROGRAM NUMBER 5734-RC3 Contains Type I OS program listings as specified in the LYC 7-5036 title. Microfiche SLSS - ORDER NO. SUBSCRIPTION ONLY LYC7-5019 IBM SYSTEM/360/370 FORTRAN IV H EXTENDED COMPILER -LISTINGS, PROG. PROD. 5734-FO3 Contains Type I OS program listings as specified in the title LYC7-5037 Microfiche SLSS - ORDER NO. SUBSCRIPTION ONLY LYC7-5020 JUSTEM SYSTEM/360/370 FORTRAN IV LIBRARY MOD II - LISTINGS <u>PROG. PROD. 5734-LM3</u> One microfiche listing of this licensed program is available from Mechanicsburg to each licensee under the licensing agreement. This listing is also available to IBMers on a need-to-know basis. Microfiche SLSS - ORDER NO. SUBSCRIPTION ONLY LYC7-50 38 LYC7-5021 SYSTEM/360 OPERATING SYSTEM FORTRAN IV (G1) COMPILER MICROFICHE LISTINGS, PROG. PROD. 5734-FO2 Contains Type I OS program listings as specified in the Microfiche SLSS - ORDER NO. SUBSCRIPTION ONLY LYC7-50 39 LYC7-5022 5022 <u>OS 360/370 FORTRAN IV LIBR. MOD I LISTING, P.P. NO. 5734-LM1</u> One microfiche listing of this licesned program is available from Mechanicsburg to each licensee under the licensing agreement. This listing is also available to IBMers on a need-to-know basis. Microfiche SLSS - ORDER NO. SUBSCRIPTION ONLY LYC7-5040 LYC7-5023 SUSTEM/360 OPERATING SYSTEM AMERICAN NATIONAL STANDARD (ANS) COBOL VERSION 3 LISTINGS - PROGRAM NUMBER 5734-CB1 This microfiche set contains source listings for ANS COBOL Version 3 on Program Number 5734-CB1 for System/360 OS. Microfiche SLSS - ORDER NO. SUBSCRIPTION ONLY LYC7-5030 LYC7-5041 DOS ANS COBOL COMPILER V3 LISTINGS - PRO3. NO. 5736-CB2 One microfiche listing of this licensed program is available from Mechanicsburg to each licensee under the licensing agreement. This listing is also available to IBMers on a need-to-know basis. Microfiche SLSS - ORDER NO. SUBSCRIPTION ONLY LYC7-5031 LYC7-5042 DOS FULL ANS COBOL LIBRARY V3, LISTINGS, PROG. NO. 5736-LM2 One microfiche listing of this licensed program is available from Mechanicsburg to each licensee under the licensing agreement. This listing is also available to IBMers on a need-to-know basis. Microfiche SLSS - ORDER NO. SUBSCRIPTION ONLY LYC7-5033 TSO ITF (PL/I) LISTINGS, PROG. NOS. 5734-RC2, RC4 One microfiche listing of this licensed program is available from Mechanicsburg to each licensee under the licensing agreement. This listing is also available to IBMers on a need-to-know basis. LYC7-5044 Microfiche SLSS - ORDER NO. SUBSCRIPTION ONLY LYC7-5034 -5034 <u>SYSTEM/360 OPERATING SYSTEM TIME SHARING OPTION</u> <u>INTERACTIVE TERMINAL FACILITY (BASIC ONLY)</u> <u>PROGRAM PRODUCT LISTING MICROFICHE - PROGRAM NUMBER 5734-RC4</u> One microfiche listing of this licensed program is available from Mechanicsburg to each licensee under the licensing agreement. This listing is also available to IBMers on a need-to-know basic. LYC7-5045 Microfiche SLSS - ORDER NO. SUBSCRIPTION ONLY LYC7-5048 LYC7-5035 TSO ITF (SHARED) LISTINGS, PROG. NOS. 5734-RC2, RC4 One microfiche listing of this licensed program is available from Mechanicsburg to each licensee under the licensing agreement. This listing is also available to IBMers on a need-to-know basis. Microfiche 268

LYC7

SLSS - ORDER NO. SUBSCRIPTION ONLY

DIST SYSTEM/360/370 CODE AND GO FORTRAN COMPILER - LISTINGS, PROG. PROD. 5734-FOI One microfiche listing of this licensed program is available from Mechanicsburg to each licensee under the licensing agreement. This listing is also available to IBMers on a need-to-know basis. Microfiche SLSS - ORDER NO. SUBSCRIPTION ONLY ASSEMBLER F PROMPTER MICROFICHE LISTING, PROG PROD 5734-CP2 One microfiche listing of this licensed program is available from Mechanicsburg to each licensee under the licensing agreement. This listing is also available to IBMers on a need-to-know basis. Microfiche SLSS - ORDER NO. SUBSCRIPTION ONLY -5038 <u>IBM SYSTEM/360/370 OS FULL ANS COBOL VERSION 3</u> <u>COMPILER AND LIBRARY - LISTINGS, PROG. PROD. 5734-CB1</u> One microfiche listing of this licensed program is available from Mechanicsbury to each licensee under the licensing agreement. This listing is also available to IBMers on a need-to-know basis. Microfiche SLSS - ORDER NO. SUBSCRIPTION ONLY -5039 OS FULL COBOL COMPILER VERSION 3 AND TSO COBOL PROMPTER: PROGRAM LISTINGS, PROG. NOS. 5734-CP1, 5734-CB3 One microfiche listing of this licensed program is available from Mechanicsburg to each licensee under the licensing agreement. This listing is also available to IBMers on a need-to-know basis. Microfiche SLSS - ORDER NO. SUBSCRIPTION ONLY -5040 IBM SYSTEM/360 OPERATING SYSTEM - TIME SHARING OPTION COBOL PROMPTER - PROGRAM NUMBERS 5734-CP1, 5734-CB3 One microfiche listing of this licensed program is available from Mechanicsburg to each licensee under the licensing agreement. This listing is also available to IBMers on a need-to-know basis. Microfiche SLSS - ORDER NO. SUBSCRIPTION ONLY DOS <u>SUBSET COMPILER & LIBRARY LISTINGS - PROG. NO. 5736-CB1</u> One microfiche listing of this licensed program is available from Mechanicsburg to each licensee under the licensing agreement. This listing is also available to IBMers on a need-to-know basis. Microfiche SLSS - ORDER NO. SUBSCRIPTION ONLY -5042 <u>SYSTEM/360 OPERATING SYSTEM FORTRAN H EXTENDED PLUS</u> <u>MICROFICHE - PROGRAM NUMBER 5799-AAW</u> One microfiche listing of this licensed program is available from Mechanicsburg to each licensee under the licensing agreement. This listing is also available to IBMers on a need-to-know basis. Microfiche SLSS - ORDER NO. SUBSCRIPTION ONLY DOS FORTRAN IV LIBRARY OPT 1, LISTINGS - PROG. NO. 5746-LM3 One microfiche listing of this licensed program is available from Mechanicsburg to each licensee under the licensing agreement. This listing is also available to IBMers on a need-to-know basis. Microfiche SLSS - ORDER NO. SUBSCRIPTION ONLY ON ANS COBOL COMPILER & LIBRARY LISTINGS, PROG. 5734-CB2 One microfiche listing of this licensed program is available from Mechanicsburg to each licensee under the licensing agreement. This listing is also available to IBMers on a need-to-know basis. Microfiche SLSS - ORDER NO. SUBSCRIPTION ONLY

-3048 OS <u>VIDEO/370 LISTINGS, PROG. PROD. 5734-RC5</u> One microfiche listing of this licensed program is available from Mechanicsburg to each licensee under the licensing agreement. This listing is also available to IBMers on a need-to-know basis. Microfiche SLSS - ORDER NO. SUBSCRIPTION ONLY

LYC7-5049 DOS <u>VIDEO/370 LISTINGS - PROGRAM PRODUCT 5736-RC3</u> One microfiche listing of this licensed program is available from Mechanicsburg to each licensee under the licensing agreement. This listing is also available to IBMers on a need-to-know basis. Microfiche SLSS - ORDER NO. SUBSCRIPTION ONLY

LYC7-5050

DOS/VS COBOL COMPILER LIBRARY LISTINGS PROG PROD 5746-CB1, 5746-LM4 Contains SCP program listings for DOS/VS as specified in the title

Microfiche SLSS - ORDER NO. SUBSCRIPTION ONLY

LYC7-5052

<u>OS/V2</u> <u>COBOL COMPILER & LIBRARY</u> <u>LISTINGS - PROG NOS.</u> <u>5740-CBI,LMI</u> Contains SCP program listings for OS/VS1 and/or OS/VS2 as specified in the title. Microfiche SLSS - ORDER NO. SUBSCRIPTION ONLY

LY09-0012

-0012 <u>VANDL-1 LOGIC MANUAL - PROG. NO. 5799-AEY</u> A Program Logic Manual describes the internal design or logic of the subject program. These manuals are intended for persons involved in program maintenance and system programmers who are altering the program design. Program logic information is not necessary for the operation of the program; therefore, distribution of these publications should be limited to persons with maintenance and alteration requirements. Manual, 221 pages SLSS - ORDER NO. SUBSCRIPTION ONLY

LY12-5016

-5016 <u>DATA LANGUAGE/1 DISK OPERATING SYSTEM/VIRTUAL</u> <u>STORAGE (DL/1 DOS/VS) LOGIC MANUAL - PROGRAM</u> <u>PRODUCT 5746-XXI</u> This publication provides information on the internal operation of the DL/1 system as an application program under DOS/VS. It is intended for use by persons involved in program maintenance and by system programmers who are altering the program design. DL/1 DOS/VS is a data management control system that assists the user in creating, accessing, and maintaining large common data bases. In conjunction with the Customer Information Control System (CICS/DOS/VS), DL/1 DOS/VS can be used in an online teleprocessing environment. Readers of this manual must be thoroughly familiar with the use of DOS/VS, and of CICS/DOS/VS if DL/1 DOS/VS is to be used in the online environment. Manual, 416 pages SLSS - ORDER NO. SUBSCRIPTION ONLY

LY18-1101

-1101 refle TSO 3270 PRINTER SUPPORT PROGRAMMING RPO U94866 SYSTEMS progr AND LOGIC MANUAL PROGRAM NUMBER 5799-ALB FEATURE NUMBER 8831 diagr The TSO 3270 Printer Support Program is designed to provide and c the user with functions to produce hard copies of his TSO chang session on the 3277 display station. The hard copies are Progr produced on the 3284/86 printer. SLSS This manual contains information on the design and logic of this program. It is intended to aid in modifying and maintaining the program and in identifying error conditions.' LY20-0698 Manual, 27 pages SLSS - ORDER NO. SUBSCRIPTION ONLY 8117

GY20-0530

<u>CALL-OS BASIC, SYSTEM MANUAL, PROG. NO. 360A-CX-44X</u> This manual provides detailed information on the routines which make up the BASIC compiler for CALL/360-OS. These routines are used to compile and execute a BASIC source program. This manual can be used to locate specific areas of the program, and it enables the corresponding program listing Application Program Bulletin, 552 pages SLSS - ORDER NO. SUBSCRIPTION ONLY

LY20-0629

-0629 <u>INFORMATION MANAGEMENT SYSTEM/360, VERSION 2</u> <u>PROGRAM NUMBER 5734-XX6</u> <u>SYSTEM MANUAL - LOGIC VOLUME I, PEATURE CODE 8080</u> Information Management System/360 is a processing program designed to facilitate the implementation of medium to large common data bases in a multiapplication environment. This environment is created to accommodate both online message processing and conventional batch processing, either separately or concurrently. The system permits the evolutionary expansion of data processing applications from a batch-only to a teleprocessing environment. This manual includes a description of each module of the IMS/360 program. It also contains information on macros used, interfaces and module sizes, error codes and handling, and ABENDS. Flowcharts are contained in Volume II. Volume III contains listings of the data base (batch) portion of the IMS/360 program, furnished as microfiche.

Volume IV contains listings of the data communications portion of the program, also furnished as microfiche. Program Product Manual, 728 pages SLSS - ORDER NO. SUBSCRIPTION ONLY

LY20-06 30

-0630 <u>IMS/360, VERSION 2, SYSTEM MANUAL VOL. 2 - FLOWCHARTS,</u> <u>PROG. 5734-XX6</u> Information Management System/360 is a processing program designed to facilitate the implementation of medium to large common data bases in a multi-application environment. This environment is created to accommodate both on-line message processing and conventional batch processing, either separately or concurrently. This manual includes a flowchart of each module in the IMS/360 program. Module descriptions are contained in Volume I. Volume III contains listings of the data base (batch) portion of the IMS/360 program, furnished as microfiche. Volume IV contains listings of the data communications portion of the program, also furnished as microfiche. Program Product Manual, 324 pages SLSS - ORDER NO. SUBSCRIPTION ONLY LY20-0678 -0678 <u>APL/360-OS AND APL/360-DOS SYSTEM MANUAL</u> <u>FEATURE NUMBERS 8091, 8034</u> <u>PROGRAM NUMBERS 5734-XM6, 5736-XM6</u> This publication provides general information relating to the design and program logic of the program products. When used as a debugging tool, this manual serves as a guide to the program listings. Program Product Manual, 232 pages SLSS - ORDER NO. SUBSCRIPTION ONLY

LY20-0696

GENERALIZED INFORMATION SYSTEM VERSION 2 (GIS/2) SYSTEM MANUAL VOLUME 1 - PROGRAM NUMBER 5734-XX1 FEATURE NUMBER MANUAL VOLUME 1 - PROGRAM NUMBER 2/34-244 FEBRUAR AND ALL VOLUME 1 - PROGRAM NUMBER 2/34-244 FEBRUAR AND ALL A

LY20-0697

-0697 <u>GENERALIZED INFORMATION SYSTEM VERSION 2 (GIS/2) SYSTEM</u> <u>MANUAL VOLUME 2 - PROGRAM NUMBER 5734-XX1 FEATURE NUMBER</u> <u>8116</u> This three-volume manual outlines and details the internal logic of the Generalized Information System, Version 2, for the benefit of programmers attempting to revise and/or maintain the system. The organization of the manual reflects the system's design structure of interfacing program units. As applicable, the manual includes diagnostic comments to assist in isolating faulty operation, and contains modification aids to assist in making minor changes to the system. changes to the system. Program Product Manual, 524 pages SLSS - ORDER NO. SUBSCRIPTION ONLY

GENERALIZED INFORMATION SYSTEM VERSION 2 (GIS/2) SYSTEM MANUAL VOLUME 3 - PROGRAM NUMBER 5734-XX1 FEATURE NUMBER MANUAL VOLUME 3 - PROGRAM NUMBER 5734-XXI FEATURE NUMBER 8117 This three-volume manual outlines and details the internal logic of the Generalized Information System, Version 2, for the benefit of programmers attempting to revise and/or maintain the system. The organization of the manual reflects the system's design structure of interfacing program units. As applicable, the manual includes diagnostic comments to assist in isolating faulty operation, and contains modification aids to assist in making minor changes to the system. Program Product Manual, 400 pages SLSS - ORDER NO. SUBSCRIPTION ONLY

LY20-0699

-0699 IBM GENERALIZED INFORMATION SYSTEM VERSION 2 (GIS/2) SYSTEM MANUAL SUPPLEMENT FOR THE ARITHMETIC STATEMENT FEATURE PROGRAM NUMBER 5734-XX1 FEATURE NUMBER 8125 This manual provides design and internal logic documentation for the above-named feature. These pages replace correspondingly numbered "reserve" pages in the System Manual provided with the Basic Retrieval System package. Program Product Manual, 24 pages SLSS - ORDER NO. SUBSCRIPTION ONLY

LY20-0700

269

IBM GENERALIZED INFORMATION SYSTEM VERSION 2(GIS/2) SYSTEM MANUAL SUPPLEMENT FOR THE TELEPROCESSING SUPPORT FEATURE PROGRAM NUMBER 5734-XX1 FEATURE NUMBER 8123 This manual provides design and internal logic documentation for the above-named feature. These pages replace

correspondingly numbered "reserve" pages in the System Manual provided with the Basic Retrieval System package. Program Product Manual, 12 pages SLSS - ORDER NO. SUBSCRIPTION ONLY

LY20-0701

0701 <u>IBM GENERALIZED INFORMATION SYSTEM VERSION 2 (GIS/2) SYSTEM</u> <u>MANUAL SUPPLEMENT FOR THE CONTROL STATEMENT FEATURE PROGRAM</u> <u>NUMBER 5734-XX1 FEATURE NUMBER 8124</u> This manual provides design and internal logic documentation for the above-named feature. These pages replace correspondingly numbered "reserve" pages in the System Manual provided with the Basic Retrieval System package. Program Product Manual, 48 pages SLSS - ORDER NO. SUBSCRIPTION ONLY

LY20-0702

-0702 IBM <u>GENERALIZED INFORMATION SYSTEM VERSION 2 (GIS/2) SYSTEM</u> <u>MANUAL SUPPLEMENT FOR THE PROCESSING STATEMENT FEATURE</u> <u>PROGRAM NUMBER 5734-XX1 FEATURE NUMBER 8126</u> This manual provides design and internal logic documentation for the above-named feature. These pages replace correspondingly numbered "reserve" pages in the System Manual provided with the Basic Retrieval System package. Program Product Manual, 68 pages SLSS - ORDER NO. SUBSCRIPTION ONLY

LY20-0703

-0703 IBM GENERALIZED INFORMATION SYSTEM VERSION 2 (GIS/2) SYSTEM MANUAL SUPPLEMENT FOR THE FORMAL REPORT FEATURE PROGRAM <u>NUMBER 5734-XX1 FEATURE NUMBER 8119</u> This manual provides design and internal logic documentation for the above-named feature. These pages replace correspondingly numbered "reserved" pages in the System Manual provided with the Basic Retrieval System package. Program Product Manual, 128 pages SLSS - ORDER NO. SUBSCRIPTION ONLY

LY20-0704

-0704 IEM GENERALIZED INFORMATION SYSTEM VERSION 2 (GIS/2) SYSTEM MANUAL SUPPLEMENT FOR THE HIERARCHIC FILE SUPPORT FEATURE FROGRAM NUMBER 5734-XX1 FEATURE NUMBER 8120 This manual provides design and internal logic documentation for the above-named feature. These pages replace correspondingly numbered "reserve" pages in the System Manual provided with the Basic Retrieval System package. Program Product Manual, 30 pages SLSS - ORDER NO. SUBSCRIPTION ONLY

LY20-0705

-0705 <u>IBM GENERALIZED INFORMATION SYSTEM VOLUME 2 (GIS/2) SYSTEM</u> <u>MANUAL SUPPLEMENT FOR THE FILE UPDATE AND CREATE FEATURE</u> <u>PROGRAM NUMBER 5734-XX1 FEATURE NUMBER 8118</u> This manual provides design and internal logic documentation for the above-named feature. These pages replace correspondingly numbered "reserve" pages in the System Manual provided with the Basic Retrieval System package. Program Product Manual, 130 pages SLSS - ORDER NO. SUBSCRIPTION ONLY

LY20-0706

-0706 IBM GENERALIZED INFORMATION SYSTEM VERSION 2 (GIS/2) SYSTEM MANUAL SUPPLEMENT FOR THE UTILITY FEATURE PROGRAM NUMBER 5734-XX1 FEATURE NUMBER 8121 This manual provides design and internal logic documentation for the above-named feature. These pages replace correspondingly numbered "reserve" pages in the System Manual provided with the Basic Retrieval System package. Program Product Manual, 30 pages SLSS - ORDER NO. SUBSCRIPTION ONLY

LY20-0707

-0707 IBM GENERALIZED INFORMATION SYSTEM VOLUME 2 (GIS/2) SYSTEM MANUAL SUPPLEMENT FOR THE EDIT AND ENCODE FEATURE PROGRAM NUMBER 5734-XX1 FEATURE NUMBER 8122 This manual provides design and internal logic documentation for the above-named feature. These pages replace correspondingly numbered "reserve" pages in the System Manual provided with the Basic Retrieval System package. Program Product Manual, 16 pages SLSS - ORDER NO. SUBSCRIPTION ONLY

LY20-0708

-0708 <u>IBM GENERALIZED INFORMATION SYSTEM VOLUME 2 (GIS/2) SYSTEM</u> <u>MANUAL SUPPLEMENT FOR THE FILE MODIFY FEATURE PROGRAM</u> <u>NUMBER 5734-XX1 FEATURE NUMBER 8127</u> This manual provides design and internal logic documentation for the above-named feature. These pages replace correspondingly numbered "reserve" pages in the System Manual provided with the Basic Retrieval System package. Program Product Manual, 24 pages SLSS - ORDER NO. SUBSCRIPTION ONLY

LY20-0712

CUSTOMER INFORMATION CONTROL SYSTEM FEATURE NUMBER 8030 (DOS-ENTRY) LOGIC MANUAL - PROGRAM NUMBER 5736-XX6 The IBM Customer Information Control System (CICS) is a

transaction-oriented, multiapplication data base/data communication interface between a System/360 or System/370 operating system and user-written application programs. Applicable to most online systems, CICS provides many of the facilities nessary for standard terminal applications: message switching, inquiry, data collection, order entry, and conversational data entry. CICS is available in three systems--two for DOS users and one for OS users. Because the two CICS/DOS systems are compatible with each other and with the CICS/OS system, it is possible to start with a small data base/data communication configuration and move up through DOS into OS. The information contained in this manual is of interest to persons maintaining and modifying the operation of the CICS/DOS-ENTRR system. Manual, 272 pages SLSS - ORDER NO. SUBSCRIPTION ONLY

LY20-0713 <u>CUSTOMER INFORMATION CONTROL SYSTEM (CICS) LOGIC MANUAL</u> <u>PROGRAM NUMBER 5736-XX7 (DOS-STANDARD) FEATURE NUMBER 8031</u> The IBM Customer Information Control System (CICS) is a transaction-oriented, multiapplication data base/data communication interface between a System/360 or System/370 operating system and user-written application programs. Applicable to most on-line systems, CICS provides many of the facilities necessary for standard terminal applications: message switching, inquiry, data collection, order entry, and conversational data entry. CICS is available in three systems--two for DOS users and one for OS users. Because the two CICS/DOS system, it is possible to start with a small data base/data communication configuration and move up through DOS into 03. The information contained in this manual is of interest to persons maintaining and modifying the operation of the CICS/DOS-STANDARD system. Manual, 292 pages TICE ODDED NO SUBSCRIPTION ONLY

Manual, 292 pages SLSS - ORDER NO. SUBSCRIPTION ONLY

LY20-0714

-0714 CUSTOMER INFORMATION CONTROL SYSTEM (CICS) OPERATING SYSTEM STANDARD VERSION 2 - FEATURE NUMBER 8142 - LOGIC MANUAL FROGRAM NUMBER 5734-XX7 The IBM Customer Information Control System (CICS) is a transaction-oriented, multiapplication data base/data communication interface between a System/360 or System/370 operating system and user-written application programs. Applicable to most online systems, CICS provides many of the facilities necessary for standard terminal applications: message switching, inquiry, data collection, order entry, and conversational data entry. CICS is available in three systems - two for DOS users and one for OS users. Because the two CICS/DOS systems, it is possible to start with a small data base/data communication configuration and move up through DOS into OS. The information contained in this manual is of interest to persons maintaining and modifying the operation of the CICS/OS-STANDARD V2 system. Program Product Logic Manual, 200 pages SLSS - ORDER NO. SUBSCRIPTION ONLY

LY20-0728 <u>STAT/BASIC FOR ITF AND VM/370 - CMS1 LOGIC MANUAL,</u> <u>FEATURE NUMBER 8100 - PROGRAM NUMBER 5734-XA3</u> STAT/BASIC is a comprehensive set of interactive statistical programs for ITF. It consists of 40 BASIC programs, providing the user with procedures for data generation, elementary statistics, regression and correlation analysis, multivariate analysis, analysis of variance, nonparametric statistics, time series analysis, and biostatistics. The interactive features include instructional messages, flexible control of calculations, extensive error checking, and data editing. This manual provides program flowcharts, flowchart narrative, and program listings. Program Product Manual, 208 pages SLSS - ORDER NO. SUBSCRIPTION ONLY

1420-0757

-0757 <u>S/370 MCGILL UNIVERSITY SYSTEM FOR INTERACTIVE COMPUTING</u> <u>MUSIC RELEASE II SYSTEM GUIDE - IUP NUMBER 5796-AAT</u> A new release of the MUSIC Timesharing System is now available. It contains system support for S/370 Models 125, 158, 165 and 168, including 3330/3333 Model 11, 3704/3705, enhancements to BASIC and APL workspace support. In addition, its interface to VM/370 has been improved to provide more efficient operation when running in a virtual machine under VM/370 control. Programming services have been extended until December 31, 1974. MUSIC offers a high performance and high function timesharing facility previously unavailable to the low entry System/370 user. Guide

Guide SLSS - ORDER NO. SUBSCRIPTION ONLY

LY20-0771

270

DATA BASE DESIGN EVALUATION (DBPROTOTYPE) PROGRAM SYSTEM $\frac{GUIDE - IUP NUMBER 5796-PEB$ This manual contains information about the internal logic and organization of the DBPROTOTYPE programs. It is

intended to help people involved in program maintenance and Alteration. Manual, 180 pages SLSS - ORDER NO. SUBSCRIPTION ONLY

LY20-0772

-0772 <u>PROGRAMMING LANGUAGE FOR IMS-PLIMS SYSTEM GUIDE - IUP</u> <u>NUMBER 5796-PBF</u> This document is intended as an aid to systems programmers in making modifications, diagnosing error situations, and performing maintenance work. It describes the components of PLIMS, and it discusses the PLIMS utility program. Manual, 44 pages SLSS - ORDER NO. SUBSCRIPTION ONLY

LY20-0773

-0773 <u>IMSMAP - DATA BASE MAPPING PROGRAMS SYSTEM GUIDE - IUP</u> <u>NUMBER 5796-PBC</u> The IMSMP - Data Base Mapping Programs, DBMAP and PSBMAP, build and print maps of IMS physical and logical data bases from information contained in the data base description (DBD) and program specification block (PSB), respectively. This manual describes the internal logic of the DBMAP and PSBMAP roorser This manual describes the include SEMAP programs. Guide, 16 pages SLSS - ORDER NO. SUBSCRIPTION ONLY

LY20-0774

BTS (BATCH TERMINAL SIMULATOR) SYSTEMS GUIDE - IUP NUMBER 5796-PBD This publication describes in detail the Batch Terminal

Simulator (BTS), its mode of execution and its component modules. The publication also includes a description of, for example: how to change BTS default values, how to add user-written edit modules, and BTS queues and tables. Manual, 122 pages SLSS - ORDER NO. SUBSCRIPTION ONLY

LY20-0775

-0775 <u>TEST IMS UTILITIES PROGRAM SYSTEMS GUIDE - IUP NUMBER</u> <u>5796-PBE</u> The test IMS utilities include programs to create a test data base, compare an old and a new version of the same data base, list and/or unload all or part of a data base, and format the fields in a data base segment for printing. This manual describes the internal logic of these programs as well as the program used to create and print the segment description module, which contains a physical description of every segment and field in a data base. Manual Manual

SLSS - ORDER NO. SUBSCRIPTION ONLY

LY20-0804

MATH/BASIC FOR SYSTEM/3 MODEL 6, ITF, AND VM/370-CMS: LOGIC MANUAL, FROG. NOS. 5703-XM2 (SYSTEM/3) AND 5734-XM8 (ITF AND VM/370-CMS); FEATURE NOS. 8017, 8153 This manual contains the source code listings and the description of the computational blocks which are the basis of the MATH/BASIC routines for System/3, Model 6 and System/360 or System/370. Manual, 268 pages SLSS - ORDER NO. SUBSCRIPTION ONLY

LY20-0809

-0809 <u>GENERALIZED INFORMATION SYSTEM VERSION 2 (GIS/2) SYSTEM</u> <u>MANUAL SUPPLEMENT FOR THE PL/I QUERY SUPPORT FEATURE</u> <u>PROSRAM NUMBER 5734-XX1</u> The following pages provide design and internal logic documentation for the above-named feature. These pages replace correspondingly numbered "reserved" pages in the System Manual provided with the Basic Retrieval System Dackage. System package. Manual, 34 pages SLSS - ORDER NO. SUBSCRIPTION ONLY

LY20-0829

-0829 <u>INTERACTIVE QUERY FACILITY (IQF) FOR INS/360 VERSION 2</u> <u>SYSTEM MANUAL VOLUME V, PROG. PROD. 5734-XX6</u> This manual includes a description of each module of the IQF/IMS program. It also contains information on macros used, interfaces and module sizes, error codes and handling, ABENDs and flowcharts. Volume I contains similar information on the IMS/360 program. Volume III contains listings of the data base (batch) portion of the IMS/360 program, furnished as microfiche. Volume IV contains listings of the data communications portion of the program, also furnished as microfiche. Manual, 494 pages SLSS - ORDER NO. SUBSCRIPTION ONLY

LY20-0840

-0840 BUSINESS ANALYSIS/BASIC LOGIC MANUAL, PROG. NOS. 5703-XM3 (SYSTEM/3 MODEL 6) AND 5734-XMB (ITF-OS/DOS/TSO, VM/370-CMS) Business Analysis/BASIC contains 30 routines which permit the user to interact with the computer. All routines are written in the BASIC language for implementation on the System/3 Model 6, ITF (OS, DOS, TSO), and VM/370-CMS. The routines are designed to ask the user to enter his problem parameters and data and to make decidiors at hew, points in parameters and data and to make decisions at key points in 271 the analysis. Options are provided for enhanced operating convenience and flexibility. This manual provides the logic description, functional flowchart, and program listings for each routine included in the package. Manual, 208 pages SLSS - ORDER NO. SUBSCRIPTION ONLY

-0842 <u>TELECOMMUNICATIONS CONTROL SYSTEM (TCS) LOGIC MANUAL FEATURE</u> <u>NUMBER 8112 - PROGRAM NUMBER 5734-F31</u> This manual describes the internal program logic and operation fo the Telecommunications Control System (TCS). The general description section contains the functional and logical concepts of TCS and places the program in perspective relative to the Operating System (OS) and the Telecommunications Access Method (TCAM). This section also defines the audience for which this manual was intended and the background knowledge required. Additional sections are included on method of operation, program organization, and the edit application program. The last section contains program flowcharts. Manual, 590 pages SLSS - ORDER NO. SUBSCRIPTION ONLY

LY20-0870

-0870 <u>DISPLAY MANAGEMENT SYSTEM II (DMS II) OS/VS LOGIC MANUAL</u> <u>PROGRAM NUMBER 5734-XC4</u> This manual contains the flowchart narrative and flowcharts for Display Management System II Programs. It is intended for system analysts and programmers charged with maintaining the system the system. Manual, 240 pages SLSS - ORDER NO. SUBSCRIPTION ONLY

SY20-0880 This publication describes the internal logic of the VM/370 This publication describes the internal logic of the VM/370 control program. Major sections discuss:
o The functions of the control program
o The control program's modules
o The control program's modules
o The control program's data areas
Diagnostic information is also included.
This publication is intended for IBM personnel responsible for program maintenance.
Prerequisites for a thorough understanding and for the effective use of this publication are:
IBM System/360 Principles of Operation, GA22-6821
IBM System/370 Principles of Operation, GA22-7000
OS Assembler Language, GC28-6514
For titles and abstracts of other associated publications, see the IBM System/360 and System/370 Bibliography, GA22-6822. GA22-6822. Manual, 845 pages SLSS - ORDER NO. SUBSCRIPTION ONLY SY20-0881 <u>IBM VIRTUAL MACHINE FACILITY/370</u> <u>CONVERSATIONAL MONITOR</u> <u>SYSTEM(CMS)FROGRAM LOGIC</u> This publication describes the internal logic of the Conversational Monitor System (CMS). Major sections discussed: GA22-6822. Manual, 865 pages SLSS - ORDER NO. SUBSCRIPTION ONLY -0882 <u>IBM VIRTUAL MACHINE FACILITY/370 SERVICE ROUTINES</u> <u>FROGRAM LOGIC</u> This publication describes the program logic for the nine WM/370 service routines. Each service routine is described in its own chapter and each chapter contains an introduction, a method of operation section, a program organization section, a directory, a data areas section, and a diagnostic aids section. The nine service aids that are described in this publication are: EREP (the ENVIRONMENTAL Recording, Editing and Printing Program), the 2780 Spool Remote Program, the Minidisk Initialization Program, the VDUMP (Virtual Dump) program, the Directory Program, the Format Program, the DASD DUMP Restore Program, the IVP (Installation Verification Procedure) and the maintenance procedures. In this publication, the term "330 series" is used in reference to both the IEM 3330-1 Disk Storage Facility and the IBM 333-1 Disk Storage Facility. Refer to the following publications for related SY20-0882

- Refer to the following publications for related material: O IBM Virtual Machine Facility/370, Command Language User's Guide, GC20-1804 O IBM Virtual Machine Facility/370, OTSEP and Error Recording Guide, GC20-1809

LY20-0842

- IBM Virtual Machine Facility/370, Operator's ο
- Guide, GC20-1806 IBM Virtual Machine Facility/370, Planning and ο
- System Generation Guide, GC20-1801 IBM Virtual Machine Facility/370, System Messages, GC20-1808

Manual, 347 pages SLSS - ORDER NO. SUBSCRIPTION ONLY

LY20-0931

-0931 <u>3270 FORMATTING FEATURE FOR BTS, IUP 5796-PBD, SYSTEM</u> <u>3UIDE (FEATURE 8073)</u> This publication describes in detail the BTS 3270 formatting feature. Its mode of operation and its modular interfaces are described, as well as the queues, tables, directories, and control blocks used specifically by the 3270 formatter. It is assumed that the reader of this publication is familiar with the functions and names of BTS modules, IMS/360 application program calls, and the IMS/360 Message Formatting Service. The reader should also be familiar with the publication BTS Batch Terminal Simulator Systems Guide, Order No. LV20-0774. The 3270 Formatting Feature is an expansion of the Batch Terminal Simulator IUP (5796-FBD), which is described in Availability Notice G320-1523. BTS allows IMS batch, batch message and message processing programs to be tested without having teleprocessing hardware installed. The addition of the 3270 Formatting Feature provides the ability to test applications using the IMS Message Formatting Service (MFS) without the use of 3270 hardware. This means that development of new online applications, or conversion of batch programs for online use, can proceed while still in the batch only test/development mode. Manual, 89 pages SLSS - ORDER NO. SUBSCRIPTION ONLY Manual, 89 pages SLSS - ORDER NO. SUBSCRIPTION ONLY

LY20-0932

TEST DATA GENERATOR SYSTEMS GUIDE PROGRAM No. 5796-PBP FEATURE NUMBER 8064 This manual contains information about the internal logic and organization of the Test Data Generator. It is intended to assist in the maintenance and alteration of the program. Manual, 220 pages SLSS - ORDER NO. SUBSCRIPTION ONLY

LY20-0937

-0937 <u>DATA COMMUNICATIONS ANALYZER (DCANALYZER)</u> <u>PROGRAM NUMBER 5796-PCA</u> The Data Communication Analyzer (DCANALYZER) program is designed to assist the user in evaluating design alternatives for IMS data base/data communication systems. It produces relative data on service times and throughput of transactions processed on iterative runs of DCANALYZER under varying design combinations. The user can analyze and compare this data to select the design best suited to his needs. needs.

This manual contains information about the internal logic and organization of the DCANALYZER program. It is intended to assist in program maintenance and alteration. Manual, 56 pages SLSS - ORDER NO. SUBSCRIPTION ONLY

LY20-0946

-0946 <u>3270 SCREEN IMAGE PROCESSOR FOR IMS AND IMS/VS - IUP</u> <u>5796-AFC, SYSTEM GUIDE</u> The Screen Image Preprocessor is a productivity aid which simplifies the design and implementation of IMS/3270 applications. Each 3270 screen format added to an IMS system necessitates the preparation of many detailed control statements as input to the Message Format Language Utility. Using a single control statement and only one card image for each line to be represented on the screen, the Preprocessor generates the required IMS input statements. Each line of the screen image is coded exactly as it is to appear on the 3270 screen. Field control information (attribute bytes), which do not appear on the actual screen but occupy one screen character position at the beginning of each field, must also be coded to specify the desired field types. The Preprocessor output includes a printed representation of the screen layout in addition to generated control statements which may be printed or passed to the Utility. Manual SUSS - OPER NO. SUBSCREEDING ON V Manual SLSS - ORDER NO. SUBSCRIPTION ONLY

LY20-0947

-0947 <u>DB PROTOTYPE/VS - IUP 5796-PCX, SYSTEM GUIDE</u> DBPROTOTYPE/VS is a design evaluation tool which enables the IMS/VS user to create model data bases and skeletal application programs to run against these data bases. By analyzing the performance data obtained from successive runs utilizing different design parameters, the user can select the system design best suited to his needs. The value of this prototype approach to design is that it enables the user to study the effects of various design alternatives prior to expending resources in implementation. Programming for new or changing applications and data bases can follow with a higher level of confidence for success without costly rework caused by poor design. DBPROTOTYPE/VS operates with IMS/VS. It extends the capabilities of DBPROTOTYPE (IUP 5796-PBB) to support IMS/VS features and incorporates improvements in the existing

272

functions of DBPROTOTYPE. DBPROTOTYPE is a prerequisite for DBPROTOTYPE/VS. Manual

SLSS - ORDER NO. SUBSCRIPTION ONLY

LY20-2043

-2043 <u>DISPLAY MANAGEMENT SYSTEM II -- DOS/VS (DMS II) LOGIC</u> <u>MANUAL, PROG. PROD. 5736-XC4</u> DMS II is a set of programs to simplify the implementation of online operations using the 3270 Information Display System. Application specification is simplified by means of DMS II forms. Preprogrammed facilities are provided to perform paging and panel selection, file operations, and data routing. This manual is intended primarily for those responsible for maintaining the programs product. It is designed to be used in conjunction with program listings and flowcharts to understand program logic. Manual, 230 pages SLSS - ORDER NO. SUBSCRIPTION ONLY

LY20-2045

-2045 <u>FASTER LANGUAGE FACILITY FOR THE CUSTOMER INFORMATION</u> <u>CONTROL SYSTEM (CICS/VS), LOGIC PROG. NOS. 5746-XX3</u> (<u>CICS/DOS/VS), 5740-XX1 (CICS/OS/VS):</u> <u>FEATURES 6019, 6020,6021,6022,6023,6024</u> The FASTER Language Facility (F.L.F.) feature of CICS/DOS/VS and CICS/OS/VS makes it possible to run most FASTER Transaction Processing Descriptions (TPDs) under CICS/VS. The F.L.F. consists of a set of language macros and processing routines designed as a conversion aid for users of the five FASTER systems. All language macros present in the FASTER programs are also present in the language facility and are designed in the Program Reference Manual. The logic manual primarily describes the functions and the interworking of F.L.F. processing routines. A knowledge of those internal details is not ordinarily needed for day-to-day use of the language facility. Manual, 70 pages SLSS - ORDER NO. SUBSCRIPTION ONLY

LY20-2050

-2050 IMSMAP/VS - IUP 5796-PCY, SYSTEM GUIDE The Installed User Program IMSMAP/VS is a documentation aid which produces pictorial representations of data base structures. These maps, which are produced on a line printer, graphically represent the many characteristics of an IMS/VS data base. In addition to producing maps, IMSMAP/VS can print a detailed report describing the characteristics of each data base description (DBD). IMSMAP/VS is an extension of the currently available IUP, IMSMAP/VS. IMSMAP/VS provides both support for IMS/VS data bases and additional features not available in the original IMSMAP IUP. IMSMAP IUP. Manual

SLSS - ORDER NO. SUBSCRIPTION ONLY

-2051 <u>BTS/VS</u> <u>- IUP 5796-PCZ, SYSTEM GUIDE</u> BTS/VS is a terminal simulator which allows IMS/VS applica-tion programs to be tested without the use of teleprocessing hardware or the IMS DC feature. Extensive de-bugging facilities enable the BTS/VS user to test batch applications, as well as those intended to run in a teleprocessing environment. BTS/VS provides information about each transaction and message as it progresses through the IMS/VS system. The BTS IUP (5796-PBD) is a prerequisite for the use of BTS/VS. The 3270 Formatting Feature, offered as a feature of BTS, extends 3270 simulation capability to both BTS and to BTS/VS. LY20-2051 Manual SLSS - ORDER NO. SUBSCRIPTION ONLY

LY20-2052 TEST IMS/VS UTILITIES PROGRAM DESCRIPTION/OPERATIONS MANUAL <u>PROG. NO. 5796-PDA</u> This publication describes the IMS/VS support product for the Test IMS Utilities. The prerequisite for the use of this product is the Test IMS Utilities (Program Number 5796-PBE) and the associated Systems Guide (LY20-0775). The Test IMS utilities include programs to create a test data base, compare an old and a new version of the same data base, list and/or unload all or part of a data base, restructure a data base segment for printing. This publication describes the internal logic of these programs as well as the program used to create and print the segment description module, which contains a physical description of every segment and field in a data base. Manual, 28 pages SLSS - ORDER NO. SUBSCRIPTION ONLY

LY20-2053

2053 <u>DOSMAP - DL/I DATA BASE MAPPING PROGRAMS SYSTEMS GUIDE</u> <u>PROG. NO. 5796-FCW</u> The DL/I data base mapping programs, DBDMAP and PSBMAP, build and print maps of DL/I data bases from information contained in the data base descriptions (DBDs) and program specification blocks (PSBs). This manual describes the internal logic of the DBDMAP and PSBMAP programs. Manual, 16 pages

LY20-2064

<u>JOB CONTROL LANGUAGE EDITOR, IUP 5796-PDC SYSTEMS GUIDE</u> This manual contains information on the design and coding of the Job Control Language Editor. It contains information about the program logic and techniques used. Manual, 14 pages SLSS - ORDER NO. SUBSCRIPTION ONLY

LY20-2080

-2080 <u>TELECOMMUNICATIONS CONTROL SYSTEM (TCS) PROGRAMMING</u> <u>RPQEF0378, - PROG. NO. 5799-AKL, LOGIC</u> This manual describes the internal program logic and opera-tion of the Telecommunications Control System (TCS), whether or not the TCS programming RPQ (PRPQ) EF0378 is used. This programming RPQ is available on special quotation only (see inside front cover).

programming KPU is available on special quotation only (see inside front cover). The basic TCS concepts section contains the functional and logical concepts of TCS and places the program in per-spective relative to the Operating System (OS/VS) and the Telecommunications Access Method (TCAM). The method of operating section describes functional flows of programs in the TCS environment and also points out those features that are major additions to the TCAM facil-ities or are deviations from it. The program organization section describes the TCS mod-ules in the form of a table with the information necessary for an understanding of the function of each module and its place relative to other related modules. This section also discusses each TCS macro in great detail, with a figure of any created parameter list. Manual, 154 pages SLSS - ORDER NO. SUBSCRIPTION ONLY

LY20-2094

-2094 <u>VM/370</u> <u>SYSTEM FOR ONLINE TAPE AND DISK LIBRARIES - IUP</u> <u>5796-AGN, SYSTEM CUIDE</u> The <u>VM/370</u> System for Tape and Disk Libraries is an IUP for the control of user tape and disk libraries. It works online under CMS with commands to control the assignment and accounting for user volumes. The system operator can add, delete, and modify a record associated with a particular mountable volume. It can make a large pool of tapes and disks accessible to a large number of time sharing users by providing the storage location and accounting information available online. The benefits are improved data security, quicker location of volumes, quicker response to mount commands, automatic bookkeeping and improved system control. This systems guide provides the Systems Analyst with the necessary information on the design, logic and coding of the system to enable him to make modifications, diagnose program errors and perform program maintenance. Manual

Manual SLSS - ORDER NO. SUBSCRIPTION ONLY

LY20-8004

-8004 <u>INFORMATION MANAGEMENT SYSTEM/VIRTUAL STORAGE (IMS/VS)</u> <u>SYSTEM MANUAL - VOLUME I - NARRATIVE - PROG. No. 5740-xx2</u> This publication is intended for programming support representatives and system programmers who maintain the IBM Information Management System/Virtual Storage (IMS/VS). It describes each module of the IMS/VS program. It also describes macros used and control blocks. This information is to assist persons who wish to alter the design of these modules. Before reading this manual, you should be familiar with OS/VS and its system generation, telecommunications, and the access mthods used by IMS/VS. Manual SLSS - ORDER NO. SUBSCRIPTION ONLY

LY20-8005

-8005 INFORMATION MANAGEMENT SYSTEM/VIRTUAL STORAGE (IMS/VS) SYSTEM MANUAL VOLUME II - FLOWCHARTS PROG. NO. 5740-XX2 This manual contains flowcharts for all modules of the IMS/VS control program. The flowcharts were coded using the IBM program OSFLOW. The only symbol on these flowcharts which requires explanation is the # (pound sign). This symbol signifies, "See note at bottom of flowchart page." Other abbreviations and symbols (for example, GU, meaning Get Unique) are conventional with IMS/VS. This manual follows the outline of Volume I. Manual, 594 pages SLSS - ORDER NO. SUBSCRIPTION ONLY

LY20-8006

-8006 <u>CICS/OS/VS PROGRAM LOGIC MANUAL, PROG. PROD. 5740-XX1</u> The IBM Customer Information Conkrol System/Virtual Storage, (CICS/VS) is a transaction-oriented, multiapplication data base/data communication interface between a System/370 operating system and user-written application programs. It is available as two program products: CICS/OS/VS, which runs in an OS/VS1 or OS/VS2 environment; and CICS/DOS/VS, which runs under DOS/VS. Applicable to most online systems, CICS/VS provides many of the facilities necessary for standard terminal application: message switching, inquiry, data collection, order entry, and conversational and batch date metry. data entry.

The information contained in this manual is of interest to persons maintaining and modifying the operation of CICS/OS/VS.

LY20

Manual, 758 pages SLSS - ORDER NO. SUBSCRIPTION ONLY

LY20-8007

-8007 <u>CUSTOMER INFORMATION CONTROL SYSTEM/VIRTUAL STORAGE</u> (<u>CICS DOS/VS) PROGRAM LOGIC MANUAL - PROG. NO. 5746-XX3</u> The IBM Customer Information Control System/Virtual Storage (CICS/VS) is a transaction oriented, multiapplication data base/data communication interface between a System/370 operating system and user-written application programs. Applicable to most online systems, CICS/VS provides many of the facilities necessary for standard terminal applications: message switching, inquiry, data collection, order entry, and conversational and batched data entry. CICS/VS; is available as two program products: CICS/DS/VS, which runs under DOS/VS. Because the CICS/DOS/VS system is compatible with the CICS/OS/VS system, it is possible to start with a small DOS/VS into OS/VS. The information contained in this manual is of interest

The information contained in this manual is of interest to persons maintaining and modifying the operation of CICS/DOS/VS.

Manual, 670 pages SLSS - ORDER NO. SUBSCRIPTION ONLY

LY20-8010

-8010 <u>GENERALIZED INFORMATION SYSTEM/VIRTUAL STORAGE (GIS/VS)</u> <u>PROGRAM LOGIC MANUAL VOLUME 1 - PROG. PROD. 5740-XX7</u> This publication is Volume 1 of a three-volume manual. Volume 2 is LY20-8011; Volume 3 is LY20-8012. This manual outlines and details the internal logic of GIS/VS. The organization of the manual reflects the design structure of interfacing program units of the system. When applicable, the manual includes diagnostic comments to assist in isolating faulty operation and also contains modification aids to assist the user in making minor changes to the system. Manual, 494 pages SLSS - ORDER NO. SUBSCRIPTION ONLY

LY20-8011

-8011 <u>GENERALIZED INFORMATION SYSTEM/VIRTUAL STORAGE (GIS/VS)</u> <u>PROGRAM LOGIC MANUAL VOLUME 2 - PROG. NO. 5740-XX7</u> This publication is Volume 2 of a three-volume manual. Volume 1 is LY20-8010; Volume 3 is LY20-8012. This manual outlines and details the internal logic of GIS/VS. The organization of the manual reflects the design structure of interfacing program units of the system. When applicable, the manual includes diagnostic comments to assit in isolating faulty operation and also contains modification aids to assist the user in making minor changes to the system. Manual, 436 pages SLSS - ORDER NO. SUBSCRIPTION ONLY

LY20-8012

-8012 <u>GENERALIZED INFORMATION SYSTEM/VIRTUAL STORAGE (GIS/VS)</u> <u>PROGRAM LOGIC MANUAL VOLUME 3 - PROG. NO. 5740-XX7</u> This publication is volume 3 of a Three-Volume Manual. Volume 1 is LY20-8010; Volume 2 is LY20-8011. This manual outlines and details the internal logic of GIS/VS. The organization of the manual reflects the design structure of interfacing program units of the system. When applicable, the manual includes diagnostic comments to assist in isolating faulty operation and also contains modification aids to assist the user in making minor changes to the system. Manual, 410 pages SLSS - ORDER NO. SUBSCRIPTION ONLY

LY20-8013

-8013 <u>GENERALIZED INFORMATION SYSTEM/VIRTUAL STORAGE (GIS/VS)</u> <u>PROGRAM LOGIC MANUAL SUPPLEMENT FOR THE ADVANCED QUERY</u> <u>FEATURE PROG. NO. 5740-XX7</u> This manual supplements the three volume Program Logic Manual (LY20-8010, LY20-8011, LY20-8012). It is intended for users of the Advanced Query Feature. Manual, 80 pages SLSS - ORDER NO. SUBSCRIPTION ONLY

LY20-8014

-8014 <u>GENERALIZED INFORMATION SYSTEM/VIRTUAL STORAGE</u> (GIS/VS) <u>PROGRAM LOGIC MANUAL SUPPLEMENT FOR THE MODIFY FEATURE</u> <u>PROG. NO. 5740-XX7</u> This manual supplements the three volume Program Logic Manual (LY20-8010, LY20-8011, LY20-8012). It is intended for users of the Modify Feature. Manual, 27 pages SLSS - ORDER NO. SUBSCRIPTION ONLY

LY20-8015

-8015 <u>GENERALIZED INFORMATION SYSTEM/VIRTUAL STORAGE (GIS/VS)</u> <u>PROGRAM LOGIC MANUAL SUPPLEMENT FOR THE UPDATE/CREATE</u> <u>FEATURE</u> - <u>PROG. NO. 5740-XX7</u> This manual supplements the three volume Program Logic Manual (LY20-8010, LY20-8011, LY20-8012). It is intended for users of the Update/Create Feature. Manual, 110 pages

SLSS - ORDER NO. SUBSCRIPTION ONLY

GY20-8500

-8500 IBM SYSTEM/370 DISTRIBUTED SYSTEM PROGRAM - PROGRAM LOGIC MANUAL - PROGRAM NUMBER 360A-TX-032 This publication is intended for system programmers and people who want to understand System/370 DSP internal operations. It describes the units of processing (functions) and units of code (modules) of System/370 DSP. System/370 DSP, enables a System/370 or System/360 and multiple System/78, interconnected via a start-stop TP link, to function as an integrated system with distributed facilities. System/70 DSP provides System/370 or System/360 users of OS MFT or MVT systems with twenty external functions. The functions are invoked by subrouting calls which can be made from any region or partition by programs written with OS Assembler, FORTRAN, or PL/1 languages. System/30 DSP provides System/7 users with nine

programs written with OS Assembler, FORTRAN, or PL/1 languages. System/370 DSP provides System/7 users with nine external functions. They are invoked by executing macro statements as supported by the System/7 Host Preparation Facility II (HPPFII). This publication is divided into the following sections: Introduction, Method of Operation, Program Organization, Directory, Data Areas, and Diagnostic Aids. The last section dicusses how to find the causes of errors that are detected during System/370 DSP processing. The System/370 or System/360 reader is expected to be familiar with OS MVT or MFT processing with multiple subtasking capabilities using the BTAM, BDAM, and BSAM access methods. The System/7 processing, using the \$COMM and #COMM MSP/7 support of the Asynchronous Communication Control Adapter (ACCA) feature. Manual, 465 pages SLSS - ORDER NO. SUBSCRIPTION ONLY

GY21-0012

-0012 <u>OS BSAM LOGIC FOR IBM 1419/1275</u> This publication describes the logic of the basic sequential access method (BSAM) routines required to use the IBM 1419 Magnetic Char. Reader and the IBM 1275 Optical Char. Reader with the MFT, MVT, and VS options of the operating system (OS). It is intended for IBM customer engineers and for programmers who must understand or modify 1419/1275 BSAM routines.

routines. A general understanding of OS and data management and an understanding of how to write 1419/1275 programs is required to use this publication. See OS Data Management Services & Macro Instructions for IBM 1419/1275, GC21-5006 for infor-mation on how to write programs for the 1419 and 1275. Manual, 74 pages SLSS - ORDER NO. SUBSCRIPTION ONLY

GY21-0013

-0013 OS DATA MANAGEMENT MACRO LOGIC FOR IBM 1285/1287/1288 This publication describes the internal program logic for the MFT, MVT, VS1 and VS2 support of the IBM 1285, the IBM 1287, and the IBM 1286. The support includes modules to read documents with BSAM and journal tapes with QSAM. This publication is intended for use by IBM programming systems representatives involved in program maintenance and by programmers needing information on the logic of the 1285/1287/1288 data management routines. Manual, 91 pages Manual, 91 pages SLSS - ORDER NO. SUBSCRIPTION ONLY

LY21-0014

-0014 IBM DOS RPG II LANGUAGE PROGRAM LOGIC MANUAL <u>PROGRAM NUMMER 5736-RG1</u> This publication describes the internal logic of the RPG II compiler, object program, and formatted dump program. It is intended as a recall mechanism and a debugging aid. As a debugging aid, this manual serves best as a guide to sequences of instructions found in the coding of the program. program.

program. This manual is divided into three parts describing the internal logic of the RPG II program. The first part describes the RPG II compiler, the second part describes the object program, and the third part the RPG II formatted dump program. Each part includes the following areas: o Introduction. o Method of Operation. o Program Organization. o Directory.

o Directory.
 o Data Areas.
 The information necessary to implement the program is not included in this publication.
 Manual, 240 pages
 SLSS - ORDER NO. SUBSCRIPTION ONLY

LY21-0021 IBM SYSTEM/360 IBM 1288 BASIC UNFORMATTED READ SYSTEM PROGRAM LOGIC MANUAL PROGRAM NUMBER 5736-UT1 This publication describes the internal logic of the data capture program. This includes the following areas: Method of operation Program organization Data area formats This manual is intended as a recall mechanism and a debugging aid. It does not include information necessary to implement the program.

Program Logic Manual, 88 pages SLSS - ORDER NO. SUBSCRIPTION ONLY

T.Y21-0022

-0022 IBM 1288 BASIC UNFORMATTED READ SYSTEM (MFT/MVT/VS1/VS2): IGGIC MANUAL, PROG. NO. 5734-UT3 This PIM is written primarily for persons responsible for the maintenance of the program. It is intended as a recall mechanism and a debugging aid. As a debugging aid, this manual serves best as a guide to sequences of instructions found in the coding of the program. This publication describes the internal logic of the IBM 1288 Basic Unformatted Read System and includes the following items:

following items: -Method of Operation

-Program Organization -Data Area Formats The information necessary to implement the program is not included in this publication. Program Logic Manual, 88 pages SLSS - ORDER NO. SUBSCRIPTION ONLY

-9203 <u>APPLICATION CONTROL LANGUAGE SUPPORT LOGIC MANUAL</u> (FOR IBM 3741 MODELS 3 4 4 PROGRAMMING WORK STATION) This publication is intended for IBM programming support representives when servicing an IBM 3741 MODEL 3 or 4 Pro-grammable Work Station for microcode defects. This publication discusses the application control language (ACL) used on the work station and contains theory on how the work station's microcode works, source to object code conversion, information on the operation of each ACL instruction, a storage map and description of the system controlled storage, information for using the diagnostic aids, and in-formation on some debugging aids that were not in the cus-tomer publications. The reader should be familiar with the contents of the IBM 3741 Models 3 and 4 Programmable Work Station Program-ming Reference Manual, GA21-9194. Manual, 240 pages SLSS - ORDER NO. SUBSCRIPTION ONLY SY21-9203

LY24-3606

-3606 <u>IBM EMULATOR FOR HONEYWELL SERIES 200 ON SYSTEM/370 USING</u> <u>DOS 6 DOS/VS: LOGIC, PROG. NO. 5799-ADT</u> This publication describes the internal logic of the Honeywell Series 200 Emulator Program, an integrated emulator program, for the IBM System/370 Models 135 and 145. The emulator is a problem program that is executed under control of the IBM Disk Operating System (DOS). The emulator program, together with the appropriate compatibility feature (RPQ S00120 for the Model 135, RPQ S00121 for RPQ S00122 for the Model 145), executes most Honeywell Series 200 object programs without modification on a System/370. For additional information, refer to IBM Emulator for Honeywell Series 200 on System/370 Using DOS, GA24-3604. Manual, 375 pages SLSS - ORDER NO. SUBSCRIPTION ONLY

LY24-3607 -3607 <u>EMULATOR FOR RCA 301 ON SYSTEM/370 USING DOS & DOS/VS:</u> <u>LOGIC, PROG. NO. 5799-ADR</u> This Logic Manual describes the internal logic of the RCA 301 Emulator Program, an integrated emulator program, for the IBM System/370 Model 135 or 145. The emulator program is a problem program that is executed under control of the System/360 Disk Operating System. The emulator program, together with the appropriate compatibility feature (RPQ S00118 for the Model 135, RPQ S00119 for the Model 145), executes most RCA 201 object programs without modification on a System/370. executes most RCA 201 object programs without modification on a System/370. For additional information, refer to IBM Emulator for RCA 301 on System/370 Using DOS, GA24-3605. Manual, 375 pages SLSS - ORDER NO. SUBSCRIPTION ONLY

GY24-5154 -5154 <u>DOS OLTEP LOGIC</u> This reference publication describes the internal logic of the IBM System/360 Disk Operating 2system On-Line Test Executive Program (OLTEP). It is for persons involved in program maintenance and programmers who are altering the program design. For titles and abstracts of associated publications, see the IBM SYSTEM/360 AND SYSTEM/370 BIELIOGRAPHY (G222-6822) (GA22-6822).

Manual, 172 pages SLSS - ORDER NO. SUBSCRIPTION ONLY

SY24-5155

-5155 <u>OS/VS1</u> <u>SUPERVISOR LOGIC</u> This manual describes the purpose and function of the VS1 supervisor and its relationship to the control program. The major areas of the supervisor are identified as interrupt management, task management, contents management, virtual storage management, page management, timer management, and overlay management. Each of the routines related to these functions, the data areas used by the supervisor, and the diagnostic aids for maintaining the system are described in detail. Two appendixes provide information on Program The

SY24

Fetch, time slicing, shared DASD, extended precision floating point decimal simulator, generalized trace facility, and system management facility. This manual does not discuss I/O supervision, checkpoint/restart, or recovery management services. Persons interested in determining sources of errors

Persons interested in determining sources of errors within or making changes to the internal logic of the VS1 supervisor should read this manual. This manual is also written as a reference tool for educational purposes. Readers must be familiar with programming techniques and the operating principles of VS1. Prerequisite reading: IBM System/370 System Summary. Manual, 384 pages SLSS - ORDER NO. SUBSCRIPTION ONLY

SY24-5156

SIGO OS/VSI I/O SUPERVISOR LOGIC MANUAL This manual describes the internal logic or the OS/VS I/O supervisor. It is intended to be used by program support customer engineers and system programmers who alter program design.

The I/O supervisor starts, monitors, and, when necessary, restarts I/O operations. This manual is comprised of 7 sections:

1. Introduction: Informs you of the I/O supervisor's

- 2.
- 3.
- 4. 5.
- 6.
- Introduction: Informs you of the I/O supervisor's services and overall operation. Method of Operation: Provides high level HIPO (Hierarchy plus Input-Process-Output) diagrams that describe the operation of the I/O supervisor and guide you into the program listing. Program Organization: Contains functional organization charts of the I/O supervisor, and flowcharts of new or particularly complex routines. Directories: Provides cross-reference lists. Data Areas: Contains descriptions of the data areas that are used primarily by the I/O supervisor. Diagnostic Aids: Contains information to help you interpret the program listing. Appendixes: Supplements both this manual and the program listing. Included are descriptions of SVC routines and optional features, error recording information, error recovery routines, list of abbreviations, and a glossary. 184 pages 7.

Manual, 184 pages SLSS - ORDER NO. SUBSCRIPTION ONLY

SY24-5159

-5159 <u>OS/V51 CHECKPOINT/RESTART LOGIC</u> Provides a reference to the checkpoint and restart routines For persons involved in program maintenance, and for system programmers who are altering the program design. Sections included give a brief intronduction, major functions, control flow, pointers to the listings, data areas used, and messages issued by the checkpoint and restart routines. Prercondisite Dublications: restart routines. Prerequisite Publications: o OS/VS Checkpoint/Restart, GC26-3784 o OS/VS1 JCL Services, GC24-5100

Manual, 44 pages SLSS - ORDER NO. SUBSCRIPTION ONLY

SY24-5160

-5160 <u>OS/VS1 IPL AND NIP LOGIC - COMPONENT NOS. 5741-SCI-C1, -C8</u> Describes the internal logic of the OS/VS1 Initial Program Loader (IPL) and Nucleus Initialization Program (NIP) for persons involved in program maintenance, and for system programmers who are altering the program design. Sections included in this reference manual provide the reader with introductory information about IPL and NIP, their functions, their routiles, cross-references to the listings, data areas used, messages issued, and possible wait state codes. Prerequisite Publications: o IBM System/370 System Summary, GA22-7001. o OS/VSI Planning and Use Guide, GC24-5090. Program Logic Manual, 152 pages SLSS - ORDER NO. SUBSCRIPTION ONLY

SY24-5161

ο

OS/VS1 JOB MANAGEMENT LOGIC V3 This publication supplements the program listings and makes the information in the listings easier to access. It is for persons involved in program maintenance, providing them with:

- hierachal overview of the job management
- functional system flow to illustrate the functions performed by the various job management 0

runctions performed by the various job management modules. The user of this publication should be familiar with OS/VS1 concepts and terminology, which can be found in the prerequisite publications listed here. An appendix, Dictionary of Abbreviations, is also included.

included. This publication assumes a knowledge of the OS/VS1 job management functions. The section Method of Operation presents a hierarchical view of the job management functions and serves as a directory to the more detailed figures in the section Program Organization. The Program Organization section can be used alone or with the figures in the section Method of Operation to follow the functions performed by the modules. ຫດຕ້າງໄຂຂ.

Knowledge of the information in the following publication is required for an understanding of this publication:

08/W31 Planning and Use Guide, GC24-5090 08/W31 JCL Services, GC24-5100 08/W31 JCL Reference, GC24-5099 08/W31 Supervisor Services and Macro Instructions, GC24-5103

Manual, 800 pages SLSS - ORDER NO. SUBSCRIPTION ONLY

SY24-5162

-5162 05/VS IBM 3886 OPTICAL CHARACTER READER MODEL 1 LOGIC COMPONENT NOS. 5741-SC1-, 5742-SC1-, 5752-SC1- DL This publication, when used with program listings, meets the documentation requirements of support personnel who maintain the Operating System/Virtual Storage (OS/VS) support for the IBM 3886 Model 1 under the Basic Sequential Access Method (BSAM). The publication describes the modules that form the IBM System/370 OS/VS support for the IBM 3886. Manual, 56 pages SLSS - ORDER NO. SUBSCRIPTION ONLY

SY24-5163

-5163 <u>OS/VS IBM 3890 DOCUMENT PROCESSOR LOGIC</u> This publication when used with the program listings, provides the documentation requirements of support personnel who service the Operating System/Virtual Storage (OS/VS) support for the IBM 3890 Document Processor under the Queued Sequential Access Method (QSAM). This publication describes the following modules that form the IBM System/370 OS/VS support for the IBM 3890: o OPEN Executor for the IBM 3890 o SETDEV module o GET Module SYNCH Module CNTRL Module o o ERP (error recovery procedure) module Manual, 40 pages SLSS - ORDER NO. SUBSCRIPTION ONLY GY24-5164 -5164 <u>OS/VSI MASTER INDEX OF LOGIC</u> The Master Index of Logic is a consolidation of the indexes of the system logic publications of OS/VSI. Items are listed alphabetically and refer to the manual that contains the original index entry. By going to the referenced manual's index the page number of the item can be found.

Index, 400 pages SLSS - ORDER NO. SUBSCRIPTION ONLY

SY24-5165

-5165 <u>OS/VS DISKETTE COPY PROGRAMMING SUPPORT PROGRAM LOGIC</u> <u>MANUAL, PROG NOS. 5744-BJ1,BL1</u> A program logic Manual describes the internal design or logic of the subject program. These manuals are intended for persons involved in program maintenance and system programmers who are altering the program design. Program logic information is not necessary for the operation of the program; therefore, distribution of these publications should be limited to persons with maintenance and alteration requirements. Manual

SLSS - ORDER NO. SUBSCRIPTION ONLY

SY24-5166

-5166 <u>OS/VSI LOGIC FOR IBM 3540 DISKETTE INPUT/OUTPUT UNIT</u> This publication documents the internal operation of the programs that support operation of the IBM 3540 Diskette In-put/Output Unit under OS/VSI. It helps the programmer follow the internal operation of the programs to determine the location of a program malfunction. Manual, 100 pages SLSS - ORDER NO. SUBSCRIPTION ONLY

SY24-5167

OS/VS2 LOGIC FOR IBM 3540 DISKETTE INPUT/OUTPUT UNIT This publication documents the internal operation of the programs that support operation of the IBM 3540 Diskette In-put/Output Unit under OS/VS2. It helps the programmer follow the internal operation of the programs to determine the location of a program malfunction. Manual, 150 naces Manual, 150 pages SLSS - ORDER NO. SUBSCRIPTION ONLY

LY26-3737

-3737 IBM SYSTEM/360 OPERATING SYSTEM TIME SHARING OPTION ASSEMBLER PROMPTER PROGRAM LOGIC MANUAL PROGRAM NUMBER 5734-CP2 This manual describes the assembler prompter, a program product that operates only under the Time Sharing Option (TSO) of the IBM System/360 Operating System. The assembler prompter consists of two modules that interact with the TSO terminal monitor program (TMP), the parse service routine (IKJPARS), the dynamic allocation interface routine (IKJPARS), the PUTLINE service routine, and the stack service routine. This manual discusses how the assembler prompter interacts with these routines to

analyze the ASM command and to allocate data sets required by the assembler. It also discusses how the prompter passes control to the assembler.

control to the assembler. The manual assumes that the reader knows the ASM command, its operands, and how to use the command as described in the IBM SYSTEM/360 OPERATING SYSTEM: TIME SHARING OPTION ASSEMBLER PROMPTER USER'S GUIDE (SC26-3740). The book also assumes that the reader is familiar with the assembler language and the concepts of TSO as described in: IBM SYSTEM/360 OPERATING SYSTEM: ASSEMBLER LANGUAGE (SC28-614) (GC28-6514)

IBM SYSTEM/360 OPERATING SYSTEM: TIME SHARING OPTION GUIDE (GC28-6698)

IBM SYSTEM/360 OPERATING SYSTEM: TIME SHARING OPTION COMMAND LANGUAGE REFERENCE (GC28-6732)

IBM SYSTEM/360 OPERATING SYSTEM: TIME SHARING OPTION GUIDE TO WRITING A TERMINAL MONITOR PROGRAM OR A COMMAND PROCESSOR (GC28-6764)

This manual is intended for people involved in program maintenance, and its distribution is limited to licencees doing maintenance work. Program logic information is not necessary to use the program. Manual, 56 pages SLSS - ORDER NO. SUBSCRIPTION ONLY

LY26-3760

-3760 <u>OS ASSEMBLER H LOGIC PROG. NO. 5734-AS1</u> This publication describes the internal logic and operation of Assembler H running under the IBM System.760 Operating System. In addition to descriptive text, this publication contains detailed flowcharts, figures showing the formats of internal tables and data areas, a microfiche directory, and a number of appendixes containing related reference documentation. Program Logic Manuals are intended for IBM Customer

Program Logic Manuals are intended for IBM Customer Program Logic Manuals are incended for LW Customer Engineers concerned with program maintenance or alteration, and system programmers concerned with system design. The reader should be familiar with the IBM System/360 Operating System and with the functions of an assembler. Program Logic Manual, 320 pages SLSS - ORDER NO. SUBSCRIPTION ONLY

SY26-3814 <u>OS/VS</u> LOADER LOGIC This publication describes the internal logic and organization of the OS/VS Loader program. It is intended for persons involved in maintaining or modifying the loader. It is not required for normal use and operation of the program described. Before using this publication, the reader must be familiar with OS/VS Linkage Editor and Loader, GC26-3813, and OS/VS and DOS/VS Assembler Language, GC33-4010. Corecutisite publications include OS/VS1 Storage

CC35-4010. Corequisite publications include OS/VS1 Storage Estimates, GC24-5094, or OS/VS2 Storage Estimates, GC28-0604, and OS/VS1 System Data Areas, SY28-0605, or OS/VS2 System Data Areas, SY28-0606. Manual, 167 pages SLSS - ORDER NO. SUBSCRIPTION ONLY

SY26-3815

DS/VS LINKAGE EDITOR LOGIC This publication describes the internal organization and logic of the OS/VS linkage editor. The linkage editor, a processing program, combines and edits modules to produce a load module that can be loaded into virtual storage by

a load module that can be loaded into virtual storage by the control program. This publication is intended for persons involved in the maintenance and modification of the linkage editor; it is not required for the normal use and operation of the programs described. The following publications are required for an understanding of the linkage editor:

- o
- ō
- OS/VS Linkage Editor and Loader, GC26-3813 OS/VS Data Management Services Guide, GC26-3783 OS/VS ata Management Macro Instructions, GC26-3793 OS/VS JCL Reference, GC28-0618 0 ō

OS/VS1 System Data Areas, SY28-0605, or OS/VS2 System Data Areas, SY28-0606, describes data areas used by the linkage editor.

Manual, 232 pages SLSS - ORDER NO. SUBSCRIPTION ONLY

SY26-3820

-3820 OS/VS2 CHECKPOINT/RESTART LOGIC This book describes the logic of the OS/VS2 routines that take a checkpoint and restart a job at a checkpoint. The major parts of this book and the information in them are as follows: o Introduction - describes the checkpoint/restart routines in general terms and briefly tells what they do. o Method of Operation - describes the operations performed by checkpoint/restart routines and the input to and output from those operation. o Program Organization - shows the flow of control between the modules of checkpoint/restart and

describes the major operations performed by each module

- o
- module. Data Areas shows the data areas used by checkpoint/restart routines. Diagnostic Aids Lists the messages, message codes, and return codes generated by checkpoint/ o
- codes, and return codes generated by checkpoint/ restart modules. o Modules Directory lists each checkpoint/restart modules and refers to a figure in "Program Organization" or "Method of Operation" that describes each module. This book is intended for use by programming systems representatives and system programmers maintaining checkpoint/restart routines. A general wedgetanding of how the user requests

checkpoint/restart routines. A general understanding of how the user requests that a checkpoint be taken and restarts his job is prerequisite knowledge for understanding the information in this book. See OS/VS Checkpoint/Restart, GC26-3784, for this type of information. Manual, 115 pages SLSS - ORDER NO. SUBSCRIPTION ONLY

SY26-3823

-3823 <u>OS/VS2 L/O SUPERVISOR LOGIC</u> Intended as an aid in troubleshooting the OS/VS2 L/O supervisor, the component responsible for communicating with the system's L/O devices. Contains two paths to the microfiche listings: a tutorial path, to make the listings meaningful to the reader lacking a basic understanding of the L/O supervisor's function and design; and a diagnostic path, to get the knowledgeable reader from a dump, a message, or an error code as near the source of error as possible. The chapters that make up the tutorial path name and

possible. The chapters that make up the tutorial path name and classify the collars of the I/O supervisor, tell how the callers ask for services, and describe how the I/O supervisor performs the services. The chapters that make up the diagnostic path show the diagnostic output of I/O supervisor procedures and give the flow-of-control between the procedures

Supervisor procedures and give the first describes the logic Contains two appendixes: the first describes the logic of the OS/VS2 EXCP processor, a component that communicates the requests of some IBM access methods to the IBM access methods to the I/O supervisor; the second gives an overview of the error recovery processing that is done following an I/O error. Related Publication: OS/VS2 Scheduler and Supervisor Logic.

SY28-0621 listings, this publication allows the reader to maintain or make changes to the I/O supervisor when

Related publications include OS/VS2 Supervisor

Manual, 140 pages SLSS - ORDER NO. SUBSCRIPTION ONLY

SY26-3825

5825 OS/VS2 VIRTUAL STORAGE ACCESS METHOD (VSAM) LOGIC This manual is intended for maintenance personnel and development programmers who require an in-depth knowledge of OS/VS2 VSAM/2 design, organization, and data areas. The Virtual Storage Access Method (VSAM) is an access method for use with OS/VS for data stored on direct-access storage devices. The manual describes the internal logic of VSAM and

The manual describes the internal logic of VSAM and contains module directories and diagnostic information. It should be used with the program listings and with the VSAM microfiche cross-reference tables that show which program modules reference the fields of data areas, which modules issue the macros used by VSAM, and how control flows between

SY26-3826

-3826 <u>OS/VS2 CATALOG MANAGEMENT LOGIC</u> This manual is intended for maintenance personnel and development programmers who require an in-depth knowledge of OS/VS2 Catalog Management's design, organization, data areas, and diagnostic information. The manual describes the internal logic of OS/VS Catalog management and contains diagnostic information, data area descriptions, and figures and tables that show the relationship between various parts of the program. OS/VS Vitual Storage Access Method Services, GC26-3836, are prerequisites. Manual, 320 pages SLSS - ORDER NO. SUBSCRIPTION ONLY

SY26-3827 OS/VS2 OPEN/CLOSE/EOV LOGIC This publication is intended for system programmers and people who want to understand the Open/Close/End-of-Volume (EOV) (functions). Open opens a data set by linking system control blocks so that the access methods can perform the input/output operations. EOV applies these linkages when the end of a volume of a multivolume data set is reached and performs end-of-data processing. Close closes a data set by restoring the system control blocks to the contents they had before the data set was opened.

276

SY26

The book is divided into the following sections: Introduction, Method of Operation, Program Organization, Directory, Data Areas, and diagnostic Aids. The latter section discusses how to use a set of routines called Problem Determination to find the causes of errors that occur during Open/Close/EOV processing. Te reader is expected to be familiar with OS Data Management, as described in OS/VS Data Management Services Suide, GC26-3783. Manual

Manual

SLSS - ORDER NO. SUBSCRIPTION ONLY

SY26-3828

-3828 <u>QS/V62</u> <u>DADSM LOGIC, COMPONENT NO. 5742-SC1-D4</u> <u>AND 5752-SC1-D4</u> <u>This manual provides detailed information about the direct-access device space management (DADSM) routines. The DADSM routines allocate and release space on a direct-access volume by altering the volume table of contents. This publication describes how these routines operate and how they relate to each other and to the control program (OS/VS); it also describes data set control blocks, which make up the volume table of contents. The intended audience is persons who support the DADSM routines and system programmers who wish to alter the design of these routines. Cross-references to module names and to labels, within each module of the DADSM routines are provided, as are descriptions of data areas, and methods of diagnosing DADSM problems. Prerequisite Publications: For how-to and reference information on allocating, extending, and releasing space as direct-access volumes: OS/VSI Data Management Services Guide, GC26-3783. For reference information on space allocation: OS/VSI Data Management Services Guide, GC26-3783. For references to DSCBS (OBTAIN macro) and providing passwork protection for data sets (PROTECK macro); OS/VS2 System Programming Library: Data Management GC26-3830 Manual, 150 pages</u>

GC26-3830

Manual, 150 pages SLSS - ORDER NO. SUBSCRIPTION ONLY

SY26-3831

-3831 <u>OS/VS2 BDAM LOGIC, COMPONENT NO. 5742-SC1-D7</u> <u>AND 5752-SC1-D7</u> This book describes the internal logic of the Basic Direct Access Method (BDAM) for OS/VS2. It is intended as a reference book for IBM Programming Support Representatives and system programmers who maintain or alter BDAM routines. A general knowledge of data management is required for understanding the information in this book. See OS/VS Data Management Services Guide, GC26-3783, for background information on data management. Manual, 140 pages SLSS - ORDER NO. SUBSCRIPTION ONLY

SY26-3832

-3832 <u>OS/VS2 SAM LOGIC</u> This manual contains a general description of the Get, Put, Write and associated modules for QSAM, BSAM, and BPAM. SAM executors and appendages are also described. The manual is intended for use by persons involved in programming support and system programmers who are altering the program design. The SAM routines used for optical character readers, and momentic character readers are discussed in separate

ne SAM Fourthes used for Optical Character Fedders, and magnetic character readers are discussed in separate publications, in the IBM System/360 and System/370 Bibliography, GA22-6822. These publications are prequisites for this publication: o OS/VS2 Planning Guide, for OS/VS2, GC28-0667. o OS/VS2 Planning Guide, for OS/VS2, GC28-0667. o OS/VS2 Data Management Services Guide, GC26-3783. Manual, 283 pages

Manual, 283 pages SLSS - ORDER NO. SUBSCRIPTION ONLY

SY26-3833

-3833 OS/VS2 ISAM LOGIC-COMPONENT No. 5742-SCI-D8 This publication describes the program logic of the two index sequential access methods: the queue indexed sequential access method (QISAM) and the basic indexed sequential access method (BISAM). It also discusses the relationship of indexed sequential access method routines to other parts of the control program. This publication is intended for personnel supporting or modifying ISAM. These publications are prerequisite to this publication: 0 OS/VS Data Management Services Suide, GC26-3783 0 OS/VS Data Management Macro Instructions, GC26-3793 Manual, 288 pages

Manual, 288 pages SLSS - ORDER NO. SUBSCRIPTION ONLY

SY26-3834

<u>OS/VS2 VIO LOGIC</u> This book describes what the VIO processor does and how it operates. It is intended for IBM programming support representatives and system programmers who are learning about, supporting, or modifying the VIO logic. They should be thoroughly familiar with the OS/VS2 environment and with channel programming. VIO enables system-named temporary data sets to reside in external page storage and to be processed using paging I/O. VIO interprets regular I/O requests and simulates OS/VS2 VIO LOGIC

their execution by moving data between a user's buffer and the VIO buffer. VIO uses paging I/O to cause the pages in the VIO buffer to be intermittently paged in or out of main storage as required.

- storage as required. To thoroughly understand the logic involved in VIO processing, this book should be used with either listings, or microfiche of compiled VIO source code. The following are prerequisite publications:
 For information about ASM processing in support of VIO, see OS/VS2 Auxiliary Storage Management (ASM) Logic, cv35.0000 SY35-0009
- 0
- SY35-0009 For an orientation to the OS/VS2 system, see OS/VS2 Planning Guide for Release 2, GC28-0667 For information about job management, task management, real storage management (RSM), virtual storage management (VSM), and recovery/termination management (RTM) and their support of VIO processing, see OS/VS2 Scheduler and Supervisor Logic, SY28-0621 For information about L/O appendages, see OS/VS2 System Programming Library: Data Management, GC26-3830. mal o
- ο

Manual SLSS - ORDER NO. SUBSCRIPTION ONLY

SY26-3836

-3836 OS/VS1 BDAM LOGIC - PROGRAM NUMBER 5741-SC1-D7 This book describes the internal logic of the Basic Direct Access Method (BDAM). It is intended as a reference book for IBM programming support representatives and system programmers maintaining BDAM routines and for customer system programmers modifying BDAM routines. A general knowledge of data management and OS/VS is required for understanding the information in this book. See OS/VS Data Management Services Guide, GC26-3783, for backrground information about data management and OS/VS1 Planning and Use Guide, GC24-5090, for information about OS/VS1. Manual, 110 pages SLSS - ORDER NO. SUBSCRIPTION ONLY

SY26-3837

-3837 OS/VSI DADSM LOGIC - PROGRAM NUMBER 5741-SC1-D4 This manual provides detailed information about the direct access device space management (DADSM) routines. The DADSM routines allocate and release space on a direct access volume by altering the volume table of contents. This publication describes how these routines operate and how they relate to each other and the the system control program OS/VS1); it also describes data set control blocks which make up the volume table of contents. The intended audience is persons who support the DADSM

make up the volume table of contents. The intended audience is persons who support the DADSM routines and system programmers who wish to alter the design of these routines. Cross-references to module names and to labels within each module of the DADSM routines are provided, as are descriptions of data areas, and methods of diagnosing DADSM problems. Prerequisite publications:

- Prerequisite publications:
 o For how to and reference information on allocating extending and releasing space on direct-access volumes: 05/VS1 JCL Services, GC24-5100, and 05/VS1 JCL Reference, GC24-5099.
 o For reference information on space allocation: 05/VS Data Management Services Guide, GC26-3783.
 o For reference and how-to information on deleting data sets (SCRACTH macro), renaming data sets (RENAME macro), obtaining access to DSCBS (OBTAIN macro) and providing password protection for data sets (RENAME macro), obtaining access to DSCBS (OBTAIN macro) and providing password protection for data sets (SCATCH macro); renaming data sets (SCATCH macro), renaming data sets

Manual, 147 pages SLSS - ORDER NO. SUBSCRIPTION ONLY

SY26-3838

-3838 OS/VSI ISAM LOGIC - PROGRAM NUMBER 5741-SC1-D8 This publication describes the program logic of the two indexed sequential access methods: the queued indexed sequential access method (QISAM) and the basic indexed sequential access method (BISAM). It also discusses the relationship of indexed sequential access method routines to other parts of the control program. This publication is intended for personnel supporting or modifying ISAM. These publications are prerequisite to this publication.

OS/VS Data Management Services Guide, GC26-3783 OS/VS Data Management Macro Instructions, GC26-3793 0

Manual, 288 pages SLSS - ORDER NO. SUBSCRIPTION ONLY

SY26-3839

36.39 <u>OPEN/CLOSE/EOV</u> <u>LOGIC</u> This publication describes the functions (units of processing) and modules (unit of code) of the Open/Close/End-of Volume portion of the operating system.

It also describes the relationship of Open/Close/EOV to the portions of the operating system that give control to and receive control from it. Open/Close/EOV modifies system control blocks, and mounts and verifies volumes so that I/O operations can be performed. This publication is divided into seven sections: Introduction, Method of Operation, Drogram Ovapaigation, Method of Operation,

into seven sections: Introduction, Method of Operation, Program Organization, Module Directory, Data Areas, Diagnostic Aids, and Appendix. This book uses DCB and ACB as interchangeable terms. Where is is necessary to refer to both control blocks, they are referred to as DCB/ACB or DCB or ACB. DCB is used as the prefix for all fields within these control blocks (for example, DCBMACR). The ACB is used by the job entry subsystem (JES) and by the virtual storage access method (VSAM) to logically connect the system program or a user's program to a data set, in the same way that a DCB is used. Manual, 240 pages SLSS - ORDER NO. SUBSCRIPTION ONLY

SY26-3840

-3840 <u>OS/VSI SAM LOGIC</u> The inforamtion is this manual is intended for programming support customer engineers and programmers who require specific information about (QSAM) queued sequential access method, (BASAM) basic sequential access method, and (BPAM) basic partitioned access method routines. A general understanding of data management is prerequisite knowledge for understanding the information in this book. See OS/VS Data Management Services Guide, GC26-3783, for background information on data management. The manual is organized into six sections: Introduction, Method of Operation, Directory, Data Areas, Program Organization and Flow of Control, and Appendixes. Manual, 232 pages SLSS - ORDER NO. SUBSCRIPTION ONLY

SY26-3841

-3641 OS/VSI <u>VIRTUAL STORAGE ACCESS METHOD (VSAM) LOGIC</u> This book is intended for maintenance personnel and development programmers who require an in-depth knowledge of OS/VSI VSAM's design, organization, data areas, and diagnostic information. The book describes the internal logic of the OS/VS1 Without Overset which diagnostic diagnostic backs are and the observed and the observed are and the ob

Virtual Storage Access Method (VSAM) and contains diagnostic information, data area descriptions, and figures and tables that show the relationship between various parts of the

that show the relationship bounds in the second distribution of the second

GY27-7198

J198 JEM <u>SYSTEM/360</u> <u>OPERATING SYSTEM: MACHINE-CHECK HANDLER</u> FOR <u>SYSTEM/370</u> <u>MODELS</u> <u>155</u> <u>THRU</u> <u>168</u> (LOGIC), <u>P/N</u> <u>360S-DN-539</u> This manual describes the internal operations of the Machine-Check Handler (MCH) for the IBM System/370 Models 155 and 165. MCH is a standard component of the MFT and MVT versions of System/360 Operating System when used with

MVT versions of System/360 Operating System when used withe Models 155 and 165. This manual is written for persons who maintain the program or who are altering the program's design. Its primary purpose is to serve as a guide to the program listings. Program Logic Manual, 192 pages SLSS - ORDER NO. SUBSCRIPTION ONLY

GY27-7228

-7228 7074 OS EMULATOR ON MODELS 165/168 - LOGIC PROG. NOS. 360C-EU-739 (OS), 5744-AK1 (VS1, VS2) This publication describes the internal logic of the IBM 7074 Emulator Program for the IBM System/370 Models 165 and 168. The emulator program is a problem program that executes under the MFT, MVT, VS1, or VS2 configuration of the Operating System. The IBM Compatibility Feature #7117 must be installed on the model you use. The emulator program executes object programs written for the IBM 7074 Data Processing System. Major topics in this publication are the logic of the emulator program, the relationships among the emulator program, the compatibility feature, and the operating system; and the logic of tape formating programs used in conjunction with the emulator. This publication is a reference manual for persons responsible for emulator program maintenance. Manual

Manual SLSS - ORDER NO. SUBSCRIPTION ONLY

GY27-7229

-7229 <u>7080 OS EMULATOR ON MODELS 165/168: LOGIC, PROG. NOS.</u> <u>360C-EU-737 (MFT/MVT), 5744-AL1 (VS1/VS2)</u> This manual describes the internal logic of the IBM 7080 Emulator program for the IBM System/370 Model 165. The emulator program is a problem program that executes under the MFT and MVT configuration of the IBM System/360 Operating System. The IBM Compatibility Feature #7118 must be installed on the Model 165. The emulator program executes object programs written for the IBM 7080 Data Processing System. Major topics are the logic of the emulator program; the relationships among the emulator program, the compatibility feature, and the operating system; and the logic of tape formatting programs

used in conjunction with the emulator. used in conjunction with the emulator. This publication is a reference manual for persons responsible for emulator program maintenance. Readers should be experienced with the IBM 7080 Data Processing System and have a working knowledge of the MFT or MVT configuration of the IBM System/360 Operating System. Systems Library, 204 pages SLSS - ORDER NO. SUBSCRIPTION ONLY

L¥27-7230

-7230 <u>VIDEO/370 LOGIC MANUAL - PROGRAM NUMBERS 5734-RC5, 5736-RC3</u> This manual presents the logic of VIDEO/370, which allows direct data entry through the use of IEM 3270 display stations. It describes the functions of VIDEO/370, the routines that perform the functions, and the data areas used by the routines. Information for diagnosing problems with the VIDEO/370 sample program is also included. This book is intended for use by IEM program service representatives, Field Engineering education, SDD product programmers, DPD system engineers, or customers performing similar functions. Manual, 224 pages SLSS - ORDER NO. SUBSCRIPTION ONLY

GY27-7237

-7237 IBM SYSTEM/360 OPERATING SYSTEM: MACHINE-CHECK HANDLER FOR <u>SYSTEM/370 MODELS 135 AND 145 (LOGIC), P/N 360S-DN-539</u> This manual describes the internal operations of the Machine-Check Handler (MCH) for the IBM System/370 Models 135 and 145. MCH is a standard component of the MFT version of the System/360 Operating System when used with the Model 135 or the Model 145. This manual is written for persons who maintain the program or who are altering the program's design. Its primary purpose is to serve as a guide to the program listings. Program logic manual, 128 pages SLSS - ORDER NO. SUBSCRIPTION ONLY

GY27-7238

-7238 7074 OS EMULATOR ON MODELS 155/158 LOGIC PROG. NOS. 360C-EU-741 (OS); 5744-AJ1 (VS1, VS2) This manual describes the internal logic of the IBM 7074 Enulator Program for the IBM System/370 Model 155. The emulator program is a problem program that executes under the MFT or MVT configuration of the IBM System/360 Operating System. The IBM Compatibility Feature #7117 must be installed on the Model 155. This manual describes how the emulator program executes object programs written for the IBM 7074 Data Processing System. Major topics are the logic of the emulator program; the relationship among the emulator programs, the compatibility feature, and the operating system; the logic of the tape formatting programs used in conjunction with the emulator and the logic of the compatibility feature. This publication is a reference manual for persons responsible for maintenance of the emulator program, tape formatting programs, and compatibility feature. Readers should be experienced with the IBM 7074 Data Processing System and have a working knowledge of the MFT or MVT configuration of the IBM System/360 Operating System. Manual, 228 pages SLSS - ORDER NO. SUBSCRIPTION ONLY

SY27-7239

- -7239
 <u>OS/VS RECOVERY MANAGEMENT SUPPORT LOGIC COMPONENT NOS.</u> <u>5741-SCI-CE, 5742-SCI-CE</u>
 This publication describes three recovery management programs that are part of OS/VS:
 o The Machine-Check Handler, a program that processes machine-check interruptions. Depending on the serverity of the malfunction, the Machine-Check Handler (1) restores the system to normal operation, (2) terminates tasks associated with the malfunction so the system can resume processing, or (3) places the system in a wait state. In all cases, the Machine-Check Handler writes diagnostic messages and error records.
 o The Channel-Check Handler, a program that receives control after the detection of a channel data check, channel control check, or interface control check. The Channel-Check Handler analyzes the channel error and provides the results of this analysis to the appropriate error recovery procedure and to the operator and system maintenance personnel.
 O Fundic Device Reconfiguration, a program that
- procedure and to the operator and system maintenance personnel. Dynamic Device Reconfiguration, a program that permits a demountable volume to be moved from one device to another and repositioned. This method is used to bypass I/O errors and avoid abnormally terminating the affected job or reloading the sustam 0 system. Manual, 164 pages SLSS - ORDER NO. SUBSCRIPTION ONLY

SY27-7240

-7240 OS/VS GRAPHICS ACCESS METHOD LOGIC MANUAL Describes the internal logic of the Graphics Access Method (GAM) for the IBM 2250 Display Unit, Models 1 and 3, and the IBM 2260 Display Station (Local Attachment). Areas of the program that perform specific functions are identified and related to the program listings.

GAM consists of input/output and control routines that are part of the graphic programming services for the 2250 display unit and the 2260 display station. The GAM routines perform three major functions: • Graphic data management (including buffer management) • Input/output control • Attention handling (both basic and express) This program logic manual is directed to the IBM customer engineer, who maintains the program, and to the system programmer, who may wish to alter the program design. It should be used in conjunction with, and as a guide to, appropriate program listings. Program logic information is not necessary for program operation and use. Manual, 104 pages SLSS - ORDER NO. SUBSCRIPTION ONLY

SY27-7241

7241 <u>OS/VS GRAPHICS PROBLEM-ORIENTED ROUTINES LOGIC</u> This manual describes the internal logic of the problem oriented routimes (PORs) for the IBM 2250 Display Unit, Models 1 and 3. Areas of the program that perform specific functions are identified and related to the program listings.

PORS, which are part of the graphic programming services for the 2250 display unit, are generalized routines that generate graphic orders for displaying various images and alphmeric information on the 2250 display unit. Each POR is described in detail to show its internal structure and logic.

logic. This program logic manual is directed the the IBM customer engineer, who maintains the program, and to the system programmer, who may wish to alter the program design. It should be used in conjunction with, and as a guide to, the appropriate program listings. Program logic information is not necessary for program operation and use. Manual, 52 pages SLSS - ORDER NO. SUBSCRIPTION ONLY

SY27-7242

-7242 <u>OS/VS GRAPHIC SUBROUTINE PACKAGE (GSP) FOR FORTRAN IV,</u> <u>COBOL, AND PL/I LOGIC MANUAL</u> This manual describes the internal logic of the graphic subroutine package (GSP), a program that enables a FORTRAN, COBOL, or PL/I programmer to write graphic programs for the IBM 2250 Display Unit under the control of OS/VS. GSP may also be used in an assembler language program. This program logic manual is directed to the IBM customer engineer, who maintains the program, and to the system programmer, who maintains the program design. It should be used in conjunction with, and as a guide to, the appropriate program listings. Program logic information is not necessary for program operation and use. Manual, 136 pages SLSS - ORDER NO. SUBSCRIPTION ONLY

SY27-7243

-7243 OS/VS2 IPL AND NIP LOGIC - <u>COMPONENT NOS. 5742-SCI-C1, -C8</u> This publication describes the logic of the IPL (initial program loader) and NIP (nucleus initialization program) support for OS/VS2. The information is intended for use by personnel involved in program maintenance. IPL loads the nucleus designated by the user and prepares the system for initialization. NIP initializes the nucleus and the remainder of real storage in preparation for system

Readers of this publication should be familiar with the following publications:

- OS/VS Supervisor Services and Macro Instructions, GC27-6979. ο
- 0 OS/VS2 Supervisor Logic, SY27-7244.

Te following publications may be helpful in understanding IPL and NIP:

- ο OS/VS Message Library: VS2 System Masages, GC38-1002.
- 0 OS/VS Message Library: VS2 System Codes, GC38-1008.
- Operator's Library: OS/VS2 Reference, GC38-0210. ο

OS/VS2 System Data Areas, SY28-0606.

Manual, 208 pages SLSS - ORDER NO. SUBSCRIPTION ONLY

SY27-7244

05/V52 <u>SUPERVISOR LOGIC VOLUME</u> I This publication describes the logic of the OS/VS2 supervisor, its relationship to the other portions of the control program, and the interaction between supervisor The information in this manual is intended for

personnel who are responsible for determining sources of error within or making modifications to the VS2 supervisor.

The supervisor support for the communications task and checkpoint/restart are not documented in this publication. The communications task which is documented in OS/VS2 Job Management Logic, SY28-0620; checkpoint/restart logic is documented in OS/VS2 Checkpoint/Restart Logic, 279 SY26-3820. To understand the information in this publication, you must be familiar with the basic concepts of and services provided by the VS2 supervisor as described in OS/VS Supervisor Services and Macro Instruction, Manual, 1,012 pages SLSS - ORDER NO. SUBSCRIPTION ONLY

GY27-7245

-7245 <u>DOS VERSION 4 BTAM LOGIC, PROG. NO. 370N-CQ-469</u> This publication describes the internal logic of the Basic Telecommunications Access Method (BTAM) in Version 4 (Release 27) of the Disk Operating System (DOS). It is intended for persons involved in program maintenance and for systems programmers who are altering the program design. It can be used to help locate BTAM application program errors. This publication contains: Can be used to help locate BrAM application program errors.
 This publication contains:

 An overview of BTAM logic
 A guide to specific BTAM routines by alphabetical name of the routine and by function
 Routine descriptions and flowcharts

 This information is designed to be used with the program

listings.

The user should be familiar with how BTAM is used; this is described in the SRL publication, DOS Version 4 Basic Telecommunications Access Method, GC27-6978. Manual, 436 pages SLSS - ORDER NO. SUBSCRIPTION ONLY

SY27-7246

-7246 <u>OS/VS BTAM LOGIC MANUAL</u> This publication describes the internal logic of the Basic Telecommunications Access Method (BTAM). It is intended for use by persons involved in program maintenance and by system programmers who are altering the program design. Program logic information is not necessary for the use and operation of the program; therefore, distribution of this publication is limited to those with maintenance and alteration requirements requirements. Manual, 339 pages SLSS - ORDER NO. SUBSCRIPTION ONLY

SY27-7249

-7249 <u>DOS/VS OTAM LOGIC MANUAL - COMPONENT NUMBER 5745-SC-QTM</u> This reference publication describes the internal logic of the queued Telecommunications Access Method (QTAM) under DOS/VS (Disk Operating System with Virtual Storage). It is intended for persons involved in program maintenance and by systems programmers who are altering the program design. Program logic information is not necessary for the operation of the program; therefore, the distribution of this publication is limited to those with maintenance and alteration requirements. Manual. 369 pages Manual, 369 pages SLSS - ORDER NO. SUBSCRIPTION ONLY

SY27-7250

-7250 <u>OS/VS2 RECOVERY MANAGEMENT SUPPORT LOGIC</u> Describes the logic of the Machine-Check Handler, The Channel Check Handler, Dynamic Device Reconfiguration, and the Missing Interruption Handler. The intended audience is system maintenance personnel, including customer engineers, programming support representatives, and system programmers. An understanding of OS/VS2, including paging and I/O operation, is assumed. Manual, 132 pages SLSS - ORDER NO. SUBSCRIPTION ONLY

SY27-7251

DOS/VS BTAM LOGIC MANUAL - COMPONENT NUMBER 5745-SC-BTM This publication describes the internal logic of the Basic Telecommunications Access Method (BTAM) in DOS/VS (Disk

- This information is designed to be used with the program

This information is designed to in the BTAM is used; this The user should be familiar with how BTAM is used; this is described in the SRL publication DOS/VS BTAM, GC27-6989. Manual, 456 pages SLSS - ORDER NO. SUBSCRIPTION ONLY

GY27-7255 05/V52 HASP II VERSION 4 LOGIC MANUAL - PROGRAM NUMBER 370H-TX-001 This manual describes the purpose and function of HASP and its relationship to 05/V52 Release 1. It does not replace the program listings; it supplements them and makes the information in them more accessible.

This publication contains seven sections:

Section 1 Introduction - describes the general

characteristics and functions of HASP II Version 4.

Section 2 Method of Operation - contains HTPO (Hierarchy plus Input-Process-Output) diagrams that describe the operation of HASP II Version 4. The diagrams are high level and are designed to guide the reader to a particular area of the program listing.

Section 3 Program Organization - describes the HASP general program organization and each of the HASP processors.

Section 4 Directory - provides cross-reference lists.

Section 5 Data Areas - contains descriptions of the interrelationship and content of HASP data areas and control blocks.

Section 6 Diagnostic Aids - contains information necessary for interpreting the program listing and diagnosing program failures.

Section 7 Appendix A HASP Programmer Macros - describes HASP macro instructions and their use.

Glossary - defines HASP terms.

Related OS/VS publications are listed in the IBM System/360 and System/370 Bibliography, GA22-6822. Manual, 484 pages SLSS - ORDER NO. SUBSCRIPTION ONLY

SY27-7256

-7256 <u>INTRODUCTION TO VTAM LOGIC</u> This publication describes the general way that the Virtual Telecommunications Access Method (VTAM) works, the inter-faces that exist between major groups of VTAM routines, and the control blocks that VTAM uses. The VTAM routines are grouped into six major categories: initialization and termination services configuration services; system services; and reliability, availability, and serviceability. This publication is one of a set of publications that describe the logic of VTAM. It describes the high-level logic, which is similar in the DOS/VS, OS/VS1, and OS/VS2 versions of VTAM. The VTAM logic manuals for each system describe the lower-level, system-dependent VTAM logic. Manual, 116 pages SLSS - ORDER NO. SUBSCRIPTION ONLY

SY27-7257

-7257 <u>OS/V51 VTAM LOGIC</u> This manual is the second part of a two-part description of the logic of the Virtual Telecommunications Access Method (VTAM) for OS/V51. The first part is the Introduction to VTAM Logic, SY27-7256, which describes the high-level logic. The two manuals are intended primarily for IBM Programming Support Representatives, to enable them to quickly locate failures in the access method. Using OS/VSI VTAM Logic, the PSR can determine the module that performs a particular function; pertinent information about each module is provided and control flow diagrams show how control passes between modules.

provided and control flow diagrams brow now concert provided and control flow diagrams brow now concert provided are contained in a separate publication, VTAM Data Areas, SY27-7263. Prerequisite Publications: DOS/VTAM Logic, SY27-7262 Manual, 992 pages SLSS - ORDER NO. SUBSCRIPTION ONLY

GY27-7259

-7259 7094 OS EMULATOR ON MODELS 165/168: LOGIC, PROG. NOS. 360C-EU-740 (MFT/MVT) § 5744-AMI (VSI/VS2) This manual describes the internal logic of the IBM 709/7090/7094 II Emulator program for the IBM System/370 Model 165. The emulator program is a problem program that executes under the MFT and MVT configurations of the IBM System/360 Operating System. The IBM Compatibility Feature #7119 must be installed on the Model 165. The emulator program executes object programs written for the IBM 709, 7090, 7094, or 7094 II Data Processing System. Major topics are the logic of the emulator program; the relationship among the emulator program, the compatibility feature, and the operating system; and the logic of tape formatting programs used in conjunction with the emulator. This publication is a reference manual for persons responsible for emulator program maintenance. Readers should be experienced with the IBM 709, 7090, 7094, or 7094 II Data Processing System, and have a working knowledge of the MT or MVT configuration of the IBM System/360 Operating System.

system.

Manual SLSS - ORDER NO. SUBSCRIPTION ONLY

SY27-7260 -7260 OS/VS2 GRAPHIC ACCESS METHOD LOGIC Describes the internal logic of the Graphics Access Method (GAM) for the IBM 2250 Display Unit, Models 1 and 3, and the IBM 2260 Display Station (Local Attachment). Areas of the program that perform specific functions are identified and related to the program listings. GAM consists of input/output and control routines that are part of the graphic programming services for the 2250 display unit and the 2260 display station. The GAM routines 22 280 perform three major functions: o Graphic data management (including buffer

o Graphic data management (including buffer management)
 o Input/Output control
 o Attention handling (both basic and express)
 This program logic manual is directed to the IBM customer engineer, who maintains the program, and to the system programmer, who may wish to alter the program design. It should be used in conjunction with, and as a guide to, appropriate program listings. Program logic information is not necessary for program operation and use.
 Manual, 108 pages
 SLSS - ORDER NO. SUBSCRIPTION ONLY

SY27-7262

DS/US VTAM LOGIC This manual is the 2nd part of a 2 part description of the logic of the virtual Telecommunications Access Method (VTAM) for DS/VS. The 1st part is the Introduction to VTAM Logic, SY27-7256, which describes the high-level logic. SY27-7256, which describes the high-level logic. The two manuals are intended primarily for IBM Programm-ing Support Representatives to enable them to quickly locate failures in the access method. Using DOS/VS VTAM Logic, the PSR can determine the module that performs a particular function; pertinent information about each module is provided and control flow diagrams show how control passes between modules. The data area for DOS/VS VTAM Logic are contained in a separate publication, VTAM DATA AREAS, SY27-7263. Manual, 754 pages SLSS - ORDER NO. SUBSCRIPTION ONLY

SY27-7263

-7263 VTAM DATA AREAS (OS/VS1 AND DOS/VS) LOGIC MANUAL Intended to be used in conjunction with DOS/VS VTAM Logic, SY27-7262 or OS/VS1 VTAM Logic, SY27-7257, this manual pro-vides diagrams of each VTAM data area, together with lists of fields (alphabetically and by displacement) and lists of flags, masks, and constants for each data base area. Prerequisite publications - NONE Manual, 276 pages SLSS - ORDER NO. SUBSCRIPTION ONLY

SY27-7266

-7266 <u>OS/VSI VTAM DATA AREAS</u> This edition replaces and makes obsolete the publication VTAM DATA AREAS SY27-7263-0 and Technical Newsletter SN27-1453. This manual provides data maps for OS/VSI VTAM. Included are lists of fields by displacement and in alphabetical order, a list of flags and masks, and a list of constants for each data area. The primary users of this manual are IBM PSR's and customer system programmers. Prerequisites: VTAM Concepts and Planning GC27-6998 and OS/VSI VTAM Logic SY27-7257. Manual, 305 pages SLSS - ORDER NO. SUBSCRIPTION ONLY

SY27-7267

-7267 <u>OS/VS2 VTAM DATA AREAS</u> This manual provides data maps for OS/VS2 VTAM. Included are a list of fields by displacement and in alphabetical order, a list of flags and masks, and a list of constants for each data area. The primary users of this manual are IBM PSR's and customer system programmers. PREREQUISITES: VTAM Concepts and Planning GC27-6998 OS/VS2 VTAM Logic SY28-0621 Manual, 240 pages SLSS - ORDER NO. SUBSCRIPTION ONLY

GY28-0603

OS/VS MASTER INDEX OF LOGIC This publication consolidates the indexes of program logic manuals for OS/VS; it applies to both VS1 and VS2. The master index lists topics alphabetically, and refers to manuals where these topics are discussed. The indexes of these manuals list the same topics and refer to specific pages. Index, 320 pages SLSS - ORDER NO. SUBSCRIPTION ONLY

SY28-0605

-0605 <u>OS/VSI SYSTEM DATA AREAS</u> This publication describes the contents and format of the major control blocks used by more than one component of the OS/VSI control program. This publication is to be used by IBM software support personnel and by system programmers who require information about the individual fields contained in the system's major control blocks. Manual, 600 pages Manual, 600 pages SLSS - ORDER NO. SUBSCRIPTION ONLY

SY28-0620

-06 20 <u>OS/VS2 JOB MANAGEMENT LOGIC MANUAL</u> This publication provides the information necessary to trace function and program organization through the job management part of the control program. The intended audience is primarily involved with system maintenance but may possibly be altering system design. The major functions described are master scheduler

SY28

initialization, system input/output processing, initiating and terminating tasks, allocating and freeing devices, processing commands, managing work queues, communicating with the system operator and console, recovering from errors, and recording system information. The program organization necessary to accomplish the functions provided is described, and local data areas, a module directory, an introductory overview of job management, and a section tying message IDs to the issuing and detecting modules, are provided. Manual, 640 pages SLSS - ORDER NO. SUBSCRIPTION ONLY

SY28-0622

-0622 <u>OS/VS2 JES 2 LOGIC</u> This manual describes the purpose and functions of JES2 and its relationship to OS/VS2 Release 2. It does not replace the program listings; it supplements them and makes the information in them more accessible. This publication contains the following sections: Section 1 Introduction - describes the general characteristics and functions of JES2. Section 2 Method of Operation - contains HIPO (Hierachy plus Input-Process-Output) diagrams that describe the operation of JES2. The diagrams are high level and are fesigned to guide the reader to a particular area of the program listings. Section 3 Program Organization - describes the JES2 general program organization and each of the JES2 processors. general program organization and each of the obsz sprocessors. Section 4 Directory - provides cross-reference lists. Section 5 Data Areas - contains descriptions of the interrelationship and content of data areas and control blocks.

blocks.
Section 6 Diagnostic Aids - contains information necessary for interpreting the program listing and diagnosing program failures.
Section 7 Appendixes:

A - JES2 Programmer Macros - describes JES 2 macro and their use.
B - MULTI-LEAVING* - describes the basic principles of MULTI-LEAVING.
C - Remote Terminal Bootstrap - describes the RTPBOOT bootstrap program.
D - External Writer - describes the External Writer program which is used for producing SYSOUT data sets on magnetic tape or direct-access devices.

- direct-access devices.
- Manual, 828 pages SLSS ORDER NO. SUBSCRIPTION ONLY

SY28-0623

-0623 <u>OS/VS2 SYSTEM INITIALIZATION LOGIC</u> This publication describes the functions and internal logic of the system initialization process for the OS/VS2 Release 2 System. This publication is intended for the IBM programming systems representative who is involved in modifying system initialization programs. Systems publication, 260 pages SLSS - ORDER NO. SUBSCRIPTION ONLY

SY28-0624

- 0624
 05/V52 <u>SCHEDULER AND SUPERVISOR LOGIC VOLUME 1 OF 3</u>
 This publication documents the internal logic of the following scheduler and supervisor functions:

 Command Processing (including Reconfiguration
 Command Processing (including Reconfiguration

 - Commands
 - ο

 - 0
 - Commanis LOGON Scheduling System Resources Manager System Activity Measurement Facility (MF/1) Region Control Task Started Task Control (including START/LOGON/MOUNT) Job Scheduler:
- Subsystem Interface Master Subsystem Initiator/Terminator

 - SWA Create Interface Converter/Interpreter

 - Converter/interpreter SWA Manager Allocation Unallocation System Management Facilities (SMF) System Log Checkpoint/Restart

 - 0
 - Timer Supervision Supervisor Control Task Management
 - ο
 - 0 0
 - Program Management Real Storage Management Virtual Storage Management ο
 - Recovery/Termination Management (R/TM)

To order Scheduler and Supervisor Logic Volumes 1,2, and 3 (SY28-0624-0, SY28-0625-0, SY28-0626-0) use order number SBOF-8210 Manual, 800 pages SLSS - ORDER NO. SUBSCRIPTION ONLY

SY28-0625

<u>OS/VS2 SCHEDULER AND SUPERVISOR LOGIC - VOLUME 2 OF 3</u> This publication documents the internal logic of the following scheduler and supervisor functions: Communications Task 0

- Command Processing (including Reconfiguration o Commands
- LOGON Scheduling o
 - o
 - System Resources Manager System Activity Measurement Facility (MF/1) Region Control Task o
 - Started Task Control (including START/LOGON/MOUNT) Job Scheduler: Subsystem Interface o

 - Subsystem Interface Master Subsystem Initiator/Terminator SWA Create Interface Converter/Interpreter SWA Manager Allocation Unallocation System Management Facilities (SMF) System Log Checkpoint/Restart Timer Supervision Supervisor Control Task Management Program Management Real Storage Management
 - o
 - o
 - ο o
 - ο
 - Real Storage Management Virtual Storage Management Recovery/Termination Management (R/TM) 0

To order Scheduler and Supervisor Logic Volumes 1,2, and 3 (SY28-0624-0, SY28-0625-0, SY28-0626-0) use order number SIGF-8210. Manual, 868 pages SLSS - ORDER NO. SUBSCRIPTION ONLY

SY28-0626

o

05/V52 <u>SCHEDULER AND SUPERVISOR LOGIC VOLUME 3 OF 3</u> This publication documents the internal logic of the following scheduler and supervisor functions: o Communications Task

- ō Command Processing (including Reconfiguration Commands
- LOGON Scheduling o
- o
- o
- LOGON Scheduling System Resources Manager System Activity Measurement Facility (MF/1) Region Control Task Started Task Control (including START/LOGON/MOUNF) Job Scheduler: 0
- Subsystem Interface Master Subsystem

 - Initiator/Terminator SWA Create Interface Converter/Interpreter

 - SWA Manager Allocation Unallocation System Management Facilities (SMF)
 - System Log Checkpoint/Restart
- Timer Supervision Supervisor Control o
- ο
- Task Management o ō
- o o
- Frogram Management Real Storage Management Virtual Storage Management Recovery/Termination Management (R/TM)

To order Scheduler and Supervisor Logic Volumes 1,2, and 3 (SY28-0624-0, SY28-0625-0, SY28-0626-0) use order number SBOF-8210.

Manual, 692 pages SLSS - ORDER NO. SUBSCRIPTION ONLY

SY28-0635

-0635 OS/VS1 SERVICE AIDS LOGIC This publication describes the functions and internal logic of eight service aid programs provided for use in servicing OS/VS1. These service aid programs are: Generalized Trace Facility, HMAFTFIE, HMASFZAP, HMBLIST, HMDPRDMP, HMDSADMP, IMCJOBQD, IMCOSJQD. This publication is intended for the IBM Programming systems representative who is involved in maintaining service aid programs. This publication should be used in conjunction with OS/VS1 Service Aids, GC28-0665. Systems Publication SLSS - ORDER NO. SUBSCRIPTION ONLY

SY28-0643

05/VS2 <u>SERVICE AIDS LOGIC</u> This publication describes the functions and internal logic of the service aid programs provided for use in servicing OS/VS2. The service aid programs are: Generalized Trace Facility, AMBLIST, AMDFRDMP, AMAPTFLE, AMDSADMP, and AMASPZAP. AMASPZAP. This publication is intended for the IBM programming systems representative who is involved in maintaining service aid programs. This publication should be used in conjunction with OS/VS2 Service Alds, GC28-0674, which tells how to use the service aid programs. Manual, 408 pages SLSS - ORDER NO. SUBSCRIPTION ONLY

- SY28-0650
 - 05/V52 TSO TERMINAL MONITOR PROGRAM AND SERVICE ROUTINES LOGIC This publication describes the internal logic of the TSO Terminal Monitor Program (TMP) and the TSO Service Routines:

STACK; GETLINE: PUTLINE; PUTGET; Command Scan; Parse; Dynamic Allocation Interface Routine (DAIR): Default and Catalog Information routines; and DAIR/SVC99 Error Code Analyzer.

Analyzer. The TMP accepts commands from the terminal and gives control to the TSO Command Processors named by the commands. The TSO service routines perform common functions needed by both the TMP and the command processors. This publication is written for persons who maintain or modify TSO; it is not necessary for persons who use TSO to process programs or for those who write programs that are processed by TSO. Manual, 416 pages SLSS - ORDER NO. SUBSCRIPTION ONLY

SY28-0651

-0651 OS/VS2 TSO COMMAND PROCESSOR LOGIC VOLUME I: ACCOUNT This publication describes the internal logic of the programs that handle the ACCOUNT command and its ADD, CHANGE, DELETE, LIST, and SYNC subcommands. It also describes the internal logic of the ACCOUNT subroutines and the ACCOUNT BROADCAST interface. The command processors are describes with method of operation diagrams and supporting text. Directories for routines are provided. This manual is intended for persons involved in program debugging; it is not intended for normal use or operation of the programs described. Manual, 542 pages SLSS - ORDER NO. SUBSCRIPTION ONLY

SY28-0652

 OSZ TSO COMMAND PROCESSOR LOGIC VOLUME IV

 This publication describes the internal logic of the

 programs that handle the following TSO commands:

 ALLCCATE

 ATTRIB

 OPERATOR
 CALL CANCEL/STATUS DELETE OUTPUT PROFILE PROTECT EXEC RENAME FREE RUN HELP SEND SUBMIT LINK/LOADGO LISTALC TERMINAL LISTRIC TERMINAL LISTRIC TIME The manual is intended for persons involved in program debugging, or systems programmers who are altering the design; it is not necessary for normal use or operation Manual, 380 pages SLSS - ORDER NO. SUBSCRIPTION ONLY

SY28-0653

-0653 05/V52 TSO ENHANCEMENTS NO. 2 LOGIC - COMPONENT NOS. 5742-Sci-T0.T1.T2.T3.T4.T5.T7.T6.T9 This publication describes the logic that supports TSO Enhancements No. 2. Only logic changes resulting from enhancements are documented in this publication. The logic documentation of the following TSO command processors and facilities are changes: ACCOUNT EDIT EDIT EXEC PROFILE

I/O Service Routines

Systems Publication, 88 pages SLSS - ORDER NO. SUBSCRIPTION ONLY

SY28-0654

-0654 <u>OS/V52 TSO TERMINAL MESSAGES DIRECTORY</u> This publication contains a directory of TSO Terminal Messages. The terminal message descriptions include the message text, brief description of why the message was issued, the modules associated with the message, and the external name of the program that issued the message. This manual is intended for persons involved in program debugging and is not intended for normal use or operation of the programs referenced. Manual

Manual SLSS - ORDER NO. SUBSCRIPTION ONLY

SY28-0655

OS20 OS/VS2 TSO SUPPORT FOR VSBASIC LOGIC - RELEASE 1.6 This publication describes the logic that supports VSBASIC or an equivalent in the TSO command processors. Only changes resulting from VSBASIC are documented in this publication.

This publication is intended for persons involved in program debugging, or system programmers who are altering the program design; it is not intended for normal use of the commands described. Manual

SLSS - ORDER NO. SUBSCRIPTION ONLY

SY28-0659

 OS/VS2
 TSO
 ENHANCEMENTS
 LOGIC
 COMPONENT
 NUMBERS

 5742-SC1-T0
 AND
 5742-SC1-T4
 This publication
 The supports

 This publication
 describes the internal logic that supports
 Program
 Number 5742-010, Feature Number 5005. The logic of
 the following commands and routines is affected: ALLOCATE

SY28

Dynamic Allocation EDIT OP ER ATOR Parse routine PROFILE RUN The information in this publication supplements the information in the following prerequisite publications: OS AVS2 TSO NS2 TSO: Command Processor Logic, Vol. I, Order No. SY28-0651 Command Processor Logic, Vol. II, Order No. SY33-8548 Command Processor Logic, Vol. IV, Order No. SY33-0652 Terminal Monitor Program and Service Routines Logic, Order No. SY28-0650 This publication is intended for persons involved in program This publication is intended for persons involved in program maintenance, or system programmers who are altering the program design; it is not intended for normal use of operation of the programs described. Only changes resulting from the enhancements are documented. For complete logic documentation of the subject commands and routines, consult the appropriate prerequisite publications. Manual, 62 pages SLSS - ORDER NO. SUBSCRIPTION ONLY

SY28-0660

-0660 <u>OS/VS RES ACCOUNT FACILITY LOGIC - COMPONENT NO.</u> <u>5741-SCI-BC</u> The OS/VS1 Remote Entry Services (RES) Account Facility provides background users the ability to update the user attribute data set (SYS1.UADS) and the broadcast data set (SYS1.BRODCAST) from a remote work station other than a conversational terminal. This publication describes the internal logic of the conversational terminal. This publication describes the internal logic of the Account Facility whose routines establish and administer the background environment for batch, or non-interactive, users of the OS/VSI RES ACCOUNT command processor. This publication is for people who maintain or modify the routines in the Account Facility; it is not necessary for people who wish to use the facility to update the UADS or broadcase data set. For that type of explanatory information, refer to the OS/VSI RES System Programmers' Guide. Guide. Systems Publication, 384 pages SLSS - ORDER NO. SUBSCRIPTION ONLY S¥28-0662 05/VS1 OLTEP LOGIC This publication describes the functions and internal logic of the Online Test Executive Program (OLTEP) which performs online testing of input/output devices under control of 0S/VS1

OS/VS1. This publication is intended for the IBM programming systems representative who is responsible for program maintenance. It can be used to supply an overview of OLTEP logic or to locate specific areas of the program and to relate them to the corresponding program listings. Prerequisite information is contained in OS/VS1 OLTEP, GC28-0666, which tells how to use OLTEP to test input/output devices. For information on OLTEP messages refer to: OS/VS Message Library: Service Aids and OLTEP Messages, GC38-1006. GC 38-1006. Systems Publication SLSS - ORDER NO. SUBSCRIPTION ONLY

SY28-0664

-0664 <u>DOS/VS AND OS/VS TOLTEP LOGIC</u> This seven section program logic manual describes the internal logic of the Teleprocessing Online Test Executive Program (TOLTEP). TOLTEP operates as a subtask of VTAM and is the interface between VTAM and the online test programs (DLTE) that test the hardware characteristics of various terminals supported by VTAM that use the basic mode of data transfer. Information in this manual is intended for IEM representatives who are responsible for program maintenance. Manual, 100 pages SLSS - ORDER NO. SUBSCRIPTION ONLY

SY28-0669

-0669 <u>OS/VS1, SYS1.LOGREC ERROR RECORDING LOGIC</u> This publication describes the internal logic and or ganization of SYS1.LOGREC Error Recording under the OS/VS1 system control program. This publication is intended for the IBM programming systems representative and installation programmer involved in maintaining or using the SYS1.LOGREC data set. This publication stallation

This publication should be used in conjunction with OS/VS1 SYS1.LOGREC Error Recording, GC28-0668, which tells how to use the IFCDIP00 and IFCEREP0 service aid programs. Publication, 148 pages SLSS - ORDER NO. SUBSCRIPTION ONLY

SY28-0672

-0672 <u>OS/VSI DYNAMIC SUPPORT SYSTEM LOGIC</u> <u>COMPONENT NO. 5741-SC1-10</u> Provides an introduction to the Dynamic Support System (DSS) Logic to guide the IBM programming system representative and system programmers who need to debug DSS. DSS is a debugging tool used to diagnose and temporarily repair OS/VS in the field. DSS operates as a standalone

system that can stop OS/VS operation, for problem diagnosis or repair, or allow OS/VS to run in a monitored condition, so that DSS gains control when program events occur or when execution reaches a specified breakpoint. Although there are no mandatory prerequisite publications, before using DSS the reader must have a working knowledge of the internal logic of OS/VS. Manual

Manual SLSS - ORDER NO. SUBSCRIPTION ONLY

SY28-0676

05/V52 <u>OLTEP</u> LOGIC This publication describes the functions and internal logic of the Online Test Executive Program (OLTEP) which performs online testing of input/output devices under control of OS/VS

OS/VS. This publication is intended for the IBM programming systems representative who is responsible for program maintenance. It can be used to supply an overview of OLTEP logic or to locate specific areas of the program and to relate them to the corresponding program listings. Prerequisite information is contained in OS/VS2 System Programming Library: OLTEP, GC28-0675-0, which tells how to use OLTEP to test input/output devices. For information on OLTEP messages refer to: OS/VS Message Library: Service Aids and OLTEP Messages, GC38-1006. Manual

Manual SLSS - ORDER NO. SUBSCRIPTION ONLY

SY28-0678

-0678 <u>OS/V52 SYS1.LOGREC ERROR RECORDING LOGIC</u> This publication describes the internal logic and organization of SYS1.LOGREC Error Recording under the OS/VS2 system control program. This publication is intended for the IBM programming systems representative and installation programmer involved in maintaining or using the SYS1.LOGREC data set. This publication should be used in conjunction with OS/VS2 System Programming Library: SYS1.LOGREC Error Recording, GC28-0677, which tell how to use the IFCDIP00 and IFCEREP0 service aid programs.

Manual SLSS - ORDER NO. SUBSCRIPTION ONLY

SY28-0679

OS/VS2 <u>DYNAMIC SUPPORT SYSTEM LOGIC</u> <u>COMPONENT NO. 5742-SC1-10</u> Provides an introduction to the Dynamic Support System (DSS) LY28-6409

District State of the second state of the s

SY28-0685

-0685 <u>OS/VS SYSTEM MODIFICATION PROGRAM (SMP) LOGIC</u> This publication contains information about internal logic of the System Modification Program (SMP). This information is intended for use by IBM personnel and system programmers responsible for changing and redesigning the installation's operating system. The reader should be experienced in using and modifying VS operating systems. This document contains the internal logic that includes the method of operation diagrams, the module directory, the program organization, the data areas, and the diagnostic aids. Manual, 64 pages SLSS - ORDER NO. SUBSCRIPTION ONLY

SY28-0687

OS/VS POWER WARNING FEATURE (PWF) SUPPORT LOGIC-ICR GUIDE This publication introduces and provides the information necessary for those who must maintain the Power Warning Feature Support.

Manual SLSS - ORDER NO. SUBSCRIPTION ONLY

LY28-6403

IBM SYSTEM/360 OPERATING SYSTEM: FORTRAN IV (H EXTENDED) COMPILER, PROGRAM LOGIC MANUAL, PROGRAM NUMBER 5734-F03 A Program Logic Manual describes the internal design or A program Logic Manual describes the internal design or logic of the subject program. These manuals are intended for persons involved in program maintenance and system programmers who are altering the program design. Program logic information is not necessary for the operation of the program; therefore, distribution of these publications should be limited to persons with maintenance and alteration requirements. requirements. Manual, 8-1/2 x 11, 634 pages SLSS - ORDER NO. SUBSCRIPTION ONLY

LY28

LY28-6406 -6406 <u>SYSTEM/360 OPERATING SYSTEM TIME SHARING OPTION</u> <u>COBOL PROMPTER PROGRAM LOGIC MANUAL, PROGRAM NUMBER 5734-CP1</u> A Program Logic Manual describes the internal design or logic of the subject program. These manuals are intended for persons involved in program maintenance and system programmers who are altering the program design. Program logic information is not necessary for the operation of the program; therefore, distribution of these publications should be limited to persons with maintenance and alteration requirements. requirements. Manual, 86 pages SLSS - ORDER NO. SUBSCRIPTION ONLY

LY28-6407

-6407 IBM SYSTEM/360 OPERATING SYSTEM FULL AMERICAN NATIONAL STANDARD COBOL COMPILER AND LIBRARY, VERSION 3 PROGRAM LOGIC MANUAL, PROGRAM NUMBER 5734-CB1 This publication describes the internal design of the IBM System/360 Operating System Full American National Standard COBOL, X3.23-1968 Compiler and Library, Version 3. Program logic manuals are intended for persons involved in program maintenance, or for system programmers who are altering the program design for installations that require a special purpose COBOL compiler. It is not needed for normal use or operation of the compiler described. Manual, 8-1/2 x 11, 400 pages SLSS - ORDER NO. SUBSCRIPTION ONLY

LY28-6408

-6408 FORTRAN IV LIBRARY (MOD I) FOR OS & VM/370 (CMS): PROGRAM LOGIC MANUAL, PROGRAM NUMBER 5734-LM1 This document describes the internal design of the IBM System/360 Operating System FORTRAN IV Library (Model 1), a program product. The modules of the Model 1 library are designed to be combined as needed with the object code produced by the Code and Go FORTRAN or FORTRAN IV (G1) compilers to form executable load modules. This document is intended for use by persons involved in program maintenance. Program logic information is not necessary for the use and operation of the Model 1 library. Distribution of this document is limited to licensees of the IBM program product it describes. Program Logic Manual, 154 pages SLSS - ORDER NO. SUBSCRIPTION ONLY

-6409 IBM SYSTEM/360 OPERATING SYSTEM FORTRAN IV LIBRARY MOD II PROGRAM LOGIC MANUAL, PROGRAM NUMBER 5734-LM3 This document describes the internal design of the IBM System/360 Operating System FORTRAN IV library (Model 11), a program product. The modules of the Model II library are designed to be combined as needed with the object code produced by the FORTRAN IV (H Extended) compiler to form executable load modules modules.

modules. This document is intended for person involved in program maintenance; program logic information is not necessary for the use and operation of the Model II library. Distribution of this document is limited to licensees of the IBM program product it describes. Program Product Manual, 176 pages SLSS - ORDER NO. SUBSCRIPTION ONLY

LY28-6412

TABLE SYSTEM/360 DISK OPERATING SYSTEM FULL AMERICAN NATIONAL STANDARD COBOL COMFILER VERSION 3, PROGRAM LOGIC MANUAL PROGRAM PRODUCT 5736-CB2 This publication describes the internal design of the IBM

This publication describes the internal design of the IBM System/360 Disk Operating System Full American National Standard COBOL Compiler, Version 3. It is intended for use by persons involved in program maintenance and by system programmers involved in altering the program design for installations requiring such alteration. This publication supplements the compiler listing and its comments, but is not a substitute for them. Effective use of this manual requires an understanding of IBM System/360 operation and of the IBM System/360 Disk Operating System Service programs and macro instructions. Rnowledge of both IBM Full American National Standard COBOL and the IBM System/360 Assembler Language is a prerequisite. Reference publications for this information are listed in the preface of this manual. Manual, 532 pages SLSS - ORDER NO. SUBSCRIPTION ONLY

LY28-6413

-6413 IBM SYSTEM/360 DISK OPERATING SYSTEM FULL AMERICAN NATIONAL STANDARD COBOL SUBROUTINE LIBRARY, VERSION 3 <u>PROGRAM LOGIC MANUAL - FROGRAM NUMBER 5736-LM2</u> This publication describes the object-time subroutine li-brary used by the IBM System/360 Disk Operating System Full American National Standard COBOL Compiler, Version 3. It is intended for use by persons involved in library maintenance and by system programmers involved in altering the library for installations requiring such alteration. This publication supplements the subroutine listings and their comments, but it is not a substitute for them. Effective use of this manual requires an understanding of IBM System/360 operation and of the IBM System/360 Disk Operating System service programs and macro instructions as

well as the IBM System/360 Disk Operating System Full Amer-ican National Standard COBOL Compiler, Version 3. Knowledge of both American National Standard COBOL and the IBM System/360 Assembler Language is a prerequisite. Reference publications for this information are listed in the Preface of this manual. Program Product Manual, 168 pages SLSS - ORDER NO. SUBSCRIPTION ONLY

LY28-6414

-6414 <u>IBM SYSTEM/360 DISK OPERATING SYSTEM SUBSET AMERICAN</u> <u>NATIONAL STANDARD COBOL COMPILER AND LIBRARY PROGRAM LOGIC</u> <u>MANUAL - PROGRAM NUMBER 5736-CB1</u> This publication describes the internal logic of the Subset COBOL compiler and COBOL Library object time subroutines. It is intended for use by persons responsible for program maintenance, and for systems programmers who must alter program design. Therefore, distribution of this publication is limited to licensees with the aforementioned requirements. Program Product Manual, 876 pages SLSS - ORDER NO. SUBSCRIPTION ONLY

LY28-6415

IBM SYSTEM/360 OPERATING SYSTEM FORTRAN IV (H EXTENDED PLUS) IBM SYSTEM/360 OPERATING SYSTEM FORTRAN IV (H EXTENDED PLUS) COMPILER AND LIBRARY PROGRAM LOGIC SUPPLEMENT (PROGRAMMING REQUEST FOR PRICE QUOTATION) PROGRAM NUMBER 5799-AAW This publication is a supplement to IBM System/360 Operating System: Fortran IV (A Extended) Compiler Program Logic Manual, Order No. LY28-6403. Together these publications provide customer engineers and other technical personnel with information describing the internal organization and operation of the FORTRAN IV (H Extended Plus) compiler. Supplementary Manual, 112 pages SLSS - ORDER NO. SUBSCRIPTION ONLY

1.128-6419

IBM S/360 OPERATING SYSTEM: FULL AMERICAN NATIONAL STANDARD COBOL SUBROUTINE LIBRARY V4 PLM - PROGRAM PRODUCTS 5734-CB2, 5734-LM2 734-LM2

5734-LM2 The Program Logic Manual describes the internal design or logic of the subject program. This manual is intended for persons involved in program maintenance and for system programmers who are altering the program design. Program logic information is not necessary for the operation of the program; therefore, distribution of this publication is limited to persons with maintenance and alteration requirements. Manual, 252 pages SLSS - ORDER NO. SUBSCRIPTION ONLY

LY28-6420

IBM 5/360 OPERATING SYSTEM: FULL AMERICAN NATIONAL STANDARD COBOL COMPILER V4 - PROGRAM LOGIC MANUAL - PROGRAM PRODUCT 5734-CB2 The Program Logic Manual describes the internal design or

Ine Frogram Logic Manual describes the internal design of logic of the subject program. This manual is intended for persons involved in program maintenance and for system programmers who are altering the program design. Program logic information is not necessary for the operation of the program; therefore, distribution of this publication is limited to persons with maintenance and alteration requirements. Manual, 540 pages SLSS - ORDER NO. SUBSCRIPTION ONLY

LY28-6422

-6422 <u>SYSTEM/370 VS BASIC: PROGRAM LOGIC, PROG. PROD. 5748-XX1</u> This publication describes the internal logic and specifications of the IBM System/370 VS BASIC Processor. It is primarily intended for customer engineers and other technical personnel involved in program maintenance. Program logic is not necessary for the use and operation of the System/370 VS BASIC processor; therefore, distribution of this publication is limited to licensees who have the aforementioned requirement. Manual It. Manual

SLSS - ORDER NO. SUBSCRIPTION ONLY

LY28-6423

IBM DOS/VS COBOL COMPILER PROGRAM LOGIC - PROGRAM NUMBER 5746-CB1

 $5746-\overline{CB1}$ This publication describes the internal design of the IBM DOS/VS COBOL Compiler. It is intended for use by persons involved in program support and by system programmers involved in altering the program design for installations requiring such alteration. This publication supplements the compiler listing and its comments, but is not a substitute for them for them.

for them. Effective use of this manual requires an understanding of the IBM Operating System and of the IBM DOS/VS service programs and macro instructions. Knowledge of both IBM DOS/VS COBOL and the IBM Assembler Language is a prerequisite. Reference publications for this information are listed in the preface of this manual. Manual, 542 pages SLSS - ORDER NO. SUBSCRIPTION ONLY

-6424 <u>TEM DOS/VS COBOL SUBROUTINE LIBRARY PROGRAM LOGIC - PROGRAM</u> <u>NUMBER 5746-LM4</u> This publication describes the object-time subroutine library used by the IBM DOS/VS COBOL Compiler. It is intended for use by persons involved in library maintenance and by system programmers involved in altering the library for installations requiring such alteration. This publication supplements the subroutine listings and their comments, but it is not a substitute for them. Effective use of this manual requires an understanding of the IBM operating system and the DOS/VS COBOL and IBM DOS/VS COBOL Compiler. Knowledge of both DOS/VS COBOL and IBM Assembler Language is a prerequisite. Reference publications for this information are listed in the preface of this manual. Manual, 192 pages

Manual, 192 pages SLSS - ORDER NO. SUBSCRIPTION ONLY

LY28-6425

LY28-6424

-6425 <u>IBM 05/VS COBOL SUBROUTINE LIBRARY PROGRAM LOGIC</u> This publication describes the internal design of the IBM 05/VS COBOL library. The manual is intended for use by persons involved in program support and by systems programmers involved in altering the program design for installations requiring such alteration. It supplements the library listing and its comments but is not a substitute for them them. Manual, 304 pages SLSS - ORDER NO. SUBSCRIPTION ONLY

LY28-6486

This publication describes the IBM OS/VS COBOL Compiler.

This publication describes the IBM OS/VS COBOL Compiler. The internal design of the compiler and the object program it produces are discussed. This publication is intended for use by persons involved in program support and by system programmers involved in altering the compilers for installations requiring such alteration. It supplements the compiler listings and its comments, but it is not a Effective use of this manual requires an understanding of the IBM operating system. Knowledge of both IBM OS/VS COBOL and the IBM Assembler Language is a prerequisite. Reference publications for this information are listed in the preface of this manual. Manual, 584 pages SLSS - ORDER NO. SUBSCRIPTION ONLY

GY28-6688

INTERNAL LOGIC MANUAL FOR THE IBM 2947-4 CHECK COLLECTION CONTROLLER SEQUENTIAL ACCESS METHOD - PROGRAM SUPPORT RPQ 888264 - PROGRAM NUMBERS 5799-WAF 5799-WAG This publication describes the internal logic of the Check This publication describes the internal logic of the Check Collection Sequential Access Method (CSAM) program, which contains the data-management macro instructions and services for the IBM 2947 Model 4 Check Collection Controller. CSAM can be used with either the IBM Operating System/360 or the Disk Operating System/360. To explain their differences and similarities, this publication has text introudctions, method of operation diagrams, flowcharts, data-area formats, program organization and descriptions. Program Logic Manual, 66 pages SLSS - ORDER NO. SUBSCRIPTION ONLY

LY28-6761

-6761 <u>OS/MFT, OS/MVT, AND OS/VS DATA SET UTILITIES SUPPORT FOR</u> <u>ASCII: LOGIC MANUAL, FROG. NO. 5734-UT2</u> This publication describes the internal logic of the System/360 Operating System data set utilities that support the American National Standard Code for Information Interchange (ASCII). This support is a program product that permits users to create and maintain both ASCII and EBCDIC data sets even through all System/360 internal operations are in EBCDIC mode. This publication is intended for persons involved in program maintenance, and for system programmers who are altering the program design. The information in this manual is not necessary for the use and operation of the utility programs. Manual 18 not necessary for an and utility programs. Program Product Logic Manual, 252 pages SLSS - ORDER NO. SUBSCRIPTION ONLY

LY28-6766 OS/MVT AND OS/VS2 DATA UTILITIES: COPY, FORMAT, LIST, MERGE: LOGIC MANUAL, PROG. NO. 5734-UT1 The Program Logic Manual describes the internal design or logic of the subject program. This manual is intended for persons involved in program maintenance and for system programmers who are altering the program design. Program logic information is not necessary for the operation of the program; therefore, distribution of this publication is limited to persons with maintenance and alteration requirements. Manual, 394 pages SLSS - ORDER NO. SUBSCRIPTION ONLY

T.Y28-6832

-6832 <u>IBM SYSTEM/360 OS/DOS ITF PROGRAM LOGIC INTRODUCTION AND</u> <u>METHOD OF OPERATION</u> <u>PROGRAM NUMBERS 5734-RC1, 5734-RC3, 5736-RC1, 5736-RC2</u> This publication describes the internal logic of the Interactive Terminal Facility (ITF) that operates under System/360 Operating System (OS) or System/360 Disk Operating System (DOS). It is intended for use by persons involved in program maintenance. Program logic information is not necessary for the use and operation of the ITF; therefore, distribution of this publication is limited to licensees who have the aforementioned requirement. This publication is one section of the ITF program logic manual. Please refer to the Preface for a list of other sections that, together with this one, form the ITF program Product Logic Manual, 66 pages SLSS - ORDER NO. SUBSCRIPTION ONLY

LY28-6833

-6833 IEM SYSTEM/360 OS/DOS ITF PROGRAM LOGIC INITIALIZATION SYSTEM CONTROL, AND SYSTEM SUPPORT PROGRAM LOGIC MANUAL - PROGRAM NUMBERS 5734-RC1, 5734-RC3, 5736-RC1, 5736-RC2 This publication describes the internal logic of the Interactive Terminal Facility (ITF) that operates under System/360 Operating System (OS) or System/360 Disk Operating System (DOS). It is intended for use by persons involved in program maintenance. Program logic information is not necessary for the use and operation of the ITF; therefore, distribution of this publication is limited to licensees who have the aforementioned requirement. This publication is one section of the ITF program logic manual. Please refer to the Preface for a list of other sections that, together with this one, form the ITF program logic manual. Program Product Logic Manual, 270 pages SLSS - ORDER NO. SUBSCRIPTION ONLY

LY28-6834

-6834 <u>IBM SYSTEM/360 OS/DOS ITF PROGRAM LOGIC</u> <u>LANSURGE COMPONENT CONTROLLER</u> <u>PROGRAM LOGIC MANUAL PROGRAM NUMBERS 5734-RC1, 5734-RC3, 5736-RC1, 5736-RC2</u> This publication describes the internal logic of the ITF under OS or DOS for persons involved in program maintenance. It is only one section of the PLM. This third section of the PLM for DOS or OS ITF users should be preceded by LY28-6832 Introduction and Method of Operation, and LY28-6833 Initialization, System Control and System Support Components. For PL/I-only users it should be followed by LY28-6835 and LY28-6837 Language Component and LY28-6840 Index. For BASIC users only substitute LY28-6846 for LY28-6835. Users of both PL/I and BASIC should refer to all four. Program Product Logic Manual, 10 pages SLSS - ORDER NO. SUBSCRIPTION ONLY

LY28-6835

-6835 IEM SYSTEM/360 OS/DOS ITF PL/I PROGRAM LOGIC LANGUAGE COMPONENT: PL/I ROUTINES PROGRAM NUMBERS 5734-RC1, 5736-RC1 This publication describes the internal logic of the Interactive Terminal Facility (ITF) that operates under System/360 Operating System (OS) or System/360 Disk Operating System (DOS). It is intended for use by persons involved in program maintenance. Program logic information is not necessary for the use and operation of the ITF; therefore, distribution of this publication is limited to licensees who have the aforementioned requirement. This publication is one section of the ITF program logic manual. Please refer to the Preface for a list of other sections that, together with this one, form the ITF program Product Logic Manual, 102 pages SLSS - ORDER NO. SUBSCRIPTION ONLY

LY28-6836

-6836 The system/360 OS/DOS ITP PROGRAM LOGIC Option IBM SYSTEM/360 OS/DOS ITP PROGRAM LOGIC Option LANGUAGE COMPONENT: BASIC ROUTINES Program PROGRAM NUMBERS 5736-RC2, 5734-RC3 SLSS This publication describes the internal logic of the Interactive Terminal Facility (ITF) that operates under System/360 Operating Systm (OS) or System/360 Disk Operating SY28-6849 System (DOS). It is intended for use by persons involved OS/VS in program maintenance. Program logic information is not NUMBI necessary for the use and operation of the ITF; therefore, This who have the aforementioned requirement. Opera This publication is one section of the ITF program the a logic manual. Please refer to the Preface for a list of is the other sections that, together with this one, form the ITF Program Product Logic Manual, 170 pages S SLSS - ORDER NO. SUBSCRIPTION ONLY Discussion Interaction is not subscription on the State Sta

LY28-6837

15837 IBM SYSTEM/360 OS/DOS ITF PROGRAM LOGIC LANGUAGE COMPONENT: COMMON ROUTINES AND REPERENCE DATA PROGRAM NUMBERS 5734-RC1, RC3, 5736-RC1, RC2 This publication describes the internal logic of the Interactive Terminal Facility (ITF) that operates under

System/360 Operating System (OS) or System/360 Disk Operating System (DOS). It is intended for use by persons involved in program maintenance. Program logic information is not necessary for the use and operation of the ITF; therefore, distribution of this publication is limited to licensees who have the aforementioned requirement. This publication is one section of the ITF program logic manual. Please refer to the Preface for a list of other sections that, together with this one, form the ITF program logic manual. Program Product Logic Manual, 138 pages SLSS - ORDER NO. SUBSCRIPTION ONLY

LY28-6840

INDEX FOR THE OS/DOS ITF PLM, PROG. NOS. 5734-RC1 AND 3, 5736-RC1 AND 2 This publication is the last section of the OS/DOS ITF Interprogram logic manual. Its preface lists the other sections that will complete the form of PIM required. Index, 16 pages SLSS - ORDER NO. SUBSCRIPTION ONLY

LY28-6842

-6842 <u>IBM SYSTEM/360 OPERATING SYSTEM (TIME SHARING OPTION)</u> INTERACTIVE TERMINAL FACILITY PROGRAM LOGIC INITIALIZATION, SYSTEM CONTROL, AND SYSTEM SUPPORT <u>PROGRAM NUMBERS 5734-RC2, 5734-RC4</u> This publication describes the internal logic of ITF (Interactive Terminal Facility) that operates under System/360 Operating System with TSO (Time Sharing Option). It is intended for use by persons involved in program main-tenance. Program logic information is not necessary for the use and operation of ITF; therefore, distribution of this publication is limited to licensees who have the afore-mentioned requirement. This publication is one section of the ITF program logic manual. Please refer to the preface for a list of other sections that, together with this one, form the ITF program logic manual. Manual, 98 pages SLSS - ORDER NO. SUBSCRIPTION ONLY

LY28-6845 <u>IBM SYSTEM/360 OPERATING SYSTEM (TIME SHARING OPTION)</u> <u>INTERACTIVE TERMINAL FACILITY PROGRAM LOGIC INDEX</u> <u>PROGRAM NUMBERS 5734-RC2, 5734-RC4</u> This publication describes the internal logic of ITF (Interactive Terminal Facility) that operates under System/360 Operating System with TSO (Time Sharing Option). It is intended for use by persons involved in program maintenance. Program logic information is not necessary for the use and operation of ITF; therefore, distribution of this publication is limited to licensees who have the aforementioned requirement. This publication is one section of the ITF program logic

This publication is one section of the ITF program logic manual. Please refer to the Preface for a list of other sections that, together with this one, form the ITF program logic manaul. Program Product, 26 pages SLSS - ORDER NO. SUBSCRIPTION ONLY

LY28-6846

-6846 <u>CODE AND GO FORTRAN PROCESSOR FOR OS & VM/370 (CMS):</u> <u>PROGRAM LOGIC, PROG. NO. 5734-FO1</u> This publication describes the internal logic of the Code and Go FORTRAN IV compiler. Program Logic Manuals are intended for use by IBM customer engineers involved in program maintenance, and by systems programmers involved in altering the program design. Program logic information is not necessary for program operation and use; therefore, distribution of this manual is limited to persons with program maintenance or modification responsibilities. The Code and Go FORTRAN IV compiler is a processing program of the IBM System/360 Operating System. It translates one or more source programs written in the FORTRAN language into System/360 executable machine code and then initiates execution of that code under the Time Sharing Option of the operating system. Frogram Product, 364 pages SLSS - ORDER NO. SUBSCRIPTION ONLY

-6849 OS/VSI RES RTAM AND WORKSTATION SUPPORT LOGIC - PROGRAM NUMBER 5741-SCI-EB This logic manual is written for customer engineers and others who require information regarding the internal operation of RTAM (Remote Terminal Access Method), which is the access method used by RES (Remote Entry Service3); RTAM is the major component of RES. Other components of RES are described when such information is needed for understanding pre

RES. The functions are presented in diagram form (HIPO diagrams) at a relatively high level. The diagrams include reference to labels in the program listing, which is to be used in conjunction with this logic manual. The manual includes description of data areas used by more than one module. Also included are such diagnostic aids as cross references of messages and modules, contents of control bytes for record compression and/or interleaving, and the storage layout of RES components. Manual, 164 pates

SLSS - ORDER NO. SUBSCRIPTION ONLY

LY28-6856

-6856 <u>FORTRAN IV (G1) COMPILER FOR OS & VM/370 (CMS): PROGRAM</u> <u>LOGIC, PROG. NO. 5734-FO2</u> This publication describes the internal logic of the FORTRAN IV (G1) compiler. The FORTRAN IV (G1) compiler, an extended version of FORTRAN IV (G), is adapted to a time sharing as well as a batch environment. It is a program product that operates under the IBM System/360 Operating System. It provides the ability to store object programs and to produce source and object listings storage maps and object decks. In addition, the FORTRAN IV (G1) compiler produces a tense form of output comprised of error messages and compiler statistics, suitable for terminal display. This program logic manual is intended for use by persons involved in program maintenance. Program logic information is not necessary for the use and operation of the FORTRAN (G1) compiler; therefore, distribution of this publication is limited to licensees who have the aforementioned require-ment.

ment.

Program Logic Manual, 248 pages SLSS - ORDER NO. SUBSCRIPTION ONLY

GY30-2011

-2011 OS/MET, OS/MVT, AND OS/VS1: CRJE LOGIC PROG. NO. 360S-RC-551 (MFT/MVT), 5741-SC1-0A (VS1) This publication describes the internal logic of the Conversational Remote Job Entry (CRJE) facility of OS/MFT, OS/MVT, and OS/VS1. CRJE provides Remote Job Entry capability for users at remote keyboard terminals that are connected to an IBM System/360 or IBM System/370 via communications lines. This manual is intended for use by personnel involved in program maintenance and by system programmers who are

in program maintenance and by system programmers who are altering the program design. Program logic information is not necessary for the operation of the programs described. Program Logic Manual, 350 pages SLSS - ORDER NO. SUBSCRIPTION ONLY

SY30-2039

DOSYS <u>TCAM LOGIC - PROGRAM NUMBER 5741-SC1-21</u> This publication describes the internal logic of the OS/VS Telecommunications Access Method (TCAM). The book is intended for IBM programming systems representatives and system engineers who provide program maintenance and who need information on the internal organization and logic of TCAM.

- TCAM. In order to understand the logic of FCAM, the reader must have a general knowledge of OS/VS. In addition, the following prerequisite publications are applicable: 0 OS TCAM Concepts and Facilities, GC30-2022, to gain familiarity with the overall concepts and structure of moth of TCAM.

of TCAM. o OS/VS TCAM Programmer's Guide, GC30-2034, to learn how to construct and modify a TCAM MCP and a TCAM-compatibile application program. The OS/VS1 System Data Areas publication, SY28-0605, and the OS/VS2 System Data Areas publication, SY28-0606, provide corequisite information on system data areas that are used by TCAM. Manual, 470 pages SLSS - ORDER NO. SUBSCRIPTION ONLY

SY30-2049

-2049 OS/VS TCAM LOGIC - PROGRAM NOS. 5741-SC1-21, 5742-SC1-21 5744-AW2 This publication describes the internal logic of the OS/VS Telecommunications Access Method (TCAM). The book is intended for IBM programming systems representatives and system engineers who provide program maintenance and who need information on the internal organization and logic of TCAM. In order to understand the logic of TCAM the reader

TCAM. In order to understand the logic of TCAM, the reader must have a general knowledge of OS/VS. In addition the following prerequisite publications are applicable: o OS TCAM Concepts and Facilities, GC30-2022, to gain familiarity with the overall concepts and structure of TCAM.

- - OS/VS TCAM Programmer's Guide, GC30-2044, to construct and modify a TCAM message control program and a TCAM compatible application

program and a TCAM compatible application program. The OS/VSI System Data Areas publication, SY28-0605, and the OS/VS2 Data Areas publications, SB28-0606, provide corequisite information on System data areas that are used by TCAM. Manual, 800 pages SLSS - ORDER NO. SUBSCRIPTION ONLY

o

SY30-2059

-2059 <u>OS/VS TCAM LOGIC</u> This publication describes the internal logic of the OS/VS Telecommunications Access Method (TCAM). It is intended for IBM programming systems representatives and system engineers who provide program maintenance and who need information on the internal organization and logic of a TCAM system operating in a multiple virtual memory environment. In order to understand the logic of TCAM, the reader must have a genral knowledge of OS/VS. In addition, the following prerequisite publications are applicable: 28

OS TCAM Concepts and Facilities, GC30-2022, to gain familiarity with the overall concepts and structure

familiarity with the overall concepts and structure of TCAM.
OS/VS TCAM Programmer's Guide, GC30-2044, to construct and modify a TCAM message control program and a TCAM compatible application program.
The OS/VS1 System Data Areas publication, SY28-0605, and the OS/VS2 Data Areas publication, SY28-0606, provide corequisite information on system data areas used by TCAM.
Manual, 874 pages
SLSS - ORDER NO. SUBSCRIPTION ONLY

SY30-2069

-2069 <u>OS/VS1 TCAM LOGIC, LEVEL 8</u> The Level 8 OS/VS1 TCAM PLM consists of Level 5 OS/VS TCAM plus the changes necessary to incorporate VTAM (Level 7) and the 3600 Finance Communication System (Level 8). Most of the data areas included in the OS/VS PLMs have been omitted, and data areas included in the OS/VS PLMs have been omitted, and data areas included in the OS/VS PLMs have been omitted, have been omitted from Appendix A except for the SYS1.MACLIB library. New HIPO diagrams and new message information have library. New HIPO diagrams and new been added. Manual, 668 pages SLSS - ORDER NO. SUBSCRIPTION ONLY

GY30-3000

-3000 IBM 3735 PROGRAMMABLE BUFFERED TERMINAL FORM DESCRIPTION MACRO INSTRUCTIONS AND FORM DESCIPTION UTILITY PROGRAM LOGIC MANUAL (OS, DOS, AND VS SYSTEMS) This publication describes the internal logic of the OS and DOS programming support for the IBM 3735 Programmable Buffered Terminal. The 3735 programming support includes both Form Description (FD) macro instructions and Form description utility programs to provide the operating environment for applications using preprinted (fixed-format) forms and bacto processing. This publication is intended for IBM programming systems representatives who maintain the 3735 programming support and for customer system programmers who modify that support, the reader must have a general understanding of OS or DOS and of the macro language facility of the assembler. Program Logic Manual, 180 pages SLSS - ORDER NO. SUBSCRIPTION ONLY

T.Y30-3004

Source States and Stat Documentation is divided into three sections:

Section 1 - General description of the Special Stop Line Control PRPQ (P85007).

Section 2 - Information relating to areas of the Emulation Program Generation Manual, GC30-3002-1, that are affected by Special Start-Stop Line Control support.

Section 3 - Information relating to areas of the Emulation Program PLM, SY30-3001-0, that are affected by Special Start-Stop Line Control Support. Manual, 30 pages SLSS - ORDER NO. SUBSCRIPTION ONLY

LY30-3005

-3005
<u>GENERATION AND LOGIC MANUAL FOR PROGRAMMING RPO P85004,</u> <u>SIX BIT TRANSCODE FOR IEM 3705 EMULATION PROGRAM</u> <u>FROGRAM NO. 5799-AGA</u> This document contains information reflecting changes to the current version of the Emulation Program, VIM2, required for support of Six Bit Transcode, PRQ P85004. The document is intended for analysts and programmers responsible for the generation and maintenance of the Emulation Program, and for IBM system engineers and field engineers. These changes affect only the method employed in converting transmitted or received data, rather than the actual functions performed by the Emulation Program. Consequently, only a few changes to the EP PLM, SY30-3001, and EP Generation Manual, GC30-3002, are necessitated by this PRPQ. Only the areas affected by the changes are included in this document. Documentation is divided into three section: Section 1. General description of the Six Bit Transcode PRPQ (FS6004)
Section 3. Information relating to areas of the Emulation Program PLM, SY30-3001, that are affected by Six Bit Transcode support.
Section 3. Information relating to areas of the Emulation Program PLM, SY30-3001, that are affected by Six Bit Transcode support.
Manual, 20 pages Manual, 20 pages SLSS - ORDER NO. SUBSCRIPTION ONLY

SY30-3006 <u>IBM 3705 EMULATION PROGRAM GENERATION AND LOGIC MANUAL FOR</u> <u>PROGRAM SUPPORT FOR HARDWARE RPQ M26099 SARRE LINE CONTROL</u> Contains information reflecting changes to the current version of the Emulation Program, V1M2, required for support of airlines (SABRE) line control PSHRPQ P85000. It is

286

intended for analysts and programmers responsible for the generation and maintenance of the Emulation Program, and for IBM systems engineers and field engineers. It is assumed that the reader has a conceptual knowledge of the current Emulation Program and of the Airlines Line Control supported by RPQs for the 2703 Transmission Control Unit. Documentation is divided into three sections: Section 1 - General description of the Airlines Line Control (ALC) PSHRPQ P85000.

Section 2 - Information relating to areas of the Emulation Program Generation and Utilities Guide and Reference Manual, GC30-3002, that are affected by Airlines Line Control support.

Section 3 - Information relating to areas of the Emulation Program PLM, SY30-3001, that are affected by Airlines Program PLM, SY30-3001, that are affected by Airlines Line Control support. Manual, 74 pages SLSS - ORDER NO. SUBSCRIPTION ONLY

SY30-3007

IBM 3704 AND 3705 COMMUNICATIONS CONTROLLERS NETWORK CONTROL PROG/VS LOGIC MANUAL A Program Logic Manual describes the internal design or A Program Logic Manual describes the internal design of logic of the subject program. These manuals are intended for persons involved in program maintenance and system programmers who are altering the program design. Program logic information is not necessary for the operation of the program; therefore, distribution of these publications should be limited to persons with maintenance and alteration requirements. Manual

SLSS - ORDER NO. SUBSCRIPTION ONLY

LY30-3009

-3009 IBM 3705 EMULATION PROGRAM GENERATION AND LOGIC MANUAL FOR PROGRAMMING RPQ P85005, SPECIAL SYNCHRONOUS LINE CONTROL PROGRAM NO. 5799-AFY This document describes the changes made to the IBM 3705 Emulation Program for programming RPQ P85005, Special Synchronous Line Control. This PRPQ emulates the Inter-Processor Communications Adapter (IPCA) feature of the IBM 2701 (RPQ M24802) and the cyclic checking feature of the 2701 with IPCA (RPQ M25697). The document gives general information about the PRPQ and specific information about specifying the PRPQ during EP generation and about the internal logic of the PRPQ. It also summarizes the functions of a hardware RPP required if certain features of the PRPQ are selected and describes in detail the commands and control characters used with the PRPQ. PRPQ.

PRPQ. This document supplements the information in the IBM 3704 and 3705 Communications Controllers Emulation Program Generation and Utilities, Controller Emulation Program, Program Logic Manual (SY30-3001). It is intended for analysts and programmers responsible for the generation and maintenance of the Emulation Program, and for IBM systems engineers and customer engineers. Manual, 50 pages SLSS - ORDER NO. SUBSCRIPTION ONLY

LY30-3010

-3010 <u>3704 § 3705 EMULATION PROGRAM GENERATION § LOGIC MANUAL FOR</u> <u>PROGRAMMING RPQ P85003 USASCII TRANSPARENCY BSC LINE CONTROL</u> <u>PROGRAM NUMBER 5799-AFZ</u> This document reflects the changes made to the IBM 3705 Emulation Programs for support of PRPQ P85003, USASCII Transparency BSC Line Control. It is intended for analysts and programmers responsible for the generation and maintenance of the Emulation Program and for IBM systems engineers and customer engineers.

maintenance of the Emulation Frogram and for IBM systems engineers and customer engineers. The document contains three types of information: (1) a general description of the PRPQ's functions; (2) information necessary to generate the PRPQ into an Emulation Program; and (3) modifications to the internal logic of the Emulation Program required by the PRPQ.

Manual, 20 pages SLSS - ORDER NO. SUBSCRIPTION ONLY

GY30-3012

This handbook was formerly titled IBM 3704 and 3705 Data This handbook was formerly titled IBM 3704 and 3705 Data Areas SY30-3008. The handbook contains detailed information about the Network Control Program and Emulation Program data areas. It also contains debug and reference information such as command codes, abend codes, responses, MDR record formats, etc. Manual, 3-3/4 Manual, 3-3/4 x 6-3/4 inches, 200 pages SLSS - ORDER NO. SUBSCRIPTION ONLY

SY30-3013 IBM 3704 AND 3705 COMMUNICATIONS CONTROLLER NETWORK CONTROL PROGRAM/VTAM PROGRAM LOGIC MANUAL This publication covers the internal logic of the IBM 3704 and 3705 Communications Controllers, Network Control Pro-gram/VS (NCP/VS), Version 3. Version 3 of the NCP operates under OS/VS VTAM and DOS VTAM. This PLM is designed to supplement the program listings for the NCP and to make access to the information in the listings easier. The NCP/VS PLM is directed to the IBM program support 287 LY33

representatives and system engineers who provide program maintenance and who need information on the internal organ-ization and logic of the NCP. Manual, 600 pages SLSS - ORDER NO. SUBSCRIPTION ONLY

SY30-3014 <u>IBM 3705 EMULATION PROGRAM GENERATION AND LOGIC</u> <u>MANUAL FOR RPO 859663, PLOTTER ADAPTER - PSHRPO P85008 -</u> <u>PROG. NO. 5799-WFA</u> This document contains information necessary to generate and use the Plotter Adapter Program (PSHRPQ P85008) for the IBM 3705 Emulation Program. This program, for use with RPQ 858663, provides for the attachment of IBM 1627 and/or CALCOMP 500,600, and 700 series plotters to the 3705. This manual is intended for analysis and programmers responsible for generation and maintenance of the Emulation Program and for IBM system engineers and IBM customer engineers. engineers. engineers. This document is intended to be used with the IEM 3704 and 3705 Communication Controllers Emulation Program Generation and Utilities, Guide and Reference Manual (GC30-3002) and the IEM 3704 and 3705 Communications Controllers Emulation Program Generation and Utilities, Guide and Reference Manual (GC30-3002) and the IEM 3704 and 3705 Communications Controllers Emulation Program, Program Logic Manual (GC30-301) Manual (SY30-3001). •gPRL7-6N-17

Manual, 30 pages SLSS - ORDER NO. SUBSCRIPTION ONLY

LY30-3016

1016 IBM 3705 EMULATION PROGRAM GENERATION AND LOGIC MANUAL FOR PROGRAMMING RPO P85015, VIRTUAL 50 LINE SUPPORT - PROG. NO. 5799-AKQ This document contains information reflecting changes to the

This document contains information reflecting changes to the IBM 3705 Emulation Program, version 2 modification 2, required for Virtual 50 Line Support, PRPQ P85015 (Program Number 5799-AKQ). This PRPQ allows the attachment of up to six high-speed Binary Synchronous Communication lines to the IBM 3705 Communications Controller.

IBM 3705 Communications Controller. This document is intended for analysts and programmers responsible for the generation and maintenance of the Emulation Program, and for IBM systems engineers and field engineers. The reader should have a conceptual knowledge of the current Emulation Program. The document is divided into three sections: o Section 1 is a general description of Virtual 50 concepts

- concepts. Section 2 contains the information needed to generate the Virtual 50 PRPQ into the Emulation o
- Program. Section 3 describes the program logic of the Virtual 50 PRPQ.
- Logic Manual, 20 pages SLSS ORDER NO. SUBSCRIPTION ONLY

LY30-3023

-3023 IBM 3704 AND 3705 EMULATION PROGRAM GENERATION AND LOGIC MANUAL FOR PROGRAMMING RPO P85010, TELEGRAPH FULL - DUPLEX LINE CONTROL - PROG. NO. 5799-AGN This document describes the Telegraph Full-Duplex Line Control Programming RPQ for the IBM 3704 and 3705 Communications Controllers Emulation Program. The PRPQ provides support of duplex line control for four telegraph Terminals: The manual is intended for analysts and programmers responsible for generation and maintenance of the Emulation Program and for IBM system engineers and IBM customer engineers.

This document contains three types of information: o Information needed to generate the PRPQ into an

- o Information needed to generate the PRP2 into an Emulation Program.
 o Information about the internal logic of the PRP2.
 o Information about the line control used for each of four terminal types supported by the PRP2.
 Prerequisites for this manual are:
 IBM 3704 and 3705 Communications Controllers Emulation

IBM 3704 and 3705 communications Controllers Emulation Program Generation and Utilities, Guide and Reference Manual (GC30-3002). IBM 3704 and 3705 communications Controllers Emulation Program, Program Logic Manual (SY30-3001). Manual, 30 pages SLSS - ORDER NO. SUBSCRIPTION ONLY

GY33-6003

-6003 <u>PL/I LANGUAGE SPECIFICATIONS</u> This publication is the IBM description of the PL/I language. It does not describe any implementation; nor does it imply that any of the language described has been implemented or will be implemented by IBM. The publication is intended for the use of implementers and programming language designers. Language Specifications Manual, 243 pages SLSS - ORDER NO. SUBSCRIPTION ONLY

LY33-6007

OS <u>PL/I OPTIMIZING COMPILER: PROGRAM LOGIC MANUAL</u> <u>PROGRAM NUMBER 5734-PL1</u> The internal design of the OS PL/I Optimizing Compiler is described in this manual, which is written for use by

programmers responsible for maintenance of the compiler. The manual is intended primarily as a guide to analysis of the program listings by people who are generally familiar with the compiler. However, overall and component descriptions are provided for use by readers who have no prior knowledge of the compiler design. Program Logic Manual, 752 pages SLSS - ORDER NO. SUBSCRIPTION ONLY ົດf

LY33-6008

-6008 <u>SYSTEM/360 OPERATING SYSTEM PL/I RESIDENT LIBRARY:</u> <u>PROGRAM LOGIC MANUAL - PROGRAM NUMBER 5734-LM4</u> The OS PL/I Resident Library consists of standard subroutines that are link-edited with object programs generated by the OS Optimizing Compiler. The library is used in program management, input/output, conversion, and interlanguage communication, and also includes many computational subroutines. This oublication is interded primaily for the browned.

computational subroutines. This publication is intended primarily for use by programmers concerned with the maintenance of the resident library. It summarizes, under functional headings, the internal logic of the library subroutines, and gives brief details of the relationships between them. Manual, 388 pages SLSS - ORDER NO. SUBSCRIPTION ONLY

LY33-6009

-6009 <u>OS PL/I TRANSIENT LIBRARY: PROGRAM LOGIC MANUAL</u> <u>PROGRAM NUMBER 5734-LM5</u> The OS PL/I Transient Library consists of standard subroutines that are loaded during execution of programs compiled by the OS PL/I Optimizing Compiler or the OS PL/I Checkout Compiler. These subroutines are used in error handling, program management, and input/output to provide storage dumps. This publication is intended primarily for use by programmers concerned with maintenance of the transient library. It summarizes, under functional headings, the

programmers concerned with maintenance of the transient library. It summarizes, under functional headings, the internal logic of the library subroutines and gives brief details of the relationships between them. Manual, 328 pages SLSS - ORDER NO. SUBSCRIPTION ONLY

LY33-6010

DOS PL/1 OPTIMIZING COMPILER: PROGRAM LOGIC PROGRAM PRODUCT 5736-PL1

5736-PL1 The internal design of the DOS PL/1 Optimizing Compiler is described in this manual, which is written for use by programmers responsible for maintenance of the compiler. The manual is intended primarily as a guide to analysis of the program listings by people who are generally familiar with the compiler. However, overall and component descriptions are provided for use by readers who have no prior knowledge of the compiler design. Manual, 736 pages SLSS - ORDER NO. SUBSCRIPTION ONLY

LY33-6011

-6011 DOS PL/1 RESIDENT LIBRARY: PROGRAM LOGIC MANUAL PROGRAM NUMBER 5736-LM4 The DOS/PLI Resident Library consists of standard subroutines that are link-edited with object programs generated by the DOS Optimizing Compiler. The library is used in program management, input/output, conversion, and interlanguage communication, and also includes many computational subroutines. This publication is intended primarily for use by programmers concerned with the maintenance of the resident library. It summarizes, under functional headings, the internal logic of the library subroutines, and gives brief details of the relationships between them. Manual, 8-1/2 x 11 inches, 310 pages SLSS - ORDER NO. SUBSCRIPTION ONLY

LY33-6012

-6012 <u>DOS PL/I TRANSIENT LIBRARY - PROGRAM LOGIC MANUAL</u> <u>PROGRAM NUMBER 5736-LM5</u> The DOS PL/1 Transient Library consists of standard subroutines that are loaded during execution of programs compiled by the DOS PL/1 Optimizing Compiler. These subroutines are used in error handling, program management, and input/output, and to provide storage dumps. This publication is intended primarily for use by programmers concerned with the maintenance of the transient library. It summarizes, under functional headings, the internal logic of the library subroutines, and gives brief details of the relationships between them. Manual, 8-1/2 x 11 inches, 152 pages SLSS - ORDER NO. SUBSCRIPTION ONLY

LY33-6013

-6013 <u>OS PL/I CHECKOUT COMPILER: PROGRAM LOGIC VOLUME 1 OF 2,</u> <u>PROGRAM NUMBER 5734-PL2</u> This two-volume manual describes the internal logic of the OS PL/I Checkout compiler. The checkout compiler. The checkout compiler consists of a translator program and an interpreter program. The translator converts PL/I source programs into instructions in an intermediate code. The interpreter achieves the effect of object-time execution of the orded instructions. of the coded instructions. This volume contains a functional description of

translation and the logic of the interpretation process. It does not describe the dynamic aspects of interpretation (which are discussed in OS FL/I Checkout Compiler: Execution Logic, Order No. SC33-0032), or the internal logic of the library subroutines (which are discussed in Volume 2 of this manual, Order No. LY33-6014). It is primarily intended for use by programmers who are responsible for maintenance of the compiler, or who wish to understand program design understand program design. SRL Manual, 764 pages SLSS - ORDER NO. SUBSCRIPTION ONLY

LY33-6014

-6014 <u>SYSTEM/360</u> OPERATING <u>SYSTEM PL/I CHECKOUT COMPILER</u> <u>PROGRAM LOGIC, VOLUME 2 OF 2 - PROGRAM NUMBER 5734-PL2</u> This volume summarizes, under functional headings, the internal logic of the library subroutines, and gives brief details of the relationships between them. The library is used in program management, input/output, conversion, and interlanguage communications, and also includes many computational subroutines includes many computational subroutines. Manual, 380 pages SLSS - ORDER NO. SUBSCRIPTION ONLY

SY33-7008

-7008 1401/1440/1460 DOS EMULATOR ON SYSTEM/370: LOGIC, PROG. NOS. 370M-EU-490 (DOS), 5745-SC-EML (DOS/VS) This publication describes the organization and logic of the program that emulates the 1401, 1440, and 1460 on the System/370 Models 135, 145, 155. Manual, 342 pages SLSS - ORDER NO. SUBSCRIPTION ONLY

SY33-7009

-7009 <u>1410/7010 DOS EMULATOR ON SYSTEM/370 LOGIC, PROG. NOS.</u> <u>370N-EU-490 (DOS), 5745-SC-EML (DOS/VS)</u> This publication describes the internal logic of the 1410/7010 Emulator Program for the System/370 Models 145 and 155, using the System/360 Disk Operating System. The emulator program is a problem program executed under control of the System/360 Disk Operating System. The emulator program and the appropriate compatibility feature (#4458 for Model 145, #3950 for Model 155) execute 1410/7010 programs on these System/370 models. Major topics in this publication are the logic of the emulator program, the functions of the compatibility features, and the logic of the tape formatting programs used with the emulator. The publication is written to meet the needs of the IBM customer engineer who must maintain the program. Manual, 292 pages SLSS - ORDER NO. SUBSCRIPTION ONLY</u>

SY33-7010

-7010 <u>MODEL 20 EMULATOR ON SYSTEM/370 USING DOS AND DOS/VS</u> <u>LOGIC - PROG. NOS. 370N-IC-002 AND 5745-SC-E20</u> Volume 1 of this manual describes the internal logic of the IBM System/370 Models 115, 125, and 135. The emulator is a problem program that operates under the control of DOS or DOS/VS. IBM Compatibility Feature #7520 must be installed on the System/370. Volume 2 of this manual describes the internal logic of the data interchange program. The data interchange program converts files in Model 20 emulator format to files accessible by DOS/VS programs, and vice versa. It does not use the compatibility feature, and can therefore run on any System/370 model. This publication is intended to be a reference manual for those responsible for emulator program maintenance.

Assumed is familiarity with the System/360 Model 20 and DOS or DOS/VS.

Manual SLSS ~ ORDER NO. SUBSCRIPTION ONLY

SY33-7015

-7015 DOS TO OS/VS EMULATOR: LOGIC, PROG. NO. 5744-AS1 This publication describes the internal logic of the DOS Emulator Program under OS/VS1 and OS/VS2. The emulator is a combination of a software program and the DOS Compatibility Feature. The relationship of the program logic to that of the Compatibility Feature is described. This publication has been written to serve as a guide to and for use with the program listing. It is intended for programmers involved in program maintenance and system programmers involved in program design. Note: (DOS to OS Emulator-Logic, GY26-3741 is now obsolete) use GY33-7018 for DOS Emulator under OS. Manual, 576 pages Manual, 576 pages SLSS - ORDER NO. SUBSCRIPTION ONLY

SY33-7016

-7016 <u>1401/1440/1460 OS/VS EMULATOR ON SYSTEM/370, LOGIC - PROG.</u> <u>NO. 5744-AH1</u> This manual describes the internal logic of the IBM 1401/1440/1460 Emulator Program for the IBM System/370 Models 135/145/155/155-II/158. The emulator program runs as a problem program under the OS/VS1 and OS/VS2 control programs, and executes object programs written for the IBM 1401, 1440 and 1460 Data Processing Systems (the Model 135 must be equipped with IBM Compatibility Feature #4457; the

288

Model 145 with IBM Compatibility Feature #4457 or #4458; theLY33-8038Model 155 with IBM Compatibility Feature #3950).D05/1Described in this manual are the logic of the emulatorD05/2program, the inter-relationships of the smulator program,
the compatibility feature, and the operating system, and the
logic of the tape and disk formatting programs used in con-
unction with the emulator.
This manual is intended to be a reference manual for
those responsible for emulator program maintenance. Assumed
is familiarity with the IBM 1401/1440/1460 Data Processing
Systems and with the appropriate OS control program.
SLSSManual, 320 pagesSLSS - ORDER NO. SUBSCRIPTION ONLYLY33-8039

SY33-7017

-7017 <u>1410/7010</u> OS/VS EMULATOR ON SYSTEM/370 - LOGIC, PROG. NO. <u>5744-AG1</u> This manual describes the internal logic of the IBM 1410/7010 Emulator Program for the IBM System/370 Models 145, 155-II and 158. The emulator runs as a problem program under the OS/VS1 and OS/VS2 control programs, and executes object programs written for the IBM 1410 and 7010 Data Processing Systems (the Model 145 must be equipped with IBM Compatibility Feature #4457 or #4458; the Models 155-II and 158 with IBM Compatibility Feature #3950). Described in this manual are the logic of the emulator program, the inter-relationships of the emulator program, the compatibility feature, and the operating system, and the logic of the tape and disk formatting programs used in con-junction with the emulator. This manual is intended to be reference manual for those responsible for emulator program maintenance. Assumed is familiarity with the IBM 1410/7010 Data Processing Systems and with the appropriate OS control program. Manual, 312 pages SLSS - ORDER NO. SUBSCRIPTION ONLY

Manual, 312 pages SLSS - ORDER NO. SUBSCRIPTION ONLY

GY33-7018

-7018. <u>DOS TO OS EMULATOR - LOGIC PROGRAM NUMBER 360C-EU-738</u> This publication describes the internal logic of the DOS Emulator Program under OS/MFT and OS/MVT. The emulator is a combination of a software program and the DOS Compatibility Feature. The relationship of the program logic to that of the Compatibility Feature is described. This publication has been written to serve as a guide to and for use with program listing. It is intended for programmers involved in program maintenance and system programmers who are altering the program design. (DOS to OS Emulator-Logic, GY20-3741 is now obsolete) Use SY33-7015 for DOS Emulation under OS/VS.

Manual SLSS - ORDER NO. SUBSCRIPTION ONLY

GY33-7019

-7019 <u>1401/1440/1460</u> <u>OS/MFT AND OS/MVT EMULATOR</u> <u>ON SYSTEM/370</u> -<u>LOGIC, PROG. NO. 360C-EU-735</u> This manual describes the internal logic of the IBM 1401/1440/1460 Emulator Program for the IBM System/370 Models 135/145/155. The emulator program runs as a problem program under the OS/MFT and OS/MVT control programs, and executes object programs written for the IBM 1401, 1440 and 1460 Data Processing Systems (the Model 135 must be equipped with IBM Compatibility Feature #4457; the Model 145 with IBM Compatibility Feature #4457 or #4458; the Model 155 with IBM Compatibility Feature #3950). Described in this manual are the logic of the emulator program, the inter-relationships of the emulator program,

Described in this manual are the logic of the emulator program, the inter-relationships of the emulator program, the compatibility feature, and the operating system, and the logic of the tape and disk formatting programs used in con-junction with the emulator. This manual is intended to be a reference manual for those responsible for emulator program maintenance. Assumed is familiarity with the IBM 1401/1440/1460 Data Processing Systems and with the appropriate OS control program. Manual, 300 pages SLSS - ORDER NO. SUBSCRIPTION ONLY

GY33-7020

-7020 <u>1410/7010 OS/MFT AND OS/MVT EMULATOR ON SYSTEM/370 LOGIC</u> <u>PROS. NO. 360C-EU-736</u> This manual describes the internal logic of the IBM 1410/7010 Emulator Program for the IBM System/370 Models 145, 155 155-II and 158. The emulator runs as a problem program under the OS/MFT and OS/MVT control programs, and executes object programs written for the IBM 1410 and 7010 Data Processing Systems (the Model 145 must be equipped with IBM Compatibility Feature #4457 for #4458; the Models 155, 155-II and 158 with IBM Compatibility Feature #3950). Described in this manual are the logic of the emulator program; the interrelationships of the emulator program, the compatibility feature, and the operating system; and the logic of the tape and disk formatting programs used in conjunction with the emulator. this manual is intended to be a reference manual for those responsible for emulator program maintenance. Assumed is familiarity with the IBM 1410/7010 Data Processing Systems and with the appropriate OS control program. Manual, 312 pages SLSS - ORDER NO. SUBSCRIPTION ONLY

GY33

-8038 <u>DOS/VS SORT/MERGE LOGIC - PROGRAM NUMBER 5746-SM1</u> This manual aids Programming Systems representatives and system programmers involved in maintenance circumvent and/or fix faults in the DOS/VS Sort/Merge (5746-SM1). It describes the structure, logic and operation of the sort/merge by means of method-of-operation diagrams, module descriptions, data area descriptions, and various cross-reference tables. Manual, 135 pages SLSS - ORDER NO. SUBSCRIPTION ONLY

LY33-8039

-B039 <u>DOS SORT/MERGE PROGRAM LOGIC MANUAL</u> <u>PROGRAM NUMBER 5743-SM1</u> This manual is a guide to the internal organization and logic of program no. 5743-SM1, intended for customer engineers. Describes program capabilities and system environment, techniques used by the program, and specific program components (using flowcharts). Also includes such aida as: aids as: Microfiche directory 0

- Microfiche directory Table Layouts Register contents at entry to modules Error-message module cross-reference tables Control statement formats ο
- o
- 0

o Summary of program exits The user should be familiar with the Disk Operating System service programs, assembler language, macro instructions, and sort/merge program specifications. Manual, 316 pages SLSS - ORDER NO. SUBSCRIPTION ONLY

SY33-8041

-8041 <u>OS/VS - VM/370 ASSEMBLER LOGIC COMPONENT NOS</u> <u>5749-, 5741-, 5742-, and 5752-SCI-03</u> This program logic manual is written for customer engineers and programmers maintaining the OS/VS - VM/370 assembler. The manual describes the structure, logic, and operation of the assembler. Method of operation diagrams highlight the inputs, processing, and outputs of the assembler functions. The diagrams are accompanied by text describing the functions in more detail and cross-references to the program elements that perform the functions. Detailed charts show how the assembler phases use main storage and the flow of control and data between the assembler phases. The manual also contains layouts of data areas, information designed to be helpful in debugging and information about error message origin, macro and copy code usage, meta text flags, internal operation codes, entry points and EXTRN symbols, record formats, and the internal character set.

Prerequisite Publications:

OS/VS - DOS/VS - VM/370 Assembler Language, OS/VS - DOS/VS - VM/370 Assembler Language, Order No. GC33-4010 IBM System/370 Principles of Operation, Order No. GA22-7000 IBM System/360 Principles of Operation, Order No. GA22-6621 OS/VS - VM/370 Assembler Programmer's Guide, Order No. GC33-4021 Manual, 276 pages SLSS - ORDER NO. SUBSCRIPTION ONLY

LY33-8042

-8042 <u>OS/VS SORT/MERGE LOGIC _ PROG. PROD. 5740-SM1</u> Describes the functions of the OS/VS Sort/Merge Program Product, including method of operation, program organization directories of program components, data areas, and techniques used by the program. Diagnostic aids include tables showing the origin of program messages, a description of the program's debugging aids and formatted dumps, and some simple bypasses. Manual, 226 pages SLSS - ORDER NO. SUBSCRIPTION ONLY

G¥33-8532

-8532 <u>DOS VERSION 4 LOGICAL TRANSIENTS, LOGIC - PROG. 370N-CL-453</u> This reference publication describes the internal logic of the IBM Disk Operating System, Logical Transient Programs. It is for persons involved in program maintenance and for system programmers who are altering the program design. Program logic information is not needed for normal operation of these programs. This publication is a supplement to the program listing. Ffortive use of this manual requires an understanding

program listing. Effective use of this manual requires an understanding of IBM System/370 operation and of IBM Disk Operating System Version 4 control and service programs, macro instructions, and operating procedures. Reference publications for this information are listed in the preface. Manual, 260 pages SLSS - ORDER NO. SUBSCRIPTION ONLY

G¥33-8533

-8533 <u>INTRODUCTION TO DOS VERSION 4 LOGIC - PROGRAM</u> <u>NUMMER 370N-CL-453</u> This reference publication gives an overall view of the Disk Operating System (DOS), and it briefly describes the associated control and service programs. It is intended for persons who are involved in program maintenance and for system programmers who are altering the

program design. Program logic information is not needed for normal use or operation of the system control program. This manual is designed to introduce and to cross-reference the six companion PLMs of the Disk Operating System. These associated PLMs are listed in the Preface of

this manual.

this manual. For titles and abstracts of other associated publications, see the IBM System/360 and System/370 Bibliography, GA22-6822. Manual, 52 pages SLSS - ORDER NO. SUBSCRIPTION ONLY

GY33-8534

-8534 <u>DOS VERSION 4</u> <u>SUPERVISOR AND RELATED TRANSIENTS - PROGRAM</u> <u>LOGIC MANUAL - PROGRAM NUMBER 370N-CL-453</u> This reference publication describes the internal logic of the IBM Disk Operating System, Supervisor and Physical and Recovery Transients Programs. It is for persons involved in program maintenance and for system programmers altering the program design. Program logic information is not needed for normal operation of these programs. This publication is a supplement to the program listing. Effective use of this manual requires an understanding of IBM System/370 operation and of IBM Disk Operating System Version 4 control and service programs, macro instructions, and operating procedures. Reference publications for this information are listed in the Preface of this manual. Manual, 472 pages SLSS - ORDER NO. SUBSCRIPTION ONLY</u>

GY33-8537

-8537 DOS VERSION 4 SYSTEM SERVICE PROGRAMS - PROGRAM LOGIC, PROG. NO. 370N-CL-453 This reference publication describes the internal logic of supervisor-interrelated service programs of the IBM Disk Operating System. This manual is intended for persons involved in program maintenance and for system programmers altering the program design. Program logic information is not needed for normal use or operation of the system control program. It is designed as a supplement to the program listing. Its effective use requires an understanding of the IBM System/370 operation and of the IBM Disk Operating System control and Service programs, macro instructions, and operating procedures. Reference publications for this information are listed in the preface of this manual. Manual, 208 pages SLSS - ORDER NO. SUBSCRIPTION ONLY

GY33-8538

-8538 <u>DOS VERSION 4 LINKAGE EDITOR MANUAL - PROGRAM</u> <u>LOGIC, PROG. NO. 370N-CL-453</u> This publication describes the internal logic of the IBM Disk Operating System linkage editor program. It is intended for use by persons involved in program maintenance and by system programmers who are altering the program design. Program logic information is not needed for normal operation of the linkage editor program. It is a supplement to the program listing. Effective use of this manual requires an understanding of IBM System/370 operation and of IBM Disk Operating System control and service programs, macro instructions, and operating procedures.

control and service programs, macro instructions, and operating procedures. For titles and abstracts of other associates publications, see the IBM System/360 and System/370 Bibliography, GA22-6822. Manual, 96 pages SLSS - ORDER NO. SUBSCRIPTION ONLY

GY33-8539

-8539 <u>SYSTEM/370 DOS VERSION 4 LIBRARIAN-PROGRAM LOGIC MANUAL _</u> <u>PROGRAM NUMBER 370N-CL-453</u> This reference publication describes the internal logic of the IBM Disk Operating System, Librarian Maintenance and Service Programs. Persons involved in program maintenance and system programmers should use this manual when altering the program design. Program logic information is not needed for normal operation of the librarian programs, but is to be used as a supplement to the program listing. Effective use of this manual requires an understanding of IBM System/370 operation and of IBM Disk Operating System control and service programs, macro instructions, and operating procedures. Reference publications for this information are listed in the Preface of this manual. Titles and abstrancts of other related publications are listed in the IBM System/360 and System/370 Bibliography, GA22-6822. Manual, 316 pages SLSS - ORDER NO. SUBSCRIPTION ONLY

GY33-8542

-8542 DOS VER. 4 IPL AND JCL LOGIC - PROG. NO. 370N-CL-453 This reference publication describes the internal logic of the IBM Operating System, Initial Program Load (IPL) and Job Conrol Programs. It is intended for use by persons involved in program maintenance and by system programmers who are altering the program design. Program logic information is not needed for normal operation of the IPL and Job Control Programs. It is designed to be used as a supplement to the program listing. Effective use of this manual requires an understanding of IBM System/370 operation and of the IBM Disk Operating System control and service programs, macro instructions, and 22

290

operating procedures. Reference publications for this information are listed in the Preface of this manual. For titles and abstracts of other associated publications, see the IBM System/360 and System/370 Bibliography, GA22-6822. Manual, 268 pages SLSS - ORDER NO. SUBSCRIPTION ONLY

GY33-8543

-8543 DOS VERSION 4 LIOCS INTRODUCTION VOLUME 1 - PROGRAM LOGIC MANUAL - PROGRAM NUMBERS 370N-CL-453, 370N-IO-454, 370N-IO-455, -456, -457, -458, -477, -478 This reference publication is one of four Program Logic Manuals that describe the internal logic of the Logical IOCS (Input-Output Control System) programs for the IBM Disk Operating System. The four related Program Logic Manuals are: are: are: Volume 1: Introduction, GY33-8543. Volume 2: SAM for Unit Record, Magnetic Tape, and Device Independent Files, GY33-8544. Volume 3: SAM and DAM for DASD, GY33-8545. Volume 4: ISAM, GY33-8546. This manual is intended for persons involved in program maintenance and for system programmers who are altering the program design. cne program design. Program logic information is not necessary for the operation of the programs described. Effective use of this publication requires an under-standing of IBM System/370 operation and the Disk Operating System Assembler language and its associated macro definition language System Assembler language and its associated macro definition language. R definition language. Reference publications for this information are listed in the Preface. For a list of associated publications and their abstrancts, see IBM System/360 and System/370 Bibliography, GA22-6822. Manual 360 narge Manual, 360 pages SLSS - ORDER NO. SUBSCRIPTION ONLY

GY33-8544

<u>JOS VER. 4 LIOCS VOL. 2, LOGIC - PROG. NO. 370N-CL-453</u> <u>370N-IO-477, 370N-IO-456, 370N-IO-478, 370N-IO-458</u> This reference publication is one of four Program Logic Manuals that describe the internal logic of the Logical IDCS (Input/Output Control System) programs for the IBM Disk Operating System. The four related Program Logic Manuals are:

Operating System. The four related Program Logic Manuals
are:
Volume 1: Introduction, GY33-8543.
Volume 2: SAM for Unit Record, Magnetic Tape, Device
Independent Files, GY33-8544.
Volume 3: SAM and DAM for DASD, GY33-8545.
Volume 4: ISAM, GY33-8546.
This manual is intended for persons involved in program
maintenance and for system programmers who are altering the
program design. Program logic information is not necessary
for the operation of the Programs described. Therefore,
distribution is limited to those with maintenance and
alteration responsibilities.
Effective use of this publication requires an
understanding of IBM System/370 operation and the Disk
Operating System Assembler language and its associate macro
definition language. Reference publication for this
information are listed in the preface.
For the titles and abstracts of other related
publications, refer to the IBM System/360 and System/370
Bibliography, GA22-6022.
Manual, 380 pages
SLSS - ORDER NO. SUBSCRIPTION ONLY

GY33-8545

DOS VERSION 4 LIOCS VOLUME 3-SAM AND DAM FOR DASD-PROGRAM LOGIC MANUAL - PROGRAM NUMBERS 370N-10-455, 370N-10-454

This reference publication is one of four Program Logic Manuals that describe the internal logic of the Logical IOCS (Input/Output Control System) programs for the IBM Disk Operating System. The four related Program Logic Manuals

Wolume 1: Introduction, GY33-8543.
Volume 1: Introduction, GY33-8543.
Volume 2: SAM for Unit Record, Magnetic Tape, and Device Independent Files, GY33-8544.
Volume 3: SAM and DAM for DASD, GY33-8545.
Volume 4: ISAM, GY33-8546.
This manual is intended for use by persons involved in program maintenance and by system programmers who are altering the program design.
Program logic information is not necessary for the operation of the programs described.
Effective use of this publication requires an understanding of IBM System/370 operation and the Disk Operating System Assembler language and its associated macro definition language.
Reference publications for this information are listed in the Preface.
For the titles and abstracts of other related publications, refer to the IBM System/360 and System/370

For the titles and abstracts of other related publications, refer to the IBM System/360 and System/370 Bibliography, GA22-6822. Program Logic Manual, 420 pages SLSS - ORDER NO. SUBSCRIPTION ONLY

-8546 DOS VERSION 4 LIOCS VOLUME 4 - ISAM - PROGRAM LOGIC MANUAL - PROGRAM NUMBER 370N-IO-457 This reference publication is one of four Program Logic Manuals that describe the internal logic of the Logical IOCS programs for the IBM Disk Operating System. The four related Program Logic Manuals are: Volume 1: Introduction, GY33-8543. Volume 2: SAM for Unit Record, Magnetic Tape, Device Independent Files, GY33-8544. Volume 3: SAM and DAM for DASD, GY33-8545. Volume 4: ISAM, GY33-8546. This manual is intended for use by persons involved in program maintenance and by system programmers who are altering the program design. Program logic information is not necessary for the operation of the programs described. Effective use of this publication requires an under-standing of system operation, assembler language, and its associated macros. Reference publications for this inforamtion are listed in the Drofame GY33-8546

associated macros. Reference publications for this inforamtion are listed in the Preface. For the titles and abstracts of other related publications, refer to the IBM System/360 and System/370 Bibliography, GA22-6822. Program Logic Manual, 400 pages SLSS - ORDER NO. SUBSCRIPTION ONLY

GY33-8547 <u>DOS VERSION 4 SYSTEM UTILITIES - PROGRAM NUMBER 370N-UT-491</u> This publication describes the internal logic of the IBM DOS System Version 4 Utility programs. It is intended for use by persons involved in program maintenance and by system programmers who are altering the program design. Program logic information is not necessary for the operation of the Manual, 170 pages SLSS - ORDER NO. SUBSCRIPTION ONLY

SY33-8548

-8548 05/VS2 TSO COMMAND PROCESSOR LOGIC VOLUME II: EDIT This publication describes the internal logic of the TSO EDIT Command Processor program. Included in this manual are discussions of the organization and method of operation of the program, tables of data layouts. The EDIT program processes the EDIT command and subcommands, which are a part of the TSO command language. The EDIT command and its subcommands create and modify data sets.

sets.

The subcommands are: INSERT

ALLOCATE BOTTOM END FIND RENUM INSERT Insert/Replace/Delete RUN SAVE TABSET FORMAT CHANGE TOP DELETE HELP MERGE SCAN ŪP VERIFY SEND This manual is intended for use by persons debugging the EDIT Command Processor program, or by sysems programmers who are altering the program design. It is not intended, nor is it needed for normal operation of the program. Manual SLSS - ORDER NO. SUBSCRIPTION ONLY

SY33-8551

-8551 DOS/VS SUPERVISOR LOGIC This reference publication describes the internal logic of the IBM Disk Operating System Virtual Storage (DOS/VS) Supervisor and the Attention Transients. It is for persons involved in program maintenance and for system programmers altering the program design. Program logic information is not needed for normal operation of these programs. This publication is a supplement to the program listing. Manual, 490 pages SLSS - ORDER NO. SUBSCRIPTION ONLY

SY33-8552

-8552 <u>DOS/VS ERROR RECOVERY AND RECORDING TRANSIENTS LOGIC</u> <u>COMPONENT NUMBERS 5734-SC-DKE, 5745-SC-IOX, 5745-SC-RMS, AND</u> <u>5745-SC-TPE</u> This reference publication provides general information and detail flowcharts of the Recovery and Recording Transient Programs of the IBM Disk Operation System/Virtual Storage. The transient programs discussed handle the recovery from and recording of device errors, machine checks and channel checks. This publication, which is a supplement to the program listing, is intended for persons involved in program maintenance and for system programmers who are altering the program design. Program logic information is not needed for normal operation of these programs. Manual

Manual SLSS - ORDER NO. SUBSCRIPTION ONLY

SY33-8553

-8553 DOS/VS LOGICAL TRANSIENTS MANUAL - PROGRAM NUMBERS 5745-SC-AIT AND 5745-SC-DOC This reference publication provides general information and detail flowcharts of the Logical Transient Programs of the IBM Disk Operating System/Virtual Storqage. The transient programs discussed are the Attention Routines, the Terminator Routines, the CRT Transients and some special service programs. This publication, which is a supplement to the program listing, is intended for persons involved in program maintenance and for system programmers who are 2 291 altering the program design. Program logic information is not needed for normal operation of these programs. Manual, 280 pages SLSS - ORDER NO. SUBSCRIPTION ONLY

S¥33-8554 DOS/VS SYSTEM SERVICEABILITY AIDS LOGIC This reference publication describes the internal logic of supervisor-interrelated serviceability aid programs of the supervisor-interrelated serviceability aid programs of the IBM Disk Operating System (DOS/VS). This manual is intended for persons involved in program maintenance and for system programmers altering the program design. Program logic information is not needed for normal use or operation of the system control program. It is designed as a supplement to the program listing. Its effective use requires an understanding of the IBM System/370 operation and of the serviceability aid programs provided with the DOS/VS system. Reference publications for this information are listed in the preface of this manual. Manual, 332 pages SLSS - ORDER NO. SUBSCRIPTION ONLY -8555 <u>DOS/VS IPL AND JOB CONTROL PROGRAM LOGIC - COMPONENT NUMBERS</u> <u>5745-SC-IPL AND 5745-SC-JCL</u> This reference publication describes the internal logic of Version 5 of the IBM Disk Operating System/Virtual Storage, DOS/VS, Initial Program Load (IPL) and Job Control Programs. It is intended for use by persons involved in program maintenance and by system programmers who are altering the program design. Program logic information is not needed for normal operation of the IPL and Job Control Programs. It is designed to be used as a supplement to the program listing. Effective use of this manual requires an understanding of IBM System/370 operation and of DOS/VS control and service programs, macro instructions, and operating procedures. Reference publications for this information are listed in the preface of this manual. For titles and abstracts of other associated publications, see the IBM System/370 Advanced Function Bibliography, GA22-6822, and IBM System/370 Advanced Function Bibliography, GC20-1763, for the editions that are applicable and current. Manual, 336 pages SLSS - ORDER NO. SUBSCRIPTION ONLY SY33-8555

SY33-8556

SUBMIT

-8556 <u>DS/VS LINKAGE EDITOR LOGIC MANUAL - PROGRAM NUMBER</u> <u>5745-5C-LNK</u> This publication describes the internal logic of the IBM Disk Operating System/Virtual Storage linkage editor program. It is intended for use by persons involved in program maintenance and by system programmers who are altering the program design. Program logic information is not needed for normal operation of the linkage editor program. It is a supplement to the program listing. Effective use of this manual requires an understanding of IBM System/370 operating and of IBM DOS/VS control and service programs, macro instructions, and operating procedures. Manual, 104 pages SLSS - ORDER NO. SUBSCRIPTION ONLY

SY33-8557

-8557 <u>DS/VS LIERARIAN LOGIC - COMPONENT NO. 5745-SC-LBR</u> This reference publication describes the internal logic of the IBM Disk Operating System/Virtual Storage (DOS/VS), Librarian Maintenance and Service Programs. Persons involved in program maintenance and system programmers should use this manual when altering the program design. Program logic information is not needed for normal operation of the librarian programs, but is to be used as a supplement to the program listing. Effective use of this manual requires an understanding of IEM System/370 operation and of IBM DOS/VS control and service programs, macro instructions, and operating procedures. Reference publications for this information are listed in the Preface of this manual. Titles and abstracts of other related publications are listed in the IBM System/370 Advanced Function Bibliography, GC20-1763. Manual, 340 pages SLSS - ORDER NO. SUBSCRIPTION ONLY

SY33-8558

DOS/VS SYSTEM UTILITIES LOGIC MANUAL - PROGRAM NUMBER 5745-5C-UTL This publication describes the internal lgoic of the IBM DS/VS System Utility programs. It is intended for use by persons involved in program maintenance and by system programmers who are altering the program design. Program logic information is not necessary for the operation of the Manual, 338 pages SLSS - ORDER NO. SUBSCRIPTION ONLY

SY33-8559 <u>DOS/VS LIOCS VOL. I GENERAL INFORMATION AND IMPERATIVE</u> <u>MACROS LOGIC - COMPONENT NUMBER 5745-SC-CKR</u> This reference publication is the first of four Logic

Manuals that describe the internal logic of the Logical IOCS SY33-8564 (Input/Output Control System) programs for the IBM Disk DOS/ Operating System/Virtual Storage. The four related Logic This Manuals are: Volume 1: General Information and Imperative Macros, This

Wolume 1: General Information and Imperative Macros, SY33-8559
Volume 2: SAM, SY3-8560
Volume 3: DAM and ISAM, SY33-8561
Volume 4: VSAM, SY33-8562
This manual is intended for use by persons involved in program maintenance and by system programmers who are altering the program design. Program logic information is not necessary for the operation of the programs described. Effective use of this publication requires an understanding of IBM System/370 operation and the DOS/VS Assembler language and its associated macro definition language. Reference publications for this information are listed in the front of the manual. For titles and abstracts of other related publications, refer to the IBM System/360 and System/370 Bibliography, GA22-6822, and the IBM System/370 Advanced Function Bibliography, GC20-1763.
Manual, 256 pages
SLSS - ORDER NO. SUBSCRIPTION ONLY

SY33-8560

-8560 <u>DOS/VS LIOCS VOL. 2 SAM LOGIC - COMPONENT NOS.</u> <u>5745-SC-DOC, -DSK, -IOX, -MCR, -OCR, -PTP, -TAP, -TPE</u> This reference publication is the second of four Logic Manuals that describe the internal logic of the Logical IOCS (Input/Output Control System) programs for the IBM Disk Operating System/Virtual Storage. The four related Logic Manuals are: Volume 1: Ceneral Information and Imperative Macros.

General Information and Imperative Macros, Volume 1:

Wolume 1: General Information and Imperative Macros, SY33-8559
Volume 2: SAM, SY33-8560
Volume 3: DAM and ISAM, SY33-8561
Volume 4: VSAM, SY33-8562
This manual is intended for use by persons involved in program maintenance and by system programmers who are altering the program design. Program logic information is not necessary for the operation of the program described. Effective use of this publication requires an understanding of IBM System'370 operation and the DOS/VS
Assembler language and its associated macro definition language. Reference publications for this information are listed in the front of the manual.
Manual, 436 pages
SLSS - ORDER NO. SUBSCRIPTION ONLY

SY33-8561

-8561 <u>DOS/VS LIQCS VOL. 3 DAM AND ISAM LOGIC</u> This reference publication is the third of four Logic Manuals that describe the internal logic of the Logical IOCS (Input/Output Control System) programs for the IBM Disk Operating System/Virtual Storage. The four related Logic Manuals are: Volume 1: General Information and Imperative Macros, System 2020-550

General Information and Imperative Macros, SY33-8559

SY33-8559 Volume 2: SAM, SY33-8560 Volume 3: DAM and ISAM, SY33-8561 Volume 4: VSAM, SY33-8562 This manual is intended for use by persons involved in program maintenance and by system programmers who are altering the program design. Program logic information is not necessary for the operation of the programs described. Effective use of this publication requires an understanding of IBM System/370 operation and the DOS/VS Assembler language and its associated macro definition language. Reference publications for this information are listed in the front of the manual. Manual, 354 pages SLSS - ORDER NO. SUBSCRIPTION ONLY

SY33-8562

-8562 DOS/VS LIOCS VOLUME 4: VSAM LOGIC This publication and the listing documentation (module prologues and comments) describe the internal logic of the DOS/VS Virtual Storage Access Method (VSAM). The intended audience is a person involved in program maintenance or a system programmer who is altering the program design. Logic information is not necessary for the operation of the programs described. This manual and the listing documentation should be viewed as a maintenance set. The listings describe the internal logic of the modules, and the manual shows what the functions of DOS/VS VSAM are and how the modules work together to carry out those functions. Prerequisite publications: o DOS/VS Data Management Guide, GC33-5372, which

- publications:
 DOS/VS Data Management Guide, GC33-5372, which describes DOS/VS VSAM data management.
 DOS/VS Supervisor and I/O Macro Instructions, GC33-5373, which tells how to code DOS/VS VSAM macro instructions
 - structions DOS/VS LIOCS Volume 1: General Information and Imperative Macros Logic, SV33-8559 contains brief descriptions of how DOS/VS open, close, and end-of-volume routines interact with DOS/VS VSAM.

MANUAL, 720 PAGES SLSS - ORDER NO. SUBSCRIPTION ONLY

SY33

-8564 <u>DOS/VS ACCESS METHOD SERVICES LOGIC</u> This book describes the internal logic of the routines of Access Method Services and provides diagnostic information. This information is directed to maintenance personnel and development programmers who require an in-depth knowledge of the program's design, organization, and data areas. It is not required for effective use of Access Method Services. Manual, 140 pages SLSS - ORDER NO. SUBSCRIPTION ONLY

SY33-8565

DOS/VS POWER PROGRAM LOGIC - PROGRAM NUMBER 5745-SC-PWR This manual contains information about the internal logic of POWER.

The manual is divided into two major parts: "Part I. Description of POWER Logic", describes the POWER elements, their method of operation, the data areas used by POWER, and diagnostic aids for the user. "Part II. Flowcharts" contains the POWER flowcharts, a label table, and a cross-Manual, 412 pages SLSS - ORDER NO. SUBSCRIPTION ONLY

SY33-8566

DOS/VS POWER RJE - PROGRAM LOGIC - PROG. NO. 5745-SC-PWR The Program Logic Manual describes the internal design or The Program Logic Manual describes the internal design or logic of the subject program. This manual is intended for persons involved in program maintenance and for system programmers who are altering the program design. Program logic information is not necessary for the operation of the program; therefore, distribution of this publication is limited to persons with maintenance and alteration requirements. Manual, 230 pages SLSS - ORDER NO. SUBSCRIPTION ONLY

SY33-8567

-8567 <u>DOS/VS ASSEMBLER LOGIC - PROGRAM NUMBER 5745-SC-ASM</u> This manual aids Programming Systems Representatives and system programmers involved in maintenance circumvent and/or fix faults in the DOS/VS Assembler and the DOS/VS 3705 Assembler. It describes the structure, logic, and operation of the assembler. It provides information on how the assembler works functionally (this is illustrated through method-of-operation diagrams); how the program is divided into units; control and data flow between phases; allocation of main storage; detailed layouts of data areas; I/O activity and workfile layouts; register usage; debugging hints; and appendixes with related reference material. The modifications made to certain phases of the DOS/VS Assembler in order to produce the DOS/VS 3705 Assembler are described in Appendix K. Manual, 390 pages SLSS - ORDER NO. SUBSCRIPTION ONLY

SY33-8568

DOS/VS OLTEP LOGIC - COMPONENT NUMBER 5745-SC-OLT This reference publication describes the internal logic of the IBM Disk Operation System, On-Line Test Executive Program (OLTEP). It is for persons involved in program maintenance and programmers who are altering the program design. Manual SLSS - ORDER NO. SUBSCRIPTION ONLY

SY33-8570

-8570
DOS/VS POWER/VS LOGIC, COMPONENT NO. 5745-SC-PWR Describes the Internal logic of the POWER/VS program of the IBM Disk Operating System/Virtual Storage (DOS/VS). It is divided into six sections:
1. Introduction: contains general information on the purpose and functions of POWER/VS.
2. Method of Operation: describes the purpose and func-tion of the POWER/VS phases.
3. Program Organization: contains detailed charts and HIPOs of all POWER/VS phases.
4. Directory: contains cross-reference lists.
5. Data Areas: contains descriptions of the data areas used by POWER/VS.

5. Data Areas: contains descriptions of the data areas used by POWERVS.
 6. Diagnostic Aids: contains general debugging hints. A number of Appendixes supplement the manual and the program listing. The manual is intended for persons involved in program maintenance and for system programmers altering the program design. Manual, 756 pages
 SLSS - ORDER NO. SUBSCRIPTION ONLY

SY33-8571

-8571 <u>DOS/VS HANDBOOK</u> This manual provides a summary for DOS/VS information for persons involved in program maintenance. It contains among others: System/370 instruction set, a summary of JCL and Librarian control statements, DTF-tables, Tape/DASD-label formats, Control-blocks and areas of Supervisor/POWER/Emulator Model 20, Service aids. Manual, 414 pages //20///5745

SY33

SY33-8572 DOS/VS HANDBOOK (POWER/VS AND VTAM LOGIC VERSION) SUPPLEMENT This manual is a supplement to the DOS/VS Handbook, SY3 8571. It contains information about POWER/VS and VTAM. Manual, 192 pages //20///5745 SY33-

SY33-8573

-8573 <u>1401/1410/1460 DOS/VS EMULATOR ON SYSTEM/370-LOGIC</u> <u>PROGRAM NUMBER 5745-SC-EML</u> Describes the logic of the program to emulate the 1401, 1440, and 1460 on the System/370 Models 115, 125, 145, 135BS,145,155-II, and 158. Manual, 348 pages SLSS - ORDER NO. SUBSCRIPTION ONLY

SY33-8574

-8574 <u>1410/7010</u> <u>DOS/VS</u> <u>EMULATOR</u> <u>ON</u> <u>SYSTEM/370, LOGIC</u> <u>-</u> <u>COMPONENT</u> <u>NO.</u> <u>5745-SC-EML</u> This manual describes the internal logic of the IBM 1410/7010 Emulator Program for the IBM System/370 Models 145, 155-II, and 158. The emulator runs as a problem program under control of the IBM Disk Operating System/Virtual Storage (DOS/VS) on an IBM System/370 equipped with the appropriate compatibility feature. This manual is intended to be a reference manual for those responsible for emulator program maintenance. Manual, 292 pages SLSS - ORDER NO. SUBSCRIPTION ONLY

SY33-8575

-8575 <u>MODEL 20 DOS/VS EMULATOR ON SYSTEM/370 LOGIC - COMPONENT</u> NO. 5745-SC-E20 Volume 1 of this manual describes the internal logic of the IBM System/360 Model 20 Emulator Program on the IBM System/370 Models 115, 125, and 135. The emulator is a problem program that operates under the control of the Disk Operating System/Virtual Storage (DOS/VS). IBM Compability Feature #7520 must be installed on the System/370. Volume 2 of this manual describes the internal logic of the data interchange program. The data interchange program converts files in Model 20 emulator format to files accessible by DOS/VS programs, and vice versa. It does not use the compatibility feature, and can therefore run on any System/370 model. This publication is intended for those responsible for emulator program maintenance. Assumed is familiarity with the System/360 Model 20 and DOS/VS. Manual, (2 volumes) 355 pages SLSS - ORDER NO. SUBSCRIPTION ONLY

GY34-0019

-0019 DISTRIBUTED INTELLIGENCE SYSTEM OS/VS1: LOGIC, PROG. NO. <u>5744-BK1</u> The manual contains the logic of the Distributed Intelli-gence System program. This program controls System/7s that are satellite-connected to a host System/370. This network of systems permits mutual sharing of System/370 resources and System/7 sensor-based control capabilities. The manual is written for program support personnel who have a working knowledge of MSP/7 and OS/VS1 control programs. Manual, 850 pages SLSS - ORDER NO. SUBSCRIPTION ONLY

SY35-0003

-0003 <u>OS/VS CATALOG MANAGEMENT LOGIC</u> This publication describes the internal logic of the catalog management routines in OS/VS. This information is directed to maintenance personnel and development programmers who require an in-depth knowledge of the program's design, organization, and data areas. It is not required for effective use of catalog management facilities. The reader should be familiar with general programming techniques, OS/VS concepts, and the IBM System/370 before reading this book.

Manual SLSS - ORDER NO. SUBSCRIPTION ONLY

SY35-0004

05/V52 TSO COMMAND PROCESSOR LOGIC VOLUME III: TEST This publication describes the internal logic of the OS/VS2 TSO TEST command processor. The TEST command processor allows a terminal user to test an assembly language problem

program.

This publication contains text introductions, method-os-operation diagrams, flowcharts, data area layouts, program organization descriptions, and a module directory. This publication is written for persons who maintain or modify TSO; it is not required by persons who use TSO to process programs or who write programs that are processed by TSO.

by TSO. Manual, 232 pages SLSS - ORDER NO. SUBSCRIPTION ONLY

SY35-0005

-0005 OS/VS UTILITIES LOGIC COMPONENT NOS. 5741-SC1-, 5742-, and 5752-SC1-IO, IL, 12, UA-U9 INCL. This publication describes the internal logic of the utility programs provided for OS/VS. It contains flowcharts of the 293

programs, figures showing the formats of the major tables and records, and an appendix that lists the modules of the The manual is intended for persons involved in program maintenance, and system programmers who are altering the program design. Program logic information is not necessary for the use and operation of the program. Manual SLSS - ORDER NO. SUBSCRIPTION ONLY SY35-0008 -0008 <u>OS/V5 ACCESS METHOD SERVICES:</u> <u>LOGIC</u> <u>VS1 RELEASE 2.0 AND VS2 RELEASE 1.6</u> This book describes the internal logic of the routines of Access Method Services and provides diagnostic information. This information is directed to maintenance personnel and development programmers who require an in-depth knowledge of the program's design, organization, and data areas. It is not required for effective use of Access Method Services. You should be familiar with general programming techniques, OS/VS VSAM concepts and use, and System/370 before turning to this publication. Logic Manual, 360 pages SLSS - ORDER NO. SUBSCRIPTION ONLY SY35-0009 05/VS2 AUXILIARY STORAGE MANAGEMENT (ASM) LOGIC This Book explains the software logic of ASM. It is written for the Customer Engineer & System programmer. Manual, 470 pages SLSS - ORDER NO. SUBSCRIPTION ONLY SY35-0010 -0010 OS/V52 ACCESS METHOD SERVICES LOGIC This book describes the internal logic of OS/V52 Access Method Services routines and provides diagnostic information. This information is directed to support personnel and development programmers who require an in-depth knowledge of the program's design, organization, and data areas. The book is not required for effective use of Access Method Services. Manual. 486 pages Manual, 486 pages SLSS - ORDER NO. SUBSCRIPTION ONLY SY35-0011 -0011 <u>OS/VS2 CVOL PROCESSOR LOGIC</u> This book describes the internal logic of the CVOL Processor and provides diagnostic information. This information is directed to maintenance personnel and development programmers who require in-depth knowledge of the design organization and data areas. It is not required for effective use of the CVOL Processor. Manual, 112 pages SLSS - ORDER NO. SUBSCRIPTION ONLY SY35-0014 -0014 OS/VS MASS STORAGE CONTROL (MSC) TRACE REPORTS LOGIC This book describes the internal logic of the Trace Report Programs and provides diagnostic information. This information is directed to Maintenance Personnel and Development Programmers who require an in-depth knowledge of the Program's Design, Organization, and Data Areas. It is not required for effective use of the Trace Reports Programs. Prequisite Publications are: OS/VS Mass Storage System (MSS) Services for Space Management, GC35-0012. IBM 3850 Mass Storage System (MSS) Installation Guide. Manual Manual SLSS - ORDER NO. SUBSCRIPTION ONLY

SY35-0015

-0015 <u>OS/VS MASS STORAGE SYSTEM (MSS) SERVICES LOGIC</u> This book describes the internal logic of the function sup-port routines (FSRs) that support the mass storage system and provides diagnostic information. This information is directed at support personnel and development programmers who need an in-depth knowledge of the function support routines (FSRs) design, organization, Manual SLSS - ORDER NO. SUBSCRIPTION ONLY

SY35-0016 <u>OS/VS MASS STORAGE CONTROL (MSC) TABLE CREATE LOGIC</u> This book describes the internal logic of the Mass Storage Control Table Create Program. The information in the book is directed to Maintenance Personnel and Development programmers who require an in-depth knowledge of the program's design, organization, and data areas. It is not required for effective use of the Table Create Program. Prerequisite Publication is: OS/VS Mass Storage Control Table Create, GC35-0013. Manual, 34 pages SLSS - ORDER NO. SUBSCRIPTION ONLY

S2C0-0021 <u>DOS/VS EARLY WARNING MICROFICHE</u> Early Warning information consists of the most current available service information, which has been extracted from

the RETAIN system and reproduced on microfiche. Microfiche SLSS - ORDER NO. SUBSCRIPTION ONLY

S2C0-0031

 BARLY WARNING MICROFICHE - OS/VIRTUAL SYSTEM
 Disconsist

 Early Warning information consists of the most current
 available service information, which has been extracted from G320-1408

 the RETAIN system and reproduced on microfiche.
 5/37
 Microfiche SLSS - ORDER NO. SUBSCRIPTION ONLY

S2C0-0051

- MICROFICHE <u>-</u> EARLY WARNING 2025 <u>AND LARGER FILE CARD</u> Early Warning information consists of the most current service information available which has been extracted
- from the RETAIN System and reproduced on microfiche. Microfiche SLSS - ORDER NO. SUBSCRIPTION ONLY

S2C0-0301

MICROFICHE BARLY WARNING - PROGRAM PRODUCTS, CSP AND SCP Early Warning information consists of the most current available service information, which has been extracted from the RETAIN system and reproduced on microfiche. Microfiche SLSS - ORDER NO. SUBSCRIPTION ONLY

G310-0012

IBM WORLD TRADE MARKETING PUBLICATIONS KWIC INDEX This KWIC (key-word-in-context) Index lists publications generally available for distribution or sale to users of IBM data processing products and services. It is the World Trade edition of the IBM Marketing Publications KWIC Index. Manual, 168 pages SLSS - ORDER NO. SUBSCRIPTION ONLY

G320-1238 <u>S/360 - S/370 MCGILL UNIVERSITY SYSTEM FOR INTERACTIVE</u> <u>COMPUTING GENERAL INFORMATION MANUAL - PROGRAM NUMBER</u> <u>5796-AAT</u> MUSIC is a time-sharing system that offers a wide variety of facilities in a cost effective environment. It offers many languages and features normally found in larger systems. By combining the full functions of multiple languages and interactive capabilities with demonstratable dependability, MUSIC has proved to be a multipurpose high-performance system suitable for many types of operations, particularly in the Educational Area. For instance, it is currently being used by large city-wide school and university installations in addition to commercial and governmental organizations.

This manual provides the necessary information to market the time-sharing system. It includes configuration support and descriptions of the functions provided. Manual, 20 pages

G320-1244

- -1244
 <u>CUSTOMER EDUCATION COURSE CATALOG</u>
 This three-section catalog has been prepared to provide users of IBM data processing equipment with information on the various courses, curriculums, and education materials available to them through IBM Customer Education.
 A. GENERAL INFORMATION: This covers basic enrollment information, terms and conditions of education programs and agreements, location of various education centers and availability of special purpose programs such as o Time payments
 On-site courses
 Tailored courses (RPQ) Request Price Quotation]
 Computerized education plan that is in line with application implementation or personnel requirements, these flow chart alds have been develope to help the user match the curriculum with his requirements. In this fashion, the user should be able to project his education for SCHEPENCE.
 DEDUCATION DESCREPEIONS: This section contains the
- education schedule with the related tuition for budge-tary purposes. DETAILED COURSE DESCRIPTIONS: This section contains the courses offered to users of IBM data processing equip-ment. The descriptions cover the intended audience, as well as other relevant information. The descriptions have been written to give the reader as much detail as possible to help him select the proper course(s) from the broad spectrum offered.

As can be seen in the Table of Contents, the courses are cross-indexed in three sequences, alphabetic, course code and curriculum.

This catalog obsoletes the following publications in the "IEM Education ... a course of action" series, also known Course Selection Guide modules. series, also known as

G520-2327	Systems	Science	Educatio

G520-2329 G520-2330 The Operating System DOS/TOS

G5 20-2334 1130-1800-System/7 S/360 Model 20 and Unit Record Industry Applications

G5 20-2335 G5 20-2336 G5 20-2469 Operating System Curriculum Planning

Catalog, 650 pages SLSS - ORDER NO. SUBSCRIPTION ONLY

-1408 S/370 MCGILL UNIVERSITY SYSTEM FOR INTERACTIVE COMPUTING (MUSIC) RELEASE 2: IUP 5796-AAT NOTICE A new release of the MUSIC Timesharing System is now available. It contains significant new system support for S/370 Models 125, 158, 165 and 168, including 3330/3333 Model II, 3704/3705, enhancements to BASIC and APL workspace support. In addition, its interface to VM/370 has been improved to provide more efficient operation when running in a virtual machine under VM/370 control. Programming services have been extended until December 31, 1974. MUSIC offers a high performance and high function timesharing facility previously unavailable to the low entry System/370 user. user. Notice, 6 pages /////5796-AAT

G320-1523

-1523 DBPROTOTYPE (5796-PBB), IMSMAP (5796-PBC), PLIMS (5796-PBF), ETS (5796-PBD), TEST IMS UTILITIES (5796-PBE) ARE NOW READY FOR SHIPMENT AVAILABLLITY NOTICE Five INS Version 2.3 Productivity Aids - DBPROTOTYPE for Data Base Design, IMSMAP for Data Base Structure Mapping and Documentation, PLIMS for IMS application programming, BTS and TEST IMS UTILITIES for IMS application testing, now available for shipment from PID are described. These five IUP's have been developed and used by IBM internal installations to support the design, development, testing, and documentation of IMS data bases and application programs. And documentation of and define a second of a second secon

G320-1529 <u>3270 FORMATTING FEATURE FOR BATCH TERMINAL SIMULATOR</u> <u>IUP 5796-PBD - NOTICE</u> This notice is intended to inform the potential user about the program and that is has been released. The 3270 Formatting Feature is an expansion of the Batch Terminal Simulator IUP (5796-PBD); which is described in Availability Notice G320-1523. BTS allows IMS batch, batch message and message processing programs to be tested without having teleprocessing hardware installed. The addition of the 3270 Formatting Feature provides the ability to test applications using the IMS Message Formatting Service (MFS) without the use of 3270 hardware. This means that development of new online applications, or conversion of batch programs for online use, can proceed while still in the batch only test/development mode. Flyer, 7 pages /////5796-PBD

G320-1530

-1530 <u>TEST DATA GENERATOR FOR SYSTEM/370 - IUP 5796-PBP - NOTICE</u> This notice is designed to inform potential users about the program and that it has been released. Test Data Generator constructs data used in testing an application program. The user describes the characteristics of the data and supplies the "seed" for a random number generator; the program constructs test files containing randomly generated data and optionally gives the user a data for testing the logic of application programs should provide savings by not having to prepare test data manually, thus reducing programming time and eliminating the heavy volume of keypunching normally required to establish test files. It should also provide less blased data for the actual test. Frequently, it can eliminate or postpone the writing and testing of data file load programs. Release Notice, 16 pages /////5796-PBP

G320-1532

<u>IUP 5796-PCA NOTICE</u> The Data Communication Analyzer (DCANALYZER) program is The Data Communication Analyzer (DCANALYZER) program is designed to assist the user in evaluating design alternatives for IMS data base/data communication systems. It produces relative data on service times and throughput of transactions processed on iterative runs of DCANALYZER under varying design combinations. The user can analyze and compare this data to select the design best suited to his needs

Compare this data to select the design best suited to his needs. This notice is intended to inform potential users about the program and that it has been released. Release Notice /////5796-PCA

G320-1535

DB <u>PROTOTYPE/VS</u> - <u>IUP 5796-PCX, RELEASE NOTICE</u> DBPROTOTYPE/VS is a design evaluation tool which enables the IMS/VS user to create model data bases and skeletal application programs to run against these data bases. By analyzing the performance data obtained from successive runs utilizing different design parameters, the user can select

G320

the system design best suited to his needs. The value of this prototype approach to design is that it enables the user to study the effects of various design alternatives prior to expending resources in implementation. Programming for new or changing applications and data bases can follow with a higher level of confidence for success without costly rework caused by poor design. DBPROTOTYPE/VS operates with IMS/VS. It extends the capabilities of DBPROTOTYPE (IUP 5796-PBB) to support IMS/VS features and incorporates improvements in the existing functions of DBPROTOTYPE. DBPROTOTYPE is prerequisite for DBPROTOTYPE/VS.

DBPROTOTYPE/VS. Flyer ////5796-PCX

G320-1538

-1538 <u>IMSMAP/VS - IUP 5796-PCY, RELEASE NOTICE</u> The Installed User Program IMSMAP/VS is a documentation aid which produces pictorial representations of data base struc-tures. These maps, which are produced on a line printer, graphically represent the many characteristics of an IMS/VS data base. In addition to producing maps, IMSMAP/VS can print a detailed report describing the characteristics of each data description (DBD). IMSMAP/VS is an extension of the currently available IUP, IMSMAP (5796-PBC). IMSMAP is a prerequisite for IMSMAP/VS. IMSMAP/VS provides both support for IMS/VS data bases and additional features not available in the original IMSMAP IUP. Flyer

Flyer ////5796-PCY

G320-1539

-1539 <u>BTS/VS - IUP 5796-PCZ, RELEASE NOTICE</u> BTS/VS is a terminal simulator which allows IMS/VS applica-tion programs to be tested without the use of teleprocessing hardware or the IMS DC feature. Extensive de-bugging facilities enable the BTS/VS user to test batch applications, as well as those intended to run in a teleprocessing environment. BTS/VS provides information about each transaction and message as it progresses through the IMS/VS system. The BTS IUP (5796-PDB) is a prerequisite for the use of BTS/VS. The 3270 Formatting Feature, offered as a feature of BTS, extends 3270 simulation capability to both BTS and to BTS/VS.

Flyer ////5796-PCZ

G320-1540

-1540 <u>TEST IMS/VS UTILITIES</u> - <u>IUP 5796-PDA</u>, <u>RELEASE NOTICE</u> The Test IMS/VS Utilities were developed to aid in testing and checking out application program code by automating the functions of organizing, displaying and comparing test data. If performed manually, these functions can consume a large portion of customer programming manpower. This set of programs can assist the programmer in effectively managing his test data and more rapidly evaluating test results. Test IMS/VS Utilities, offered as an enhancement of Test IMS Utilities, provides support for IMS/VS data bases and adds new functions to Test IMS Utilities. Test IMS/VS Utilities.

Utilities. Flyer /////5796-PDA

G320-1542

-1542 JOB CONTROL LANGUAGE EDITOR - IUP 5796-PDC, NOTICE This Document announces availability of the Job Control Language Editor which brings to the batch user of OS MFT/MVT/VSI/VS2 text editing capability for Job Control Language (KCL) changes. This IUP can expedite conversion efforts involving JCL modifications such as converting from OS to VS or from one I/O device to another. Plyer, 6 pages /////5796-PDC

G320-1621

-1621
<u>IBM MARKETING PUBLICATIONS KWIC INDEX</u>
This reference document contains general information about publications in the Systems Library. It contains three sections as follows:

alphabetic KWIC index by titles
index by machine type number
price list in form number sequence (omitting the first character of the order number)

Reference Index, 192 pages
SLSS - ORDER NO. SUBSCRIPTION ONLY

G320-8088

-8088 CICS ON-LINE TEST/DEBUG FOR CICS/OSS, CICS/DOSS § CICS/DOSE: CON EDISON, TUP 5796-AEF NOTICE CICS On-Line Test/Debug provides the programmer with the facilities to test and debug application programs or user files while CICS is operating by entering command statements via a 3270 Information Display System. The features include the ability to display and location in main memory of the machine, alter any location within the CICS job step boundaries, stop the execution of a specific CICS task at a specific address within an application program, display and alter storage records on any data set available to the CICS 2295 job step, immediately update changes made to storage records on file, and open or close files on-line. In effect, this program provides a programmer with access to a 3270 the ability to "console debug" programs without interrupting the normal operation of your installation. Flyer, 4 pages /////5796-AEF

G320-8089

D-8089 <u>CICS/COBOL CALL INTERFACE FOR CICS/OSS CICS/DOSS 6</u> <u>CICS/COBOL CALL INTERFACE FOR CICS/OSS CICS/DOSS 6</u> <u>CICS/DOSE: NATIONAL BANK OF DETROIT, IUP 5796-AEG NOTICE</u> Current users of the Customer Information Control System (CICS) who are writing application programs in ANS COBOL usually write Assembler Language macros in their application programs. This procedure requires the use of the CICS Preprocessor Program and two compilations of the program, one for the Assembler Language macros and one for the COBOL. This program provides a COBOL/CICS interface technique which eliminates the use of the CICS Preprocessor Program and makes the writing and debugging of ANS COBOL/CICS application programs considerably easier. The system consists of 12 modules, one for each of the CICS management functions, and a Resident Interface Module. When the COBOL application programmer requires a CICS service, rather than write an Assembler Language macro, he simply codes a predefined COBOL CALL statement passing a list of parameters depending upon the service requested. The tested CICS macro is then issued in the subsequently called CICS Service Handler and control is returned to the requesting COBOL program upon completion of the CICS service. Flyer /////5796-AEG

G320-8099

-8099 <u>3270 SCREEN IMAGE PROCESSOR FOR IMS AND IMS/VS - IUP</u> <u>5796-AFC, RELEASE NOTICE</u> The Screen Image Preprocessor is a productivity aid which simplifies the design and implementation of IMS/3270 appli-cations. Each 3270 screen format added to an IMS system necessitates the preparation of many detailed control statements as input to the Message Format Language Utility. Using a single control statement and only one card image for each line to be represented on the screen, the Preprocessor generates the required IMS input statements. Each line of the screen image is coded exactly as it is to appear on the 3270 screen. Field control information (attribute bytes), which do not appear on the actual screen but occupy one screen character position at the beginning of each field, must also be coded to specify the desired field types. The Preprocessor output includes a printed representation of the screen layout in addition to generated control statements which may be printed or passed to the Utility. Flyer Flyer ////5796-AFC

G320-8106

-8106 <u>2927 DUAL PRINTER UTILITY PROGRAM - IUP 5796-AFK, RELEASE</u> <u>NOTICE</u> This IUP supports two IEM 1403 N1 printers connected to the IBM 2927 Tape to Printer RPQ. The RPQ with this IUP provides for high volume production printing for direct mail addressing, labeling, letter writing and premium notice printing at low cost. Each printer is operated independently of the other. Tapes are prepared in previous operations in the desired format. Two volumes of a multi-volume file or two separate jobs operate simultaneously. This program will not run on the IBM 2927 single printer model. FDP 5798-AKH as described in GB21-0610 provides comparable support for the single printer model. Flyer Flyer /////5796-AFK

G320-8107

DOS DEDUMP UTILITY PROGRAM PRODUCTIVITY ALD FOR DOS DATA BASE APPLICATION PROGRAM TESTING (VANDL/I OR DL/I) INSTALLED AT SAGNER INC., FREDERICK, MD. This flyer contains highlights of the DOS DEDUMP Utility Program, an Installed User Program in use at the Sagner Flyer, 4 pages /////5796-AFY

G320-8127

-8127 <u>SMF - GRAPHICAL ANALYSIS PROGRAM FOR SYSTEM/370 - IUP</u> <u>5796-AFP, NOTICE</u> This Availability Notice contains complete ordering information for the Program and all its related documen-tation, for management and data processing personnel who are prospective users of the program and others who require information concerning it. The SMF-Graphical Analysis Program is designed to bridge the gap between the detailed accounting data provided by the OS or VS System Management Facilities (SMP) and the high-level, easy-to-read summarized reports required by data processing management. SMF-GAP consists of three PL/1 "structured programs" which process the raw SMP provided by MFT, MVT, VS1, and vS2 (with or without HASP-V4). Nine reports are produced, containing four tabular listings, one two-part chart, three detailed histograms, and seven summary histograms. In addition, a reformated SMF data set is produced which can be read by user-written programs to provide

accounting or other specialized reports. The records in this data set are compatible with PL/I, Assembler, or COBOL. Availability Notice, 6 pages /////5796-AFP

G520-2467 <u>COURSE SELECTION GUIDE - DP EDUCATION FOR MANAGERS</u> This pamphlet includes a short description for lecture courses for DP Education for Managers. Course topics, prerequisites, tuition, and class durations are indicated along with a management curriculum chart. Brochure SLSS - ORDER NO. SUBSCRIPTION ONLY

Part 3. Current Editions by Order Number

14 ++0700 1600 0

The flag ** before an order number indicates a new or changed item. The flag # following an order number means that more than one edition is current. Any Technical Newsletter applying to the latest edition also applies to all earlier editions but is listed only once. (See Preface.)

14	**GA09-1600-0		
09 04	**GA18-2000-1 **GA19-0034-3		
04 04	**GA1 9-0036-3# GA1 9-0036-0# **GA19-0049-0	**GN19-0100	**GN19-0120
00	**GA21-9001-0	**GN19-0313	
15	**GA21-9010-3		
02 02	**GA21-9025-4# GA21-9025-3# **GA21-9026-3		
02	**GA21-9027-4# GA21-9027-3#	GN21-0104	GN21-0087
09 02	**GA21-9028-2 **GA21-9033-3	GN21-0083	
09	**GA21-9041-0		
04 10	**GA21-9064-7# **GA21-9078-2		
04	**GA21-9081-3	**GN21-0134 **GN21-0147	**GN21-0148 **GN21-0163
02	**GA21-9124-5# **GA21-9131-3		
08 08	**GA21-9131-3 **GA21-9136-2		
04	**GA21-9139-0		
04 02	**GA21-9143-2 **GA21-9144-0		
04	**GA21-9147-1	**GN21-0201	**GN21-0227
04	**GA21-9148-2		
04 08	**GA21-9150-0 **GA21-9152-2	**GN21-0213	
04	**GA21-9154-1	**GN21-0228	
02	**GA21-9167-0	**GN21-0197	
08 08	**GA21-9170-2 **GA21-9182-0		
80	**GA21-9183-1	**GN21-0215	
08 08	**GA21-9184-0 **GA21-9194-1	**GN21-0185	
30	**GA21-9195-0		
08	**GA21-9196-2		
08·	**GA21-9197-0	**GN21-0220	
14	**GA21-9221-0		
14 00	**GA21-9224-0	**CN20_0270_2	
09	**GA22-6822-21 **GA22-6846-4	**GN20-0370-2	
09	**GA22-6864-5# GA22-6864-4#		
05	**GA22-6866-6# GA22-6866-5#	GN32-0008	
01	**GA22-6877-5# GA22-6877-4#	GN22-0305	
07	**GA22-6895-3		
01	**GA22-6935-0	**GN22-0391 **GN22-0492	**GN22-0401
01. 01	**GA22-6942-2# **GA22-6943-3	**GN22-0469	
00 10 01 13	**GA22-6944-3 **GA22-6951-0 **GA22-6954-1 **GA22-6955-1	**GN22-0366	

IBM 3270 INFORMATION DISPLAY SYSTEM CUSTOM FEATURE DESCRIPTION: 129-3270 ATTACHMENT (RPQ 810093) IBM 3767 COMMUNICATION TERMINAL OPERATOR'S GUIDE IBM 1275 OPTICAL READER SORTER FOR SYSTEM/360 AND SYSTEM/370 PAPER AND PRINT QUALITY REQUIREMENTS FOR IBM 1270 AND 1275 OPTICAL READER SORTERS DER SYSTEM/360 AND SYSTEM/370 COMPONENT DESCRIPTION AND OPERATING PROCEDURES: IBM 1288 OPTICAL PAGE READER, MODEL 1 IBM 1060 CONFIGURATOR IBM 1060 DATA COMMUNICATIONS SYSTEM INSTALLATION MANUAL -PHYSICAL PLANNING IBM 1442-N1 AND N2 COMPONENT DESCRIPTION AND OPERATING PROCEDURES - SRL MANUAL IBM 2501 MODELS B1 AND B2 COMPONENT DESCRIPTION AND OPERATING PROCEDURES IBM 2520-B1, B2, AND B3, PROCEDURES - SRL MANUAL COMPONENT DESCRIPTION AND OPERATING IBM 357/1030/2790 BADGE SPECIFICATIONS IBM SYSTEM/360 COMPONENT DESCRIPTION AND OPERATING PROCEDURES, IBM 2540 CARD READ PUNCH - SRL MANUAL IBM 1035 COMPONENT DESCRIPTION AND OPERATING PROCEDURES IBM SYSTEM/360 COMPONENT DESCRIPTION AND OPERATING PROCEDURES IBM 1287 OPTICAL READER IBM 546 CARD SORTER OPERATOR'S GUIDE IBM SYSTEM/360 COMPONENT DESCRIPTION IBM 1288 OPTICAL PAGE READER MODEL 1 IBM 3504 CARD READER/IBM 3505 CARD READER AND IBM 3525 CARD PUNCH SUBSYSTEM 3741 DATA STATION OPERATOR'S GUIDE 3742 DUAL DATA STATION OPERATOR'S GUIDE IBM 1287 OPTICAL READER MODEL 5: GENERAL INFORMATION IBM 3881 OPTICAL MARK READER MODELS 1 AND 2 REFERENCE MANUAL AND OPERATOR'S GUIDE IBM 2596 CARD READ PUNCH PROGRAMMER'S REFERENCE MANUAL AND OPERATOR'S GUIDE - SYSTEMS REFERENCE LIBRARY IBM 3886 OPTICAL CHARACTER READER MODEL I REFERENCE MANUAL IBM 3886 OPTICAL CHARACTER READER INPUT DOCUMENT DESIGN GUIDE AND SPECIFICATIONS IBM SYSTEM/360 AND SYSTEM/370 COMPONENT DESCRIPTION AND OPERATING PROCEDURES: IBM 1287 OPTICAL READER, MODEL 5 IBM 3740 DATA ENTRY SYSTEM - SYSTEM SUMMARY AND INSTALLATION PHYSICAL PLANNING IBM 3886 OPTICAL CHARACTER READER MODEL 2 COMPONENT REFERENCE MANUAL IBM SYSTEM/370: 5425 MULTI-FUNCTION CARD UNIT PROGRAMMER'S REFERENCE MANUAL AND OPERATOR'S GUIDE IBM 3747 DATA CONVERTER REFERENCE MANUAL & OPERATOR'S GUIDE THE IBM DISKETTE FOR STANDARD DATA INTERCHANGE IBM 3741 DATA STATION REFERENCE MANUAL IBM 3742 DUAL DATA STATION REFERENCE MANUAL IBM 3741 MODELS 3 AND 4 PROGRAMMABLE WORK STATION PROGRAMMING REFERENCE MANUAL A PROGRAMMER'S INTRODUCTION TO THE APPLICATION CONTROL LANGUAGE (FOR 3741 MODELS 3 & 4 PROGRAMMING WORKSTATION) IBM 3741 MODELS 3 AND 4 PROGRAMMABLE WORK STATION GENERAL INFORMATION IBM 3540 DISKETTE INPUT/OUTPUT UNIT OPERATOR'S GUIDE AND PROGRAMMER'S REFERENCE MANUAL IBM 3742 DUAL DATA STATION FUNCTION CONTROL FEATURE REFERENCE MANUAL SUPPORTING RPQ 843866 IBM 3740 DATA ENTRY SYSTEM ASCII RPQ REFERENCE MANUAL SUPPORTING RPQS S40064, S40075, and S40081 IBM SYSTEM/360 AND SYSTEM/370 BIBLIOGRAPHY IBM SYSTEM/360 COMPONENT DESCRIPTION IBM 2702 TRANSMISSION CONTROL IBM 2701 DATA ADAPTER UNIT COMPONENT DESCRIPTION SYSTEM/360 COMPONENT DESCRIPTIONS: 2400-SERIES MAGNETIC TAPE UNITS, 2803/2804 TAPE CONTROLS, AND 2816 SWITCHING UNIT MODEL 1 IBM SYSTEM/360 COMPONENT DESCRIPTIONS AND OPERATING PROCEDURES IBM 1052 PRINTER-KEYBOARD MODEL 7 WITH IBM 2150 CONSOLE IBM SYSTEM/360 COMPONENT DESCRIPTIONS - 2820 STORAGE CONTROL AND 2301 DRUM STORAGE IBM SYSTEM/370 MODEL 165 FUNCTIONAL CHARACTERISTICS IBM SYSTEM/370 MODEL 155 FUNCTIONAL CHARACTERISTICS IBM SYSTEM/360 AND SYSTEM/370 MODEL 195 FUNCTIONAL CHARACTERISTICS IBM SYSTEM/360 AND SYSTEM/370 MODEL 195 CONFIGURATOR IBM 50 MAGNETIC DATA INSCRIBER OPERATOR'S GUIDE IBM SYSTEM/360 AND SYSTEM/370 MODEL 195 OPERATING PROCEDURES IBM SYSTEM/370 SPECIAL FEATURE DESCRIPTION: 709/7090/7094/7094 II

COMPATIBILITY FEATURE FOR IBM SYSTEM/370 MODEL 165

00	**GA22-6956-0			IBM SYSTEM/370 MODEL 165 CONFIGURATOR
	**GA22-6957-1			IBM SYSTEM/370 MODEL 155 CONFIGURATOR
13	**GA22-6958-1			7070/7074 COMPATIBILITY FEATURE FOR IBM SYSTEM/370 MODELS 165, 165 II, and 168
01	**GA22-6962-1	**GN22-0400	**GN22-0463	IBM SYSTEM/370 MODEL 155 CHANNEL CHARACTERISTICS
•1		**GN22-0478		
13	**GA22-6963-1			7080 COMPATIBILITY FEATURE FOR IBM SYSTEM/370
0.1	++0300 6066 1			MODELS 165, 165 II, and 168 IBM SYSTEM/370 MODEL 155 OPERATING PROCEDURES
	**GA22-6966-1 **GA22-6969-1	**GN22-0481		IBM SYSTEM/370 MODEL 165 OPERATING PROCEDURES
	**GA22-6983-0	0.012 0.01		SYSTEM/370 SPECIAL FEATURE: CHANNEL-TO-CHANNEL ADAPTER
	**GA22-7000-4			IBM SYSTEM/370 PRINCIPLES OF OPERATION
00				IBM SYSTEM/370 SYSTEM SUMMARY
	**GA22-7002-7 **GA22-7010-2	**GN22-0485	**GN22-0491	SYSTEM/370 INPUT/OUTPUT CONFIGURATOR SYSTEM/370 MODEL 168 FUNCTIONAL CHARACTERISTICS MANUAL
	**GA22-7011-2	**GN22-0475	**GN22-0483	IBM SYSTEM/370 MODEL 158 FUNCTIONAL CHARACTERISTICS
		**GN22-0486	**GN22-0490	
	**GA22-7012-1	**GN22-0494		IBM SYSTEM/370 MODEL 158 CHANNEL CHARACTERISTICS
	**GA22-7013-2			SYSTEM/370 MODEL 158 CONFIGURATOR SYSTEM/370 MODEL 168 CONFIGURATOR
	**GA22-7014-0 **GA22-7016-0			IBM SYSTEM/370 MODEL 165 II DYNAMIC ADDRESS TRANSLATION
				FACILITY
13	**GA22-7017-0	**GN22-0464	**GN22-0476	IBM SYSTEM/370 MODEL 155 II DYNAMIC ADDRESS TRANSLATION
0.0	*******			FACILITY
	**GA24-1029-4 **GA24-1499-8#			IBM 1001 DATA TRANSMISSION SYSTEM IBM 1219 READER SORTER IBM 1419 MAGNETIC CHARACTER READER
04	GA24-1499-7#	GN24-0491		INA 1219 KEREBA GOATEA IDA 1419 MAGNELLE CHAMACLEA ALABEA
09	**GA24-3018-5			IBM 1030 DATA COLLECTION SYSTEM
	**GA24-3020-4			IBM 1050 REFERENCE DIGEST
15	**GA24-3021-5			IBM 1030 DATA COLLECTION SYSTEM INSTALLATION MANUAL -
15	**GA24-3022-5			PHYSICAL PLANNING IBM 1050 DATA COMMUNICATIONS SYSTEM INSTALLATION MANUAL,
	Solit 4 Solit S			PHYSICAL PLANNING
	**GA24-3034-2			IBM 1060 DATA COMMUNICATIONS SYSTEM
	**GA24-3045-4			IBM 1030 CONFIGURATOR
03	**GA24-3073-9# GA24-3073-8#	GN24-0672		IBM 1403 PRINTER COMPONENT DESCRIPTION
00	**GA24-3090-5	6424-0072		IBM TELEPROCESSING SYSTEMS SUMMARY
	**GA24-3120-7			IBM 1443 PRINTER MODELS 1 THROUGH 4 AND N1, AND 1445 PRINTER
				MODELS 1 AND N1: COMPONENT DESCRIPTION
	**GA24-3125-3			IBM 1050 OPERATOR'S GUIDE
09 03	**GA24-3266-1 **GA24-3312-8#			IBM 1092 AND 1093 PROGRAMMED KEYBOARDS IBM 2821 CONTROL UNIT COMPONENT DESCRIPTION
•••	GA24-3312-7#	GN24-0455	GN 24-0453	
13	**GA24-3342-0			BATCH NUMBERING FEATURE FOR IBM 1241 AND 1419 MAGNETIC INK
	*****			CHARACTER RECOGNITION READERS
08	**GA24-3388-6#			IBM 2671 PAPER TAPE READER, IBM 2822 PAPER TAPE READER CONTROL - COMPONENT DESCRIPTION
	GA24-3388-5# GA24-3388-4#	GN33-0004		IBM 2022 FREER IRFE READER CONTROL - COMPONENT DESCRIPTION
09	**GA24-3403-4#			IBM 2740 COMMUNICATION TERMINALS MODEL 1 AND 2
	GA24-3403-3#	GN2 7-3034	GN27-3091	COMPONENT DESCRIPTION
09	**GA24-3415-3#	0007 2052		IBM 2741 COMMUNICATION TERMINAL
09	GA24-3415-2# **GA24-3426-0	GN 27 - 30 5 3		IBM 2712 REMOTE MULTIPLEXOR
	**GA24-3435-5			PLANNING AND INSTALLATION OF A DATA COMMUNICATION SYSTEM
				USING IBM LINE ADAPTERS
	**GA24-3471-1			IBM 1050 SYSTEM SUMMARY
	**GA24-3474-1 **GA24-3500-2			IBM 1050 DATA COMMUNICATION SYSTEM PRINCIPLES OF OPERATION IBM 1259 MAGNETIC CHARACTER READER COMPONENT DESCRIPTION
	**GA24-3542-2			IBM 1255 MAGNETIC CHARACTER READER MODELS 1, 2, AND 3
				COMPONENT DESCRIPTION
03	**GA24-3543-6			IBM 3211 PRINTER 3216 INTERCHANGEABLE TRAIN CARTRIDGE AND
01				3811 PRINTER CONTROL UNIT COMPONENT DESCRIPTION AND
	**GA24-3550-2			
01	**GA24-3550-2 **GA24-3552-2			3811 PRINTER CONTROL UNIT COMPONENT DESCRIPTION AND OPERATOR'S GUIDE IBM 3215 CONSOLE PRINTER-KEYBOARD COMPONENT DESCRIPTION IBM 3210 CONSOLE PRINTER-KEYBOARDS COMPONENT DESCRIPTION
01	**GA24-3552-2 **GA24-3557-6#			3811 PRINTER CONTROL UNIT COMPONENT DESCRIPTION AND OPERATOR'S GUIDE IBM 3215 CONSOLE PRINTER-KEYBOARD COMPONENT DESCRIPTION
01 01	**GA24-3552-2 **GA24-3557-6# GA24-3557-5#			3811 PRINTER CONTROL UNIT COMPONENT DESCRIPTION AND OPERATOR'S GUIDE IBM 3215 CONSOLE PRINTER-KEYBOARD COMPONENT DESCRIPTION IBM 3210 CONSOLE PRINTER-KEYBOARDS COMPONENT DESCRIPTION IBM SYSTEM/370 MODEL 145 FUNCTIONAL CHARACTERISTICS
01 01	**GA24-3552-2 **GA24-3557-6#			3811 PRINTER CONTROL UNIT COMPONENT DESCRIPTION AND OPERATOR'S GUIDE IBM 3215 CONSOLE PRINTER-KEYBOARD COMPONENT DESCRIPTION IBM 3210 CONSOLE PRINTER-KEYBOARDS COMPONENT DESCRIPTION
01 01 15	**GA24-3552-2 **GA24-3557-6# GA24-3557-5#			 3811 PRINTER CONTROL UNIT COMPONENT DESCRIPTION AND OPERATOR'S GUIDE IBM 3215 CONSOLE PRINTER-KEYBOARD COMPONENT DESCRIPTION IBM 3210 CONSOLE PRINTER-KEYBOARDS COMPONENT DESCRIPTION IBM SYSTEM/370 MODEL 145 FUNCTIONAL CHARACTERISTICS IBM 1925 MODEL 18 INTERFACE SWITCH UNIT RPQ 811301 INSTALLATION MANUALPHYSICAL PLANNING IBM 2911 MODEL 14 INTERFACE SWITCH UNIT RPQ 811503
01 01 15 15	**GA24-3552-2 **GA24-3557-6# GA24-3557-5# **GA24-3561-0 **GA24-3562-0			 3811 PRINTER CONTROL UNIT COMPONENT DESCRIPTION AND OPERATOR'S GUIDE IBM 3215 CONSOLE PRINTER-KEYBOARD COMPONENT DESCRIPTION IBM 3210 CONSOLE PRINTER-KEYBOARDS COMPONENT DESCRIPTION IBM SYSTEM/370 MODEL 145 FUNCTIONAL CHARACTERISTICS IBM 1925 MODEL 18 INTERFACE SWITCH UNIT RPQ 811301 INSTALLATION MANUALPHYSICAL PLANNING IBM 2911 MODEL 14 INTERFACE SWITCH UNIT RPQ 811503 INSTALLATION MANUALPHYSICAL PLANNING
01 01 15 15	**GA24-3552-2 **GA24-3557-6# GA24-3557-5# **GA24-3561-0 **GA24-3562-0 **GA24-3562-0	**GN24-0476		 3811 PRINTER CONTROL UNIT COMPONENT DESCRIPTION AND OPERATOR'S GUIDE IBM 3215 CONSOLE PRINTER-KEYBOARD COMPONENT DESCRIPTION IBM 3210 CONSOLE PRINTER-KEYBOARDS COMPONENT DESCRIPTION IBM SYSTEM/370 MODEL 145 FUNCTIONAL CHARACTERISTICS IBM 1925 MODEL 18 INTERFACE SWITCH UNIT RPQ 811301 INSTALLATION MANUALPHYSICAL PLANNING IBM 1972 MODEL 14 INTERFACE SWITCH UNIT RPQ 811503 INSTALLATION MANUALPHYSICAL PLANNING IBM 1972 MODEL 3 PRODUCTION TERMINAL
01 01 15 15	**GA24-3552-2 **GA24-3557-6# GA24-3557-5# **GA24-3561-0 **GA24-3562-0	**GN24-0476		 3811 PRINTER CONTROL UNIT COMPONENT DESCRIPTION AND OPERATOR'S GUIDE IBM 3215 CONSOLE PRINTER-KEYBOARD COMPONENT DESCRIPTION IBM 3210 CONSOLE PRINTER-KEYBOARDS COMPONENT DESCRIPTION IBM SYSTEM/370 MODEL 145 FUNCTIONAL CHARACTERISTICS IBM 1925 MODEL 18 INTERFACE SWITCH UNIT RPQ 811301 INSTALLATION MANUALPHYSICAL PLANNING IBM 2911 MODEL 14 INTERFACE SWITCH UNIT RPQ 811503 INSTALLATION MANUALPHYSICAL PLANNING IBM 1972 MODEL 3 PRODUCTION TERMINAL IBM 1972 MODEL 4 INSTRUCTION CONSOLE INSTALLATION MANUAL
01 01 15 15 15	**GA24-3552-2 **GA24-3557-6# GA24-3557-5# **GA24-3561-0 **GA24-3562-0 **GA24-3562-0	**GN24-0476 **GN24-0655		 3811 PRINTER CONTROL UNIT COMPONENT DESCRIPTION AND OPERATOR'S GUIDE IBM 3215 CONSOLE PRINTER-KEYBOARD COMPONENT DESCRIPTION IBM 3210 CONSOLE PRINTER-KEYBOARDS COMPONENT DESCRIPTION IBM SYSTEM/370 MODEL 145 FUNCTIONAL CHARACTERISTICS IBM 1925 MODEL 18 INTERFACE SWITCH UNIT RPQ 811301 INSTALLATION MANUALPHYSICAL PLANNING IBM 1972 MODEL 14 INTERFACE SWITCH UNIT RPQ 811503 INSTALLATION MANUALPHYSICAL PLANNING IBM 1972 MODEL 3 PRODUCTION TERMINAL
01 01 15 15 15	**GA24-3552-2 **GA24-3557-6# GA24-3557-5# **GA24-3551-0 **GA24-3561-0 **GA24-3562-0 **GA24-3566-1# GA24-3566-0#			 3811 PRINTER CONTROL UNIT COMPONENT DESCRIPTION AND OPERATOR'S GUIDE IBM 3215 CONSOLE PRINTER-KEYBOARD COMPONENT DESCRIPTION IBM 3210 CONSOLE PRINTER-KEYBOARDS COMPONENT DESCRIPTION IBM SYSTEM/370 MODEL 145 FUNCTIONAL CHARACTERISTICS IBM 1925 MODEL 18 INTERFACE SWITCH UNIT RPQ 811301 INSTALLATION MANUALPHYSICAL PLANNING IBM 2911 MODEL 14 INTERFACE SWITCH UNIT RPQ 811503 INSTALLATION MANUALPHYSICAL PLANNING IBM 1972 MODEL 3 PRODUCTION TERMINAL IBM 1972 MODEL 4 INSTRUCTION CONSOLE INSTALLATION MANUAL PHYSICAL PLANNING COMPONENT DESCRIPTION IBM SYSTEM/370 MODEL 145 CHANNEL CHARACTERISTICS IBM 1972 MODEL 3 PRODUCTION TERMINAL 1972 MODEL 4
01 01 15 15 15 01 14	**GA24-3552-2 **GA24-3557-6# GA24-3557-5# **GA24-3551-0 **GA24-3562-0 **GA24-3566-1# GA24-3566-0# **GA24-3566-0# **GA24-3573-1 **GA24-3590-0	**GN24-0655		 3811 PRINTER CONTROL UNIT COMPONENT DESCRIPTION AND OPERATOR'S GUIDE IBM 3215 CONSOLE PRINTER-KEYBOARD COMPONENT DESCRIPTION IBM 3210 CONSOLE PRINTER-KEYBOARDS COMPONENT DESCRIPTION IBM 3210 CONSOLE PRINTER-KEYBOARDS COMPONENT DESCRIPTION IBM 595 MODEL 14 INTERFACE SWITCH UNIT RPQ 811301 INSTALLATION MANUALPHYSICAL PLANNING IBM 1971 MODEL 14 INTERFACE SWITCH UNIT RPQ 811503 INSTALLATION MANUALPHYSICAL PLANNING IBM 1972 MODEL 3 PRODUCTION TERMINAL IBM 1972 MODEL 4 INSTRUCTION CONSOLE INSTALLATION MANUAL PHYSICAL PLANNING COMPONENT DESCRIPTION IBM SYSTEM/370 MODEL 145 CHANNEL CHARACTERISTICS IBM 1972 MODEL 3 PRODUCTION TERMINAL 1972 MODEL 4 INSTRUCTION CONSOLE OPERATOR'S GUIDE
01 01 15 15 15 01 14	**GA24-3552-2 **GA24-3557-6# GA24-3557-5# **GA24-3561-0 **GA24-3562-0 **GA24-3566-1# GA24-3566-0# **GA24-3573-1		**GN24-0498	 3811 PRINTER CONTROL UNIT COMPONENT DESCRIPTION AND OPERATOR'S GUIDE IBM 3215 CONSOLE PRINTER-KEYBOARD COMPONENT DESCRIPTION IBM 3210 CONSOLE PRINTER-KEYBOARDS COMPONENT DESCRIPTION IBM SYSTEM/370 MODEL 145 FUNCTIONAL CHARACTERISTICS IBM 1925 MODEL 18 INTERFACE SWITCH UNIT RPQ 811301 INSTALLATION MANUALPHYSICAL PLANNING IBM 2911 MODEL 14 INTERFACE SWITCH UNIT RPQ 811503 INSTALLATION MANUALPHYSICAL PLANNING IBM 1972 MODEL 3 PRODUCTION TERMINAL IBM 1972 MODEL 4 INSTRUCTION CONSOLE INSTALLATION MANUAL PHYSICAL PLANNING COMPONENT DESCRIPTION IBM SYSTEM/370 MODEL 145 CHANNEL CHARACTERISTICS IBM 1972 MODEL 3 PRODUCTION TERMINAL 1972 MODEL 4 INSTRUCTION CONSOLE OPERATOR'S GUIDE IBM EMULATOR FOR RCA 301 ON SYSTEM/370 USING DOS AND DOS/VS
01 01 15 15 15 01 14 35	**GA24-3552-2 **GA24-3557-6# GA24-3557-6# **GA24-3561-0 **GA24-3562-0 **GA24-3566-1# GA24-3566-0# **GA24-3573-1 **GA24-3590-0 **GA24-3594-0	**GN24-0655	**GN24-0498 **GN24-0499	 3811 PRINTER CONTROL UNIT COMPONENT DESCRIPTION AND OPERATOR'S GUIDE IBM 3215 CONSOLE PRINTER-KEYBOARD COMPONENT DESCRIPTION IBM 3210 CONSOLE PRINTER-KEYBOARDS COMPONENT DESCRIPTION IBM 3210 CONSOLE PRINTER-KEYBOARDS COMPONENT DESCRIPTION IBM SYSTEM/370 MODEL 145 FUNCTIONAL CHARACTERISTICS IBM 1925 MODEL 18 INTERFACE SWITCH UNIT RPQ 811301 INSTALLATION MANUALPHYSICAL PLANNING IBM 2911 MODEL 14 INTERFACE SWITCH UNIT RPQ 811503 INSTALLATION MANUALPHYSICAL PLANNING IBM 1972 MODEL 14 INTERFACE SWITCH UNIT RPQ 811503 INSTALLATION MANUALPHYSICAL PLANNING IBM 1972 MODEL 3 PRODUCTION TERMINAL IBM 1972 MODEL 4 INSTRUCTION CONSOLE INSTALLATION MANUAL PHYSICAL PLANNING COMPONENT DESCRIPTION IBM SYSTEM/370 MODEL 145 CHANNEL CHARACTERISTICS IBM 1972 MODEL 3 PRODUCTION TERMINAL 1972 MODEL 4 INSTRUCTION CONSOLE OPERATOR'S GUIDE IBM 1972 MODEL 3 PRODUCTION TERMINAL 1972 MODEL 4 INSTRUCTION FOR RCA 301 ON SYSTEM/370 USING DOS AND DOS/VS PLANNING GUIDE - PROGRAM NUMBER 5799-ADR
01 01 15 15 15 01 14 35 35	**GA24-3552-2 **GA24-3557-6# GA24-3557-6# **GA24-3551-0 **GA24-3561-0 **GA24-3566-1# GA24-3566-0# **GA24-3566-0# **GA24-3590-0 **GA24-3595-0	**GN24-0655 **GN24-0496 **GN24-0497		 3811 PRINTER CONTROL UNIT COMPONENT DESCRIPTION AND OPERATOR'S GUIDE IBM 3215 CONSOLE PRINTER-KEYBOARD COMPONENT DESCRIPTION IBM 3210 CONSOLE PRINTER-KEYBOARDS COMPONENT DESCRIPTION IBM SYSTEM/370 MODEL 145 FUNCTIONAL CHARACTERISTICS IBM 1925 MODEL 18 INTERFACE SWITCH UNIT RPQ 811301 INSTALLATION MANUALPHYSICAL PLANNING IBM 2911 MODEL 14 INTERFACE SWITCH UNIT RPQ 811503 INSTALLATION MANUALPHYSICAL PLANNING IBM 1972 MODEL 3 PRODUCTION TERMINAL IBM 1972 MODEL 4 INSTRUCTION CONSOLE INSTALLATION MANUAL- PHYSICAL PLANNING COMPONENT DESCRIPTION IBM 1972 MODEL 4 INSTRUCTION CONSOLE INSTALLATION MANUAL PHYSICAL PLANNING COMPONENT DESCRIPTION IBM 1972 MODEL 145 CHANNEL CHARACTERISTICS IBM 1972 MODEL 145 CHANNEL CHARACTERISTICS IBM 1972 MODEL 3 PRODUCTION TERMINAL 1972 MODEL 4 INSTRUCTION CONSOLE OPERATOR'S GUIDE IBM EMULATOR FOR RCA 301 ON SYSTEM/370 USING DOS AND DOS/VS PLANNING GUIDE - PROGRAM NUMBER 5799-ADR IBM EMULATOR FOR HONEYWEIL SERIES 200 ON SYSTEM/370 USING DOS AND DOS/VS (PRPQ): PLANNING GUIDE, PROG. NO. 5799-ADT
01 01 15 15 15 01 14 35 35	**GA24-3552-2 **GA24-3557-6# GA24-3557-6# **GA24-3561-0 **GA24-3562-0 **GA24-3566-1# GA24-3566-0# **GA24-3573-1 **GA24-3590-0 **GA24-3594-0	**GN24-0655 **GN24-0496		 3811 PRINTER CONTROL UNIT COMPONENT DESCRIPTION AND OPERATOR'S GUIDE IBM 3215 CONSOLE PRINTER-KEYBOARD COMPONENT DESCRIPTION IBM 3210 CONSOLE PRINTER-KEYBOARDS COMPONENT DESCRIPTION IBM SYSTEM/370 MODEL 145 FUNCTIONAL CHARACTERISTICS IBM 1925 MODEL 18 INTERFACE SWITCH UNIT RPQ 811301 INSTALLATION MANUALPHYSICAL PLANNING IBM 2911 MODEL 14 INTERFACE SWITCH UNIT RPQ 811503 INSTALLATION MANUALPHYSICAL PLANNING IBM 1972 MODEL 3 PRODUCTION TERMINAL IBM 1972 MODEL 4 INSTRUCTION CONSOLE INSTALLATION MANUAL PHYSICAL PLANNING COMPONENT DESCRIPTION IBM SYSTEM/370 MODEL 145 CHANNEL CHARACTERISTICS IBM 1972 MODEL 3 PRODUCTION TERMINAL 1972 MODEL 4 INSTRUCTION CONSOLE OPERATOR'S GUIDE IBM SYSTEM/370 MODEL 145 CHANNEL CHARACTERISTICS IBM 1972 MODEL 3 PRODUCTION TERMINAL 1972 MODEL 4 INSTRUCTION CONSOLE OPERATOR'S GUIDE IBM SYSTEM/370 WONSOLE OPERATOR'S GUIDE IBM EMULATOR FOR RCA 301 ON SYSTEM/370 USING DOS AND DOS/VS PLANNING GUIDE - PROGRAM NUMBER 5799-ADR IBM EMULATOR FOR HONEYWELL SERIES 200 ON SYSTEM/370 USING DOS AND DOS/VS (PPQ): PLANNING GUIDE, PROG. NO. 5799-ADT EMULATOR FOR HONEYWELL SERIES 200 ON SYSTEM/370 USING DOS
01 01 15 15 15 01 14 35 35 35	**GA24-3552-2 **GA24-3557-6# GA24-3557-6# **GA24-3561-0 **GA24-3562-0 **GA24-3566-1# GA24-3566-0# **GA24-3573-1 **GA24-3590-0 **GA24-3590-0 **GA24-3594-0 **GA24-3595-0 **GA24-3604-1	**GN24-0655 **GN24-0496 **GN24-0497 **GN33-7051		 3811 PRINTER CONTROL UNIT COMPONENT DESCRIPTION AND OPERATOR'S GUIDE IBM 3215 CONSOLE PRINTER-KEYBOARD COMPONENT DESCRIPTION IBM 3210 CONSOLE PRINTER-KEYBOARDS COMPONENT DESCRIPTION IBM SYSTEM/370 MODEL 145 FUNCTIONAL CHARACTERISTICS IBM 1925 MODEL 18 INTERFACE SWITCH UNIT RPQ 811301 INSTALLATION MANUALPHYSICAL PLANNING IBM 2911 MODEL 14 INTERFACE SWITCH UNIT RPQ 811503 INSTALLATION MANUALPHYSICAL PLANNING IBM 1972 MODEL 14 INSTRUCTION TERMINAL IBM 1972 MODEL 14 INSTRUCTION TERMINAL IBM 1972 MODEL 14 INSTRUCTION CONSOLE INSTALLATION MANUAL PHYSICAL PLANNING COMPONENT DESCRIPTION IBM SYSTEM/370 MODEL 145 CHANNEL CHARACTERISTICS IBM 1972 MODEL 3 PRODUCTION TERMINAL 1972 MODEL 4 INSTRUCTION CONSOLE OPERATOR'S GUIDE IBM SYSTEM/370 MODEL 145 CHANNEL CHARACTERISTICS IBM 1972 MODEL 3 PRODUCTION TERMINAL 1972 MODEL 4 INSTRUCTION CONSOLE OPERATOR'S GUIDE IBM EMULATOR FOR RCA 301 ON SYSTEM/370 USING DOS AND DOS/VS PLANNING GUIDE - PROGRAM NUMBER 5799-ADR IBM EMULATOR FOR HONEYWELL SERIES 200 ON SYSTEM/370 USING DOS AND DOS/VS (PRPQ): PLANNING GUIDE, PROG. NO. 5799-ADT EMULATOR FOR HONEYWELL SERIES 200 ON SYSTEM/370 USING DOS AND DOS/VS (PRPQ), PLANNING GUIDE, PROG. NO. 5799-ADT
01 01 15 15 15 01 14 35 35 35	**GA24-3552-2 **GA24-3557-6# GA24-3557-6# **GA24-3551-0 **GA24-3561-0 **GA24-3566-1# GA24-3566-0# **GA24-3566-0# **GA24-3590-0 **GA24-3595-0	**GN24-0655 **GN24-0496 **GN24-0497		 3811 PRINTER CONTROL UNIT COMPONENT DESCRIPTION AND OPERATOR'S GUIDE IBM 3215 CONSOLE PRINTER-KEYBOARD COMPONENT DESCRIPTION IBM 3210 CONSOLE PRINTER-KEYBOARDS COMPONENT DESCRIPTION IBM 3210 CONSOLE PRINTER-KEYBOARDS COMPONENT DESCRIPTION IBM SYSTEM/370 MODEL 145 FUNCTIONAL CHARACTERISTICS IBM 1925 MODEL 18 INTERFACE SWITCH UNIT RPQ 811301 INSTALLATION MANUALPHYSICAL PLANNING IBM 2911 MODEL 14 INTERFACE SWITCH UNIT RPQ 811503 INSTALLATION MANUALPHYSICAL PLANNING IBM 1972 MODEL 3 PRODUCTION TERMINAL IBM 1972 MODEL 4 INSTRUCTION CONSOLE INSTALLATION MANUAL PHYSICAL PLANNING COMPONENT DESCRIPTION IBM SYSTEM/370 MODEL 145 CHANNEL CHARACTERISTICS IBM 1972 MODEL 3 PRODUCTION TERMINAL 1972 MODEL 4 INSTRUCTION CONSOLE OPERATOR'S GUIDE IBM SYSTEM/370 MODEL 145 CHANNEL CHARACTERISTICS IBM 1972 MODEL 3 PRODUCTION TERMINAL 1972 MODEL 4 INSTRUCTION CONSOLE OPERATOR'S GUIDE IBM EMULATOR FOR RCA 301 ON SYSTEM/370 USING DOS AND DOS/VS PLANNING GUIDE - PROGRAM NUMBER 5799-ADR IBM EMULATOR FOR HONEYWELL SERIES 200 ON SYSTEM/370 USING DOS AND DOS/VS (PRPQ): PLANNING GUIDE, PROG. NO. 5799-ADT EMULATOR FOR HONEYWELL SERIES 200 ON SYSTEM/370 USING DOS AND DOS/VS (PRPQ), PROG. NO. 5799-ADT EMULATOR FOR HONEYWELL SERIES 200 ON SYSTEM/370 USING DOS AND DOS/VS (PRPQ), PROG. NO. 5799-ADT
01 01 15 15 15 01 14 35 35 35	**GA24-3552-2 **GA24-3557-6# GA24-3557-6# GA24-3557-6# **GA24-3561-0 **GA24-3562-0 **GA24-3566-1# GA24-3566-0# **GA24-3566-0# **GA24-3590-0 **GA24-3595-0 **GA24-3595-0 **GA24-3604-1 **GA24-3605-1	**GN24-0655 **GN24-0496 **GN24-0497 **GN33-7051		 3811 PRINTER CONTROL UNIT COMPONENT DESCRIPTION AND OPERATOR'S GUIDE IBM 3215 CONSOLE PRINTER-KEYBOARD COMPONENT DESCRIPTION IBM 3210 CONSOLE PRINTER-KEYBOARDS COMPONENT DESCRIPTION IBM SYSTEM/370 MODEL 145 FUNCTIONAL CHARACTERISTICS IBM 1925 MODEL 18 INTERFACE SWITCH UNIT RPQ 811301 INSTALLATION MANUALPHYSICAL PLANNING IBM 2911 MODEL 14 INTERFACE SWITCH UNIT RPQ 811503 INSTALLATION MANUALPHYSICAL PLANNING IBM 1972 MODEL 14 INSTRUCTION TERMINAL IBM 1972 MODEL 14 INSTRUCTION TERMINAL IBM 1972 MODEL 14 INSTRUCTION CONSOLE INSTALLATION MANUAL PHYSICAL PLANNING COMPONENT DESCRIPTION IBM SYSTEM/370 MODEL 145 CHANNEL CHARACTERISTICS IBM 1972 MODEL 3 PRODUCTION TERMINAL 1972 MODEL 4 INSTRUCTION CONSOLE OPERATOR'S GUIDE IBM SYSTEM/370 MODEL 145 CHANNEL CHARACTERISTICS IBM 1972 MODEL 3 PRODUCTION TERMINAL 1972 MODEL 4 INSTRUCTION CONSOLE OPERATOR'S GUIDE IBM EMULATOR FOR RCA 301 ON SYSTEM/370 USING DOS AND DOS/VS PLANNING GUIDE - PROGRAM NUMBER 5799-ADR IBM EMULATOR FOR HONEYWELL SERIES 200 ON SYSTEM/370 USING DOS AND DOS/VS (PRPQ): PLANNING GUIDE, PROG. NO. 5799-ADT EMULATOR FOR HONEYWELL SERIES 200 ON SYSTEM/370 USING DOS AND DOS/VS (PRPQ), PLANNING GUIDE, PROG. NO. 5799-ADT
01 01 15 15 01 14 35 35 35 35 04	**GA24-3552-2 **GA24-3557-6# GA24-3557-5# **GA24-3561-0 **GA24-3562-0 **GA24-3566-1# GA24-3566-0# **GA24-3566-0# **GA24-3590-0 **GA24-3590-0 **GA24-3595-0 **GA24-3604-1 **GA24-3605-1 **GA24-3612-1	**GN24-0655 **GN24-0496 **GN24-0497 **GN33-7051 **GN33-7052		 3811 PRINTER CONTROL UNIT COMPONENT DESCRIPTION AND OPERATOR'S GUIDE IBM 3215 CONSOLE PRINTER-KEYBOARD COMPONENT DESCRIPTION IBM 3210 CONSOLE PRINTER-KEYBOARDS COMPONENT DESCRIPTION IBM 3210 CONSOLE PRINTER-KEYBOARDS COMPONENT DESCRIPTION IBM 3210 CONSOLE PRINTER-KEYBOARDS COMPONENT DESCRIPTION IBM 325 MODEL 18 INTERFACE SWITCH UNIT RPQ 811301 INSTALLATION MANUALPHYSICAL PLANNING IBM 1972 MODEL 14 INTERFACE SWITCH UNIT RPQ 811503 INSTALLATION MANUALPHYSICAL PLANNING IBM 1972 MODEL 1 PRODUCTION TERMINAL IBM 1972 MODEL 1 PRODUCTION TERMINAL IBM 1972 MODEL 1 PRODUCTION TERMINAL IBM 1972 MODEL 1 PRODUCTION TERMINAL 1972 MODEL 4 INSTRUCTION CONSOLE OPERATOR'S GUIDE IBM 1972 MODEL 3 PRODUCTION TERMINAL 1972 MODEL 4 INSTRUCTION CONSOLE OPERATOR'S GUIDE IBM 1972 MODEL 3 PRODUCTION TERMINAL 1972 MODEL 4 INSTRUCTION CONSOLE OPERATOR'S GUIDE IBM EMULATOR FOR RCA 301 ON SYSTEM/370 USING DOS AND DOS/VS PLANNING GUIDE - PROGRAM NUMBER 5799-ADR IBM EMULATOR FOR RCA 301 ON SYSTEM/370 USING DOS AND DOS/VS (PRPQ): PLANNING GUIDE, PROG. NO. 5799-ADT EMULATOR FOR HONEYWELL SERIES 200 ON SYSTEM/370 USING DOS AND DOS/VS (PRPQ); PLANNING GUIDE, PROG. NO. 5799-ADT IBM EMULATOR MANUAL FOR RCA 301 ON SYSTEM/370 USING DOS & DOS/VS (PRPQ); PLANNING GUIDE, PROG. NO. 5799-ADT IBM EMULATOR MANUAL FOR RCA 301 ON SYSTEM/370 USING DOS & DOS/VS (PRPQ); PLANNING GUIDE, PROG. NO. 5799-ADT IBM EMULATOR MANUAL FOR RCA 301 ON SYSTEM/370 USING DOS & DOS/VS, PROG. NO. 5799-ADR IBM EMULATOR MANUAL FOR RCA 301 ON SYSTEM/370 USING DOS & DOS/VS, PROG. NO. 5799-ADR IBM EMULATOR MANUAL FOR RCA 301 ON SYSTEM/370 USING DOS & DOS/VS, PROG. NO. 5799-ADR
01 01 15 15 15 01 14 35 35 35 35 04 04	**GA24-3552-2 **GA24-3557-6# GA24-3557-6# GA24-3557-6# **GA24-3561-0 **GA24-3566-0 **GA24-3566-0 **GA24-3566-0 **GA24-3590-0 **GA24-3590-0 **GA24-3595-0 **GA24-3604-1 **GA24-3605-1 **GA24-3612-1 **GA24-3619-0	**GN24-0655 **GN24-0496 **GN24-0497 **GN33-7051 **GN33-7052		 3811 PRINTER CONTROL UNIT COMPONENT DESCRIPTION AND OPERATOR'S GUIDE IBM 3215 CONSOLE PRINTER-KEYBOARD COMPONENT DESCRIPTION IBM 3210 CONSOLE PRINTER-KEYBOARDS COMPONENT DESCRIPTION IBM SYSTEM/370 MODEL 145 FUNCTIONAL CHARACTERISTICS IBM 1925 MODEL 18 INTERFACE SWITCH UNIT RPQ 811301 INSTALLATION MANUALPHYSICAL PLANNING IBM 2911 MODEL 14 INTERFACE SWITCH UNIT RPQ 811503 INSTALLATION MANUALPHYSICAL PLANNING IBM 1972 MODEL 14 INTERFACE SWITCH UNIT RPQ 811503 INSTALLATION MANUALPHYSICAL PLANNING IBM 1972 MODEL 3 PRODUCTION TERMINAL IBM 1972 MODEL 4 INSTRUCTION CONSOLE INSTALLATION MANUAL PHYSICAL PLANNING COMPONENT DESCRIPTION IBM SYSTEM/370 MODEL 145 CHANNEL CHARACTERISTICS IBM 1972 MODEL 3 PRODUCTION TERMINAL 1972 MODEL 4 INSTRUCTION CONSOLE OPERATOR'S GUIDE IBM EMULATOR FOR RCA 301 ON SYSTEM/370 USING DOS AND DOS/VS PLANNING GUIDE - PROGRAM NUMBER 5799-ADR IBM EMULATOR FOR HONEYWELL SERIES 200 ON SYSTEM/370 USING DOS AND DOS/VS (PRQ): PLANNING GUIDE, PROG. NO. 5799-ADT EMULATOR FOR HONEYWELL SERIES 200 ON SYSTEM/370 USING DOS AND DOS/VS (PRQ), PROG. NO. 5799-ADT IBM EMULATOR FOR HONEYWELL SERIES 200 ON SYSTEM/370 USING DOS AND DOS/VS (PRQ), PROG. NO. 5799-ADT IBM EMULATOR FOR HONEYWELL SERIES 200 ON SYSTEM/370 USING DOS AND DOS/VS (PRQ), PROG. NO. 5799-ADT IBM EMULATOR FOR HONEYWELL SERIES 200 ON SYSTEM/370 USING DOS & DOS/VS, PROG. NO. 5799-ADT IBM EMULATOR FOR HONEYWELL SERIES 200 ON SYSTEM/370 IBM S890 DOCUMENT PROCESSOR MACHINE AND PROGRAMMING DESCRIPTION 3890 DOCUMENT PROCESSOR OPERATOR'S GUIDE
01 01 15 15 15 01 14 35 35 35 35 04 04	**GA24-3552-2 **GA24-3557-6# GA24-3557-5# **GA24-3561-0 **GA24-3562-0 **GA24-3566-1# GA24-3566-0# **GA24-3566-0# **GA24-3590-0 **GA24-3590-0 **GA24-3595-0 **GA24-3604-1 **GA24-3605-1 **GA24-3612-1	**GN24-0655 **GN24-0496 **GN24-0497 **GN33-7051 **GN33-7052		 3811 PRINTER CONTROL UNIT COMPONENT DESCRIPTION AND OPERATOR'S GUIDE IBM 3215 CONSOLE PRINTER-KEYBOARD COMPONENT DESCRIPTION IBM 3210 CONSOLE PRINTER-KEYBOARDS COMPONENT DESCRIPTION IBM SYSTEM/370 MODEL 145 FUNCTIONAL CHARACTERISTICS IBM 1925 MODEL 18 INTERFACE SWITCH UNIT RPQ 811301 INSTALLATION MANUALPHYSICAL PLANNING IBM 2911 MODEL 14 INTERFACE SWITCH UNIT RPQ 811503 INSTALLATION MANUALPHYSICAL PLANNING IBM 1972 MODEL 14 INTERFACE SWITCH UNIT RPQ 811503 INSTALLATION MANUALPHYSICAL PLANNING IBM 1972 MODEL 14 INSTRUCTION TERMINAL IBM 1972 MODEL 14 INSTRUCTION TERMINAL IBM 1972 MODEL 3 PRODUCTION TERMINAL IBM 1972 MODEL 3 PRODUCTION TERMINAL PHYSICAL PLANNING COMPONENT DESCRIPTION IBM SYSTEM/370 MODEL 145 CHANNEL CHARACTERISTICS IBM 1972 MODEL 3 PRODUCTION TERMINAL 1972 MODEL 4 INSTRUCTION CONSOLE OPERATOR'S GUIDE IBM EMULATOR FOR RCA 301 ON SYSTEM/370 USING DOS AND DOS/VS PLANNING GUIDE - PROGRAM NUMBER 5799-ADR IBM EMULATOR FOR HONEYWELL SERIES 200 ON SYSTEM/370 USING DOS AND DOS/VS (PRPQ): PLANNING GUIDE, PROG. NO. 5799-ADT IBM EMULATOR MANUAL FOR RCA 301 ON SYSTEM/370 USING DOS AND DOS/VS (PRPQ), PLANNING GUIDE, PROG. NO. 5799-ADT IBM EMULATOR MANUAL FOR RCA 301 ON SYSTEM/370 USING DOS & DOS/VS, PROG. NO. 5799-ADT IBM EMULATOR MANUAL FOR RCA 301 ON SYSTEM/370 USING DOS & DOS/VS, PROG. NO. 5799-ADT IBM EMULATOR MANUAL FOR RCA 301 ON SYSTEM/370 USING DOS & DOS/VS, PROG. NO. 5799-ADR IBM EMULATOR MANUAL FOR RCA 301 ON SYSTEM/370 USING DOS & DOS/VS, PROG. NO. 5799-ADR IBM 3890 DOCUMENT PROCESSOR OPERATOR'S GUIDE COMPONENT PROCESSOR OPERATOR'S GUIDE COMPONENT PROCESSOR OPERATOR'S GUIDE COMPONENT SUMMARY-2835 STORAGE CONTROL
01 01 15 15 01 14 35 35 35 35 04 04	**GA24-3552-2 **GA24-3557-6# GA24-3557-6# GA24-3557-6# **GA24-3561-0 **GA24-3566-0 **GA24-3566-0 **GA24-3566-0 **GA24-3590-0 **GA24-3590-0 **GA24-3595-0 **GA24-3604-1 **GA24-3605-1 **GA24-3612-1 **GA24-3619-0	**GN24-0655 **GN24-0496 **GN24-0497 **GN33-7051 **GN33-7052		 3811 PRINTER CONTROL UNIT COMPONENT DESCRIPTION AND OPERATOR'S GUIDE IBM 3215 CONSOLE PRINTER-KEYBOARD COMPONENT DESCRIPTION IBM 3210 CONSOLE PRINTER-KEYBOARDS COMPONENT DESCRIPTION IBM SYSTEM/370 MODEL 145 FUNCTIONAL CHARACTERISTICS IBM 1925 MODEL 18 INTERFACE SWITCH UNIT RPQ 811301 INSTALLATION MANUALPHYSICAL PLANNING IBM 2911 MODEL 14 INTERFACE SWITCH UNIT RPQ 811503 INSTALLATION MANUALPHYSICAL PLANNING IBM 1972 MODEL 14 INTERFACE SWITCH UNIT RPQ 811503 INSTALLATION MANUALPHYSICAL PLANNING IBM 1972 MODEL 3 PRODUCTION TERMINAL IBM 1972 MODEL 4 INSTRUCTION CONSOLE INSTALLATION MANUAL PHYSICAL PLANNING COMPONENT DESCRIPTION IBM SYSTEM/370 MODEL 145 CHANNEL CHARACTERISTICS IBM 1972 MODEL 3 PRODUCTION TERMINAL 1972 MODEL 4 INSTRUCTION CONSOLE OPERATOR'S GUIDE IBM EMULATOR FOR RCA 301 ON SYSTEM/370 USING DOS AND DOS/VS PLANNING GUIDE - PROGRAM NUMBER 5799-ADR IBM EMULATOR FOR HONEYWELL SERIES 200 ON SYSTEM/370 USING DOS AND DOS/VS (PRQ): PLANNING GUIDE, PROG. NO. 5799-ADT EMULATOR FOR HONEYWELL SERIES 200 ON SYSTEM/370 USING DOS AND DOS/VS (PRQ), PROG. NO. 5799-ADT IBM EMULATOR FOR HONEYWELL SERIES 200 ON SYSTEM/370 USING DOS AND DOS/VS (PRQ), PROG. NO. 5799-ADT IBM EMULATOR FOR HONEYWELL SERIES 200 ON SYSTEM/370 USING DOS AND DOS/VS (PRQ), PROG. NO. 5799-ADT IBM EMULATOR FOR HONEYWELL SERIES 200 ON SYSTEM/370 USING DOS & DOS/VS, PROG. NO. 5799-ADT IBM EMULATOR FOR HONEYWELL SERIES 200 ON SYSTEM/370 IBM S890 DOCUMENT PROCESSOR MACHINE AND PROGRAMMING DESCRIPTION 3890 DOCUMENT PROCESSOR OPERATOR'S GUIDE
01 01 15 15 01 14 35 35 35 35 04 04	**GA24-3552-2 **GA24-3557-6# GA24-3557-5# **GA24-3557-5# **GA24-3561-0 **GA24-3566-0# **GA24-3566-0# **GA24-3573-1 **GA24-3590-0 **GA24-3590-0 **GA24-3595-0 **GA24-3605-1 **GA24-3605-1 **GA24-3619-0 **GA24-3619-0 **GA26-1589-3	**GN24-0655 **GN24-0496 **GN24-0497 **GN33-7051 **GN33-7052		 3811 PRINTER CONTROL UNIT COMPONENT DESCRIPTION AND OPERATOR'S GUIDE IBM 3215 CONSOLE PRINTER-KEYBOARD COMPONENT DESCRIPTION IBM 3210 CONSOLE PRINTER-KEYBOARDS COMPONENT DESCRIPTION IBM 3210 CONSOLE PRINTER-KEYBOARDS COMPONENT DESCRIPTION IBM 3210 CONSOLE PRINTER-KEYBOARDS COMPONENT DESCRIPTION IBM 3210 CONSOLE 145 FUNCTIONAL CHARACTERISTICS IBM 1925 MODEL 18 INTERFACE SWITCH UNIT RPQ 811301 INSTALLATION MANUALPHYSICAL PLANNING IBM 1971 MODEL 14 INTERFACE SWITCH UNIT RPQ 811503 INSTALLATION MANUALPHYSICAL PLANNING IBM 1972 MODEL 3 PRODUCTION TERMINAL IBM 1972 MODEL 4 INSTRUCTION CONSOLE INSTALLATION MANUAL PHYSICAL PLANNING COMPONENT DESCRIPTION IBM SYSTEM/370 MODEL 145 CHANNEL CHARACTERISTICS IBM 1972 MODEL 3 PRODUCTION TERMINAL 1972 MODEL 4 INSTRUCTION CONSOLE OPERATOR'S GUIDE IBM EMULATOR FOR RCA 301 ON SYSTEM/370 USING DOS AND DOS/VS PLANNING GUIDE - PROGRAM NUMBER 5799-ADR IBM EMULATOR FOR RCA 301 ON SYSTEM/370 USING DOS AND DOS/VS PLANNING FOR HONEYWELL SERIES 200 ON SYSTEM/370 USING DOS AND DOS/VS (PRPQ): PLANNING GUIDE, PROG. NO. 5799-ADT EMULATOR FOR HONEYWELL SERIES 200 ON SYSTEM/370 USING DOS AND DOS/VS (PRPQ), PROG. NO. 5799-ADR IBM EMULATOR MANUAL FOR RCA 301 ON SYSTEM/370 USING DOS (DS (PRC), PROG. NO. 5799-ADR IBM EMULATOR MANUAL FOR RCA 301 ON SYSTEM/370 USING DOS & DOS/VS, PROG. NO. 5799-ADR IBM EMULATOR MANUAL FOR RCA 301 ON SYSTEM/370 USING DOS & DOS/VS, PROG. NO. 5799-ADR IBM EMULATOR MANUAL FOR RCA 301 ON SYSTEM/370 USING DOS & DOS/VS, SOR ACHINE AND PROGRAMMING DESCRIPTION 3890 DOCUMENT PROCESSOR OPERATOR'S GUIDE COMPONENT SUMMARY-2835 STORAGE CONTROL 2305 FIXED HEAD STORAGE

14	**GA26-1599-2	**GN26-0289	
15	**GA26-1600-1		
07	**GA26-1606-2		
07	**GA26-1615-3	**GN26-0310	
07	**GA26-1617-3	**GN26-0311	
07	**GA26-1619-3	**GN26-0313	**GN 26-0 317
07	**GA26-1620-2	**GN26-0312	
15	**GA26-1621-1		
07	**GA26-1625-1		
07	**GA26-1630-1		
13	**GA26-1632-1		
03	**GA26-1633-0		
07	**GA26-3599-6#		
•••			
07	**GA26-3633-1		
08	**GA26-4187-2		
07 02	**GA26-5756-10 **GA26-5893-7		
02			
07	**GA26-5988-7		
0.0	*******		
06	**GA27-2700-5		
06	**GA27-2701-3#		
•	*****		
06	**GA27-2702-0		
09	**GA27-2703-2#		
09	**GA27-2704-1		
09	**GA27-2712-1		
06	**GA27-2721-1#		
10	**GA27-2725-2	**GN22-0341	**GN22-0340
		**GN22~0339	**GN22-0331
05	**GA27-2726-1		
15	**GA27-2727-1		
1.5	COME / EVEN I		
06	**GA27-2730-0		
06	**GA27-2731-2	**GN27-2945	
14	**GA27-2737-0		
09	**GA27-2739-5#		
	GA27-2739-4#		
14	**GA27-2740-0		
15	**GA27-2741-0		
09	**GA27-2742-3	**GN31-0065	
09 09	**GA27-2749-4 **GA27-2750-2		
14	**GA27-2752-0		
14	**GA27-2753-3		
14	**GA27-2758-0		
14	++GA27~2756~0		
01	**GA27-2770-0		
01	**GA27-2771-0		
01	**GA27-2772-0		
14	**GA27-2773-1		
13	**GA27-2774-1		
14	**GA27-2775-2		
09	**GA27-3001-1		
09	**GA27-3004-2#		
09	**GA27-3005-3		
15	**GA27-3006-4#	**GN27-3144	
09	GA27-3006-3# **GA27-3011-1		
09	**GA27-3011-1 **GA27-3013-2		
09	**GA27-3015-3#		
09	**GA27-3016-2		
15	**GA27-3017-6#		
15	**GA27-3019-3	**GN27-3130	
00	**GA27-3021-2		
09	**GA27-3029-1		
09	**GA27-3035-3		
00	**6427-3038-1		
09 09	**GA27-3038-1 **GA27-3039-0		

IBM 2730 MODEL 1 TRANSACTION VALIDATION TERMINAL, IBM 2968 MODEL 9 AND MODEL 12 RECEIVER-TERMINAL CONTROL UNIT 2730 MODEL 1, 2968 MODEL 9, AND 2968 MODEL 12: INSTALLATION MANUAL - PHYSICAL PLANNING IBM 2319 DISK STORAGE - A-SERIES, COMPONENT DESCRIPTION INTRODUCTION IBM 3330 A-SERIES DISK STORAGE - SYSTEM LIBRARY REFERENCE MANUAL FOR IBM 3830 STORAGE CONTROL MODEL 2 IBM 3310 CONDUNENT SIMMARY TBM 3340 COMPONENT SUMMARY REFERENCE MANUAL FOR IBM INTEGRATED STORAGE CONTROL INSTALLATION MANUAL PHYSICAL PLANNING IBM 2984 MODEL 1 CASH ISSUING TERMINAL RPQ 834660 IBM 3348 DATA MODULE HANDLING PROCEDURES IBM 3330 SERIES DISK STORAGE MODEL 1 TO MODEL 11 (ELEVEN) CUSTOMER CONVERSION GUIDE IBM 3340 DISK/STORAGE - FIXED HEAD FEATURE USERS GUIDE FORMS DESIGN REFERENCE GUIDE FOR THE IBM 3800 PRINTING SUBSYSTEM. IBM SYSTEM/360 COMPONENT DESCRIPTIONS - 2314 DIRECT ACCESS STORAGE FACILITY AND 2844 AUXILIARY STORAGE CONTROL DATA CELL HANDLING GUIDE DISKETTE HANDLING PROCEDURES IBM DISK PACK AND CARTRIDGE HANDLING PROCEDURES IBM SYSTEM/360 AND SYSTEM/370 COMPONENT DESCRIPTION AND OPERATING PROCEDURES: IBM 2560 MULTI-FUNCTION CARD MACHINE IBM SYSTEM/360 COMPONENT DESCRIPTIONS--2841 AND ASSOCIATED DASD IBM SYSTEM/360 COMPONENT DESCRIPTION: IBM 2260 DISPLAY STATION IBM 2848 DISPLAY CONTROL IBM 2848 DISPLAY CONTROL IBM SYSTEM/360 COMPONENT DESCRIPTION IBM 2250 DISPLAY UNIT MODEL 1 IBM SYSTEM/360 COMPONENT DESCRIPTION IBM 2250 DISPLAY UNIT MODEL 2 IBM 2840 DISPLAY CONTROL MODEL 1 IBM 2703 TRANSMISSION CONTROL COMPONENT DESCRIPTION IBM SYSTEM/360 COMPONENT DESCRIPTION IBM 2711 LINE DESCRIPTION IBM 2711 LINE ADAPTER UNIT COMPONENT DESCRIPTION: IBM 7770 AUDIO RESPONSE UNIT MODEL 3 IBM SYSTEM/360 COMPONENT DESCRIPTION IBM 2250 DISPLAY UNIT MODEL 3 IBM 2840 DISPLAY CONTROL MODEL 2 IBM 50 MAGNETIC DATA INSCRIBER COMPONENT DESCRIPTION IBM SYSTEM/360 COMPONENT DESCRIPTION IBM 2495 TAPE CARTRIDGE READER IBM SYSTEM/360 CUSTOM SYSTEMS UNIT 2909 MODEL 3 -ASYNCHRONOUS DATA CHANNEL RPQ F13299 RPQ 882045 INSTALLATION BULLETIN-PHYSICAL PLANNING COMPONENT DESCRIPTION IBM 2285 DISPLAY COPIER IBM SYSTEM/360 COMPONENT DESCRIPTION IBM 2265 DISPLAY STATION IBM 2845 DISPLAY CONTROL IBM 2909-3 ASYNCHRONOUS DATA CHANNEL RPQ F13299 CUSTOM FEATURE DESCRIPTION AN INTRODUCTION TO THE IBM 3270 INFORMATION DISPLAY SYSTEM IBM 7412 MODEL 1 CONSOLE, CUSTOM SYSTEMS RPQ AA2846, CUSTOM FEATURE DESCRIPTION INSTALLATION BULLETIN PHYSICAL PLANNING FOR IBM 7412 CONSOLE MODEL 1 CUSTOM SYSTEMS RPQ AA2846 OPERATOR'S GUIDE FOR IBM 3270 INFORMATION DISPLAY SYSTEMS IBM 3270 INFORMATION DISPLAY SYSTEM COMPONENT DESCRIPTION IBM 3270 PROBLEM DETERMINATION GUIDE IBM 3284/3286 PRINTER CUSTOM FEATURE DESCRIPTION MARGIN STOP VARIABLE RPQ #EB3995 IBM 3284/3286 PRINTER CUSTOM FEATURE DESCRIPTION WARGIN 51 FORMS INDEX CONTROL (RPQ EB4324) IBM 3270 INFORMATION DISPLAY SYSTEM CUSTOM FEATURE DESCRIPTION, DUAL CASE CHARACTER SET RPQ 8K0366 A GUIDE TO 60 HEREZ UPS SELECTION A GUIDE TO 50 HERTZ UPS SELECTION A UPS INSTALLATION PLANNING GUIDE IBM 3284/3286 PRINTER CUSTOM FEATURE DESCRIPTION: FORMS TRACTOR (RPQ WD 4031) A GUIDE TO USING THE TEST REQUEST FEATURE ON IBM 3270 INFORMATION DISPLAY SYSTEMS INFORMATION DISPLAY SISTEMS IBM 3270 INFORMATION DISPLAY SYSTEM CUSTOM FEATURE DESCRIPTION SIGNATURE DISPLAY (RPQS 7U0010, 8K0438) IBM 2740/2741 COMMUNICATIONS TERMINAL - OPERATOR'S GUIDE GENERAL INFORMATION - BINARY SYNCHRONOUS COMMUNICATIONS IBM 2780 DATA TRANSMISSION TERMINAL - COMPONENT DESCRIPTION IBM REMOTE MULTIPLEXERS AND COMMUNICATIONS TERMINALS INSTALLATION MANUAL - PHYSICAL PLANNING IBM 2760 OPTICAL IMAGE UNIT COMPONENT DESCRIPTION SYSTEM COMPONENTS: IBM 2770 DATA COMMUNICATION SYSTEM IBM 2790 DATA COMMUNICATION SYSTEM COMPONENT DESCRIPTION IBM 2790 SYSTEM SUMMARY IBM 2790 DATA COMMUNICATION SYSTEM INSTALLATION MANUAL PHYSICAL PLANNING IBM 2770 DATA COMMUNICATION SYSTEM INSTALLATION MANUAL--PHYSICAL PLANNING IBM 2790 CONFIGURATOR 1BM 2790 CONFIGURATOR 2721 PORTABLE AUDIO TERMINAL 1BM 2790 DATA COMMUNICATION SYSTEM OPERATOR'S GUIDE OPERATOR'S GUIDE: IBM 2770 DATA COMMUNICATION SYSTEM 1BM 2721 PORTABLE AUDIO TERMINAL OPERATOR'S HANDBOOK

09	**GA27-3043-2			IBM 3735 PROGRAMMABLE BUFFERED TERMINAL CONCEPT
15	**GA27-3044-1			AND APPLICATION IBM 2976 MOBILE TERMINAL SYSTEM CUSTOM SYSTEM DESCRIPTION
09	**GA27-3051-2			OPERATOR'S GUIDE - PHYSICAL PLANNING INTRODUCTION TO THE 3704 & 3705 COMMUNICATIONS CONTROLLERS
09	**GA27-3058-3# **GA27-3061-2 **GA27-3062-2 **GA27-3063-2	**GN27-3131		IBM 3872 MODEM USER'S GUIDE IBM 3735 PROGRAMMABLE BUFFERED TERMINAL OPERATOR'S GUIDE IBM 3872 MODEM PROBLEM DETERMINATION CARD COMPONENT INFORMATION FOR THE IBM 3780 DATA COMMUNICATION
14	**GA27-3066-2			TERMINAL SUPPLEMENTARY OPERATOR'S AND PROGRAMMER'S GUIDE INFORMATION
14	**GA27-3069-0			CARD IBM 3735 WITH IBM 129 CARD DATA RECORDER (RPQ#EB1935) SUPPLEMENTARY OPERATOR'S AND PROGRAMMER'S GUIDE INFORMATION
	**GA27-3073-0 **GA27-3086-1	**GA27-3091-1		IBM 3735 WITH IBM KEYPAD UNIT AND FILE SEARCH (RPQ #853102) IBM 3735 WITH AUTO FDP EXECUTION RPQ #MB7057 OPERATOR'S CARD GUIDE TO USING THE IBM 3704 COMMUNICATIONS CONTROLLER CONTROL PANEL
09 09 09	**GA27-3087-1 **GA27-3091-1 **GA27-3092-1 **GA27-3093-0 **GA27-3094-1	**GA27-3092-1		GUIDE TO USING THE IBM 3705 CONTROL PANEL IBM 3704 OPERATOR REFERENCE SUMMARY IBM 3705 OPERATOR REFERENCE SUMMARY SYNCHRONOUS DATA LINK CONTROL GENERAL INFORMATION OPERATING PROCEDURES GUIDE: IBM 3774 AND 3775 COMMUNICATION TERMINALS
	**GA27-3095-1 **GA27-3096-1			REFERENCE CARD: IBM 3774 AND 3775 COMMUNICATION TERMINALS IBM 3767 MODELS 1 & 2 COMMUNICATION TERMINAL COMPONENT DESCRIPTION
09 09 09	**GA27-3097-1 **GA27-3099-0 **GA27-3103-0	**GN27-3146		IBM 3770 DATA COMMUNICATION SYSTEM SYSTEM COMPONENTS SYSTEM NETWORK ARCHITECTURE - SYSTEM SUMMARY 3770 DATA COMMUNICATION SYSTEM CUSTOMER SITE PREPARATION GUIDE
09	**GA27-3104-0			3767 COMMUNICATION TERMINAL CUSTOMER SITE PREPARATION GUIDE
09 05	**GA27-3106-1# GA27-3106-0# **GA32-0006-3			OPERATOR'S INTRODUCTION TO THE 3767 COMMUNICATION TERMINAL TAPE SPECIFICATIONS FOR IBM ONE-HALF INCH TAPE DRIVES AT:
	**GA 32-0007-2 **GA 32-0015-0			556 AND 800 BPI AND 3200 FCI COMPONENT DESCRIPTION IBM 2420 MODEL 5 MAGNETIC TAPE UNIT IBM 3410/3411 MAGNETIC TAPE SUBSYSTEM COMPONENT SUMMARY
	**GA32-0020-3 **GA32-0021-1			MANUAL 3803/3420 MAGNETIC TAPE SUBSYSTEMS IBM 3803-2/3420 MAGNETIC TAPE SUBSYSTEMS
05	**GA32-0022-0			SUBSYSTEM DESCRIPTION IBM 3410/3411 MAGNETIC TAPE SUBSYSTEM COMPONENT DESCRIPTION
07	**GA32-0023-1 **GA32-0028-1# **GA33-0001-1			MANUAL IBM 3803/3420 CUSTOMER CONVERSION GUIDE INTRODUCTION TO THE IBM 3850 MASS STORAGE SYSTEM (MSS) IBM 3875 MODEM USER'S GUIDE
01	**GA33-0002-1 **GA33-1506-2	**GN33-0008 **GN33-1591 **GN33-1618	**GN33-1602	IBM 3874 MODEM USER'S GUIDE IBM SYSTEM/370MODEL 125 FUNCTIONAL CHARACTERISTICS
00	**GA33-1507-3 **GA33-1508-1	**GN19-6259		IBM SYSTEM/370 MODEL 125 CONFIGURATOR IBM 3125 PROCESSING UNIT INTEGRATED COMMUNICATIONS ADAPTER: CONFIGURATOR MANUAL
01	**GA33-1509-1 **GA33-1510-1	**GN33-1604 **GN33-1620	**GN33-1628	OPERATOR'S LIBRARY: SYSTEM/370 MODEL 125 PROCEDURES IBM SYSTEM/370 MODEL 115 FUNCTIONAL CHARACTERISTICS
01	**GA33-1511-3 **GA33-1512-0 **GA33-1513-0	**GN33-1616 **GN19-6258		IBM SYSTEM/370 MODEL 115 CONFIGURATOR IBM SYSTEM/370 MODEL 125 CHANNEL CHARACTERISTICS IBM 3115 PROCESSING UNIT INTEGRATED COMMUNICATIONS ADAPTER CONFIGURATOR
	**GA33-1514-0 **GA33-1515-1	**GN33-1603 **GN33-1614	**GN33-1629	OPERATOR'S LIBRARY SYSTEM/370 MODEL 115 PROCEDURES IBM 3203 PRINTER COMPONENT DESCRIPTION AND OPERATOR'S GUIDE
	**GA33-1516-0 **GA33-3005-6#	**GN33-1627 **GN24-0699	**GN33-1615 **GN24-0703	IBM SYSTEM/370 MODEL 115 CHANNEL CHARACTERISTICS IBM SYSTEM/370 MODEL 135 FUNCTIONAL CHARACTERISTICS
	**GA33-3007-3# GA33-3007-2#	**GN24-0707 GN24-0708	**GN24-0713	IBM SYSTEM/370 MODEL 135 FONCTIONAL CHARACTERISTICS IBM SYSTEM/370 MODEL 135-TERMINAL ADAPTER TYPE I MODEL II (FOR ICA): SPECIAL FEATURE DESCRIPTION SYSTEM LIBRARY MANUAL
13	GA33-3007-1# **GA33-3008-1			IBM SYSTEM/370 MODEL 135 TERMINAL ADAPTER TYPE III FOR ICA:
13	**GA33-3009-3# GA33-3009-2# GA33-3009-1#			SPECIAL FEATURE DESCRIPTION IBM SYSTEM/370 MODEL 135-SYNCHRONOUS DATA ADAPTER TYPE II (FOR ICA): SPECIAL FEATURE DESCRIPTION
	**GA33-3010-1 **GA33-3011-1#	**GN24-0674		IBM SYSTEM/370 MODEL 135 CHANNEL CHARACTERISTICS IBM SYSTEM/370 MODEL 135 - TELEGRAPH ADAPTER TYPE II
00	GA33-3011-0# **GA33-3014-3	**GN24-0700	**GN24-0706	(FOR ICA): SPECIAL FEATURE DESCRIPTION MANUAL IBM SYSTEM/370 MODEL 135 CONFIGURATOR
14	**GA33-3015-1	**GN24-0710		REFERENCE MANUAL FOR IBM 5985 COLOR DISPLAY CONTROL UNIT MODEL H02 AND IBM 5941 DISPLAY CONSOLE, MODEL H02 (SEE
14	**GA33-3016-0			ABSTRACT FOR RPQS) IBM 3740 DATA ENTRY SYSTEM SPECIAL SELF-CHECK NUMBER DEVICE CUSTOM UNIT DESCRIPTION RPQS USA WE0408, 207465; WT X10260
08	**GA33-4500-2			IBM SYSTEM/360 COMPONENT DESCRIPTION RPQS USA WEU408, Z0/465, WT ALU260 IBM SYSTEM/360 COMPONENT DESCRIPTIONS - 2826 PAPER TAPE CONTROL UNIT 1017 PAPER TAPE READER 1018 PAPER TAPE PUNCH
09	**GA34-0016-1			IBM 5275 DIRECT NUMERICAL CONTROL STATION INTRODUCTION AND COMPONENT DESCRIPTION
	**GA34-1507-2	**GN34-1523		IBM SYSTEM/7-360/370 CHANNEL ATTACHMENT: GENERAL INFORMATION MANUAL, RPQ D08112
	**GA34-1511-1			SYSTEM/370 IBM 5098-N05 SENSOR BASED CONTROL UNIT GENERAL INFORMATION MANUAL
14	**GA34-1531-1			IBM 5275 MACHINE TOOL CONTROL UNIT (MCU) ACCESSORY RPQ D08286: GENERAL INFORMATION MANUAL

09	**GA36-0001-1		IBM 4872 MODEM MODEL 1
	**GA36-0002-1		IBM 4481 FILM READER/RECORDER
	**GA36-0003-1 **GA36-0004-0		4481 FILM READER/RECORDER PROGRAMMER'S GUIDE IBM 4872 MODEM MODELS 2 AND 3
97	SBOF-2250-0		PTF FOR OS/VS2
97	**SBOF-6375-0		PTF PROGRAM NUMBER 370N-AS 465 ASSEMBLER BASIC MODULES FOR 370 DOS
97	**SBOF-6376-0		PTF PROGRAM NUMBER 370N-CL-453
97	**SBOF-6377-0		SYS. CONT. AND BASIC IOCS FOR 370 DOS PTF PROGRAM NUMBER 370N-CQ-469
97	**SBOF-6378-0		BTAM FOR 370 DOS PTF PROGRAM NUMBER 370N-CQ-470
97	**SBOF-6379-0		QTAM FOR 370 DOS PTF PROGRAM NUMBER 370N-DN-481
97	**SBOF-6380-0		ON LINE TEST EXEC. PROG. FOR 370 DOS PTF PROGRAM NUMBER 370N-EU-490
97	**SBOF-6381-0		EMULATOR FOR 370 DOS PTF PROGRAM NUMBER 370N-IO-454
	**SBOF-6382-0		DIRECT ACCESS METHOD FOR 370 DOS PTF PROGRAM NUMBER 370N-IO-455
	**SBOF-6383-0		CONSECUTIVE DISK IOCS FOR 370 DOS PTF PROGRAM NUMBER 370N-IO-456
	**SBOF-6384-0		CONSECUTIVE TAPE IOCS FOR 370 DOS PTF PROGRAM NUMBER 370N-IO-457
	**SBOF-6385-0		ISFMS FOR 370 DOS PTF PROGRAM NUMBER 370N-IO-458
	**SBOF-6386-0		CONSECUTIVE PT LOCS FOR 370 DOS PTF PROGRAM NUMBER 370N-IO-476, COMPILER I/O MODULES FOR
			370 DOS
	**SBOF-6387-0		PTF PROGRAM NUMBER 370N-IO-477 1259/1412/1419 MICR IOCS FOR 370 DOS
	**SBOF-6388-0		PTF PROGRAM NUMBER 370N-IO-478 OPTICAL CHARACTER READER FOR 370 DOS
	**SBOF-6389-0		PTF PROGRAM NUMBER 370N-CQ-493 3735 TERMINAL SUPPORT FOR 370 DOS
	**SBOF-6390-0		PTF PROGRAM NUMBER 370N-UT-491 SYSTEM UTILITY PROGRAM FOR 370 DOS
	**SBOF-6391-0		PTF PROGRAM NUMBER 370N-UT-492 EREP FOR 370 DOS
	**SBOF-6392-0		PTF PROGRAM NUMBER 370N-SV-495 2311/2314/3330 SUPERVISOR FOR 370 DOS
97	**SBOF-6393-0 **SBOF-6400-0		M20 EMULATOR (VERSION 4) PTF'S - PROG. NO. 370N-IC-002 PTF LISTINGS FOR OS/VS1
	**SBOF-6401-0		DOS PTF - PROGRAM NUMBER 5744-AS1
	**SBOF-6402-0 **SBOF-6403-0		155, 158/7074 EMUL PTF PROGRAM NUMBER 5744-AJ1 165, 168/7080 EMULATOR - PTF PROGRAM NUMBER 5744-AL1
	**SBOF-6404-0		165, 168/7094 EMULATOR - PTF PROGRAM NUMBER 5744-AM1
97	**SBOF-6405-0		165, 168/7074 EMULATOR PTF LISTINGS FOR PROGRAM NO. 5744-AK1
97	**SBOF-6407-0		EMULATOR PTF PROGRAM 5744-AH1
	**SBOF-6440-0		PTF'S FOR DOS/VS ASSEMBLER COMPONENT NO. 5745-SC-ASM
99 30	SBOF-8210-0 **GB21-0411-0		OS/VS2 SCHEDULER AND SUPERVISOR LOGIC GRAPHPAK - INTERACTIVE GRAPHICS PACKAGE FOR APL/360
			PROG. NO. 5798-AGK - FDP AVAILABILITY NOTICE
30	**SB21-0412-0		GRAPHPAK - INTERACTIVE GRAPHICS PACKAGE FOR APL/360 FIELD DEVELOPED PROGRAM DESCRIPTION/OPERATIONS MANUAL
30	**LB21-0413-0		PROGRAM NUMBER 5798-AGK GRAPHPAK - INTERACTIVE GRAPHICS PACKAGE FOR APL/360
			FIELD DEVELOPED PROGRAM-SYSTEMS GUIDE PROGRAM NUMBER 5798-AGK
	**GB21-0414-0		GRAPHS AND HISTOGRAMS IN APL AVAILABILITY NOTICE - FDP NUMBER 5798-AGL
22	**SB21-0415-0		GRAPHS AND HISTOGRAMS IN APL PROGRAM DESCRIPTION/OPERATIONS MANUAL - FDP NUMBER 5798-AGL
	**LB21-0416-0	**LN20-6259	GRAPHS AND HISTOGRAMS IN APL SYSTEMS GUIDE - FDP NUMBER 5798-AGL
50	**GB21-0683-2		MINIMUM TELE-COMMUNICATION SYSTEM FOR S/370 AVAILABILITY NOTICE - FDP NUMBER 5798-ALN
50	**SB21-0684-4		MINIMUM TELE-COMMUNICATION SYSTEM FOR S/370 PROGRAM DESCRIPTION/OPERATIONS MANUAL - FDP NUMBER 5798-ALN
50	**LB21-0685-2		MINIMUM TELE-COMMUNICATION SYSTEM FOR S/370 SYSTEMS GUIDE FDP NUMBER 5798-ALN
30	**GB21-0686-2		DOS 2311/14/19 - 3330 DASD DEVICE INDEPENDENCE ROUTINES AVAILABILITY NOTICE - FDP NUMBER 5798-ALK
30	**SB21-0687-1		DOS 2311/14/19-3330 DASD DEVICE INDEPENDENCE ROUTINES PROGRAM DESCRIPTION/OPERATIONS MANUAL - FDP NUMBER 5798-ALK
30	**LB21-0688-0		DOS 2311/14/19-3330 DASD DEVICE INDEPENDENCE ROUTINES SYSTEMS GUIDE - FDP NUMBER 5798-ALK
30	**GB21-0740-2		DOS 3330 DATA SET CONVERSION AID AVAILABILITY NOTICE - FDP NUMBER 5798-AMN
30	**SB21-0741-1		DOS 3330 DATA SET CONVERSION AID PROGRAM DESCRIPTION/OPERATIONS MANUAL - FDP NUMBER 5798-AMN
30	**LB21-0742-1		DOS 3330 DATA SET CONVERSION AID SYSTEMS GUIDE - FDP NUMBER 5798-AMN
30	**GB21-0761-0		STREAM - A 3270 INFORMATION DISPLAY SYSTEM PROGRAMMING AID FOR SYSTEM/360, 370: FDP 5798-ANE, NOTICE
30	**SB21-0762-0	**SN20-6225	STREAM - A3270 INFORMATION DISPLAY SYSTEM PROGRAMMING AID FOR SYSTEM/360, 370 PROGRAM DESCRIPTION/OPERATIONS MANUAL
30	**LB21-0763-0		FDP NUMBER 5798-ANE STREAM - A3270 INFORMATION DISPLAY SYSTEM PROGRAMMING AID
	**GB21-0836-0		FOR SYSTEM/360,370 SYSTEMS GUIDE - FDP NUMBER 5798-ANE BURROUGHS 2500 SERIES COBOL TO IBM ANS COBOL CONVERSION AID
			AVAILABILITY NOTICE - FDP NUMBER 5798-APH

24	**SB21-0837-0			BURROUGHS 2500 SERIES COBOL TO IBM ANS COBOL CONVERSION AID
24	**LB21-0838-0			PROGRAM DESCRIPTION/OPERATIONS MANUAL - FDP NUMBER 5798-APH BURROUGHS 2500 SERIES COBOL TO IBM ANS COBOL CONVERSION AID
24	**GB21-0839-0			SYSTEMS GUIDE - FDP NUMBER 5798-APH NCR CENTURY COBOL TO IBM ANS COBOL: CONVERSION AID FOR
24	**SB21-0840-0			SYSTEM/360/370, FDP 5798-APG NOTICE IBM ANS COBOL CONVERSION AID FOR NCR CENTURY COBOL FOR SYSTEM/360/370 PROGRAM DESCRIPTION/OPERATIONS MANUAL - FDP
24	**LB21-0841-0			NUMBER 5798-APG IBM ANS COBOL CONVERSION AID FOR NCR CENTURY COBOL FOR SYSTEM/360/370 SYSTEMS GUIDE - FDP NUMBER 5798-APG
	**GB21-0857-0 **SB21-0858-0	**SN20-6287		OS/DITTO AVAILABILITY NOTICE - FDP NUMBER 5798-ARD OS/DITTO PROGRAM DESCRIPTION/OPERATIONS MANUAL - FDP NUMBER 5798-ARD
	**LB21-0859-1# LB21-0859-0#			OS/DITTO SYSTEMS GUIDE - FDP NUMBER 5798-ARD
	**GB21-0875-3# GB21-0875-2#			DOS/DITTO FOR SYSTEM/360, 370 AVAILABILITY NOTICE - FDP NUMBER 5798-ARN
	**SB21-0876-1 **LB21-0877-1			DOS/DITTO FOR SYSTEM/360, 370 PROGRAM DESCRIPTION/OPERATIONS MANUAL - FDP NUMBER 5798-ARN DOS/DITTO FOR SYSTEM/360, 370 SYSTEMS GUIDE - FDP NUMBER
	**GB21-0890-0			5798-ARN DOS FILE GENERATION UTILITY AVAILABILITY NOTICE - FDP NUMBER
	**SB21-0891-0			5798-ARX DOS FILE GENERATION UTILITY PDOM - FDP NUMBER 5798-ARX
32	**LB21-0892-0			DOS FILE GENERATION UTILITY SYSTEMS GUIDE - FDP NUMBER 5798-ARX
	**GB21-0914-0			IBM ANS COBOL FROM GE-415 COBOL CONVERSION AID FDP 5798-ASY, NOTICE
24	**SB21-0915-0	**SN20-6315		IBM ANS COBOL FROM GE-415 COBOL CONVERSION AID FDP 5798-ASY DESCRIPTION/OPERATIONS
24	**LB21-0916-0			IBM ANS COBOL FROM GE-415 COBOL CONVERSION AID FDP 5798-ASY SYSTEMS GUIDE
24	**GB21-0999-0			DOS SOURCE STATEMENT LIBRARY MAINTENANCE FOR ANS COBOL ON SYSTEM/370 AVAILABILITY NOTICE - FDP NUMBER 5798-AWD
24	**SB21-1000-0	**SN20-6285		DOS SOURCE STATEMENT LIBRARY MAINTENANCE FOR ANS COBOL ON SYSTEM/370 PROGRAM DESCRIPTION/OPERATIONS MANUAL - FDP NUMBER 5798-AWD
24	**LB21-1001-0			DOS SOURCE STATEMENT LIBRARY MAINTENANCE FOR ANS COBOL ON SYSTEM/370 SYSTEMS GUIDE - FDP NUMBER 5798-AWD
30	**GB21-1002-2# GB21-1002-1# GB21-1002-0#			DOS/VS DASD DEVICE INDEPENDENCE OPEN (DI OPEN) AVAILABILITY NOTICE - FDP # 5798-AWH
30	**SB21-1003-1	**SN20-6308	**SN20-6312	DOS/VS DASD DEVICE INDEPENDENCE OPEN (DI OPEN) PROGRAM DESCRIPTION/OPERATIONS MANUAL - FDP NUMBER 5798-AWH
30	**LB21-1004-3# LB21-1004-2#	**LN20-6314		DOS/VS DASD DEVICE INDEPENDENCE OPEN (DI OPEN) SYSTEMS GUIDE FDP NUMBER 5798-AWH
	**GB21-1008-0 **SB21-1009-0	**SN20-6282		DOS/VS ASSEMBLER TESTING AID - FDP NUMBER 5798-AWJ NOTICE DOS/VS ASSEMBLER TESTING AID - FDP NUMBER 5798-AWJ DESCRIPTION/OPERATIONS
21	**LB21-1010-0			DESCRIFTION OFERATIONS DOS/VS ASSEMBLER TESTING AID - FDP NUMBER 5798-AWJ SYSTEMS GUIDE
50	**GB21-1035-2			CICS/3270 SIMULATOR (5798-AXC), CICS DYNAMIC MAP (5798-AXR), AND CICS PERFORMANCE ANALYZER (5798-AZN): 3 FDP'S NOTICE
50	**SB21-1036-1			CICS/3270 SIMULATOR - FDP 5798-AXC DESCRIPTION/OPERATIONS
50	**SB21-1075-3			DESCRIPTION OF ERATIONS CICS DYNAMIC MAP - PDP 5798-AXR DESCRIPTION/OPERATIONS
50	**GB21-1092-0			IMS LOW-LEVEL CODING & CONTINUITY CHECKING SUBPROGRAM:
	**GB21~1104-1 **SB21-1105-1	**SN20-6255	**SN20-6278	FDF 5798-AYN NOTICE COBIMS - FDP 5798-AYK - AVAILABILITY NOTICE COBIMS - FDP 5798-AYK - DESCRIPTION/OPERATIONS
	**LB21-1106-0	**SN20-6400 **LN20-6279	++51/20-0276	COBINS - FDF 5798-AIK - SYSTEMS GUIDE
39	**GB21-1122-1#	++LN20-0275		TSO COMMAND PROCESSOR - FDP 5798-AYF NOTICE
39	**SB21-1123-1 **LB21-1124-0	**LN20-6290		TSO COMMAND PROCESSOR - FDP 5798-AYF DESCRIPTION/OPERATIONS TSO COMMAND PROCESSOR - FDP 5798-AYF SYSTEMS GUIDE
	**GB21-1134-0 **SB21-1135-0			AUTOMATIC LINE SPEED SELECTION FOR IBM 3704/3705 FDP 5798-AYR, NOTICE AUTOMATIC LINE SPEED SELECTION FOR 3704/3705
	**LB21-1136-0			FDP 5798-AYR DESCRIPTION/OPERATIONS AUTOMATIC LINE SPEED SELECTION FOR IBM 3704/3705
	**SB21-1181-3			FDP 5798-AYR SYSTEMS GUIDE CICS PERFORMANCE ANALYZER - FDP 5798-AZN
	**GB21-1195-0			DESCRIPTION/OPERATIONS UTILITY DATA REDUCTION SUBROUTINES FOR S/360-370
	**SB21-1196-0			FDP 5798-AZW, NOTICE UTILITY DATA REDUCTION SUBROUTINES FOR S/360-370
	**LB21-1197-0			FDP 5799-AZW DESCRIPTIONS/OPERATIONS UTILITY DATA REDUCTION SUBROUTINES FOR S/360-370
-	**GB21-1210-0			FDP 5798-AZW, SYSTEMS GUIDE ON-LINE PREPARATION OF VIDEO/370 FORMATS
	**SB21-1211-0			FDP 5798-BAC, NOTICE ON-LINE PREPARATION OF VIDEO/370 FORMATS
	**LB21-1212-0			FDP 5798-BAC, DESCRIPTION/OPERATIONS ON-LINE PREPARATION OF VIDEO/370 FORMATS
	**GB21-1249-0			FDP 5798-BAC - SYSTEMS GUIDE DOS/VS POWER WORKSTATION SUPPORT FOR THE IBM 2922
	**SB21-1250-0	**SN20-6264	**SN20-6295	FDP 5798-BBY - NOTICE DOS/VS POWER WORKSTATION SUPPORT FOR THE IBM 2922
	**LB21-1251-0	**LN20-6305		FDP 5798-BBY - DESCRIPTION/OPERATIONS DOS/VS POWER WORKSTATION SUPPORT FOR THE IBM 2922
				FDP 5798-BBY

50 50 50 39 39	**GB21-1255-0 **SB21-1256-2 **LB21-1257-1 **GB21-1273-1# **SB21-1274-1	
39	**LB21-1275-1	
50 50	**GB21-1279-0 **SB21-1280-0	**SN20-6293
50	**LB21-1281-0	
30	**GB21-1291-0	
30	**SB21-1292-2	
40	**GB21-1294-0	
40	**SB21-1295-0	
40	**LB21-1296-0	
50 50	**GB21-1336-0 **SB21-1337-0	
50 30	**LB21-1338-0 **GB21-1342-0	
30	**SB21-1343-0	**SN20-6306
33 33	**GB21-1361-0 **SB21-1362-0	
33 50	**LB21-1363-0 **GB21-1373-1#	
50	GB21-1373-0# **SB21-1374-0	
33	**GB21~1376-0	
33 33	**SB21-1377-0 **LB21-1378-0	
28	**GB21-1386-0	
28	**SB21-1387-1	
28	**LB21-1388-1	
50 50	**GB21-1401-0 **SB21-1402-0	
50 34	**LB21-1403-0 **GB21-1404-0	
36 36	**GB21-1413-1# **SB21-1414-0	
50	**GB21-1425-0	
50	**SB21-1426-0	
50	**LB21-1427-0	
50	**GB21-1441-0	
50	**SB21-1442-0	
50 24	**LB21-1443-0 **GB21-1447-0	
24	**SB21-1447-0	
30	**GB21-1456-0	
30	**SB21-1457-0	
30	**LB21-1458-0	
50 50	**GB21-1492-0 **SB21-1493-0	
50 50	**GB21-1498-0 **SB21-1499-0	**SN20-6310
50 50	**GB21-1504-0 **SB21-1505-0	**SN20-6304
50 50 50 50	**GB21-1507-0 **SB21-1508-0 **GB21-1510-0 **SB21-1511-0	**SN20-6401
50	**LB21~1512-0	

IMS DICTIONARY SYSTEM - FDP 5798-BBA - NOTICE IMS DICTIONARY SYSTEM - FDP 5798-BBA DESCRIPTION/OPERATIONS IMS DICTIONARY SYSTEM - FDP 5798-BBA - SYSTEMS GUIDE TSO/VS2 PROGRAMMING CONTROL FACILITY - FDP 5798-BBJ - NOTICE TSO/VS2 PROGRAMMING CONTROL FACILITY - FDP 5798-BBJ NOTICE DESCRIPTION/OPERATIONS TSO/VS2 PROGRAMMING CONTROL FACILITY - FDP 5798-BBJ SYSTEMS GUIDE GIS/DDT TRANSLATION FROM IMS/DBD - FDP 5798-BBN, NOTICE GIS/DDT TRANSLATION FROM IMS/DBD - FDP 5798-BBN, DESCRIPTION/OPERATIONS GIS/DDT TRANSLATION FROM IMS/DBD - FDP 5798-BBN, SYSTEM GUIDE 3330 DEVICE SUPPORT EXTENDED-S/370 OS/MFT/MVT FDP 5798-BCE NOTICE 3330 DEVICE SUPPORT EXTENDED S/370 OS/MFT/MVT FDP 5798-BCE DESCRIPTION/OPERATIONS OS/VS2 RELEASE 1 STORAGE UTILIZATION DISPLAY PROGRAM FDD 5798-BCL, NOTICE SVS2 RELEASE 1 STORAGE UTILIZATION DISPLAY PROGRAM FDD 5798-BCL DESCRIPTION/OPERATIONS SVS2 RELEASE 1 STORAGE UTILIZATION DISPLAY PROGRAM FDD 5798-BCL - SYSTEMS GUIDE NO PER DESCRIPTION DESCRIPTION IMS DC MONITOR FDP 5798-BDF, NOTICE IMS DC MONITOR - FDP 5798-BDF, DESCRIPTION/OPERATIONS IMS DC MONITOR-FDP 5798-BDF SYSTEMS GUIDE 3890 DOS/VS APPLICATION/INSTALLATION SUPPORT (5798-BDC) FDP AVAILABILITY NOTICE 3890 DOS/VS APPLICATION/INSTALLATION SUPPORT - FDP 5798-BDC, DESCRIPTION/OPERATIONS DOS/VS SORT FOR 1400 FILES FDP 5798-BDH, NOTICE DOS/VS SORT FOR 1400 FILES FDP 5798-BDH, DESCRIPTION/OPERATIONS DOS/VS SORT FOR 1400 FILES FDP 5798-BDH SYSTEMS GUIDE CICS SOURCE PROGRAM MAINTENANCE ON-LINE - FDP 5798-BDT, NOTICE CICS SOURCE PROGRAM MAINTENANCE ON-LINE FDP 5798-BDT DESCRIPTION/OPERATIONS CMS SORT FOR VM/370 FDP 5798-BDW, NOTICE CMS SORT FOR VM/370 FDP 5798-BDW DESCRIPTION/OPERATIONS CMS SORT FOR VM/370 FDP 5798-BDW SYSTEMS GUIDE DBOMP INTERFACE FOR RPG II - SYSTEM/370 DOS/VS -DBOMP INTERFACE FOR RPG II - SISTEM/370 DOS/VS - FDE 5798-BDZ, NOTICE DBOMP INTERFACE FOR RPG II - SYSTEM/370 DOS/VS (5798-BDZ) FDP 5798-BDZ DESCRIPTION/OPERATIONS DBOMP INTERFACE FOR RPG II - SYSTEM/370 DOS/VS (5798-BDZ) FDP SYSTEMS GUIDE INS LOG TAPE ANALYSIS - FDP 5798-CAQ, NOTICE IMS LOG TAPE ANALYSIS - FDP 5798-CAQ, DESCRIPTION/OPERATIONS IMS LOG TAPE ANALYSIS - FDP 5798-CAQ, SYSTEMS GUIDE VS/1 UTILIZATION MONITOR - FDP 5798-CAR, NOTICE DOS/VS FILE/OPERATIONS CONTROL LANGUAGE - FDP 5798-CAG, NOTICE DOS/VS FILE/OPERATIONS CONTROL LANGUAGE - FDP 5798-CAG, DESCRIPTION/OPERATIONS IMS/VS 2260-3270 CONVERSION AID - FDP 5798-CBB, NOTICE IMS/VS 2260-3270 CONVERSION AID - FDP 5798-CBB, DESCRIPTION/OPERATIONS IMS/VS 2260-3270 CONVERSION AID - FDP 5798-CBB, SYSTEMS GUIDE CICS/M.T.C.S. 3270 SCREEN FORMAT UTILITY - FDP 5798-CBH, NOTICE CICS/M.T.C.S. 3270 SCREEN FORMAT UTILITY - FDP 5798-CBH, DESCRIPTION/OPERATIONS CICS/M.T.C.S. 3270 SCREEN FORMAT UTILITY - FDP 5798-CBH, SYSTEMS GUIDE CONVERSION AID: IEM DOS/VS ANS COBOL FROM BURROUGHS B5500 COBOL - FDP 5798-CBP, NOTICE CONVERSION AID: IEM DOS/VS ANS COBOL FROM BURROUGHS B5500 COBOL - FDP 5798-CBP, DESCRIPTION/OPERATIONS EXTENDING SEQUENTIAL DISK FILES FOR DOS/VS - FDP 5798-CBN, NOTICE EXTENDING SEQUENTIAL DISK FILES FOR DOS/VS - FDP 5798-CBN DESCRIPTION/OPERATIONS EXTENDING SEQUENTIAL DISK FILES FOR DOS/VS - FDP 5798-CBN, SYSTEMS GUIDE CICS/ENTRY SYSTEM STATISTICS - FDP 5798-CBZ, NOTICE CICS/ENTRY SYSTEM STATISTICS FDP 5798-CBZ DESCRIPTION/OPERATIONS CICS/VOLUME TEST FACILITY - FDP 5798-CDJ, NOTICE CICS/VOLUME TEST FACILITY - FDP 5798-CDJ DESCRIPTION/ OPERATIONS CICS NETWORK ACTIVITY SIMULATOR - FDP 5798-CCH, NOTICE CICS NETWORK ACTIVITY SIMULATOR - FDP 5798-CCH, DESCRIPTION/ OPERATIONS OPERATIONS CICS PLOT-FDP 5798-CCG, NOTICE CICS PLOT - FDP 5798-CCG, DESCRIPTION/OPERATIONS VANDL-1 - DL-I DATABASE UTILITY - FDP 5798-CDH, NOTICE VANDL-1 - DL/I DATABASE UTILITY - FDP 5798-CDH, DESCRIPTION/OPERATIONS VANDL-1 DL/1 DATA BASE UTILITY, FDP 5798-CDH SYSTEMS GUIDE

	**GB21-1513-0 **SB21-1514-0	**SN20-6311		POWER/VS AND PERFORMANCE ANALYZER FDP 5798-CDG, NOTICE POWER/VS COST AND PERFORMANCE ANALYZER - FDP 5798-CDG,
34	**LB21-1515-0			DESCRIPTION/OPERATIONS POWER/VS COST & PERFORMANCE ANALYZER, FDP 5798-CDG SYSTEMS GUIDE
30 30	**GB21-1546-0 **SB21-1547-0			1400 COMPATABILITY ACCESS ROUTINE - FDP 5798-CDB, NOTICE 1400 COMPATABILITY ACCESS ROUTINE - FDP 5798-CDB,
28	**GB21-1566-0			DESCRIPTION/OPERATIONS S/370 RPG II ANALYSIS AND DOCUMENTATION AID - 5798-CDL, NOTICE
28	**SB21-1567-0			S/370 RPG II ANALYSIS AND DOCUMENTATION AID - FDP 5798-CDL, DESCRIPTION/OPERATIONS
28	**LB21-1568-0			S/370 RPG II ANALYSIS AND DOCUMENTATION AID - FDP 5798-CDL, SYSTEMS GUIDE
50 50	**GB21-1581-1# GB21-1581-0#			IMS MONITOR SUMMARY AND SYSTEMS ANALYSIS PROGRAMS - FDP 5798-CDT, NOTICE IMS MONITOR SUMMARY AND SYSTEMS ANALYSIS PROGRAMS - FDP
50	**SB21-1582-0 **GB21-1586-2#			5798-CDT, DESCRIPTION/OPERATIONS INS DICTIONARY SYSTEM ENHANCEMENTS - FDP 5798-CEE, NOTICE
50	GB21-1586-1# **SB21-1587-1			IMS DICTIONARY SYSTEM ENHANCEMENTS - FDP 5798-CEE,
34	**GB21-9893-0			DESCRIPTION/OPERATIONS VM/SGP STATISTICS GENERATING PACKAGE, REPORT BROCHURE - IUP 5796-PDD
85	**GB21-9949-4			IBM CUSTOMER INFORMATION FDP/IUP REFERENCE SUMMARY
	**GCB4-5104-0			OS/VS1 MASTER INDEX
	**LCB6-3772-2			IBM SYSTEM/360 OS ASSEMBLER H - PROGRAM NUMBER 5734-AS1
14	**GCB8-6796-0			IBM 2947-4 CHECK COLLECTION CONTROLLER (RPQ #888264) SEQUENTIAL ACCESS METHOD (CSAM) MAIN MODULE-DOS MICROFICHE LISTING, PROG. NO. 5799-WAF
14	**GCB8-6797-0			IBM 2947-4 CHECK COLLECTION CONTROLLER (RPQ #888264) SEQUENTIAL ACCESS METHOD (CSAM) ERR MODULE-DOS
14	**GCB8-6798-0			MICROFICHE LISTING - PROGRAM NUMBER 5799-WAF IBM 2947-4 CHECK COLLECTION CONTROLLER (RPQ #888264) SEQUENTIAL ACCESS METHOD (CSAM) MAIN MODULE-OS
14	**GCB8-6799-0			MICROFICHE LISTING - PROGRAM NUMBER 5799-WAG IBM 2947-4 CHECK COLLECTION CONTROLLER (RPQ #888264) SEQUENTIAL ACCESS METHOD (CSAM) ERR MODULE-OS
50	**SC09-0007-2	**SN12-5039	**SN12-5026	MICROFICHE LISTING - PROGRAM NUMBER 5799-WAG VANDL-1 PRPQ DESCRIPTION AND OPERATION MANUAL (VANCOUVER
15	**GC19-0004-3	**GN19-0144	**GN19-0146	DATA LANGUAGE ONE) - PROGRAM NUMBER 5799-AEY IBM SYSTEM/370 INSTALLATION MANUAL PHYSICAL PLANNING
	**GC20-1618-5#			NUMBER SYSTEMS - STUDENT TEXT
	**SC20-1637-3			A GUIDE TO PL/I FOR FORTRAN USERS: STUDENT TEXT
85	**GC20-1649-8# GC20-1649-7#			INTRODUCTION TO IBM DIRECT-ACCESS STORAGE DEVICES AND ORGANIZATION METHODS: STUDENT TEXT
85	**SC20-1651-2			A GUIDE TO PL/I FOR COMMERCIAL PROGRAMMERS (STUDENT TEXT)
	**GC20-1663-2			OS (§ OS/VS) DEVELOPMENT SUPPORT LIBRARIES: INSTALLATION MANAGEMENT TEXT
85				DATA COMMUNICATIONS PRIMER: STUDENT TEXT
	**GC20-1684-3#			INTRODUCTION TO IBM DATA PROCESSING SYSTEMS: STUDENT TEXT
04	**GC20-1686-4#	0100 3460		OCR INPUT PREPARATION GUIDE FOR THE IBM 1287/1288 OPTICAL
85	GC20-1686-3# **GC20-1699-4	GN20-3152		CHARACTER READERS DATA PROCESSING GLOSSARY
	**GC20-1729-3	**GN20-3394		A GUIDE TO THE IBM SYSTEM/370 MODEL 155
01	**GC20-1730-3	**GN20-3395		A GUIDE TO THE IBM SYSTEM/370 MODEL 165
	**GC20-1733-0			IBM 1287/1288 OCR ERROR RECOVERY GUIDE
	**GC20-1734-3			A GUIDE TO THE IBM SYSTEM/370 MODEL 145
	**GC20-1738-5 **GC20-1739-0			A GUIDE TO THE IBM SYSTEM/370 MODEL 135 HANDPRINTING CONSIDERATIONS FOR THE IBM 1287/1288
				OPTICAL CHARACTER READERS
03	**GC20-1750-0 **GC20-1751-1#			IBM 3881 OPTICAL MARK READER - FORMS KIT IBM 3881 OPTICAL MARK READER SYSTEMS DESIGN GUIDE
04	GC20-1751-1#			IBM 3881 OPTICAL MARK READER SISTEMS DESIGN GUIDE
20	GC20-1752-0			OS/VS1 FEATURES SUPPLEMENT (OPTIONAL SECTION FOR GC20-1734, GC20-1738, GC20-1754, OR GC20-1755)
20	GC20-1753-1			OS/VIRTUAL STORAGE 2 RELEASE 1 - FEATURES SUPPLEMENT
	**GC20-1754-1			A GUIDE TO THE IBM SYSTEM/370 MODEL 158
01 20	**GC20-1755-1			A GUIDE TO THE IBM SYSTEM/370 MODEL 168 DOS/VIRTUAL STORAGE FEATURES SUPPLEMENT
20 20	GC20-1756-0 GC20-1757-0			VIRTUAL MACHINE FACILITY/370 FEATURES SUPPLEMENT
04	**GC20-1760-0			IBM 3886 OPTICAL CHARACTER READER FORMS KIT
13	**GC20-1767-0			OPTICAL MARK READ/CARD PRINT APPLICATION SOLUTIONS IBM 3504 and 3505 CARD READERS IBM 3525 CARD PUNCH
03	**GC20-1775-0			CONCEPTS OF THE IBM 3800 PRINTING SUBSYSTEM
20	GC20-1800-4	**GN20-2657		VIRTUAL MACHINE FACILITY/370: INTRODUCTION
34	GC20-1801-4	**GN20-2658		IBM VIRTUAL MACHINE FACILITY/370 PLANNING AND SYSTEM GENERATION GUIDE
21	GC20-1802-0	**GN20-2601		IBM VIRTUAL MACHINE FACILITY/370 ASSEMBLER PROGRAMMER'S GUIDE
23	GC20-1803-1			IBM VIRTUAL MACHINE FACILITY/370 BASIC LANGUAGE REFERENCE MANUAL
36	GC20-1804-3#	**GN20-2659		VIRTUAL MACHINE FACILITY/370: COMMAND LANGUAGE GUIDE FOR GENERAL USERS IBM VIRTUAL MACHINE FACILITY/370 EDIT GUIDE
36 40	GC20-1805-3 GC20-1806-4	**GN20-2660 **GN20-2656	**GN20-2661	IBM VIRTUAL MACHINE FACILITY/370 OPERATOR'S GUIDE
36	GC20-1807-3#	**GN20-2662	++@NOA 0442	VIRTUAL MACHINE FACILITY/370: SYSTEM PROGRAMMER'S GUIDE
40 37	GC20-1808-4 GC20-1809-2	**GN20-2671 **GN20-2645	**GN20-2663 **GN20-2655	VIRTUAL MACHINE FACILITY/370: SYSTEM MESSAGES IBM VIRTUAL MACHINE FACILITY/370 OLTSEP AND ERROR RECORDING
		**GN20-2664		GUIDE
40 34	GC20-1810-3 GC20-1811-0	**GN20-2665 **GN20-2609 **GN20-2630	**GN20-2625	IBM VIRTUAL MACHINE FACILITY/370 TERMINAL USER'S GUIDE IBM VIRTUAL MACHINE FACILITY/370: RELEASE 1 GUIDE - PROGRAM NUMBER 5749-010

36 20 34	GC20-1812-1# GC20-1812-0# GC20-1813-1 GC20-1814-0		
34	GC20-1815-0	**GN20-2648	**GN20-2652
30	GC20-1816-0	**GN20-2666 **GN20-2670	
22	**SC20-1845-0		
22	**SC20-1846-1# SC20-1846-0#		
85 30	**GC20-8096-1 GC21-5004-3#		
28	GC21-5004-2# **SC21-5005-3	GN21-7658 **SN28-1021	GN21-5147 **SN28-1040
		**SN28-1053	· · 5H28 1040
30	GC21-5006-4		
32	**SC21-5013-1	**SN21-5198	
32	**SC21-5014-1	**SN21-5197	
28	**GC21-5021-1		
28	**GC21-5028-5		
28	**GC21-5052-0		
28	**SC21-5056-0	**SN28-1022	**SN28-1024
32	**GC21-5067-1		
32	**GC21-5068-0		
30 08	GC21-5071-1 GC21-5072-2		
30	GC21-509 7-1	**GN28-2591	
28 15	**GC21-7514-1 **GC22-7004-3#	**GN22-2021 **GN22-2023	**GN22-2022 **GN22-2024
28	GC24-3337-6# GC24-3337-5#		
34 37	GC24-5082-1 **GC24-5086-4#		
34	GC24-5090-4# GC24-5090-3#		
26	GC24-5090-2#		
36	GC24-5091-4		
34 37	GC24-5092-0 GC24-5093-3#		
34	GC24-5094-4		
34 34	GC24-5095-2 GC24-5097-0	**GN24-5460	
34 36	GC24-5098-0 GC24-5099-1		
36	GC24-5100-1		
30 34	GC24-5101-0 GC24-5102-0		
36	GC24-5103-1	**GN24-5499	
20 30	GC24-5104-0 GC24-5109-0	**GN24-5503 **GN24-5494	
30 30	**GC24-5110-0 **GC24-5111-0		
34	**GC24-5112-0	**GN24-5504	**GN24-5506
34 21	**GC24-5113-0 **GC26-3734-0		
21	**GC26-3735-1		
21 21	**SC26-3740-1 **GC26-3743-3		
21	**GC26-3758-3# GC26-3758-2#	GN33-8151	
21 21	**SC26-3759-1 **SC26-3768-3#	**SN33-8171	
21	SC26-3768-2# **SC26-3770-2#	SN33-8172	SN33-8187
21	SC26-3770-1# **GC26-3771-3#		
21	GC26-3771-2# **GC26-3782-1	GN33-8149	

IBM VIRTUAL MACHINE FACILITY/370: EXEC USER'S GUIDE VIRTUAL MACHINE FACILITY/370: GLOSSARY AND MASTER INDEX IBM VIRTUAL MACHINE FACILITY/370: RELEASE 2 PLANNING GUIDE PROGRAM NO. 5749-020 IBM VIRTUAL MACHINE FACILITY/370: RELEASE 2 GUIDE IBM VIRTUAL MACHINE FACILITY/370: REMOTE SPOOLING COMMUNICATIONS SUBSYSTEM (RSCS) USER'S GUIDE - PROG. NO. 5749-010 APL/CMS INSTALLATION MANUAL, PROGRAMMING RPQ MF2608 - PROG. NO. 5799-ALK APL/CMS USER'S MANUAL, PROGRAMMING RPO MF2608 - PROG. NO. 5799-ALK INTRODUCTION TO DATA MANAGEMENT STUDENT TEXT OS DATA MANAGEMENT SERVICES AND MACRO INSTRUCTIONS FOR IBM 1285/1287/1288 IBM DOS RPG II LANGUAGE, PROG. NO. 5736-RG1 OS DATA MANAGEMENT SERVICES AND MACRO INSTRUCTIONS FOR IBM 1419/1275 DOS IBM 1288 BASIC UNFORMATTED READ SYSTEM: A DATA CAPTURE UTILITY PROGRAM, PROG. NO. 5736-UT1 OS IBM 1288 BASIC UNFORMATTED READ SYSTEM: A DATA CAPTURE UTILITY PROGRAM, PROG. NO. 5734-UT3 IBM DOS RPG II GENERAL INFORMATION MANUAL PROGRAM NUMBER 5736-RG1 IBM DISK OPERATING SYSTEM RPG II PROGRAM PRODUCT SPECIFICATIONS PROGRAM NUMBER 5736-RG1 PROGRAM NUMBER 5736-RG1 IBM DISK OPERATING SYSTEM RPG II AUTO REPORT FEATURE GENERAL INFORMATION MANUAL - PROGRAM NUMBER 5736-RG1 IBM DOS RPG II AUTO REPORT FEATURE - REFERENCE MANUAL PROGRAM NUMBER 5736-RG1 PROGRAM PRODUCT FUNCTIONAL DESCRIPTION FOR IBM DOS 1288 BASIC UNFORMATTED READ SYSTEM - PROGRAM PRODUCT NUMBER 5736-UN1 BASIC UNFORMATTED READ SISTEM - PROGRAM PRODUCT NUMBER 5736-UT1 PROGRAM PRODUCT FUNCTIONAL DESCRIPTION FOR IBM 1288 BASIC UNFORMATTED READ SYSTEM (MFT/MUT/VS1/VS2) PROG. NO. 5734-UT3 IBM 3740 BTAM/TCAM PROGRAMMER'S GUIDE DOS/VS SYSTEM INFORMATION FOR IBM 3540 DISKETTE INPUT/OUTPUT UNIT OS AND OS/VS PROGRAMMING SUPPORT FOR THE IBM 3505 CARD READER AND IBM 3525 CARD PUNCH INTRODUCTION TO RPG II IBM SYSTEM/370 INSTALLATION MANUAL -- PHYSICAL PLANNING OS RPG LANGUAGE SPECIFICATIONS, PROG. NO. 360S-RG-038 DOS TO OS/MFT, OS/MVT, OR OS/VS1 MANAGEMENT PLANNING GUIDE DOS OLTEP OS/VS1 PLANNING AND USE GUIDE VS1 RELEASE 3.1 OSZVS1 PROGRAMMER'S REFERENCE DIGEST OS/VS1 RELEASE 1 GUIDE OS/VS1 DEBUGGING GUIDE NUMBER 5741-010 OS/VS1 STORAGE ESTIMATES - SYSTEM LIBRARY DOS AND DOS/VS TO OS/VS1 IMPLEMENTATION GUIDE OS/VS1 RELEASE 2 GUIDE - PROG. NO. 5741-020 OS/VS1 RELEASE 3 GUIDE PROGRAM NUMBER 5741-030 OS/VS1 JCL REFERENCE PROGRAM NUMBER 5741-030 OS/VS1 JCL SERVICES OS/VS IBM 3886 OPTICAL CHARACTER READER MODEL 1 REFERENCE OS/VS1 RELEASE 2.6 GUIDE OS/VS1 SUPERVISOR SERVICES AND MACRO INSTRUCTIONS OS/VS1 MASTER INDEX OS/VS DISKETTE COPY PROGRAMMING SUPPORT REFERENCE MANUAL OS/VS1 IBM 3540 PROGRAMMER'S REFERENCE OS/VS1 IBM 3540 PROGRAMMER'S REFERENCE OS/VS1 RELEASE 3.1 GUIDE OS/VS1 RELEASE 4 GUIDE USI RELEASE 4 GOIDE
 USI RELEASE 4 GOIDE< OS ASSEMBLER H GENERAL INFORMATION MANUAL, PROG. #5734-AS1 OS ASSEMBLER H PROGRAMMER'S GUIDE, PROG. NO. 5734-AS1 OS ASSEMBLER H SYSTEM INFORMATION, PROG. NO. 5734-AS1 OS ASSEMBLER H MESSAGES, PROG. NO. 5734-AS1 OS ASSEMBLER H LANGUAGE, PROG. NO. 5734-AS1

IBM SYSTEM/360 OPERATING SYSTEM TIME SHARING OPTION ASSEMBLER PROMPTER PROGRAM PRODUCT SPECIFICATIONS PROGRAM NUMBER 5734-CP2

30	GC26-3783-4			OS/VS DATA MANAGEMENT SERVICES GUIDE
36	GC26-3784-5			OS/VS CHECKPOINT RESTART
34	GC26-3791-5	**GN24-5508		OS/VS1 SYSTEM GENERATION REFERENCE
34	GC26-3792-4	GN24-5508		OS/VS2 SYSTEM GENERATION REFERENCE
30	GC26-3793-4			OS/VS DATA MANAGEMENT MACRO INSTRUCTIONS MANUAL
30 30 31 30	GC26-3795-2 GC26-3799-2 GC26-3813-2 **GC26-3819-2	**GN26-0774	**GN26-0779	OS/VS TAPE LABELS OS/VS VIRTUAL STORAGE ACCESS METHOD (VSAM) PLANNING GUIDE OS/VS LINKAGE EDITOR AND LOADER OS/VS VIRTUAL STORAGE ACCESS METHOD (VSAM) OPTIONS FOR ADVANCED APPLICATIONS - COMPONENT NOS. 5741-SC1-DE, 5742-SC1-DE
30	GC26-3830-1			OS/VS2 SYSTEM PROGRAMMING LIBRARY: DATA MANAGEMENT
30 30	GC26-3835-1# GC26-3835-0# GC26-3836-1	GN26-0769		OS/VS VIRTUAL STORAGE ACCESS METHOD (VSAM) SYSTEM INFORMATION - PROGRAM NUMBERS 5741-020 AND 5742-016 OS/VS ACCESS METHOD SERVICES, COMPONENT NOS. 5741-AND
30 30	GC26-3837-1 **GC26-3838-1	**GN26-0783		5752-SC1-DK OS/VS1 DATA MANAGEMENT FOR SYSTEM PROGRAMMERS OS/VS VIRTUAL STORAGE ACCESS METHOD (VSAM) PROGRAMMER'S GUIDE
30 22	**GC26-3841-0 **GC26-3842-0 **GC26-3847-0			OS/VS2 ACCESS METHOD SERVICES (RELEASE 3) PLANNING FOR ENHANCED VSAM UNDER OS/VS APL LANGUAGE (PROGRAMMING RPQS WE1191 AND MF2608) REFERENCE PROG. NO. 5799-ALK, 5799-AJF IBM 3600 FINANCE COMMUNICATION SYSTEM HOST SERVICE
31 30 35	**GC27-0005-1# GC27-0005-0# **GC27-0017-0 GC27-6948-2	**GN27-1460		PROGRAMS REFERENCE IBM 3790 COMMUNICATION SYSTEM: HOST SERVICES GUIDE 7074 OS EMULATOR ON SYSTEM/370 REFERENCE,
35	GC27-6952-2			PROG. NOS. 360C-EU-739, 741 (OS); 5744-AJ1, AK1 (VS1, VS2) 7080 OS EMULATOR ON MODELS 165/168: REFERENCE, PROG. NOS.
30	**SC27-6955-4 GC27-6957-1 **SC27-6960-5			360C-EU-737 (MFT/MVT), 5744-AL1 (VS1/VS2) VIDEO/370 USERS GUIDE - PROGRAM PRODUCTS 5734-RC5, 5736-RC3 DOS/VS VTAM SYSTEM PROGRAMMER'S GUIDE VIDEO/370 SYSTEM INFORMATION MANUAL - PROG. NOS.
50	**GC27-6967-2# GC27-6967-1#			5736-RC3 AND 5734-RC5 PROGRAM PRODUCT SPECIFICATIONS VIDEO/370 OS - PROGRAM NUMBER 5734-RC5
50	GC27-6967-0# **GC27-6969-2# GC27-6969-1#			PROGRAM PRODUCT SPECIFICATIONS VIDEO/370 DOS - PROGRAM NUMBER 5736-RC3
30	GC27-6969-0# GC27-6971-0	**GN27-1391	**GN27-1437	OS/VS GRAPHIC PROGRAMMING SERVICES (GPS) FOR IBM 2250 DISPLAY UNIT - MANUAL
30	GC27-6972-0	**GN27-1392		OS/VS GRAPHIC PROGRAMMING SERVICES (GPS) FOR IBM 2260 DISPLAY STATION (LOCAL ATTACHMENT) - SYSTEM LIBRARY MANUAL
30	GC27-6973-0	**GN27-1393		OS/VS GRAPHIC SUBROUTINE PACKAGE (GSP) FOR FORTRAN IV, COBOL, AND PL/I - SYSTEM LIBRARY
30	GC27-6974-0	**GN27-1394 **GN27-1473	**GN27-1438	OS/VS PROBLEM DETERMINATION AIDS AND MESSAGES AND CODES FOR GPS AND GSP
30	**GC27-6978-2# GC27-6978-1#	GN27-1426		DOS VERSION 4 - BASIC TELECOMMUNICATIONS ACCESS METHOD MANUAL - PROGRAM NUMBER 370N-CQ-469
30 35	**GC27-6980-3 GC27-6983-0	**GN27-1477		OS/VS BTAM 7094 OS EMULATOR ON MODELS 165/168 REFERENCE PROGRAM NUMBER FOR OS/MFT AND OS/MVT - 360C-EU-740 AND PROGRAM NUMBER FOR
30	GC27-6985-0			OS/VS1 AND OS/VS2 - 5744-AM1 DOS/VS QTAM MPPS (MESSAGE PROCESSING PROGRAM SERVICES) COMPONENT NUMBER 5745-SC-OTM
30	GC27-6986-0			DOS/VS QTAM MCP (MESSAGE CONTROL PROGRAM) - COMPONENT NUMBER 5745-SC-QTM
30	GC27-6987-3			INTRODUCTION TO VTAM (VIRTUAL TELECOMMUNICATIONS ACCESS METHOD)
30	GC27-6989-2# GC27-6989-1#			DOS/VS BTAM - COMPONENT NUMBER 5745-SC-BTM
36 36	GC27-6992-0 GC27-6993-0			OS/VS2 HASP VERSION 4 SYSTEM PROGRAMMER'S GUIDE - PROGRAM NUMBER 370H-TX-001 OS/VS HASP VERSION 4 OPERATOR'S GUIDE - PROGRAM NUMBER
30 30		**GN27-1469	**GN2 7-1 481	370H-TX-001 VTAM MACRO LANGUAGE GUIDE VTAM MACRO LANGUAGE REFERENCE: COMPONENT NOS. 5741-SC1-23
30 30	GC27-6996-0	**GN27-1476 **GN27-1484		(VS1), 5752-SC1-23 (VS2), AND 5745-SC-VTM (DOS/VS) VTAM OS/VS1 SYSTEM PROGRAMMER'S GUIDE VTAM NETWORK OPERATING PROCEDURES
30	GC27-6997-1# GC27-6998-1	GN27-1484		VTAM CONCEPTS & PLANNING
30 34 34	GC27-6999-0 GC28-0600-2 GC28-0601-2			AN INTRODUCTION TO PROGRAMMING THE IBM 3270 OS/VS2 PLANNING AND USE GUIDE OS/VS2 RELEASE 1 GUIDE
20 34	GC28-0602-0 GC28-0604-3			OS/VS MASTER INDEX OS/VS2 SYSTEM PROGRAMMING LIBRARY: STORAGE ESTIMATES
30 37	**GC28-0629-0 GC28-0632-2			OS/VS2 SYSTEM PROGRAMMING LIBRARY: TSO OS/VS2 SYSTEM PROGRAMMING LIBRARY: DEBUGGING HANDBOOK
37 37	GC28-0636-1# GC28-0640-1	**GN28-2573		OS/VS OLTEP MANUAL OS/VS DYNAMIC SUPPORT SYSTEM - FEATURE NOS 5007, 5008 5413, AND 5414 - COMPONENT NOS 5741-SC1-10 AND 5742-SC1-10

39	GC28-0645-2			OS/VS2 TSO TERMINAL USER'S GUIDE
39	GC28-0646-2			OS/VS2 TSO COMMAND LANGUAGE REFERENCE
39	GC28-0648-1	**GN28-2578		OS/VS2 TSO GUIDE TO WRITING A TERMINAL MONITOR PROGRAM OR
34	GC28-0661-1			COMMAND PROCESSOR INTRODUCTION TO OS/VS2 RELEASE 2
37	GC28-0663-0	**GN28-2561	**GN28-2588	DOS/VS AND OS/VS TOLTEP FOR VTAM
37 37	GC28-0665-0 GC28-0666-2	**GN25-0102	**GN25-0113	OS/VS1 SERVICE AIDS OS/VS OLTEP SYSTEMS PUBLICATION - COMPONENT NUMBERS
57	GC20~0000-2			5741-SC1-06 AND 5742-SC1-06
34	GC28-0667-1			OS/VS2 PLANNING GUIDE FOR RELEASE 2
37 34	GC28-0668-1 GC28-0671-0	**GN25-0111		OS/VS SYS1.LOGREC ERROR RECORDING OS/VS2 RELEASE 2 GUIDE
37	GC28-0673-1			OS/VS SYSTEM MODIFICATION PROGRAM (SMP)
37	GC28-0674-0	**GN25-0105		OS/VS2 SYSTEM PROGRAMMING LIBRARY SERVICE AIDS
37 37	GC28-0675-0 GC28-0677-1	**GN25~0107		OS/VS2 SYSTEM PLANNING LIBRARY: OLTEP OS/VS2 SYSTEM PROGRAMMING LIBRARY: SYS1.LOGREC ERROR
57	0020 0077 1			RECORDING, COMPONENT NO. 5742-SC1-CD
34	GC28-0681-1			OS/VS2 SYSTEM PROGRAMMING LIBRARY:
36	GC28-0683-0	**GN28-2589		INITIALIZATION AND TUNING GUIDE OS/VS2 SUPERVISOR SERVICES AND MACRO INSTRUCTIONS
36	GC28-0686-0			OS/VS POWER WARNING FEATURE (PWF) SUPPORT-ICR GUIDE
34 36	GC28-0689-0	**GN28-2581	**GN28-2592	OS/VS2 CONVERSION NOTEBOOK
30	GC28-0692-1			OS/VS2 JCL
39	GC28-0695-0			OS/VS2 TSO SUPPORT FOR VSBASIC-RELEASE 1.6
34		**GN28-2595	++0100 10(2	OS/VS2 RELEASE 3 GUIDE
24	**GC28-6394-4	**GN28-1047	**GN28-1062	DOS FULL ANS COBOL, PROG. NOS. 360N-CB-482 (V1 & V2), 5736-CB2, LM2 (V3), 5746-CB1, LM4 (DOS/VS)
24	**GC28-6396-4#	**GN28-1048		IBM OS FULL ANS COBOL, PROG. NOS. 360S-CB-545 (V2), 5734-
	GC28-6396-3#			CB1 (V3), 5734-CB2 (V4 COMP & LIB), 5734-LM2 (V4 LIB ONLY), 5740-CB1 (OS/VS COMP & LIB), 5740-LM1 (OS/VS LIB ONLY)
24	**GC28-6402-4			IBM SYSTEM/360 DISK OPERATING SYSTEM:
				AMERICAN NATIONAL STANDARD SUBSET COBOL COMPILER
24	++0020-6402-1	**GN26-0789	**GN28-1050	GENERAL INFORMATION MANUAL
24	**GC28-6403-1	++GN20-0789	**GN20-1050	IBM SYSTEM/360 DISK OPERATING SYSTEM: AMERICAN NATIONAL STANDARD SUBSET COBOL
				MANUAL, PROG. NO. 5736-CB1
24	**GC28-6407-2			IBM OS FULL AMERICAN NATIONAL STANDARD COBOL COMPILER AND LIBRARY, VERSION 3: GENERAL INFORMATION, PROG. NO. 5734-CB1
24	**GC28-6421-4			IBM DOS FULL AMERICAN NATIONAL STANDARD COBOL COMPILER AND
				LIBRARY, VERSION 3, RELEASE 2, GENERAL INFORMATION MANUAL
24	**GC28-6431-1#			PROG. NOS. 5736-CB2 (COMPILER), 5736-LM2 (LIBRARY) OS FULL AMERICAN NATIONAL STANDARD COBOL COMPILER AND
	GC28-6431-0#			LIBRARY, VERSION 4, PLANNING GUIDE - PROGRAM
24	++0000 (#20.1			NOS. 5734-CB2, -LM2
24	**SC28-6432-1		,	IBM SYSTEM/360 OPERATING SYSTEM FULL AMERICAN NATIONAL STANDARD COBOL COMPILER AND LIBRARY,
				VERSION 3, INSTALLATION REFERENCE MANUAL,
24	*************			PROGRAM NUMBER 5734-CB1
24	**SC28-6433-2			IBM SYSTEM/360 OPERATING SYSTEM TIME SHARING OPTION COBOL PROMPTER TERMINAL USER'S GUIDE AND REFERENCE INFORMATION
				PROGRAM NUMBER 5734-CP1
24	**SC28-6434-1			IBM SYSTEM/360 OPERATING SYSTEM (TIME SHARING OPTION) COBOL PROMPTER INSTALLATION REFERENCE MATERIAL
				5734-CP1
24	**GC28-6435-1			IBM SYSTEM/360 OPERATING SYSTEM (TIME SHARING OPTION) COBOL
				PROMPTER PROGRAM PRODUCT SPECIFICATIONS PROGRAM NUMBER 5734-CP1
24	**GC28-6436-2		s]	IBM SYSTEM/360 OS FULL AMERICAN NATIONAL STANDARD COBOL
				COMPILER AND LIBRARY, VERSION 3, PROGRAM PRODUCT
24	**SC28-6437-2#			SPECIFICATIONS (PPS) - PROGRAM NUMBER 5734-CB1 IBM SYSTEM/360 OPERATING SYSTEM FULL AMERICAN NATIONAL
2.	SC28-6437-1#			STANDARD COBOL COMPILER AND LIBRARY, VERSION 3, PROGRAMMER'S
2.0	++5000 (400 0	*******	********	GUIDE - PROGRAM NUMBER 5734-CB1
24	**SC28-6438-0	**SN28-0470	**SN28-1037	IBM SYSTEM/360 DISK OPERATING SYSTEM SUBSET AMERICAN NATIONAL STANDARD COBOL COMPILER AND LIBRARY
				INSTALLATION REFERENCE MATERIAL - PROGRAM NUMBER 5736-CB1
24	**SC28-6439-0	**SN28-0472 **SN28-1017	**SN28-0483 **SN28-1028	IBM SYSTEM/360 DISK OPERATING SYSTEM SUBSET AMERICAN NATIONAL STANDARD COBOL COMPILER AND LIBRARY
	5	**SN28-1049	**SN26-0790	PROGRAMMER'S GUIDE - PROGRAM NUMBER 5736-CB1
24	**SC28-6441-2	**SN28-1068		IBM SYSTEM/360 DISK OPERATING SYSTEM: FULL AMERICAN
				NATIONAL STANDARD COBOL COMPILER AND LIBRARY, VERSION 3 SYSTEM REFERENCE LIBRARY PROGRAMMER'S GUIDE
				PROGRAM NUMBERS 5736-CB2, 5736-LM2
24	**SC28-6442-1	**SN28-1067		IBM DOS FULL AMERICAN NATIONAL STANDARD COBOL COMPILER
				AND LIBRARY, VERSION 3 INSTALLATION REFERENCE MATERIAL PROG. NOS. 5736-CB2, 5736-LM2
24	**GC28-6443-4			IBM DOS FULL ANS COBOL COMPILER VERSION 3, PROG. PROD.
24	**GC28-6444-3			5736-CB2 SPECIFICATIONS IBM SYSTEM/360 DISK OPERATING SYSTEM: FULL AMERICAN NATIONAL
24				STANDARD COBOL OBJECT TIME SUBROUTINE LIBRARY
				PROGRAM PRODUCT SPECIFICATIONS - PROGRAM NUMBER 5736-LM2
24	**GC28-6450-4			IBM SYSTEM/360 DISK OPERATING SYSTEM SUBSET AMERICAN NATIONAL STANDARD COBOL COMPILER AND LIBARY (PROGRAM
				PRODUCT SPECIFICATIONS) PROGRAM NUMBER 5736-CB1
24	**GC28~6454-3			IBM OS COBOL INTERACTIVE DEBUG AND (TSO) COBOL PROMPTER
				GENERAL INFORMATION MANUAL - PROGRAM PRODUCTS 5734-CB4, 5734-CP1
24	**SC28-6456-2	**SN28-1061		IBM OS FULL AMERICAN NATIONAL STANDARD COBOL COMPILER AND
				LIBRARY VERSION 4, PROGRAMMERS GUIDE - PROGRAM PRODUCTS 5734-CB2 AND 5734-LM2
				JIJ4-CDZ MMU JIJ4-MMZ

IBM OS FULL AMERICAN NATIONAL STANDARD COBOL COMPILER AND 24 **SC28-6457-0 IBM OS FULL AMERICAN NATIONAL STANDARD COBOL COMPILER AND LIBRARY, VERSION 4, MESSAGES, PROG. NOS. 5734-CB2, LM2 IBM OS FULL AMERICAN NATIONAL STANDARD COBOL COMPILER AND LIBRARY, VERSION 4, INSTALLATION REFERENCE MATERIAL, PROG. NOS. 5734-CB2, LM2 24 **SC28-6458-1 NOS. 5734-CB2, LM2 IBM OS FULL AMERICAN NATIONAL STANDARD COBOL COMPILER AND LIBRARY, VERSION 4 - PROGRAM PRODUCT SPECIFICATIONS -PROGRAM NUMBERS 5734-CB2, 5734-LM2 IBM OS COBOL INTERACTIVE DEBUG TERMINAL USER'S GUIDE AND REFERENCE - PROGRAM NUMBER 5734-CB4 IBM OS COBOL INTERACTIVE DEBUG: INSTALLATION REFERENCE MATERIAL - PROGRAM NUMBER 5734-CB4 IBM VM/370 CMS USER'S GUIDE FOR COBOL, PROG. NOS. 5734-CB2, 5734-LM2 **GC28-6464-2 24 **SC28-6465-1 **SN28-1066 24 24 **SC28-6468-1 **SN28-1065 24 **SC28-6469-1 5734-LM2 IBM OS/VS COBOL COMPILER AND LIBRARY GENERAL INFORMATION PROGRAM PRODUCTS 5740-CB1; 5740-LM1 OS/VS COBOL COMPILER AND LIBRARY, SPECIFICATIONS - PROG. NOS. 5740-CB1 (COMPILER & LIBRARY) 5740-LM1 (LIBRARY ONLY) IBM DOS/VS COBOL COMPILER AND LIBRARY GENERAL INFORMATION DEPODENT NUMBER 574 (201 NUM 5740) NUM 5740 **GC28-6470-0 24 24 **GC 28-6472-0 24 **GC28-6473-2 IBM DOS/VS COBOL COMPILER AND LIBRARY GENERAL INFORMATION PROGRAM NUMBERS 5746-CB1 AND 5746-LM4 IBM DOS/VS COBOL COMPILER AND LIBRARY PROGRAMMER'S GUIDE IBM DOS/VS COBOL COMPILER AND LIBRARY INSTALLATION REFERENCE MATERIAL - PROGRAM NUMBERS 5746-CB1 AND 5746-LM4 IBM OS/VS COBOL COMPILER AND LIBRARY INSTALLATION REFERENCE MATERIAL PROG. NOS. 5740-CB1; 5740-LM1 IBM OS COBOL INTERACTIVE DEBUG, PROG. PROD. 5734-CB4 SPEC'S IBM DOS RPG II COMPILER & AUTO REPORT FEATURE INSTALLATION REFERENCE MATERIAL - PROGRAM NUMBER 5736-RG1 DOS/VS COBOL. COMPILER AND LIBRARY 24 **SC28~6478-0 **SN28-1063 **SC28-6479-1 24 24 **SC28-6481-0 24 **GC28-6485-1 28 **SC28-6486-0 DOS/VS COBOL COMPILER AND LIBRARY PROG. NOS. 5746-CB1 (COMPILER AND LIBRARY) 5746-LM4 (LIBRARY ONLY) 24 **GC28-6487-0 JAG-LM4 (LIBERARY UNLT) IBM SYSTEM/360 AND SYSTEM/370 FORTRAN IV LANGUAGE USER'S GUIDE FOR THE IBM 2947-4 CHECK COLLECTION CONTROLLER SEQUENTIAL ACCESS METHOD PROGRAM SUPPORTING RPQ 888264 PROGRAM NUMBERS 5799-WAP, 5799-WAG USER'S GUIDE FOR THE IBM 2947 MODEL 4 CHECK COLLECTION CONTROLLER ASSEMBLY FACILITIES, PROGRAMMING - PRPQ P88003 DECOMM NUMBER 5700 ANU 25 **GC28-6515-10 14 **GC28-6687-2 30 **SC28-6689-1 CONTROLLER ASSEMBLY FACILITIES, PROGRAMMING - PRPQ P880 PROGRAM NUMBER 5799-AAH IBM SYSTEM/360 OPERATING SYSTEM DATA SET UTILITIES SUPPORT FOR ASC II (PPDO) PROG. NO. 5734-UT2 PROGRAM PRODUCT DESIGN OBJECTIVES OS/MFT, OS/MVT, AND OS/VS DATA SET UTILITIES SUPPORT FOR ASCII - PPS - PROG. NO. 5734-UT2 OS/MFT, OS/MVT, AND OS/VS DATA SET UTILITIES SUPPORT FOR ASCII: USER'S GUIDE, PROG. NO. 5734-UT2 OS/MVT AND OS/VS2 TSO TERMINALS MANUAL 32 **GC28-6758-0 32 **6028-6759-2 **SC28-6760-1# 32 SC28-6760-0# SN33-8707 GC28-6762-3# 39 GC28-6762-2# OS/MVT AND OS/VS2 TSO DATA UTILITIES: COPY, FORMAT, LIST & MERGE: USER'S GUIDE AND REFERENCE, PROG. NO. 5734-UT1 32 **SC28-6765-4 MERGE: USER'S GUIDE AND REFERENCE, FROM NO. 5734-011 OS/MUT AND OS/VS2 TSO DATA UTILITIES: COPY, FORMAT, LIST, MERGE SYSTEM INFORMATION PROGRAM PRODUCT - PROGRAM NUMBER 5734-UT1 OS/MUT AND OS/VS2 TSO DATA UTILITIES: COPY, FORMAT, LIST, & MERGE - PPS - PROG. NO. 5734-UT1 GUIDE TO PL/S II A DI/T DPIMED: STITENT TEYT 32 **SC28-6767-2 32 **GC28-6768-3 85 **GC28-6794-0 GUIDE TO PL/S II A PL/I PRIMER: STUDENT TEXT IBM SYSTEM/360 DISK OPERATING SYSTEM INTERACTIVE TERMINAL FACILITY PL/I AND BASIC (PROGRAM PRODUCT DESIGN OBJECTIVES) PROGRAM NUMBERS 5736-RC1, 5736-RC2 IBM SYSTEM/360 OS/DOS AND OS (TSO) ITF: PL/1 AND BASIC GENERAL INFORMATION, PROG. NOS. 5734-RC1/2/3/4, 5736-RC1/2 IBM SYSTEM/360 DISK OPERATING SYSTEM INTERACTIVE TERMINAL FACILITY: PL/1 AND BASIC OF PDS TERMINAL FACILITY: PL/1 AND BASIC 85 **SC28-6808-1# 29 **GC28-6821-2 29 **GC28-6825-3 29 **GC28-6830-2 IBM SYSTEM/360 DISK OPERATING SYSTEM INTERACTIVE TERMINAL FACILITY: PL/I AND BASIC - PPS PROGRAM NUMBERS: 5736-RC1 5736-RC2
IBM SYSTEM/360 OS/DOS ITF: PL/I INTRODUCTION PROGRAM NUMBERS 57 34-RC1, 5736-RC1
IBM SYSTEM/360 OS/DOS ITF: PL/I TERMINAL USER'S GUIDE PROGRAM NUMBERS 57 34-RC1, 5736-RC1
IBM SYSTEM/360 OS/DOS ITF: BASIC TERMINAL USER'S GUIDE PROGRAM NUMBERS 57 34-RC2, 5734-RC3
IBM SYSTEM/360 OS/DOS ITF INSTALLATION REFERENCE MATERIAL PROGRAM NUMBERS 57 34-RC1, 3; 5736-RC1, 2
IBM SYSTEM/360 OPERATING SYSTEM (TIME SHARING OPTION) INTERACTIVE TERMINAL FACILTY: PL/I INTRODUCTION **SC28-6833-1 29 29 **SC28-6834-1 **SN28-1020 **SC28-6835-1# **SN28-1019 23 34 **SC28-6836-2 39 **SC28-6838-0 INTERACTIVE TERMINAL FACILITY: PL/1 INTRODUCTION PROGRAM NUMBER 5734-RC2 IBM SYSTEM/360 OPERATING SYSTEM (TIME SHARING OPTION) **SN28-1034 39 **SC28-6839-0 INTERACTIVE TERMINAL FACILITY: PL/1 TERMINAL USER'S GUIDE PROGRAM NUMBER 5734-RC2 IBM SYSTEM/360 OPERATING SYSTEM (TIME SHARING OPTION) **SC28-6840-0 **SN28-1035 39 INTERACTIVE TERMINAL FACILITY: BASIC TERMINAL USER'S GUIDE PROGRAM NUMBER 5734-RC4 IBM SYSTEM/360 OPERATING SYSTEM (TIME SHARING OPTION) **SC28-6841-1 39 INTERACTIVE TERMINAL FACILITY INSTALLATION REFERENCE MANUAL PROGRAM NUMBERS 5734-RC2, 5734-RC4 IBM SYSTEM/360 OPERATING SYSTEM (TIME SHARING OPTION) 25 **SC28-6842-1 **SN28-0622 CODE AND GO FORTRAN PROCESSOR-TERMINAL USER'S GUIDE PROGRAM NUMBERS 5734-F01, 5734-LM1 IBM SYSTEM/360 OPERATING SYSTEM FORTRAN IV LIBRARY MOD 1 25 **GC28-6844-1# DESIGN OBJECTIVES - PROGRAM NUMBER 5734-LM1 IBM SYSTEM/360 OPERATING SYSTEM FORTRAN IV LIBRARY (MOD II) 25 **GC28-6847-0 PROGRAM NUMBER 5734-LM3 IBM SYSTEM/360 OPERATING SYSTEM: FORTRAN IV (H EXTENDED) COMPILER, PROGRAMMER'S GUIDE - PROGRAM NUMBER 5734-FO3 **SC28-6852-2 25 5734-LM3

25	**SC28-6853-1		
25	**GC28-6854-2		
25	**SC28-6855-1	**SN28-0600	**SN28-0623
25	**SC28-6856-1		
25	**SC28-6858-1#		
25	**SC28-6859-1		
25	**SC28-6861-2		
25	**GC28-6862-2		
25 25	**GC28-6863-2 **SC28-6864-0		
25	**SC28-6865-1		
25	**SC28-6868-0		
25	**GC28-6872-0		
38	GC28-6878-2	**GN24-5496	++0304 5407
38 25	GC28-6879-1 **GC28-6881-1	**GN24-5484	**GN24-5497
25	**GC28-6882-1		
25	**SC28-6883-1		
25	**GC28-6884-1	1 A.	
25	**SC28-6885-1	**SN28-0621	
25	**SC28-6886-1		
25	**GC28-6888-1		
25	**SC28-6891-0	**SN28-0609	**SN28-0620
25	**GC28-6893-0		
25	**GC28-6894-0		
39	**GC28-6895-0		
29	**GC28-6897-0		
20	**GC28-8200-1		
23	**SC28-8300-0		
23	**GC28-8302-1		
23 23	**GC28-8303-1 **SC28-8304-0	**SN28-1072	
23	**SC28-8306-0	**SN28-1073	
23	**SC28-8308-0	**SN28-1074	
23	**SC28-8309-0		
23	**SC28-8310-0		
23 50	**GC28-8311-0 **GC28-8313-0		
38	**GC30-2012-2#		
38	GC30-2012-1# GC30-2014-1	**GN28-0597	**GN28-0612
38	GC30-2016-1	**GN28-0598	**GN28-0613
30 30	GC30-2022-2 GC30-2025-2	**GN28-0618 **GN30-2581	
30	GC30-2034-3#		
30	GC30-2034-2# GC30-2035-0	GN30-5554	
30 30	GC30-2036-1# GC30-2036-0# GC30-2037-0	**GN30-3017	**GN30-3019

IBM OS CODE AND GO FORTRAN AND FORTRAN IV (G1) PROGRAMMER'S GUIDE, PROG. NOS. 5734-F01, 2, -IM1 FORTRAN IV (G1) PROCESSOR FOR OS & VM/370 (CMS): PROG. PROD. 5734-F02 SPECIFICATIONS OS (TSO) TERMINAL USER'S SUPPLEMENT FOR FORTRAN IV (G1) PROCESSOR AND TSO FORTRAN PROMPTER, 5734-FO2,- CP3, -LM1 FORTRAN IV (G1) PROCESSOR AND TSO FORTRAN PROMPTER FOR OS FORTRAN IV (G1) PROCESSOR AND TSO FORTRAN PROMPTER FOR OS AND VM/370 (CMS): INSTALLATION REFERENCE MATERIAL, PROG. NOS. 5734-F02, 5734-CP3
 FORTRAN IV LIBRARY (MOD I) FOR OS & VM/370 (CMS): INSTALLATION REFERENCE MATERIAL, PROGRAM NUMBER 5734-LM1
 CODE AND GO FORTRAN PROCESSOR FOR OS & VM/370 (CMS): INSTALLATION REFERENCE MATERIAL, PROG. NO. 5734-F01
 FORTRAN IV (H EVIENDED) COMPUTED AND LIDEADY (MOD II) FOR OS & VM/370 (CMS): INSTALLATION REFERENCE MATERIAL, PROG. NOS. 5734-FO3, 5734-LM3 IBM SYSTEM/360 OPERATING SYSTEM: FORTRAN IV (H EXTENDED) COMPILER PROGRAM PRODUCT SPECIFICATIONS PROGRAM NUMBER 5734-F03 PROGRAM NUMBER 5/34-F03 OS FORTRAN IV LIBRARY (MOD II) - PPS - PROG. NO. 5734-LM3 FORTRAN IV MATHEMATICAL AND SERVICE SUBPROGRAMS: SUPPLEMENT FOR MOD I & MOD II LIBRARIES, PROG. NOS. 5734-LM1, 5734-LM3 IBM OS FORTRAN IV (H EXTENDED) COMPILER AND LIBRARY (MOD II) MESSAGES, FROG. NOS. 5734-F03, 5734-LM3 IBM SYSTEM/360 OPERATING SYSTEM FORTRAN IV (H EXTENDED DIVE COMPILED & LIDRARY COMPILER AND LETENDED PLUS COMPILER & LIBRARY USER SUPPLEMENT - PROGRAM NUMBER 5799-AAW SYSTEM/360 DISK OPERATING SYSTEM FORTRAN IV LIBRARY, OPTION 1 - PROGRAM PRODUCT DESIGN OBJECTIVE PROGRAM NUMBER 5746-LM3 OS/VS1 RES SYSTEM PROGRAMMER'S GUIDE FORTRAN INTERACTIVE DEBUG FOR OS(TSO) AND VM/370(CMS) PROGRAM PRODUCT DESIGN OBJECTIVES, PROG. NO. 5734-F05 DISK OPERATING SYSTEM FORTRAN IV LIBRARY OPTION 1 - PROGRAM PRODUCT SPECIFICATIONS - PROGRAM NUMBER 5746-LM3 DOS FORTRAN IV LIBRARY OPTION/PROGRAMMERS'S GUIDE SUPPLEMENT - PROGRAM PRODUCT 5746-LM3 IEM FORTRAN PROGRAM PRODUCT 5746-LM3 IEM FORTRAN PROGRAM PRODUCT 570 OS AND THE CMS COMPONENT OF VM/370: GENERAL INFORMATION, PROG. NOS. 5734-F01,2,3,5 -LM1,3, -CP3 FORTRAN INTERACTIVE DEBUG FOR OS (TSO) & VM/370 (CMS): TERMINAL USER'S GUIDE, PROG. NO. 5734-FO5
FORTRAN INTERACTIVE DEBUG FOR OS (TSO) & VM/370 (CMS): INSTALLATION REFERENCE MATERIAL, PROG. NO. 5734-FO5
FORTRAN INTERACTIVE DEBUG FOR OS (TSO) & VM/370 (CMS): PROG. PROD. 5734-FO5 SPECIFICATIONS
IBM VM/370 (CMS) TERMINAL USER'S GUIDE FOR FORTRAN IV PROGRAM PRODUCTS 5734-FO1, -FO2, -FO3, -LM1, & -LM3
CODE AND GO FORTRAN FOR OS AND VM/370 (CMS)
PROGRAM NUMBER 5734-FO1 - FUNCTIONAL DESCRIPTION
FORTRAN IV LIBRARY (MOD I) FOR S & VM/370 (CMS), PROG.
PROG. 5734-LM1 FUNCTIONAL DESCRIPTION FORTRAN INTERACTIVE DEBUG FOR OS (TSO) & VM/370 (CMS): PROD. 5734-LM1 FUNCTIONAL DESCRIPTION OS (TSO) INTERACTIVE TERMINAL FACILITY: PL/I AND BASIC, FUNCTIONAL DESCRIPTION - PROG NOS. 5734-RC2; 5734-RC4 OS INTERACTIVE TERMINAL FACILITY: PL/I AND BASIC - PROG. NOS. 5734-RC1, 5734-RC3, - FUNCTIONAL DESCRIPTION SYSTEM/370 PROGRAM PRODUCTS: LANGUAGE AND SORT PROCESSORS -OS, DOS, VM/370-CMS (CATALOG) B IS FOR BASIC: AN INTRODUCTION TO VS BASIC UNDER CMS PROG. NO. 5748-XX1 IBM SYSTEM/370 VS BASIC GENERAL INFORMATION - PROGRAM NUMBER 5748-XX1 SYSTEM/370 VS BASIC LANGUAGE SYSTEM/370 VS BASIC TSO TERMINAL USER'S GUIDE PROGRAM NUMBER 5748-XX1 NUMBER 3745-XAI SYSTEM/370 VS BASIC CMS TERMINAL USER'S GUIDE PROG. NO. 5748-XX1 SYSTEM/370 VS BASIC DOS/VS AND OS/VS PROGRAMMER'S GUIDE PROG. NO. 5748-XX1 SYSTEM/370 VS BASIC INSTALLATION REFERENCE MATERIAL SISTEM/370 VS HASIC INSTALLATION REFERENCE MATERIAL PROGRAM NUMBER 5748-XX1 B IS POR BASIC AN INTRODUCTION TO VS BASIC UNDER CMS PROG. NO. 5748-XX1 SYSTEM/370 VS BASIC, PROG. PROD. 5748-XX1 SPECIFICATIONS VIDEO/370 INCLUDING THE CICS FEATURE GENERAL INFORMATION PROGRAM NUMBERS 5734-RC5 AND 5736-RC3 OS/MFT, OS/MVT AND OS/VS1: CRJE CONCEPTS AND FACILITIES PROG. NO. 360S-RC-551 (MFT/MVT), 5741-SC1-0A (VS1) OS/MFT, OS/MVT AND OS/VS1: CRJE TERMINAL USER'S GUIDE OS/MFT, OS/MVT AND OS/VS1: CRJE TERMINAL USER'S GUIDE PROG. NO. 360S-RC-551 (MFT/MVT), 5741-SC1-0A (VS1) OS/MFT, OS/MVT AND OS/VS1: CRJE SYSTEM PROGRAMMER'S GUIDE PROG. NO. 360S-RC-551 (MFT/MVT), 5741-SC1-0A (VS1) OS TCAM CONCEPTS AND FACILITIES, PROG. NO. 360S-CQ-548 OS TCAM USER'S GUIDE (OS/MFT, /MVT: OS/VS1, /VS2) PROG. NO. 360S-CQ-548; VS COMPONENTS 5741(62)-SC1-21 OS/VS TCAM PROGRAMMER'S GUIDE, PROG. NO. 5744-AW1 OS/VS1 TCAM LEVEL 2 COMPONENT RELEASE GUIDE OS/VS TCAM LEVEL 4 COMPONENT RELEASE GUIDE OPERATOR'S LIBRARY: OS/VS TCAM - PROGRAM NUMBER 5744-AW2 COMPONENT NUMBERS 5741-SC1-21 AND 5742-SC1-21

30	GC30-2038-0	**GN30-3020		OS/VS TCAM LEVEL 5 COMPONENT RELEASE GUIDE
30 30	**GC30-2041-0 **GC30-2042-0			OS/VS2 TCAM PROGRAMMER'S GUIDE OS/VS TCAM CONCEPTS AND FACILITIES
30	GC30-2044-0	**GN30-5558		OS/VS TCAM PROGRAMMER'S GUIDE - PROGRAM NOS. 5744-AWZ,
20	*****			5741-SC1-21, AND 5742-SC1-21
30 30	**GC30-2045-0 GC30-2047-0			OS/VS TCAM USER'S GUIDE OPERATORS LIBRARY: OS/VS1 TCAM
30	GC30-2054-0			OS/VS1 TCAM PROGRAMMER'S GUIDE
30	GC30-3001-4			IBM 3735 PROGRAMMER'S GUIDE (OS, DOS, AND VS SYSTEMS)
30	**GC30-3002-5#			3704 & 3705 COMMUNICATIONS CONTROLLERS, EMULATION PROGRAM GENERATION AND UTILITIES, GUIDE AND REFERENCE MANUAL
				PROG. NOS. 360H-TX-033,35,36; 5735-SC1; 5744-AN1, 5747-AG1
30	GC30-3003-1			3704 AND 3705 COMMUNICATIONS CONTROLLERS ASSEMBLER LANGUAGE
09	**GC30-3004-3			IBM 3704 AND 3705 COMMUNICATIONS CONTROLLERS PRINCIPLES OF OPERATION
30	GC30-3005-4#			3704 & 3705 COMMUNICATIONS CONTROLLERS, EMULATION PROGRAM
20	*******			STORAGE & PERFORMANCE REFERENCE MANUAL
30	**GC30-3006-2			3704 & 3705 NCP STORAGE & PERFORMANCE ESTIMATES (FOR OS/TCAM, OS/VS TCAM, & OS/VS & DOS/VS VTAM USERS), PROG.
				NOS. 360H-TX-034 (OS), 5744-BA1 (OS/VS)
30	GC30-3008-1			IBM 3704 AND 3705 COMMUNICATIONS CONTROLLER NETWORK CONTROL PROGRAM/VS GENERATION AND UTILITIES GUIDE AND
				REFERENCE MANUAL (FOR OS/VS AND DOS/VS VTAM USER'S) - PROG.
				NOS. 5744-BA2, 5747-AJ2
30	**GC30-3009-1# GC30-3009-0#			NCP/TCAM NETWORK USER'S GUIDE - PROG. NO. 5735-SC2
09	**GC30-3020-1			TELEPROCESSING PREINSTALLATION GUIDE FOR IBM 3704 AND 3705
				COMMUNICATIONS CONTROLLERS
09	**GC30-3021-1			TELEPROCESSING INSTALLATION RECORD FOR IBM 3704 AND 3705 COMMUNICATIONS CONTROLLERS
09	**GC30-3026-1			IBM 3767 COMMUNICATION TERMINAL SETUP INSTRUCTIONS
29	**GC33-0001-2	**GN33-6085	**GN33-6095	OS PL/I OPTIMIZING COMPILER: GENERAL INFORMATION MANUAL
29	**GC33-0003-3			PROGRAM NUMBER 5734-PL1 OS PL/I CHECKOUT COMPILER: GENERAL INFORMATION
	0000 0000 0			PROG. NOS. 5734-PL2, 5734-LM5
29	**GC33-0004-5			DOS PL/I OPTIMIZING COMPILER: GENERAL INFORMATION MANUAL - PROG. PROD. 5736-PL1
29	**GC33-0005-4			DOS PL/I OPTIMIZING COMPILER: LANGUAGE REFERENCE MANUAL
29	**SC33-0006-3			PROGRAM NOS. 5736-PL1, AND 5736-PL3 OS PL/I OPTIMIZING COMPILER - PROGRAMMER'S GUIDE
				PROGRAM NUMBERS 5734-PL1, 5734-LM4, 5734-LM5
29	**SC33-0007-2#			SYSTEM/360 OPERATING SYSTEM PL/I CHECKOUT COMPILER PROGRAMMER'S GUIDE - PROGRAM NUMBERS 5734-PL2, 5734-LM5
29	**SC33-0008-3#			DOS PL/I OPTIMIZING COMPILER: PROGRAMMER'S GUIDE - PROGRAM
	SC33-0008-2#			PRODUCTS 5736-PL1, 5736-LM4 AND 5736-LM5
29	SC33-0008-1# **GC33-0009-3			OS PL/I CHECKOUT AND OPTIMIZING COMPILERS: LANGUAGE REFER-
				ENCE MANUAL, PROG. NOS. 5734-PL1-2, LM4-5 (ALL - 5734-PL3)
29	**GC33-0010-1			DOS PL/I OPTIMIZING COMPILER PROGRAM PRODUCT DESIGN OBJECTIVES - PROGRAM NUMBER 5736-PL1
29	**GC33-0016-6			DOS PL/I OPTIMIZING COMPILER PROGRAM PRODUCT SPECIFICATIONS
~ ~				PROGRAM NUMBER 5736-PL1
29	**GC33-0017-6			DOS PL/I RESIDENT LIBRARY PROGRAM PRODUCT SPECIFICATIONS PROGRAM PRODUCT 5736-LM4 (5736-PL3)
29	**GC33-0018-6			DOS PL/I TRANSIENT LIBRARY: PROG. PROD. 5736-LM5 (5736-PL3)
29	**SC33-0019-1			SPECIFICATIONS DISK OPERATING SYSTEM/360 PL/I OPTIMIZING COMPILER:
				EXECUTION LOGIC PROGRAM NUMBERS 5736-PL1, 5736-LM4,
29	**SC33-0020-3	**SN33-6114	**SN33-6124	5736-LM5 DOS PL/I OPTIMIZING COMPILER: INSTALLATION
				PROGRAM NOS. 5736-PL1,LM4,LM5
29	**SC33-0021-2	**SN33-6116	**SN33-6125	DOS PL/I OPTIMIZING COMPILER: MESSAGES MANUAL, PROG. PROD. 5736-PL1, 5736-LM5
29	**GC33-0022-5			SYSTEM/360 OS PL/I OPTIMIZING COMPILER
20	**GC33-0023-5			PROGRAM PRODUCT SPECIFICATIONS - PROGRAM NUMBER 5734-PL1 OS PL/I RESIDENT LIBRARY - PROGRAM PRODUCT SPECIFICATIONS
				PROGRAM NUMBER 5734-LM4
25	**GC33-0024-5			OS PL/I TRANSIENT LIBRARY - PROGRAM PRODUCT SPECIFICATIONS PROGRAM NUMBER 5734-LM5
29	**SC33-0025-2			OS PL/I OPTIMIZING COMPILER: EXECUTION LOGIC PROGRAM NOS.
29	**SC33-0026-4			5734-PL1, 5734-LM4 AND 5734-LM5 OS PL/I OPTIMIZING COMPILER: INSTALLATION - PROGRAM NUMBERS
2.5				5734-PL1, 5734-LM4, AND 5734-LM5 NOTE: THESE PRODUCTS ARE
20	**SC33-0027-3#			ALSO DISTRIBUTED AS COMPLETE PACKAGE 5734-PL3
23	++5055-0027-5#			OPERATING SYSTEM PL/I OPTIMIZING COMPILER: MESSAGES PROG. NOS. 5734-PL1, 5734-LM5
29	**SC33-0029-2			OS PL/I OPTIMIZING COMPILER: TSO USER'S GUIDE
29	**GC33-0030-3			PROG. NOS. 5734-PL1, -LM4, -LM5 (ALL = 5734-PL3) OS PL/I CHECKOUT COMPILER - PROGRAM PRODUCT SPECIFICATIONS
20	++0022 0021 2	++0322 (107		PROGRAM NUMBER 5734-PL2
29	**SC33-0031-3	**SN33-6127		OS PL/I CHECKOUT COMPILER: INSTALLATION - PROGRAM PRODUCTS 5734-PL2 AND 5734-LM5
29	**SC33-0032-1			SYSTEM/360 OPERATING SYSTEM PL/I CHECKOUT COMPILER
				EXECUTION LOGIC MANUAL - PROGRAM NUMBERS 5734-PL2 5734-LM5
29	**SC33-0033-2			OS PL/I CHECKOUT COMPILER: TSO USER'S GUIDE - PROGRAM NUMBER
29	**SC33-0034-1	**SN33-6106	**SN33-6128	5734-PL2, 5734-LM5 SYSTEM/360 OPERATING SYSTEM PL/I CHECKOUT COMPILER:
				MESSAGES MANUAL - PROGRAM NUMBERS 5734-PL2, 5734-LM5
	**SC33-0035-1 **GC33-0036-0	**\$N33-6120	**SN33-6126	DOS PL/I TRANSIENT LIBRARY MESSAGES, PROG. PROD. 5736-LM5 PL/I UNDER CMS - PROGRAM PRODUCT DESIGN OBJECTIVES:
27				PL/I OPTIMIZING COMPILER, PROG. NO. 5734-PL1
				PL/I RESIDENT LIBRARY, PROG. NO. 5734-LM4 PL/I TRANSIENT LIBRARY, PROG. NO. 5734-LM5
				THE THREETERS REPAINED TROOP NOT JULY THE

29	**SC33-0037-1	**SN33-6100		OS PL/I OPTIMIZING COMPILER: CMS USERS GUIDE - PROGRAM
29	**GC33-0041-0			NUMBER 5734-PL1 OS/ PL/I CHECKOUT COMPILER, VERSION 1 RELEASE 2: PROGRAM
29	**GC33-0046-0			PRODUCT 5734-PL2 DESIGN OBJECTIVES DOS PL/I OPTIMIZING COMPILER, RESIDENT LIBRARY & TRANSIENT
29	**SC33-0047-0	**SN33-6131		LIBRARY: PROG. PRODS. 5736-PL1, LM4, LM5, DESIGN OBJECTIVES OS PL/I CHECKOUT COMPILER: CMS USER'S GUIDE - PROGRAM
29	**GC33-0048-0			NUMBERS: 5734-PL2,5734-LM5 OS PL/I CHECKOUT COMPILER, VERSION 1 RELEASE 2
35	**GC33-2004-3	**GN33-7058	**GN 33-7045	MODIFICATION 1: PROGRAM PRODUCT 5734-PL2 DESIGN OBJECTIVES 1401/1440/1460/DOS EMULATOR ON MODELS 135/145/155 REFERENCE
35	**GC33-2005-2#	**GN33-7032	**GN33-7059	MANUAL - PROGRAM NUMBER 370N-EU-490 1410/7010 DOS EMULATOR ON MODELS 145/155 REFERENCE MANUAL
35 35	**GC33-2006-3 GC33-2010-0			PROGRAM NUMBER 370N-EU-490 MODEL 20 DOS EMULATOR ON SYSTEM/370 REFERENCE (370N-IC-002) MODEL 20 EMULATOR ON SYSTEM/370 USING DOS AND DOS/VS DINNING - DDOC - NO. 260N-UC-002: CONDINUE NO. 5745 CO. 220
35 35	**GC33-2017-0 GC33-2018-0	**GN33-7072		PLANNING - PROG. NO. 360N-IC-002; COMPONENT NO. 5745-SC-E20 DOS TO OS/VS EMULATOR - REFERENCE, PROG. NO. 5744-AS1 1401/1440/1460 OS/VS EMULATOR ON SYSTEM/370 - REFERENCE (5744-AH1)
35	**GC33-2019-0			1410/7010 OS/VS EMULATOR ON SYSTEM/370, REFERENCE - PROG. NO. 5744-AG1
	**GC33-2020-0 **GC33-2021-0			DOS TO OS EMULATOR - REFERENCE PROGRAM NUMBER 360C-EU-738 1401/1440/1460 OS/MFT AND OS/MVT EMULATOR ON SYSTEM/370
35	**GC33-2022-0			(3605-EU-735) REFERENCE 1410/7010 OS/MFT AND OS/MVT EMULATOR ON SYSTEM/370 - DEFENSION DECO. NO. 3600-EU-736
	**GC33-4010-4# GC33-4010-3# GC33-4010-2# **GC33-4015-0	GN33-8185 GN33-8179	GN33-8181	REFERENCE, PROG. NO. 360C-EU-736 OS/VS - DOS/VS - VM/370 ASSEMBLER LANGUAGE COMPONENT NOS. 5749-SC1-03, 5752-SC1-03, 5741-SC1-03, AND 5745-SC-ASM IBM SYSTEM/370 MODEL 155 SORT/MERGE TIMING ESTIMATES
				PLANNING GUIDE PROGRAM NUMBER 3605-SM-023
	**GC33-4017-1			IBM SYSTEM/360 DOS SORT MERGE DESIGN OBJECTIVES PROG. NO. 5743-SM1
33	**SC33-4018-2 **GC33-4019-2 **GC33-4020-4			DOS SORT/MERGE PROGRAMMER'S GUIDE - PROGRAM NUMBER 5743-SM1 DOS SORT/MERGE SPECIFICATIONS - PROGRAM NUMBER 5743-SM1 IBM SYSTEM/360 DISK OPERATING SYSTEM SORT/MERGE
21	GC33-4021-2	**GN33-8186		GENERAL INFORMATION, PROGRAM NUMBER 5743-SM1 OS/VS - VM/370 ASSEMBLER PROGRAMMER'S GUIDE COMPONENT NO. 5749-SC1-03
33	**SC33-4023-1	**SN33-8196		DOS SORT/MERGE INSTALLATION REFERENCE MANUAL PROGRAM NUMBER 5743-SM1
21	GC33-4024-2# GC33-4024-1#	GN33-8177		GUIDE TO THE DOS/VS ASSEMBLER - COMPONENT NUMBER 5745-SC-ASM
	**GC33-4025-1# GC33-4025-0#			DOS/VS SORT/MERGE SPECIFICATIONS - PROGRAM NUMBER 5746-SM1
33	**SC33-4026-0 **GC33-4027-1			DOS/VS SORT/MERGE INSTALLATION REFERENCE MANUAL PROG. PROD. 5746-SM1 DOS/VS SORT/MERGE DESIGN OBJECTIVES - PROGRAM PRODUCT
33	**SC33-4028-1			5746-SM1 DOS/VS SORT/MERGE PROGRAMMER'S GUIDE - PROGRAM PRODUCT
21	**SC33-4029-0	**SN33-8163		5746-SM1 OS TSO ASSEMBLER PROMPTER INSTALLATION REFERENCE MANUAL
	**GC33-4030-2#			PROGRAM NUMBER 5734-CP2 DOS/VS SORT/MERGE GENERAL INFORMATION - PROGRAM NUMBER
22	GC33-4030-1# GC33-4030-0#			5746-SM1
33	**GC33-4031-1 **GC33-4032-3	+-CN22 010#	**GN33-8191	OS/VS SORT/MERGE PROGRAM PRODUCT 5740-SM1 DESIGN OBJECTIVES OS/VS SORT/MERGE: PROG. PROD. 5740-SM1 SPECIFICATIONS
	**GC33-4033-1 **SC33-4034-1	**GN33-8184 **SN33-8190	++GN33-0191	OS/VS SORT/MERGE GENERAL INFORMATION - PROGRAM PRODUCT 5740-SM1 OS/VS SORT/MERGE INSTALLATION REFERENCE MANUAL - PROG. PROD.
33	**SC33-4035-2			5740-SM1 OS/VS SORT/MERGE PROGRAMMER'S GUIDE PROGRAM PRODUCT 5740-SM1
30	**GC33-5004-0			SYSTEM/360 DOS PLANNING GUIDE FOR PROGRAMMING THE 3330 DIRECT ACCESS STORAGE FACILITY
20	**GC33-5007-1# GC33-5007-0#			SYSTEM/370 DISK OPERATING SYSTEM VERSION 4 - MANUAL
34	**GC33-5008-1# GC33-5008-0#			DOS VERSION 4 SYSTEM GENERATION
40 20	**GC33-5009-1 GC33-5370-3			DOS VERSION 4 MESSAGES, PROG. NO. 370N-CL-453 INTRODUCTION TO DOS/VS - MANUAL
34 30	GC33-5371-4 GC33-5372-3			DOS/VS SYSTEM MANAGEMENT GUIDE DOS/VS DATA MANAGEMENT GUIDE
30 30 30 36	GC33-5373-3 GC33-5374-0 GC33-5375-1 GC33-5376-2	**GN33-9178 **GN33-8778 **GN33-8781		DOS/VS SUPERVISOR AND I/O MACROS SRL MANUAL DOS/VS TAPE LABELS MANUAL DOS/VS DASD LABELS RELEASE 29 DOS/VS SYSTEM CONTROL STATEMENTS
34	GC33-5377-3			DOS/VS SYSTEM GENERATION REFERENCE MANUAL
40	GC33-5378-2			OPERATOR'S LIBRARY DOS/VS OPERATING PROCEDURES
40	GC33-53 79- 3	**GN33-9176 GN33-9176		SYSTEMS DOS/VS MESSAGES
37	GC33-5380-2	9033-71/0		DOS/VS SERVICEABILITY AIDS AND DEBUGGING PROCEDURES
32	GC33-5381-1	**GN33-8763		DOS/VS SYSTEM UTILITIES - COMPONENT NUMBER 5745-SC-UTL

311

30	GC33-5382-3			DOS/VS ACCESS METHOD SERVICES USER'S GUIDE
37	GC33-5383-0	**GN28-2566 **GN25-0117	**GN25-0115	DOS/VS OLTEP - COMPONENT NUMBER 5745-SC-OLT
35	GC33-5384-0	**GN33-7049 **GN33-7066	**GN33-7065 **GN33-7062	1401/1440/1460 DOS/VS EMULATOR ON SYSTEM/370 REFERENCE MANUAL - COMPONENT NUMBER 5745-SC-EML
35	GC33-5385-0	**GN33-7050	**GN33-7067	1410/7010 DOS/VS EMULATOR ON SYSTEM/370 REFERENCE MANUAL PROGRAM NUMBER 5745-SC-EML
35	GC33-5388-2	**GN33-7068 **GN33-7063	**GN33-7071	MODEL 20 DOS/VS EMULATOR ON SYSTEM/370, REFERENCE-COMPONENT NO. 5745-E20
30	GC33-5400-0			DOS/VS PROGRAMMING GUIDE FOR IEM 3340 DASD, ROTATIONAL POSITION SENSING (RPS) AND BLOCK MULTIPLEX CHANNEL SUPPORT
20	**GC34-0006-3	**GN34-0220		SYSTEM/7 LINKAGE EDITORS PROG. NOS. 360A-TX-015,025, 5744-AC1, 5747-AC1, AND 5707-AF1
20	**GC34-0056-0			DISTRIBUTED INTELLIGENCE SYSTEM: GENERAL INFORMATION MANUAL 5744-BK1
	**GC34-0057-0			DISTRIBUTED INTELLIGENCE SYSTEM PROGRAM REFERENCE GUIDE - PROG. PROD. 5744-BK1
	**GC34-0058-0			DISTRIBUTED INTELLIGENCE SYSTEM OPERATIONS MANUAL PROG. NO.5744-BK1
34	GC35-0004-6			OS/VS SYSTEM MANAGEMENT FACILITIES (SMF)
32	GC35-0005-4			OS/VS UTILITIES
30	GC35-0010-0			OS/VS2 USING OS CATALOG MANAGEMENT WITH THE MASTER CATALOG: CVOL PROCESSOR
30	**GC35-0011-0 **GC35-0012-0	**GN35-0017		OS/VS MASS STORAGE SYSTEM (MSS) PLANNING GUIDE OS/VS MASS STORAGE SYSTEM (MSS) SERVICES FOR SPACE MANAGEMENT
01	**GC35-0013-0 **GC38-0005-5 **GC38-0015-4#	**GN24-0711 **GN24-0692		OS/VS MASS STORAGE CONTROL TABLE CREATE OPERATOR'S LIBRARY: SYSTEM/370 MODEL 135 PROCEDURES IBM SYSTEM/370 MODEL 145 OPERATING PROCEDURES
01	GC38-0015-3# **GC38-0025-2 **GC38-0030-0	GN24-0633	GN24-0645	IBM SYSTEM/370 MODEL 158 OPERATING PROCEDURES SYSTEM/370 MODEL 168 OPERATING PROCEDURES
40 40	GC38-0110-5 GC38-0120-3			OPERATOR'S LIBRARY: OS/VS1 REFERENCE OPERATOR'S LIBRARY: OS/VS CONSOLE CONFIGURATIONS
40	GC38-0210-2			OPERATOR'S LIBRARY: OS/VS2 REFERENCE
39 38	GC38-0220-0 GC38-0225-0	************		OPERATOR'S LIBRARY: OS/VS2 TSO OPERATORS LIBRARY: OS/VS2 REMOTE TERMINALS
30	**GC38-0255-2# GC38-0260-1	**GN27-1480 **GN27-1446		OPERATOR'S LIBRARY: OS/VSI DISPLAY CONSOLES OPERATOR'S LIBRARY: OS/VS2 DISPLAY CONSOLES OPERATOR'S LIBRARY: OS/VS TCAM - PROGRAM NUMBER 5741-SC1-21
30 38	GC38-0305-0 GC38-0330-0	**GN24-5465		OPERATOR'S LIBRARY OS/VS1 RES - PROGRAM NUMBER 5741-SC1-BB
38 40	GC38-0335-0 GC38-1001-4			OPERATOR'S LIBRARY: OS/VS1 CRJE OS/VS MESSAGE LIBRARY: VS1 SYSTEM MESSAGES
40	GC38-1002-3			OS/VS MESSAGE LIBRARY: VS2 SYSTEM MESSAGES
40	GC38-1003-5			OS/VS MESSAGE LIBRARY: VS1 SYSTEM CODES
40	GC38-1004-5			OS/VS MESSAGE LIBRARY: ROUTING AND DESCRIPTOR CODES
32	GC38-1005-4			OS/VS MESSAGE LIBRARY: UTILITIES MESSAGES
37 31	GC38-1006-3 GC38-1007-4	**GN25-0104	**GN25-0106	OS/VS MESSAGE LIBRARY: SERVICE AIDS AND OLTEP MESSAGES OS/VS MESSAGE LIBRARY: LINKAGE EDITOR AND LOADER MESSAGES
40	GC38-1008-2			OS/VS MESSAGE LIBRARY: VS2 SYSTEM CODES
39	GC38-1009-1# GC38-1009-0#	GN28-2559		OS/VS MESSAGE LIBRARY: VS2 TSO MESSAGES
30 40	GC38-1010-2 **GC38-1011-0	**GN24-5498		OS/VS MESSAGE LIBRARY: VS1 RES RTAM AND ACCOUNT MESSAGES OS/VS MESSAGE LIBRARY SUBSYSTEM SUPPORT SERVICES MESSAGES VS/1 RELEASE 4; VS/2 RELEASE 3
00	**GE20-0312-2# **GF20-8172-9 **GH12-5115-0			PREFACE TO PL/I PROGRAMMING IN SCIENTIFIC COMPUTING BIBLIOGRAPHY OF DATA PROCESSING TECHNIQUES DATA LANGUAGE/I-ENTRY DOS/VS (DL/I-ENTRY DOS/VS)
	**SH12-5411-1	**SN12-5061	**SN12-5062	GENERAL INFORMATION MANUAL, PROG. PROD. 5746-XX7 DL/1 DOS/VS APPLICATION PROGRAMMING REFERENCE MANUAL
50	**SH12-5412-1	**SN12-5065		PROGRAM PRODUCT 5746-XX1 DL/1 DOS/VS UTILITIES AND GUIDE FOR THE SYSTEM PROGRAMMER
50	**SH12-5413-1	**SN12-5063		PROGRAM PRODUCT 5746-XX1 DL/I DOS/VS SYSTEM/APPLICATION DESIGN GUIDE
50	**SH12-5414-1	**SN12-5064		PROGRAM NO. 5746-XX1 DL/I DOS/VS OPERATOR'S REFERENCE MANUAL & MESSAGES AND
50	**SH12-5415-0			CODES, PROG. PROD. 5746-XX1 DATA LANGUAGE/I-ENTRY DOS/VS (DL/I-ENTRY DOS/VS) APPLICATION PROGRAMMING REFERENCE MANUAL PROG. PROD.
39	**SH1 8-0007-0*	**SN18-1103		5746-XX7 TSO 3270 PRINTER SUPPORT PROGRAMMING RPQ U946866 DESCRIPTION AND OPERATION MANUAL PROGRAM NUMBER 5799-ALB
50	**GH19-0082-0			GENERALIZED INFORMATION SYSTEM DOS/VS, GENERAL INFORMATION PROG. NO. 5799-ALX, PRPQ 8T0139
50	**GH19-0084-0			GENERALIZED INFORMATION SYSTEM DOS/VS EXECUTIVE QUERY, REFERENCE - PROG. NO. 5799-ALX, PRPQ 810139
14	**GH19-7024-0			IBM 3277 DISPLAY STATION CUSTOM FEATURE DESC. 1980-C24 PRINTER ATTACHMENT RPQ U58950
	**GH20-0689-2# **GH20-0765-4#			APL/360 PRIMER, STUDENT TEXT INFORMATION MANAGEMENT SYSTEM/360, VERSION 2, GENERAL INFORMATION MANUAL: PROG. PROD. 5734-XX6

22	**GH20-0850-1#	**GN20-3014	**GN20-9035
50	**GH20-0892-1#		
22	GH20-0892-0# **GH20-0906-1		
50	**SH20-0910-4# SH20-0910-3#		
50	**SH20-0911-4#		
50	**SH20-0912-4# SH20-0912-3#		
50	**SH20-0913-4#		
50	**SH20-0914-3		
50	**SH20-0915-3#		
22	**SH20-0938-1		
50	**SH20-1007-2	**SN20-9017	
79	**GH20-1027-3		
50	**GH20-1028-4		
50	**SH20-1030-2# SH20-1030-1#		
50	**SH20-1032-1		
50	**SH20-1033-2	**SN20-9076	
50	**SH20-1034-21	**SN20-9043	
50	**SH20-1040-1		
50	**SH20-1043-5	**SN20-9045	
50	**SH20-1044-4		
50	**SH20-1047-5		
50	**SH20-1048-3# SH20-1048-2#		
79	**SH20-1069-2		
79	**SH20-1070-2		
50	**GH20-1074-2# GH20-1074-1#		
39	**SH20-1103-2		
39	**SH20-1104-1	**SN20-3180	
82	**GH20-1128-3		
35	**GH20-1152-1	**GN33-7027	
35	**GH20-1153-1	**GN33-7028	
82	**SH20-1157-2		
82	**SH20-1158-2		
36	**GH20-1171-1		
36	**GH20-1173-1	**GN20-3146	
82	**GH20-1175-2		
50	**SH20-1177-1		

APL/360 - OS (5734-XM6) AND APL/360 - DOS (5736-XM6) GENERAL INFORMATION MANUAL IBM GENERALIZED INFORMATION SYSTEM VERSION 2 (GIS/2) APPLICATION DESCRIPTION, PROG. NO. 5734-XX1 APL/360-OS (5734-XM6), APL/360-DOS (5736-XM6), USER'S MANUAL INFORMATION MANAGEMENT SYSTEM/360, VERSION 2 SYSTEM/APPLICATION DESIGN GUIDE PROGRAM NUMBER 5734-XX6 INFORMATION MANAGEMENT SYSTEM/360, VERSION 2 SYSTEM PROGRAMMING REFERENCE MANUAL PROGRAM NUMBER 5734-XX6 ANOLATION MANAGEMENT SYSTEM/360, VERSION 2 APPLICATION PROGRAMMING REFERENCE MANUAL PROGRAM NUMBER 5734-XX6 INFORMATION MANAGEMENT SYSTEM/360, VERSION 2, OPERATOR'S REFERENCE MANUAL PROGRAM NUMBER 5734-XX6 INFORMATION MANAGEMENT SYSTEM/360, VERSION 2, MESSAGES AND CODES REFERENCE MANUAL, PROGRAM NUMBER 5734-XX6 PROGRAM NUMBER 5734-XX6 INFORMATION MANAGEMENT SYSTEM/360 VERSION 2 UTILITIES REFERENCE MANUAL, PROG. NO. 5734-XX6 APL/360 - DOS OPERATIONS AND INSTALLATION MANUAL, PROGRAM NUMBER 5736-XM6 INFORMATION MANAGEMENT SYSTEM/360 VERSION 2 MASTER INDEX PROGRAM NUMBER 5734-XX6 STAT/BASIC FOR SYSTEM/3 MODEL 6, ITF, AND VM/370-CMS: GENERAL INFORMATION, PROG. NOS. 5703-XA1, 5734-XA3 CUSTOMER INFORMATION CONTROL SYSTEM (CICS) DOS-ENTRY CUSTOMER INFORMATION CONTROL SYSTEM (CICS) DOS-ENTRY (CICS/DOSE) DOS-STANDARD (CICS/DOSS) OS-STANDARD V2 (CICS/DOSE) DOS-STANDARD (CICS/DOSS) OS-STANDARD V2 (CICS/OS) GENERAL INFORMATION MANUAL PROGRAM NUMBERS 5734-XX7, 5736-XX6, 5736-XX7 IBM GENERALIZED INFORMATION SYSTEM VERSION 2 (GIS/2) PROGRAM DESCRIPTION MANUAL, VOLUME 1: SYSTEM OVERVIEW AND CONTROL, PROG. PROD. 5734-XX1 IBM GENERALIZED INFORMATION SYSTEM, VERSION 2 (GIS/2) OPERATIONS MANUAL - PROGRAM NUMBER 5734-XX1 GENERALIZED INFORMATION SYSTEM VERSION 2 (GIS/2) VOLUME 3, PROCEDURAL LANGUAGE - PROGRAM DESCRIPTION MANUAL PROGRAM NUMBER 5734-XX1 CUSTOMER INFORMATION CONTROL, SYSTEM (CICS) OPERATIONS CUSTOMER INFORMATION CONTROL SYSTEM (CICS) OPERATIONS GUIDE - PROGRAM NUMBERS DOS-ENTRY 5736-XX6 DOS-STANDARD 5736-XX7 GENERALIZED INFORMATION SYSTEM VERSION 2 (GIS/2) VOLUME 2: DATA DESCRIPTION LANGUAGE - PROGRAM DESCRIPTION MANUAL PROGRAM NUMBER 5734-XX1 CUSTOMER INFORMATION CONTROL SYSTEM (CICS) SYSTEM CUSTOMER INFORMATION CONTROL SYSTEM (CICS) SYSTEM PROGRAMMER'S REFERENCE MANUAL PROGRAM NUMBERS DOS-ENTRY 5736-XX6, DOS-STANDARD 5736-XX7, OS-STANDARD V2 5734-XX7 CUSTOMER INFORMATION CONTROL SYSTEM (CICS) TERMINAL OPERATOR'S GUIDE - PROGRAM NUMBERS DOS-ENTRY 5736-XX6, DOS-STANDARD 5736-XX7, OS-STANDARD V2 5734-XX7 CUSTOMER INFORMATION CONTROL SYSTEM (CICS) APPLICATION PROG-RAMMER'S REFERENCE MANUAL PROGRAM NUMBERS 5736-XX6 (DOS-ENTRY) 5736-XX7 (DOS-STANDARD 5 5736-XX6) (DOS-ENTRY) 5736-XX7 (DOS-STANDARD; 5734-XX7 (OS-STANDARD V2) CUSTOMER INFORMATION CONTROL SYSTEM (CICS) OPERATING SYSTEM STANDARD VERSION 2 OPERATIONS GUIDE PROGRAM NUMBER 5734-XX7 PROGRAM NUMBER 5734-XA7 STAT/BASIC FOR SYSTEM/3 MODEL 6, ITF, AND VM/370-CMS: PROGRAM REFERENCE - PROGRAM NUMBERS 5703-XA1, 5734-XA3 STAT/BASIC FOR ITF AND VM/370-CMS: OPERATIONS GUIDE, PROGRAM NUMBER 5734-XA3 INTERACTIVE QUERY FACILITY (IQF) FOR IMS/360 VERSION 2 PROGRAM NUMBER 5734-XX6 - GENERAL INFORMATION MANUAL S/370 MCGILL UNIVERSITY SYSTEM FOR INTERACTIVE COMPUTING MUSIC RELEASE II PROGRAM DESCRIPTION OPERATIONS MANUAL - IUP NUMBER 5796-AAT S/370 MCGILL UNIVERSITY SYSTEM FOR INTERACTIVE COMPUTING S/370 MCGILL UNIVERSITY SYSTEM FOR INTERACTIVE COMPUTING MUSIC RELEASE II USER'S GUIDE - IUP NUMBER 5796-AAT
MATH/BASIC FOR SYSTEM/3 MODEL 6, ITF, AND VM/370-CMS GENERAL INFORMATION MANUAL, PROG. NOS. 5703-XM2 (SYSTEM/3) AND 5734-XM8 (ITF AND VM/370-CMS)
RCA 301 EMULATOR ON SYSTEM/370 USING DOS AND DOS/VS (PRPQ) -TRANSITION GUIDE, PROG. NO. 5799-ADR
HONEYWELL SERIES 200 EMULATOR ON SYSTEM/370 USING DOS AND DOS/VS (PRPQ) - TRANSITION GUIDE, PROG. NO. 5799-ADT
MATH/BASIC FOR ITF AND VM/370-CMS: OPERATIONS GUIDE, PROGRAM NUMBER 5734-XM8
MATH/BASIC FOR SYSTEM/3 MODEL 6, ITF AND VM/370-CMS DROGRAM MATH/BASIC FOR SYSTEM/3 MODEL 6. ITF AND VM/370-CMS PROGRAM REFERENCE MANUAL, PROG. NOS. 5703-XM2 (S/3) AND 5734-XM8 (ITF-OS/DOS/TSO AND VM/370-CMS) SYSTEM/370 DISTRIBUTED SYSTEM PROGRAM (S/370 DSP) GENERAL INFORMATION MANUAL, PROG. NO. 360A-TX-032 IBM SYSTEM/360 AND SYSTEM/370 ASP VERSION 3 ASYMMETRIC MULTI PROCESSING SYSTEM: GENERAL INFORMATION MANUAL, PROG. NO. 360A-CX-15X BUSINESS ANALYSIS/BASIC GENERAL INFORMATION MANUAL, PROG. NOS. 5703-XM3 (SYSTEM/3 MODEL 6) AND 5734-XMB (ITF-OS/DOS/ TSO AND VM/370-CMS) PLANNING GUIDE FOR THE PL/1 QUERY SUPPORT FEATURE OF GENERALIZED INFORMATION SYSTEM VERSION 2 (GIS/2)

PROGRAM NUMBER 5734-XX1

30	**GH20-1207-1#	**GN20-3129	**GN20-3203	TELECOMMUNICATIONS CONTROL SYSTEM (TCS) CONCEPTS AND
30	**SH20-1208-1	**GN20-3260 **SN20-3248	**GN20-3434 **SN20-3262	FACILITIES MANUAL - PROGRAM PRODUCT 5734-F31 TELECOMMUNICATIONS CONTROL SYSTEM (TCS) PROGRAMMER'S GUIDE
30	**SH20-1209-0	**SN20-3449 **SN20-3011	**SN20-3204	AND REFERENCE MANUAL - PROGRAM PRODUCT 5734-F31 TELECOMMUNICATIONS CONTROL SYSTEM (TCS) OPERATIONS GUIDE,
		**SN20-3249	**SN20-3261	PROGRAM NUMBER 5734-F31
50	**GH20-1222-0			INTERACTIVE QUERY FACILITY (IQF) INTRODUCTION LANGUAGE GUID PROGRAM NUMBER 5734-XX6
50	**GH20-1223-0	**GN20-2872		IQF TERMINAL USERS REFERENCE GUIDE (INTERACTIVE QUERY FACILITY) (IMS/360) - PROGRAM NUMBER 5734-XX6
50	**GH20-1246-2	**GN20-9490		DATA LANGUAGE/I DISK OPERATING SYSTEM/VIRTUAL STORAGE (DL/I DOS/VS) GENERAL INFORMATION MANUAL - PROGRAM NUMBER 5746-XX1
50	**GH20-1251-3	**GN20-3341		DISPLAY MANAGEMENT SYSTEM II (DMS II) GENERAL INFORMATION MANUAL - PROGRAM PRODUCTS 5734-XC4 AND 5736-XC4
50	**GH20-1260-2# GH20-1260-1#			INFORMATION MANAGEMENT SYSTEM VIRTUAL STORAGE (IMS/VS) GENERAL INFORMATION MANUAL
82	**SH20-1262-1			PROGRAM NUMBER 5740-XX2 BUSINESS ANALYSIS/BASIC FOR ITF AND VM/370-CMS OPERATIONS
82	**SH20-1264-2			GUIDE, PROG. NO. 5734-XMB BUSINESS ANALYSIS/BASIC PROGRAM REFERENCE MANUAL, PROG. NOS.
50	**GH20-1272-0			5703-XM4 (S/3 MOD 6), 5734-XMB (ITF-OS/DOS/TSO & VM/370-C) DATA BASE DESIGN EVALUATION (DBPROTOTYPE) GENERAL
50	**GH20-1273-0			INFORMATION MANUAL - IUP NUMBER 5796-PBB PROGRAMMING LANGUAGE FOR IMS-PLIMS GENERAL INFORMATION
50	**GH20-1280-4			MANUAL - IUP NUMBER 5796-PBF CUSTOMER INFORMATION CONTROL SYSTEM (CICS/VS)
				GENERAL INFORMATION MANUAL PROGRAM NUMBERS CICS/OS/VS 5740-XX1 AND CICS/DOS/VS 5746-3
36	**GH20-1289-1			ASYMMETRIC MULTIPROCESSING SYSTEM OPERATOR'S MANUAL, PROG. NO. 360A-CX-15X
36	**GH20-1290-1			ASYMMETRIC MULTIPROCESSING SYSTEM: MESSAGES & CODES MANUAL, PROGRAM NUMBER 360A-CX-15X
36	**GH20-1291-1			ASYMMETRIC MULTIPROCESSING SYSTEM - APPLICATION PROGRAMMER'S MANUAL - PROGRAM NUMBER 360A-CX-15X
36	**GH20-1292-1			IBM S/360 AND S/370 ASP VERSION 3 ASYMMETRIC MULTIPROCESSING SYSTEM - SYSTEM PROGRAMMR'S MANUAL - PROGRAM NUMBER 360A-CX-15X
50	**SH20-1296-0			FASTER LANGUAGE FACILITY PROGRAM REFERENCE MANUAL AND OPERATIONS GUIDE PROG. NOS. 5740-XX1 (CICS/OS/VS), 5746-X1 (CICS/DOS/VS)
50	**SH20-1303-1			DBPROTOTYPE PROGRAM DESCRIPTION/OPERATIONS MANUAL - IUP NUMBER 5796-PBB
50	**SH20-1304-1# SH20-1304-0#	SN 20-2702		PROGRAMMING LANGUAGE FOR IMS - PLIMS PROGRAM DESCRIPTION/OPERATIONS MANUAL - IUP NUMBER 5796-PBF
50	**SH20-1305-0	**SN20-2707		IMSMAP - DATA BASE MAPPING PROGRAMS - PROGRAM DESCRIPTION/ OPERATIONS MANUAL - IUP NUMBER 5796-PBC
50	**SH20-1306-0			BTS (BATCH TERMINAL SIMULATOR) PROGRAM
50	**SH20-1307-1#	**SN20-3172		DESCRIPTION/OPERATIONS MANUAL - IUP NUMBER 5796-PBD TEST IMS UTILITIES PROGRAM DESCRIPTION/OPERATIONS MANUAL
50	**SH20-1358-1	**SN20-3182		IUP NUMBER 5796-PBE S/370 CICS ON LINE TEST/DEBUG CON EDISON - IUP 5796-AEF
50	**SH20-1359-1			DESCRIPTION/OPERATIONS S/370 CICS/COBOL CALL INTERFACE NATIONAL BANK OF DETROIT
50	**SH20-1360-0	**SN20-3409		5796-AEG DESCRIPTION/OPERATIONS 3270 FORMATTING FEATURE FOR BATCH TERMINAL SIMULATOR (BTS)
37	**SH20-1361-1#			IUP 5796-PBD DESCRIPTION/OPERATIONS TEST DATA GENERATOR: IUP 5796-PBP DESCRIPTION/OPERATIONS
	SH20-1361-0# **SH20-1368-0			DATA COMMUNICATION ANALYZER (DCANALYZER) IUP 5796-PCA
	**SH20-1390-1			DESCRIPTION/OPERATIONS 3270 SCREEN IMAGE PROCESSOR FOR IMS AND IMS/VS - IUP
		*************		5796-AFC, DESCRIPTION/OPERATIONS
30	**GH20-1403-0	**GN20-3147		IBM SYSTEM/360 AND SYSTEM/370 ASP VERSION 3 ASYMMETRIC MULTIPROCESSING SYSTEM LOGIC MANUAL - PROGRAM NUMBER 360A-CX-15X
50	**SH20-1456-1			DISPLAY MANAGEMENT SYSTEM II (DMS II) OS/VS OPERATIONS GUID PROGRAM NUMBER 5734-XC4
50	**SH20-1457-1	**SN20-3303		DISPLAY MANAGEMENT SYSTEM II (DMS II) OS/VS PROGRAM REFERENCE MANUAL - PROGRAM NUMBER 5734-XC4
22	**SH20-1460-1# SH20-1460-0#	**SN20-9083		APL SHARED VARIABLES (APLSV) USER'S GUIDE (PRPQ WE1191) PROG. NO. 5799-AJF
22	**SH20-1461-0	**SN20-9085		APL SHARED VARIABLES (APLSV) PROGRAMMING RPQ WE1191 OPERATIONS GUIDE - PROGRAM NUMBER 5799-AJF
50	**GH20-1502-1			FASTER LANGUAGE FACILITY FOR THE CUSTOMER INFORMATION CONTROL SYSTEM (CICS/VS) GENERAL INFORMATION MANUAL, PROG. PROD. 5740-XX1 & 5746-XX3
	**GH20-1514-0			FASTER TO CICS/VS MIGRATION TECHNIQUES GUIDE
	**SH20-1539-0 **SH20-1540-0	**SN20-3193		IMSMAP/VS - IUP 5796-PCY, DESCRIPTION/OPERATIONS BTS/VS - IUP 5796-PCZ, DESCRIPTION/OPERATIONS
50	**SH20-1541-0			TEST IMS/VS UTILITIES - IUP 5796-PDA, DESCRIPTION/OPERATIONS
	**SH20-1542-0	**SN20-3184		DOSMAP - DL/I DATA BASE MAPPING PROGRAMS 5796-PCW, DESCRIPTION/OPERATIONS
	**SH20-1552-0			JOB CONTROL LANGUAGE EDITOR - IUP 5796-PDC, DESCRIPTION/OPERATIONS
	**SH20-1558-1			DOS DBDUMP UTILITY PROGRAM FOR VANDL/I AND DL/I - PROG. NO. 5796-AFY DESCRIPTION/OPERATIONS
32	**SH20-1564-0			3525 GENERAL PURPOSE UTILITIES - IUP 5796-AGE, DESCRIPTION/ OPERATIONS
31	**SH20-1568-1			AUDIT SOURCE CODE COMPARE OS/VS - IUP 5796-PDH, DESCRIPTION OPERATIONS
50	**SH20-1572-0	**SN20-3351		DISPLAY MANAGEMENT SYSTEM II DOS/VS (DMS II) OPERATIONS GUIDE, PROG. NO. 5736-XC4

ELECOMMUNICATIONS CONTROL SYSTEM (TCS) OPERATIONS GUIDE, PROGRAM NUMBER 5734-F31 NTERACTIVE QUERY FACILITY (IQF) INTRODUCTION LANGUAGE GUIDE INTERACTIVE QUERY FACILITY (IQF) INTRODUCTION LANGUAGE GUIDE PROGRAM NUMBER 5734-XX6 IQF TERMINAL USERS REFERENCE GUIDE (INTERACTIVE QUERY FACILITY) (IMS/360) - PROGRAM NUMBER 5734-XX6 NATA LANGUAGE/I DISK OPERATING SYSTEM/VIRTUAL STORAGE (DL/I DOS/VS) GENERAL INFORMATION MANUAL - PROGRAM NUMBER 5746-XX1 ISPLAY MANAGEMENT SYSTEM II (DMS II) GENERAL INFORMATION MANUAL - PROGRAM PRODUCTS 5734-XC4 AND 5736-XC4 NFORMATION MANAGEMENT SYSTEM VIRTUAL STORAGE (IMS/VS) GENERAL INFORMATION MANUAL PROGRAM NUMBER 5740-XX2 USINESS ANALYSIS/BASIC FOR ITF AND VM/370-CMS OPERATIONS JUSINESS ANALYSIS/BASIC FOR ITF AND VM/370-CMS OPERATIONS GUIDE, PROG. NO. 5734-XMB BUSINESS ANALYSIS/BASIC PROGRAM REFERENCE MANUAL, PROG. NOS. 5703-XM4 (S/3 MOD 6), 5734-XMB (ITF-OS/DOS/TSO 6 VM/370-CMS) DATA BASE DESIGN EVALUATION (DBPROTOTYE) GENERAL INFORMATION MANUAL - IUP NUMBER 5796-PBB PROGRAMMING LANGUAGE FOR IMS-PLIMS GENERAL INFORMATION MANUAL - IUD NUMBED 5796-DBB MANUAL - IUP NUMBER 5796-PBF CUSTOMER INFORMATION CONTROL SYSTEM (CICS/VS) GENERAL INFORMATION MANUAL PROGRAM NUMBERS CICS/05/VS 5740-XX1 AND CICS/DOS/VS 5746-XX3 SYMMETRIC MULTIPROCESSING SYSTEM OPERATOR'S MANUAL, PROG. NO. 360A-CX-15X SYMMETRIC MULTIPROCESSING SYSTEM: MESSAGES & CODES MANUAL, PROGRAM NUMBER 360A-CX-15X SYMMETRIC MULTIPROCESSING SYSTEM - APPLICATION PROGRAMMER'S MANUAL - PROGRAM NUMBER 360A-CX-15X BM S/360 AND S/370 ASP VERSION 3 ASYMMETRIC MULTIPROCESSING SYSTEM - SYSTEM PROGRAMMR'S MANUAL - PROGRAM NUMBER 360A-CX-15X ASTER LANGUAGE FACILITY PROGRAM REFERENCE MANUAL AND OPERATIONS GUIDE PROG. NOS. 5740-XX1 (CICS/OS/VS), 5746-XX3 (CTCS/DOS/VS) BPROTOTYPE PROGRAM DESCRIPTION/OPERATIONS MANUAL - TUP NUMBER 5796-PBB NUMBER 5/96-PBB ROGRAMMING LANGUAGE FOR IMS - PLIMS PROGRAM DESCRIPTION/OPERATIONS MANUAL - IUP NUMBER 5796-PBF MSMAP - DATA BASE MAPPING PROGRAMS - PROGRAM DESCRIPTION/ OPERATIONS MANUAL - IUP NUMBER 5796-PBC MTS (BATCH TERMINAL SIMULATOR) PROGRAM DESCRIPTION/OPERATIONS MANUAL - IUP NUMBER 5796-PBD EST IMS UTILITIES PROGRAM DESCRIPTION/OPERATIONS MANUAL IUP NUMBER 5796-PBE ATO CICS ON LINE TEST/DEBUG CON EDISON - IUP 5796-AEF DESCRIPTION/OPERATIONS 5/370 CICS/COBOL CALL INTERFACE NATIONAL BANK OF DETROIT 5796-AEG DESCRIPTION/OPERATIONS 270 FORMATTING FEATURE FOR BATCH TERMINAL SIMULATOR (BTS) 1UP 5796-PBD DESCRIPTION/OPERATIONS TEST DATA GENERATOR: 1UP 5796-PBP DESCRIPTION/OPERATIONS ATA COMMUNICATION ANALYZER (DCANALYZER) IUP 5796-PCA DESCRIPTION/OPERATIONS 270 SCREEN IMAGE PROCESSOR FOR IMS AND IMS/VS - IUP 5796-AFC, DESCRIPTION/OPERATIONS BM SYSTEM/360 AND SYSTEM/370 ASP VERSION 3 ASYMMETRIC MULTIPROCESSING SYSTEM LOGIC MANUAL - PROGRAM NUMBER 360A-CX-15X ISPLAY MANAGEMENT SYSTEM II (DMS II) OS/VS OPERATIONS GUIDE PROGRAM NUMBER 5734-XC4 ISPLAY MANAGEMENT SYSTEM II (DMS II) OS/VS PROGRAM REFERENCE MANUAL - PROGRAM NUMBER 5734-XC4 PL SHARED VARIABLES (APLSV) USER'S GUIDE (PRPQ WE1191) PROG. NO. 5799-AJF PL SHARED VARIABLES (APLSV) PROGRAMMING RPO WE1191 OPERATIONS GUIDE - PROGRAM NUMBER 5799-AJF ASTER LANGUAGE FACILITY FOR THE CUSTOMER INFORMATION CONTROL SYSTEM (CICS/VS) GENERAL INFORMATION MANUAL, PROG. PROD. 5740-XX1 & 5746-XX3 PROG. FROM. 5740-AAI © 5740-AAI "ASTER TO CICS/VS MIGRATION TECHNIQUES GUIDE MSMAP/VS - IUP 5796-PCY, DESCRIPTION/OPERATIONS MS/VS - IUP 5796-PCZ, DESCRIPTION/OPERATIONS MSMAP - DL/I DATA BASE MAPPING PROGRAMS 5796-PCW, DESCRIPTION/OPERATIONS NOS CONTROL LANGUAGE FOITOR - IUP 5796-PDC OB CONTROL LANGUAGE EDITOR - IUP 5796-PDC, DESCRIPTION/OPERATIONS NS DBDUMP UTILITY PROGRAM FOR VANDL/I AND DL/I - PROG. NO. 5796-AFY DESCRIPTION/OPERATIONS 525 GENERAL PURPOSE UTILITIES - IUP 5796-AGE, DESCRIPTION/ OPERATIONS UDIT SOURCE CODE COMPARE OS/VS - IUP 5796-PDH, DESCRIPTION/ OPERATIONS DISPLAY MANAGEMENT SYSTEM II DOS/VS (DMS II) OPERATIONS GUIDE, PROG. NO. 5736-XC4

50	**SH20-1573-0	**SN20-3352	DISPLAY MANAGEMENT SYSTEM II DOS/VS (DMS II) PROGRAM REPERENCÉ MANUAL, PROG. PROD. 5736-XC4
38	**GH20-1574-0		DOS/VS REMOTE JOB ENTRY WORKSTATION PROGRAM (PROGRAMMING RPQ WF0358) GENERAL INFORMATION MANUAL PROG. NO. 5799-WHX
38	**SH20-1589-0		DOS/VS REMOTE JOB ENTRY WORKSTATION PROGRAM - PROGRAMMING RPQ WF0358 OPERATION & INSTALLATION GUIDE, PROG. NO.
38	**SH20-1590-0		5799-WHX DOS/VS REMOTE JOB ENTRY WORKSTATION PROGRAM (PROGRAMMING
38	**SH20-1592-0		RPQWF0358) REFERENCE - PROG. NO. 5799-WHX DOS/VS REMOTE JOB ENTRY WORKSTATION PROGRAM, LOGIC,
50	**GH20-1597-0		PROGRAMMING RPQ WF0358, PROG. NO. 5799-WHX EXTENDED TELECOMMUNICATIONS MODULES FOR CICS/DOS/VS:
40	**SH20-1606-0		GENERAL INFORMATION MANUAL, PROG. PROD. 5746-XXB VM/370 SYSTEM FOR ONLINE TAPE AND DISK LIBRARIES - IUP
34	**SH20-1618-0		5796-AGN, DESCRIPTION/OPERATIONS PEOPLES GAS LIGHT AND COKE COMPANY SMF GRAPHICAL ANALYSIS
85	**GH20-1628-0		IUP 5796-AFP, DESCRIPTION/OPERATIONS A GUIDE TO TESTING IN A COMPLEX SYSTEM ENVIRONMENT
	**GH20-1638-0		TSO - 3270 STRUCTURED PROGRAMMING FACILITY (SPF), GENERAL INFORMATION - PROGRAM NO. 5740-XT2
37	**GH20-1639-0		DB/DC DRIVER SYSTEM: GENERAL INFORMATION MANUAL, PROG. FROD. 5740-XXA
	**GH20-4046-2 **GH20-4047-2		APL/360 DOS: SPECIFICATIONS, PROG. NO. 5736-XM6 APL/360 OS SPECIFICATIONS - PROGRAM PRODUCT 5734-XM6
50			INFORMATION MANAGEMENT SYSTEM/360 (IMS/360) VERSION 2
50	**GH20-4124-3		SPECIFICATIONS - PROGRAM PRODUCT 5734-XX6 GENERALIZED INFORMATION SYSTEM, VERSION 2 (GIS/2)
50	**GH20-4131-4		SPECIFICATIONS SHEET PROGRAM NUMBER 5734-XX1 CICS/DOS ENTRY, PROG. PROD. 5736-XX6 SPECIFICATIONS
	**GH20-4134-4		CICS/DOS STANDARD, PROG. PROD. 5736-XX7 SPECIFICATIONS
79			STAT/BASIC, PROG. PROD. 5734-XA3 SPECIFICATIONS
50	**GH20-4140-4		CUSTOMER INFORMATION CONTROL SYSTEM/OS - STANDARD V2 (CICS/OS - STANDARD V2) SPECIFICATIONS - PROGRAM PRODUCT
50	**GH20-4170-1		5734-XX7 GENERALIZED INFORMATION SYSTEM, VERSION 2 (GIS/2)
	**GH20-4256-2		DESIGN OBJECTIVES - PROGRAM NUMBER 5734-XX1
50			PASTER LANGUAGE FACILITY FOR CICS/DOS/VS 5746-XX3) AND FOR CICS/OS/VS (5740-XX1): PROG. PROD. DESIGN OBJECTIVES
50	**GH20-4267-2		INFORMATION MANAGEMENT SYSTEM/VIRTUAL STORAGE (IMS/VS VERSION 1 MODIFICATION LEVEL 1 DESIGN OBJECTIVES PROG. NO. 5740-XX2
50	**GH20-4270-0		IBM SYSTEM/370 DATA LANGUAGE/I ENTRY DOS/VS (DL/I ENTRY DOS/VS), PROG. PROD. 5746-XX7 DESIGN OBJECTIVES
39	**GH20-4279-0		TSO-3270 STRUCTURED PROGRAMMING FACILITY - PROG. NO. 5740-XT2, DESIGN OBJECTIVES
37	**GH20-4281-0		THE DATA BASE/DATA COMMUNICATION DRIVER SYSTEM PROG. PROD. 5740-XXA, DESIGN OBJECTIVES
30	**GH20-4283-0		DATA BASE DESIGN AID (DBDA) DESIGN OBJECTIVES - PROG. NO. 5748-XX4
50	**GH20-4285-0		EXTENDED TELECOMMUNICATION MODULES FEATURES OF CICS/DOS/VS -
82	**GH20-4308-1		PROG. NO. 5746-XXB, DESIGN OBJECTIVES MATH/BASIC FOR SYSTEM/3 MODEL 6, ITF (OS, DOS, TSO), AND
50	**GH20-4316-2		VM/370-CMS: SPECIFICATIONS, PROG. NOS. 5703-XM2 AND 5734-XM8 INDERACTIVE QUERY FACILITY (IQF) FOR IMS (5734-XX6) AND
50	**GH20-4320-2		IMS/VS (5740-XX2): PROG. PROD. SPECIFICATIONS VANCOUVER DATA LANGUAGE-ONE (VANDL-1) SPECIFICATIONS -
30	**GH20-4324-1		PROGRAM NO. 5799-AEY IBM TELECOMMUNICATIONS CONTROL SYSTEM (TCS) SPECIFICATIONS
82	**GH20-4326-1		PROGRAM PRODUCT 5734-F31 BUSINESS ANALYSIS/BASIC FOR SYSTEM/3 MODEL 6, ITF (OS, DOS,
			TSO), AND VM/370-CMS: SPECIFICATIONS, PROG. NOS. 5703-XM3 AND 5734-XMB
	**GH20-4344-0		DISPLAY MANAGEMENT SYSTEM II (DMS II OS/VS) SPECIFICATIONS PROGRAM PRODUCT 5734-XC4
	**GH20-4347-0		APL SHARED VARIABLES (APLSV) - PROGRAM NO. 5799-AJF (PRPQ NUMBER WE1191) - SPECIFICATIONS SHEET
50	**GH20-4350-2		DL/I DOS/VS, PROG. PROD. 5746-XX1 SPECIFICATIONS, VERSION 1 MOD 1
50	**GH20-4354-1		CUSTOMER INFORMATION CONTROL SYSTEM OS/VS PROGRAM PRODUCT (5740-XX1) SPECIFICATIONS (VERSION 1, MODIFICATION LEVEL 0)
50	**GH20-4355-1		INFORMATION MANAGEMENT SYSTEM VIRTUAL STORAGE (IMS/VS) SPECIFICATIONS VERSION 1 MODIFICATION LEVEL 0
50	**GH20-4359-2		PROG. NO. 5740-XX2 CUSTOMER INFORMATION CONTROL SYSTEM/DOS/VS
			VERSION 1, MODIFICATION LEVEL 0, SPECIFICATIONS PROGRAM PRODUCT 5746-XX3
	**GH20-4366-0		DISPLAY MANAGEMENT SYSTEM II (DMS II DOS/VS) PROGRAM PRODUCT 5736-XC4 SPECIFICATIONS
50	**GH20-4367-0		GENERALIZED INFORMATION SYSTEM/VIRTUAL STORAGE (GIS/VS) PROG. PROD. 5740-XX7 SPECIFICATIONS
22 50	**GH20-4370-0 **GH20-4373-0		APL/CMS SPECIFICATIONS - PROG. NO. 5799-ALK, PRPQ MF2608 FASTER LANGUAGE FACILITY SPECIFICATIONS: FOR CICS/DOS/VS
38	**GH20-4374-0		PROG. NO. 5746-XX3; FOR CICS/OS/VS PROG. NO. 5740-XX1 DOS/VS REMOTE JOB ENTRY WORKSTATION PROGRAM (PROGRAMMING RPQ
30	**GH20-4376-0		WF0358) - PROGRAM NUMBER 5799-WHX, SPECIFICATIONS 3333/3330 DISK STORAGE SERIES MODEL 11 SUPPORT FOR DOS/VS
50	**GH20-4380-0		PROGRAM NUMBER 5799-WHZ PRPQ EF4346 IBM SYSTEM/370 DATA LANGUAGE/I ENTRY DOS/VS (DL/I-ENTRY
50	**GH20-9001-1		DOS/VS), SPECIFICATIONS - PROG. PROD. 5746-XX7 CICS/VS CONVERSION PLANNING GUIDE PROG. NOS. 5740-XX1,
	**SH20-9002-1		5746-XX3 CUSTOMER INFORMATION CONTROL SYSTEM (CICS/VS)
			SYSTEM/APPLICATION DESIGN GUIDE PROG. NO. CICS/OS/VS 5740-XX1, CICS/DOS/VS 5746-XX3
			315

50	**SH20-9003-2			CUSTOMER INFORMATION CONTROL SYSTEM/VIRTUAL STORAGE (CICS/VS APPLICATION PROGRAMMER'S REFERENCE MANUAL
50	**SH20-9004-2			PROG. NOS. 5740-XX1,5746-XX3 CUSTOMER INFORMATION CONTROL SYSTEM/VIRTUAL STORAGE (CICS/VS) SYSTEM PROGRAMMER'S REFERENCE MANUAL -
50	**SH20-9005-1			PROGRAM NUMBERS 5740-XX1, 5746-XX3 CUSTOMER INFORMATION CONTROL SYSTEM/VIRTUAL STORAGE (CICS/VS) TERMINAL OPERATOR'S GUIDE PROGRAM NUMBERS
50	**SH20-9006-2			(5740-XX1) AND (5746-XX3) CUSTOMER INFORMATION CONTROL SYSTEM/VIRTUAL STORAGE (CICS/VS) SYSTEM ADMINISTRATOR'S GUIDE PROG. NO.'S 5740-XX1,
50	**SH20-9008-2			5746-XX3 CUSTOMER INFORMATION CONTROL SYSTEM/VIRTUAL STORAGE (CICS/VS) MESSAGES AND CODES MANUAL PROG. NOS. 5740-XX1, 5746-XX3
50	**SH20-9011-2			CUSTOMER INFORMATION CONTROL SYSTEM/VIRTUAL STORAGE
50	**SH20-9012-1	**SN20-9075		(OS) CICS/VS) OPERATIONS GUIDE, PROG. NO. 5740-XX1 CUSTOMER INFORMATION CONTROL SYSTEM/VIRTUAL STORAGE (CICS/VS) OPERATIONS GUIDE (DOS) PROG. NO. CICS/DOS/VS
50	**SH20-9025-2			5746-XX3 INFORMATION MANAGEMENT SYSTEM/VIRTUAL STORAGE (IMS/VS) SYSTEM/APPLICATION DESIGN GUIDE, PROG. PROD. 5740-XX2
50	**SH20-9026-2#			INFORMATION MANAGEMENT SYSTEM/VIRTUAL STORAGE (IMS/VS)
50	SH20-9026-1# **SH20-9027-2#			APPLICATION PROGRAMMING REFERENCE MANUAL PROG. NO. 5740-XX2 INFORMATION MANAGEMENT SYSTEM/VIRTUAL STORAGE (IMS/VS)
50	SH20-9027-1# **SH20-9028-1#			SYSTEM PROGRAMMING REFERENCE - PROG, NO. 5740-XX2 INFORMATION MANAGEMENT SYSTEM/VIRTUAL STORAGE (IMS/VS)
	SH20-9028-0#			OPERATOR'S REFERENCE - PROG. NO. 5740-XX2
50	**SH20-9029-2			INFORMATION MANAGEMENT SYSTEM/VIRTUAL STORAGE (IMS/VS) UTILITIES REFERENCE MANUAL - PROG. NO. 5740-XX2
50	**SH20-9030-2# SH20-9030-1#			INFORMATION MANAGEMENT SYSTEM (IMS/VS) MESSAGES AND CODES REFERENCE MANUAL - PROG. NO. 5740-XX2
50	**GH20-9033-0			GENERALIZED INFORMATION SYSTEM, VERSION 2 (GIS/2) EXECUTIVE QUERY REFERENCE (BASIC INTRODUCTION), PROG. NO. 5734-XX1
50	**GH20-9034-0			INFORMATION MANAGEMENT SYSTEM/VIRTUAL STORAGE (IMS/VS)
50	**GH20-9035-1#			CONVERSION PLANNING GUIDE - PROGRAM NUMBER 5740-XX2 GENERALIZED INFORMATION SYSTEM VIRTUAL STORAGE (GIS/VS)
50	GH20-9035-0# **SH20-9036-0			GENERAL INFORMATION MANUAL - PROGRAM NUMBER 5740-XX7 GENERALIZED INFORMATION SYSTEM/VIRTUAL STORAGE (GIS/VS)
50	**SH20-9037-1			USER'S GUIDE, PROG. PROD. 5740-XX7 GENERALIZED INFORMATION SYSTEM/VIRTUAL STORAGE (GIS/VS)
50	**SH20-9038-1			SYSTEM PROGRAMMER'S REFERENCE MANUAL 5740-XX7 GENERALIZED INFORMATION SYSTEM/VIRTUAL STORAGE (GIS/VS)
50	**SH20-9039-1			LANGUAGE REFERENCE MANUAL - 5740-XX7 Generalized information system/virtual storage (GIS/VS)
50	**SH20-9040-1			MESSAGES AND CODES, PROG. PROD. 5740-XX7 GENERALIZED INFORMATION SYSTEM/VIRTUAL STORAGE (GIS/VS) PLANNING AND OPERATION GUIDE FOR THE ADVANCED QUERY FEATURE
50	**GH20-9043-0			PROG. PROD. 5740-XX7 GENERALIZED INFORMATION SYSTEM/VIRTUAL STORAGE (GIS/VS)
50	**SH20-9046-0	**SN20-5051		EXECUTIVE QUERY REFERENCE MANUAL, PROG. NO. 5740-XX7 IBM SYSTEM/370 LOW-LEVEL CODE/CONTINUITY CHECK IN DATA LANGUAGE/I DOS/VS PROGRAM REFERENCE AND OPERATIONS MANUAL
50	**SH20-9049-0			PROGRAM NUMBER 5746-XX1 CUSTOMER INFORMATION CONTROL SYSTEM/VIRTUAL STORAGE (CICS/VS) ADVANCED COMMUNICATION GUIDE, PROG. PRODS. 5740-XX1, 5746-XX3
50	**SH20-9050-0			INFORMATION MANAGEMENT SYSTEM/VIRTUAL STORAGE (IMS/VS) PLANNING FOR THE IBM 3600 FINANCIAL COMMUNICATION SYSTEM - PROG. PROD. 5740-XX2
50	**SH20-9051-0			CUSTOMER INFORMATION CONTROL SYSTEM/VIRTUAL STORAGE (CICS/VS) INSTALLATION GUIDE (DOS) - PROG. PROD. 5746-XX3
36	**GH20-9500-0			IBM SYSTEM/370 DISTRIBUTED SYSTEM PROGRAM REFERENCE MANUAL PROGRAM NUMBER 360A-TX-032
36	**GH20-9501-0			SYSTEM/370 DISTRBUTED SYSTEM PROGRAM OPERATIONS GUIDE, PROG. NO. 360A-TX-032
99	**GJD1-0001-0			SYSTEM/370 MODELS 158/168 SYSGEN ICR OS RELEASE 21.6 PROGRAM NO. 3605-05-609
99	GJD1-1100-0	**GSC0-3050	**GSC0-3051	OS21.0-21.7, VSI/1.0-3.0, VS2/1.0-1.6 SYSTEM MODIFICATION PROGRAM LISTINGS, 360S-DN-611
99	**GJD1-1480-2			IBM OPERATING SYSTEM/360 DOS EMULATOR PROGRAM FOR SYSTEM/370 MODELS 145 AND 155 - PROGRAM NUMBER 360C-EU-738
99	**GJD1-1640-0			OPERATING SYSTEM 370/165 OS-7094 INTEGRATED EMULATOR MICROFICHE LISTINGS - PROGRAM NUMBER 360C-EU-740
99	**GJD1-1641-1			OS/360/370 OS/360 M16X/7074 EMULATOR LISTINGS - PROG. NO. 360C-EU-739
99	**GJD1-1642-0			7080 EMULATOR FOR SYSTEM/370 MODEL 165 UNDER OPERATING SYSTEM/360 - MICROFICHE LISTING - PROGRAM NUMBER 360C-EU-737
99	**GJD1-1643-0			EMULATOR FOR 7074 ON S/370 MODEL 155 UNDER OS MICROFICHE - PROGRAM NUMBER 360C-EU-741
99	**GJD1-1795-0			IBM DISTRIBUTED INTELLIGENCE SYSTEM (DIS) LISTINGS - PROG. PROD. 5744-BK1
99	**GJD1-2063-1#	**GSC0-4261		DISK OPERATING SYTEM MODEL 155 EMULATOR MICROFICHE LISTINGS - PROGRAM NUMBER 360N-EU-490
99	**GJD1-2100-3			EMULATOR FOR 1401/1440/1460 ON THE SYSTEM/370 MODEL 155 UNDER OS MICROFICHE LISTING - PROG. NO. 360C-EU-735
99	**GJD1-2150-2			EMULATOR FOR THE IBM 1410/7010 ON THE SYSTEM/370 MODEL 155 UNDER OS - PROG. 360C-EU-736, LISTINGS
99	**GJD1-4601-1			MODEL 20 EMULATOR ON S/370 USING DOS (V4) - PROGRAM NUMBER 370N-IC-002
35	**GJD1-4602-2# GJD1-4602-1#			S/370 USING DOS/VS IEM EMULATOR FOR HW S200, LISTINGS PROG. NO. 5799-ADT

35	**GJD1-4603-2#			S/370 USING DOS/VS IBM EMULATOR FOR RCA 301, LISTINGS
	GJD1-4603-1#			PROG. NO. 5799-ADR
99	SJD2-0001-0			MICROFICHE FOR OS/VS2 RELEASE 1.6 REFERENCE LISTINGS
99 99	SJD2-0010-0			OS/VS2 SMF (5742-SC1-02) OS/VS2 IEHINITT (5742-SC1-UD)
"	SJD2-0020-1# SJD2-0020-0#	SSC0-5025		03/VSZ IEHINIII (3/42-5CI-0D/
99	SJD2-0020-0#	0000 0020		OS/VS2 IEHSTATR (5742-SC1-UE)
99	SJD2-0040-1#			OS/VS2 TAPE ERP/VES (5742-SC1-CC)
	SJD2-0040-0#	SSC0-5040	SSC0-5042	
99	SJD2-0050-0			OS/VS2 IEBEDIT (5742-SC1-U9)
99	SJD2-0060-1#			OS/VS2 IEHLIST (5742-SC1-U2)
	SJD2-0060-0#	SSC0-5062		
99	SJD2-0070-1			OS/VS2 IEHPROGM (5742-SC1-U3)
99 99	SJD2-0080-1 SJD2-0090-1#			OS/VS2 CATALOG (5742-SC1-D3) OS/VS2 SMF SCHEDULER (5742-SC1-00)
,,	SJD2-0090-0#	SSC0-5092		CS/VSZ SMF SCHEDOLLER (S/42-SCI-00)
99	SJD2-0100-0	5000 5072		OS/VS2 TSO TRACE (5742-SC1-T9)
99	SJD2-0110-1			OS/VS2 PASSWORD PROTECT (5742-SC1-DC)
99	SJD2-0120-1			OS/VS2 TSO UTILITIES (5742-SC1-T2)
99	SJD2-0130-1			OS/VS2 TSO TEST (5742-SC1-T1)
99	SJD2-0140-0			OS/VS2 EXT/PREC/FLT PT SIM (5742-SC1-CP)
99	SJD2-0160-1			OS/VS2 IEHMOVE (5742-SC1-UC)
99 99	SJD2-0170-1			OS/VS2 IEBCOPY (5742-SC1-U6) OS/VS2 IEBGENER (5742-SC1-U7)
"	SJD2-0180-1# SJD2-0180-0#	SSC0-5182		03/V32 IEDGEMER (3/42-301-0//
99	SJD2-0190-1	0000 0102		OS/VS2 IEBUPDTE (5742-SC1-U8)
99	SJD2-0200-1			OS/VS2 IEBPTPCH (5742-SC1-UA)
99	SJD2-0210-1			OS/VS2 IEBCOMPR (5742-SC1-UK)
99	SJD2-0220-1			OS/VS2 IEBISAM (5742-SC1-UH)
99	SJD2-0230-1			OS/VS2 IEBDG (5742-SC1-UJ)
99	SJD2-0240-1#			OS/VS2 TSO EDIT (5742-SC1-T0)
99	SJD2-0240-0#	SSC0-5240	SSC0-5242	00 (HC2 TD1 (F2)) 001 01)
99	SJD2-0250-0 SJD2-0260-1#			OS/VS2 IPL (5742-SC1-C1) OS/VS2 SUPERVISOR (5742-SC1-C5)
	SJD2-0260-0#			OD/VBZ ODIERVIDOR (5/42 DCI C5/
99	SJD2-0270-1			OS/VS2 RMS (5742-SC1-CE)
99	SJD2-0280-1			OS/VS2 GSP (5742-SC1-07)
99	SJD2-0290-1			OS/VS2 GAM (5742-SC1-G0)
99	SJD2-0300-1			OS/VS2 DIDOCS (5742-SC1-C4)
99	SJD2-0310-1			OS/VS2 DSS (5742-SC1-10)
99	SJD2-0320-1#	0000 5330	2220 E 202	OS/VS2 TSO SUPERVISOR (5742-SC1-T7)
99	SJD2-0320-0# SJD2-0330-1	SSC0-5320	SSC0-5323	OS/VS2 SYSTEM RESTART (5742-SC1-B3)
99	SJD2-0350-1#			OS/VS2 ALLOCATION (5742-SCI-B3)
	SJD2-0350-0#	SSC0-5350	SSC0-5353	OUT VOL IMPOCIATION (JTTL DCI DTT
99	SJD2-0360-1			OS/VS2 Q MANAGER (5742-SC1-B5)
99	SJD2-0370-1			OS/VS2 INITIATOR (5742-SC1-B6)
99	SJD2-0380-1			OS/VS2 TERMINATION (5742-SC1-B7)
99	SJD2-0390-1#			OS/VS2 COMMANDS (5742-SC1-B8)
99	SJD2-0390-0#	SSC0-5390	SSC0-5392	
99	SJD2-0400-1 SJD2-0410-1#		· · · · ·	OS/VS2 READER/INTERPRETER (5742-SC1-B9) OS/VS2 TSO SCHEDULER (5742-SC1-T4)
	SJD2-0410-0#	SSC0-5410	SSC0-5412	00, VB2 100 DEMEDOLER (3742 DEI 14)
99	SJD2-0420-1#			OS/VS2 OBR/SDR/EREP (5742-SC1-CD)
	SJD2-0420-0#	SSC0-5420	SSC0-5422	
99	SJD2-0430-1			OS/VS2 GTF (5742-SC1-11)
99	SJD2-0440-1			OS/VS2 AMASPZAP (5742-SC1-12)
99	SJD2-0450-1			OS/VS2 AMDPRDMP (5742-SC1-13)
99 99	SJD2-0460-1 SJD2-0470-1			OS/VS2 AMDSADMP (5742-SC1-15) OS/VS2 AMAPTFLE (5742-SC1-16)
99	SJD2-0470-1 SJD2-0480-1			OS/VS2 AMAPITLE $(5742-SC1-16)OS/VS2 AMDPRDMP/EDIT (5742-SC1-18)$
99	SJD2-0490-0			OS/VS2 3735 MACROS/UTILITY (5742-SC1-22)
99	SJD2-0530-0			OS/VS2 EXTENDED SVC ROUTER (5742-SC1-CF)
99	SJD2-0540-1			OS/VS2 MAPPING MACROS (5742-SC1-01)
99	SJD2-0550-1			OS/VS2 OLTEP (5742-SC1-06)
99	SJD2-0560-1#	0000 5545		OS/VS2 BTAM (5742-SC1-20)
99	SJD2-0560-0#	SSC0-5560	SSC0-5563	05/US2 TOAM (57/12-S01-21)
77	SJD2-0570-1# SJD2-0570-0#	SSC0-5575	SSC0-5571	OS/VS2 TCAM (5742-SC1-21)
99	SJD2-0580-0	2000 2212	0000 - J J I T	OS/VS2 IEBTCRIN (5742-SC1-UG)
99	SJD2-0590-0			OS/VS2 3505/3525 (5742-SC1-DD)
99	SJD2-0600-1			OS/VS2 OCR (5742-SC1-D5)
99	SJD2-0640-1#			OS/VS2 OVERLAY SUPERVISOR (5742-SC1-C2)
	SJD2-0640-0#	SSC0-5640	SSC0-5642	
99 00	SJD2-0650-1			OS/VS2 FETCH (5742-SC1-C7)
99	SJD2-0660-1# SJD2-0660-0#	SSC0-5660	SSC0-5662	OS/VS2 SAM (5742-SC1-D0)
99	SJD2-0670-1	5500-5000	0000-0002	OS/VS2 PAM (5742-SC1-D2)
99	SJD2-0680-1			OS/VS2 MICR (5742-SC1-D6)
99	SJD2-0690-1#			OS/VS2 DAM (5742-SC1-D7)
- -	SJD2-0690-0#			
99	SJD2-0700-1			OS/VS2 IOS (5742-SC1-C3)
99	SJD2-0710-1			OS/VS2 DASD ERP (5742-SC1-CA)
99	SJD2-0720-1# SJD2-0720-0#	SSC0-5720	SSC0-5722	OS/VS2 UNIT RECORD ERP (5742-SC1-CB)
99	SJD2-0720-0# SJD2-0730-1	5500-5720	JJCU-J122	OS/VS2 TSO SUBRTN TCAM (5742-SC1-T8)
99	SJD2-0740-1			OS/VS2 TSO DATA MANAGEMENT (5742-SC1-T3)
99	SJD2-0750-1			OS/VS2 IBCDMPRS (5742-SC1-I0)
99	SJD2-0760-1			OS/VS2 IBCDASDI (5742-SC1-I1)
99	SJD2-0770-1			OS/VS2 IEHDASDR (5742-SC1-U0)
99	SJD2-0780-1#	0000 5705		OS/VS2 IEHATLAS (5742-SC1-UF)
99	SJD2-0780-0# SJD2-0790-1	SSC0-5785		OS/VS2 SYSOUT WRITER (5742-SC1-B2)

99	SJD2-0800-1			OS/VS2 ICAPRTBL (5742-SC1-I2)
99	SJD2-0810-1			OS/VS2 ISAM (5742-SC1-D8)
99 99	SJD2-0820-1 SJD2-0830-1			OS/VS2 CHECKPOINT/RESTART (5742-SC1-09) OS/VS2 OPEN/CLOSE/EOV (5742-SC1-D1)
99	SJD2-0840-1#			OS/VS2 DADSM (5742-SC1-D4)
	SJD2-0840-0#	SSC0-5840	SSC0-5842	
99	SJD2-0850-1#			OS/VS2 LINK LOADGO PROMPTER (5742-SC1-T5)
99	SJD2-0850-0# SJD2-0860-1#	SSC0-5850		OS/VS2 LINKAGE EDITOR (5742-SC1-04)
,,	SJD2-0860-0#	SSC0-5860	SSC0-5863	05/VSZ DINARGE EDITOR (5/42 OCT V4/
99	SJD2-0870-1#			OS/VS2 LOADER (5742-SC1-05)
	SJD2-0870-0#	SSC0-5870	SSC0-5872	
99 99	SJD2-0880-1 SJD2-0890-1			OS/VS2 AMBLIST (5742-SC1-14) OS/VS2 ASSEMBLER XF (5742-SC1-03)
99	SJD2-1190-0			3330/3333 MODEL #11 SUPPORT LISTINGS
				COMPONENT NO. 5742-SC1-S1
99	SJD2-2000-4#			IPL OS/VS1 MICROFICHE LISTING - COMPONENT NUMBER 5741-SC1-C1
	SJD2-2000-3# SJD2-2000-2#			REL. 2.6
99	SJD2-2000-2#	**SSC0-6055		IOS/OS/VS1 MICROFICHE LISTING - COMPONENT NUMBER 5741-SC1-C3
	SJD2-2001-4#	SSC0-6055		REL. 2.6
	SJD2-2001-3#	SSC0-7381		
99	SJD2-2002-5# SJD2-2002-4#	**SSC0-6056 SSC0-6056		SUPERVISOR OS/VS1 MICROFICHE LISTING - COMPONENT 5741-SC1-C5
	SJD2-2002-3#	0000-0000		5741 561 65
99	SJD2-2003-2#			MAPPING MACROS OS/VS1 COMPONENT NO. 5741-SC1-01
	SJD2-2003-2#			
99	**SJD2-2004-5# SJD2-2004-4#			MODULE/MACRO TOTAL SYSTEM INDEX OS/VS1 (5741-SC1 COMPONENTS)
	SJD2-2004-2#			
99	**SJD2-2009-5#			SCHEDULER SMF OS/VS1 MICROFICHE LISTING - COMPONENT
	SJD2-2009-4#			5741-SC1-00
99	SJD2-2009-3# **SJD2-2010-4	**SSC0-6014		UNIT RCD ERP OS/VS1 MICROFICHE LISTING - COMPONENT
,,				5741-SC1-CB
99	SJD2-2014-5#			JECS OS/VS1 MICROFICHE LISTING - COMPONENT
	SJD2-2014-4#	0000 (000		NO. 5741-SC1-B0 - REL. 2.6
99	SJD2-2014-3# **SJD2-2015-5#	SSC0-6922 **SSC0-6049		I/P STREAM CTL OS/VS1 MICROFICHE LISTING - COMPONENT
	SJD2-2015-4#	SSC0-6049		5741-SC1-B1
	SJD2-2015-3#	SSC0-6942		
99	**SJD2-2016-5# SJD2-2016-4#	**SSC0-6087 SSC0-6087		O/P STREAM CTL OS/VS1 MICROFICHE LISTING - PROGRAM 5741-SC1-B2
	SJD2-2016-3#	3300-0087		5741-501-52
99	**SJD2-2017-5#	**SSC0-6052		SYSTEM RESTART OS/VS1 MICROFICHE LISTING - COMPONENT NUMBER
	SJD2-2017-4#	SSC0-6052		5741-SC1-B3
99	SJD2-2017-3# **SJD2-2018-5#	**SSC0-6053		ALLOCATION OS/VS1 MICROFICHE LISTING - COMPONENT NUMBER
,,,	SJD2-2018-4#	SSC0-6053		5741-SC1-B4
	SJD2-2018-3#	SSC0-7002		
99	**SJD2-2019-5#			Q MANAGER OS/VS1 MICROFICHE LISTING - COMPONENT NUMBER 5741-SC1-B5
	SJD2-2019-4# SJD2-2019-3#			5741-501-65
99	**SJD2-2020-5#			INITIATOR OS/VS1 MICROFICHE LISTING - COMPONENT NUMBER
	SJD2-2020-4#			5741-SC1-B6
00	SJD2-2020-3# **SJD2-2021-5#			TERMINATION OS/VS1 MICROFICHE LISTING - COMPONENT NUMBER
,,,	SJD2-2021-3#			5741-SC1-B7
	SJD2-2021-3#	SSC0-7062		
99	**SJD2~2022-5#	**SSC0-6054		COMMANDS OS/VS1 MICROFICHE LISTING - COMPONENT NUMBER
	SJD2-2022-4# SJD2-2022-3#	SSC0-6054		5741-SC1-B8
99	**SJD2-2023-5#			INTERPRETER OS/VS1 MICROFICHE LISTING - COMPONENT NUMBER
	SJD2-2023-4#			5741-SC1-B9
00	SJD2-2023-3# **SJD2-2024-5#			OS/VS1 RESTART RDR/DSDR PROCESSING (5741-SC1-BD)
33	SJD2-2024-4#			COVASI RESIRCI KON DODK PROCESSING (STAI-SCI-BD)
99	**SJD2-2025-5#	**SSC0-6047		SYSTEM LOG OS/VS1 MICROFICHE LISTING - COMPONENT NUMBER
	SJD2-2025-4#	SSC0-6047		5741-SC1-BE
99	SJD2-2025-3# **SJD2-2026-4#			WTP OS/VS1 MICROFICHE LISTING - COMPONENT NUMBER 5741-SC1-BF
,,	SJD2-2026-3#			WI OBVIOI MICKOLICHE HIGIING COMPONENT NONDER 5741 DET EF
99	SJD2-2027-4#			MSI OS/VS1 MICROFICHE LISTING - COMPONENT NUMBER 5741-SC1-BG
	SJD2-2027-3#			REL. 2.6
99	SJD2-2027-2# SJD2-2028-3			IMCJOBOD OS/VS1 MICROFICHE LISTING - COMPONENT NUMBER
,,	0002-2020 J			5741-SC1-17 - REL. 2.6
99	**SJD2-2031-4			GAM OS/VS1 MICROFICHE LISTING - COMPONENT NUMBER 5741-SC1-G0
	SJD2-2032-4	*****		GSP OS/VS1 MICROFICHE LISTING - COMPONENT NUMBER 5741-SC1-07
	**SJD2-2033-4 **SJD2-2034-4	**SSC0-6003 **SSC0-6086		RMS OS/VS1 MICROFICHE LISTING - COMPONENT NUMBER 5741-SC1-CE OS/VS1 SYSTEM ASSEMBLER COMPONENT NO. 5741-SC1-03
	**SJD2-2034-4	**SSC0-6722	**SSC0-6036	OBVIST STSTEM ASSIMBLER COMPONENT NO. 5741-SCI-05 OBR/EREP/RDE OS/VS1 MICROFICHE LISTING - COMPONENT NUMBER
		**SSC0-6002		5741-SC1-CD
	**SJD2-2041-4	**SSC0-6042	**SSC0-6007	GTF OS/VS1 MICROFICHE LISTING - COMPONENT NUMBER 5741-SC1-11
33	**SJD2-2042-5# SJD2-2042-4#	**SSC0-6038 SSC0-6038		HMASPZAP OS/VS1 MICROFICHE LISTING - COMPONENT NUMBER 5741-SC1-12
	SJD2-2042-3#			
99	**SJD2-2043-4	**SSC0-6008		HMDPRDMP OS/VS1 MICROFICHE LISTING - COMPONENT NUMBER
99	SJD2-2044-3			5741-SC1-13 HMDSADMP OS/VS1 MICROFICHE LISTING - COMPONENT NUMBER
,,	0002-2044-3			5741-SC1-15 - REL. 2.6
99	SJD2-2045-3			HMAPTFLE OS/VS1 MICROFICHE LISTING - COMPONENT NUMBER
				5741-SC1-16 - REL. 2.6

99	**SJD2-2046-4	**SSC0-6761	**SSC0-6037	OLTEP OS/VS1 MICROFICHE LISTING - COMPONENT NUMBER
99	SJD2-2047-2	**SSC0-6005		5741-SC1-06 EXTENDED SVC ROUTER OS/VS1 MICROFICHE LISTING - COMPONENT
99 99	**SJD2-2048-4 SJD2-2049-4	**SSC0-6028 **SSC0-6065	**SSC0-6011	NUMBER 5741-SC1-CF IEHLIST MICROFICHE LISTING - COMPONENT NUMBER 5741-SC1-U2 BTAM OS/VS1 MICROFICHE LISTING - COMPONENT NUMBER
99	**SJD2-2051-4#			REL. 2.6 OCR OS/VS1 MICROFICHE LISTING - COMPONENT NUMBER 5741-SC1-D5
99	SJD2-2051-3# SJD2-2053-3# SJD2-2053-2#			IEBTCRIN OS/VS1 MICROFICHE LISTING - COMPONENT NUMBER 5741-SC1-UG - REL. 2.6
99	SJD2-2053-1# **SJD2-2054-5# SJD2-2054-4#	**SSC0-6066 SSC0-6066		CHECKPOINT RESTART OS/VS1 MICROFICHE LISTING - COMPONENT 5741-SC1-09
99	SJD2-2054-3# **SJD2-2055-5# SJD2-2055-4#			FETCH OS/VS1 MICROFICHE LISTING - COMPONENT NUMBER 5741-SC1-C7
99	SJD2-2055-3# **SJD2-2057-4	**SSC0-6462 **SSC0-6015	**SSC0-6073	SAM OS/VS1 MICROFICHE LISTING - COMPONENT NUMBER 5741-SC1-D0
99	**SJD2-2058-4	**SSC0-6482 **SSC0-6074	**SSC0-6016	OPEN/CLOSE/EOV OS/VS1 MICROFICHE LISTING - COMPONENT NUMBER 5741-SC1-DL
99	**SJD2-2059-5# SJD2-2059-4#	**SSC0-6075 SSC0-6075		PAM OS/VS1 MICROFICHE LISTING - COMPONENT NUMBER 5741-SC1-D2
99	**SJD2-2060-4	**SSC0-6541 **SSC0-6076	**SSC0-6018	DADSM OS/VS1 MICROFICHE LISTING - COMPONENT NUMBER 5741-SC1-D4
99	**SJD2-2061-4	**SSC0-6077	**SSC0-6019	MICR OS/VS1 MICROFICHE LISTING - COMPONENT NUMBER 5741-SC1-D6
99	**SJD2-2062-4	**SSC0-6601 **SSC0-6078	**SSC0-6022	DAM OS/VS1 MICROFICHE LISTING - COMPONENT NUMBER 5741-SC1-D7
99	**SJD2-2063-4	**SSC0-6079	**SSC0-6023	ISAM OS/VS1 MICROFICHE LISTING - COMPONENT NUMBER 5741-SC1-D8
99	**SJD2-2064-4	**SSC0-7422 **SSC0-6060	**SSC0-6024	JAM OS/VS1 MICROFICHE LISTING - COMPONENT NUMBER 5741-SC1-D9
99	**SJD2-2067-3			DASD ERP OS/VS1 MICROFICHE LISTING - COMPONENT NUMBER 5741-SC1-CA
99	**SJD2-2068-5# SJD2-2068-4# SJD2-2068-3#	**SSC0-6033 SSC0-6033 SSC0-6021		OS/VS1 LINKAGE EDITOR MICROFICHE LISTING - COMPONENT NUMBER 5741-SC1-04
99	**SJD2-2069-4	3500 0021		LOADER OS/VS1 MICROFICHE LISTING - COMPONENT NUMBER 5741-SC1-05
99	**SJD2-2074-4	**SSC0-7142	**SSC0-6071	OS/VS1 JES COMPATIBILITY INTERFACE (5741-SC1-DB) 5741-SC1-DB
99	**SJD2-2076-3	**SSC0-6030		HMBLIST OS/VS1 MICROFICHE LISTING - COMPONENT NUMBER 5741-SC1-14
99	SJD2-2077-4# SJD2-2077-3# SJD2-2077-2#			IBCDMPRS 05/VS1 MICROFICHE LISTING - COMPONENT NUMBER 5741-SC1-IO - REL. 2.6
99	**SJD2-2078-4# SJD2-2078-3#			IBCDASDI MICROFICHE LISTING - COMPONENT NUMBER 5741-SC1-11
99 99	SJD2-20 79-1 **SJD2-2080-4	**SSC0-6121 **SSC0-6035	**SSC0-6027	ICAPRTBL MICROFICHE LISTING - COMPONENT NUMBER 5741-SC1-I2 IEHDASDR OS/VS1 MICROFICHE LISTING - COMPONENT NUMBER 5741-SC1-U0
99	SJD2-2081-1	++3300-0035		IEHIOSUP OS/VS1 MICROFICHE LISTING - COMPONENT NUMBER 5741-SC1-U1
99	**SJD2-2082-3	**SSC0-6062		IEHATLAS OS/VS1 MICROFICHE LISTING - COMPONENT NUMBER 5741-SC1-UF
99	**SJD2-2084-4	**SSC0~7501 **SSC0~6006	**SSC0-6039	CRJE OS/VS1 MICROFICHE LISTING - COMPONENT NUMBER 5741-SC1-0A
99	**SJD2-2085-4	**SSC0-6029		OS/VS1 COMPONENT NO. 5741-SC1-U6, IEBCOPY, LISTINGS 5741-SC1-U6
99 99	**SJD2-2086-4 **SJD2-2087-4	**SSC0-6084		OS/VS1 COMPONENT NO. 5741-SC1-U7, IEBGENER, LISTINGS IEBUPDTE OS/VS1 MICROFICHE LISTING - COMPONENT NUMBER 5741-SC1-U8
99	SJD2-2088-4			IEBPTPCH OS/VS1 MICROFICHE LISTING - COMPONENT NUMBER 5741-SC1-UA
• -	**SJD2-2089-4 **SJD2-2090-4	**SSC0-6026		OS/VS1 COMPONENT NO. 5741-SC1-UK, IEBCOMPR LISTINGS IEBISAM OS/VS1 MICROFICHE LISTING - COMPONENT NUMBER 5741-SC1-UH
99	**SJD2-2091-4	**SSC0-6083		IEBDG OS/VS1 MICROFICHE LISTING 5741-SC1-UJ
99	**SJD2-2092-4	**SSC0-6202 **SSC0-6061	**SSC0-6025	IEHMOVE OS/VS1 MICROFICHE LISTING 5741-SC1-UC
99	SJD2-2094-2			SMF OS/VS1 MICROFICHE LISTING COMPONENT NUMBER - 5741-SC1-02
99 99 99	**SJD2-2096-4 **SJD2-2097-4 SJD2-2098-4#	**SSC0-6181		OS/VS1 COMPONENT, NO. 5741-SC1-U3, IEHPROGM LISTINGS OS/VS1 COMPONENT NO. 5741-SC1-UD IEHINITT, LISTINGS OS/VS1 COMPONENT NO. 5741-SC1-UE, IEHSTATR LISTINGS
99	SJD2-2098-3# **SJD2-2099-4	**SSC0-6521	**SSC0-6017	CATALOG OS/VS1 MICROFICHE LISTING
99	SJD2-2100-3# SJD2-2100-2#	**SSC0-6072 SSC0-6072		5741-SC1-D3 PASSWORD PROTECT OS/VS1 MICROFICHE LISTING COMPONENT NUMBER - 5741-SC1-DC
99	SJD2-2100-1# **SJD2-2101-5# SJD2-2101-4#	**SSC0-6085 SSC0-6085		TAPE ERP/VES OS/VS1 MICROFICHE LISTING 5741-SC1-CC REL. 3.1
99	SJD2-2101-3# **SJD2-2102-2#			IEBEDIT OS/VS1 MICROFICHE LISTING
99	SJD2-2102-1# SJD2-2105-4# SJD2-2105-3#	**SSC0-6046 SSC0-6046		RES (REMOTE ENTRY SYSTEM) RELEASE 2 - PROGRAM NUMBER 5741-SC1-BB - REL. 2.6
99	SJD2-2105-2# **SJD2-2106-3# SJD2-2106-2#	**SSC0-6009		OS/VS1 5741-SC1-18 MDPRPDMP (EDIT-UTILITY PRINT DUMP)

99	SJD2-2107-1#			REMOTE ENTRY SERVICE ACCOUNT FACILITY RELEASE 2 - PROGRAM
	SJD2-2107-0#			NO. 5741-SC1-BC - REL. 2.6
99	**SJD2-2108-3#	**SSC0-6013		3505/3525 RDR/PCH (READER/PUNCH) - PROGRAM NUMBER
	SJD2-2108-2#			5741-SC1-DD
	SJD2-2108-1#			
99	SJD2-2110-3#			OS/VS1 5741-SC1-CP EX F/P SIMULATOR - REL. 2.6
	SJD2-2110-2#			
99	SJD2-2110-2#	**SSC0-6057		NO. 5741-SC1-C8 - REL. 2.6
,,	SJD2-2111-3#	SSC0-6057		
99	SJD2-2112-0#	3500-0057		OS/VS1 DSS MICROFICHE ASSEMBLY LISTINGS - PROGRAM NUMBER
22				
	SJD2-2112-0#	******		5741-SC1-10
99	**SJD2-2113-1#	**SSC0-6081		OS/VS2 REL. 03.1 PROG. LISTINGS, COMPONENT NO. 5741-SC1-23
	SJD2-2113-0#	SSC0-6081		
99	**SJD2-2114-3#	**SSC0-6034		OS/VS1 IDCAMS MICROFICHE ASSEMBLY LISTINGS,
	SJD2-2114-2#	SSC0-6034		5741-SC1-DK
	SJD2-2114-1#	SSC0-7010		
99	**SJD2-2115-2#			OS/VS1 5741-SC1-DF SENECA-3890 DOC. PROCESSOR
	SJD2-2115-1#			PROGRAM LISTINGS
	SJD2-2115-0#	SSC0-7616		
99	**SJD2-2116-2#			OS/VS1 5741-SC1-DL SHARKS-3886 OCR
	SJD2-2116-1#			PROG. LISTINGS
	SJD2-2116-0#	SSC0-7620		
99	**SJD2-2117-4#			OS/VS1 SYSTEM MODULE STATUS PROGRAM LISTINGS
	SJD2-2117-3#			
99	**SJD2-2118-3#	**SSC0-6068		OS/VS1 VSAM, COMPONENT NO. 5741-SC1-DE LISTINGS
	SJD2-2118-2#	SSC0-6068		
99	**SJD2-2119-2	**SSC0-7630	**SSC0-6010	OS/VS1 DSS, COMPONENT NO. 5741-SC1-10 LISTINGS
99	**SJD2-2121-1			OS/VS1 POWER WARNING FEATURE, COMPONENT NO. 5741-SC10-E
99		**SSC0-6048		OS/VS1 ISSP, COMPONENT NO. 5741-SC1-BK LISTINGS
	SJD2-2122-1#	SSC0-6048		-
99	**SJD2-2124-1	**SSC0-7310	**SSC0-7311	OS/VS1 TCAM, COMPONENT NO. 5741-SC1-21 LISTINGS
	- · -	**SSC0-6059	**SSC0-7312	· · · · · · · · · · · · · · · · · · ·
99	**SJD2-2128-1#	**SSC0-6058		OS/VS1 REL. 03.1 PROG. LISTINGS, COMPONENT NO. 5741-SC1-S1
	SJD2-2128-0#	SSC0-6058		······································
99	**SJD2-2129-2#			OS/VS1 5741-SC1-19 IMCOSJQD - ASSEMBLER PROG. LISTINGS
	SJD2-2129-1#			
99	**SJD2-2134-0	**SSC0-7250	**SSC0-7251	OS/VS1 REL. 03.1 PROG. LISTINGS, COMPONENT NO. 5741-SC1-0C
,,	++0002 2134 0	**SSC0-6031	**SSC0-6044	
99	SJD2-2135-0	++3560-0031	++3300-0044	OS/VS1 5741-SC1-BL JOB LIST MGR ASSEMBLER PROG. LISTINGS
99				SSP MODULES FOR OS/VS - RELEASE 3.1 LISTINGS - PROG. NO.
99	**SJD2-2419-0			5744-BA2
00	++0700 4000 0			
99	**GJD2-4002-0			370 DOS BTAM, MICROFICHE LISTING, PROG. NO. 370N-CQ-469
30	**LJD2-4106-0			3704/5 EMULATOR PRPQ P85004 SIX BIT TRANSCODE - PROGRAM
				NUMBER 5799-AGA
30	**LJD2-4107-0			3705/4 EP PRPQ P85007 SPECIAL START-STOP - PROGRAM NUMBER
				5799-AGK
30	**GJD2-4112-0			3705 USASCII TRNASPARENCY (PRPQ P85003) MICROFICHE,
				PROG. NO. 5799-AFZ
99	**SJD2-4120-0			DOS/VS SSP MODULES, LISTINGS - PROG. NO. 5747-AJ2
99	**SJD2-4121-0	**SSC0-8024	**SSC0-8026	NCP MODULES FOR OS/VS - LISTINGS - PROG. NO. 5744-BA2
99	**SJD2-4122-0	**SSC0-8023	**SSC0-8025	DOS/VS NCP LISTINGS - PROG. NO. 5747-AJ2
99	SJD2-4200-0	**SNC1-4200	**SNC1-4202	TOOLS LIST OS/VS2
				OS/VS2 RELEASE 2.0
99	SJD2-4201-0	**SNC1-4201		OS/VS2 RELEASE 02.0 SYSTEM CROSS REFERENCE SAMPLE
				SYSGEN INDEX
99	SJD2-4230-0			OS/VS2 RELEASE 020 JES2 5752-SC1-BH
99	SJD2-4240-0	**SNC1-4240		OS/VS2 RELEASE 020 EXTERNAL WRITER 5752-SC1-B2
99	SJD2-4250-0	**SNC1-4250	**SNC1-4252	OS/VS2 RELEASE 020 SCHED RESTART 5752-SC1-B3
		**SNC1-4251		
99	SJD2-4260-0	**SNC1-4260	**SNC1-4261	OS/VS2 RELEASE 020 ALLOC/UNALLOCATE 5752-SC1-B4
		**SNC1-4262		
99	SJD2-4270-0	**SNC1-4270		OS/VS2 RELEASE 020 SWA MANAGER 5752-SC1-B5
99	SJD2-4280-0	**SNC1-4280		OS/VS2 RELEASE 020 INCTIATOR 5752-SC1-B6
99	SJD2-4300-0	**SNC1-4300	**SNC1-4301	OS/VS2 RELEASE 020 MSTR SCHLOR CMDS 5752-SC1-B8
		**SNC1-4302		
99	SJD2-4310-0	**SNC1-4310	**SNC1-4311	OS/VS2 RELEASE 020 CONVT/INTERPRETER 5752-SC1-B9
óó	SJD2-4320-0	**SNC1-4321	**SNC1-4320	OS/VS2 RELEASE 020 DASD ERP 5752-SC1-CA
őő	SJD2-4330-0	**SNC1-4330	**SNC1-4331	OS/VS2 RELEASE 020 UNIT RECORD ERP 5752-SC1-CB
99	SJD2-4340-0	**SNC1-4340		OS/VS2 RELEASE 020 TAPE ERP/VES 5752-SC1-CC
99	SJD2-4350-0	**SNC1-4350	**SNC1-4351	OS/VS2 RELEASE 020 OBR/EREP/RDE 5752-SC1-CD
99	SJD2-4360-0	**SNC1-4360	**SNC1-4361	OS/VS2 RELEASE 020 RMS 5752-SC1-CE
	3352 4300 0			
99				OS/VS2 RELEASE 020 EXTEND SVC ROUTER 5752-SC1-CF
99	5.102-4370-0	**SNC1-4362		
	SJD2-4370-0 SJD2-4380-0	**SNC1-4370		
	SJD2-4380-0	**SNC1-4370 **SNC1-4380		OS/VS2 RELEASE 020 SVC 109 5752-SC1-CG
99	SJD2-4380-0 SJD2-4390-0	**SNC1-4370 **SNC1-4380 **SNC1-4390	**SNC1-4401	OS/VS2 RELEASE 020 SVC 109 5752-SC1-CG OS/VS2 RELEASE 020 VIRT STORAGE MAN 5752-SC1-CH
	SJD2-4380-0	**SNC1-4370 **SNC1-4380 **SNC1-4390 **SNC1-4400	**SNC1-4401	OS/VS2 RELEASE 020 SVC 109 5752-SC1-CG
99 99	SJD2-4380-0 SJD2-4390-0 SJD2-4400-0	**SNC1-4370 **SNC1-4380 **SNC1-4390 **SNC1-4400 **SNC1-4402		OS/VS2 RELEASE 020 SVC 109 5752-SC1-CG OS/VS2 RELEASE 020 VIRT STORAGE MAN 5752-SC1-CH OS/VS2 RELEASE 020 CONTENS SUPER VSR 5752-SC1-CJ
99 99 99	SJD2-4380-0 SJD2-4390-0 SJD2-4400-0 SJD2-4410-0	**SNC1-4370 **SNC1-4380 **SNC1-4390 **SNC1-4400 **SNC1-4402 **SNC1-4411	**SNC1-4410	OS/VS2 RELEASE 020 SVC 109 5752-SC1-CG OS/VS2 RELEASE 020 VIRT STORAGE MAN 5752-SC1-CH OS/VS2 RELEASE 020 CONTENS SUPER VSR 5752-SC1-CJ OS/VS2 RELEASE 020 COMMUNICAT TASK 5752-SC1-CK
99 99	SJD2-4380-0 SJD2-4390-0 SJD2-4400-0	**SNC1-4370 **SNC1-4380 **SNC1-4390 **SNC1-4400 **SNC1-4402 **SNC1-4411 **SNC1-4420		OS/VS2 RELEASE 020 SVC 109 5752-SC1-CG OS/VS2 RELEASE 020 VIRT STORAGE MAN 5752-SC1-CH OS/VS2 RELEASE 020 CONTENS SUPER VSR 5752-SC1-CJ
99 99 99 99	SJD2-4380-0 SJD2-4390-0 SJD2-4400-0 SJD2-4410-0 SJD2-4420-0	**SNC1-4370 **SNC1-4380 **SNC1-4390 **SNC1-4400 **SNC1-4402 **SNC1-4411 **SNC1-4420 **SNC1-4422	**SNC1-4410 **SNC1-4421	OS/VS2 RELEASE 020 SVC 109 5752-SC1-CG OS/VS2 RELEASE 020 VIRT STORAGE MAN 5752-SC1-CH OS/VS2 RELEASE 020 CONTENS SUPER VSR 5752-SC1-CJ OS/VS2 RELEASE 020 COMMUNICAT TASK 5752-SC1-CK OS/VS2 RELEASE 020 TASK MAN 5752-SC1-CL
99 99 99 99 99	SJD2-4380-0 SJD2-4390-0 SJD2-4490-0 SJD2-4410-0 SJD2-4420-0 SJD2-4430-0	**SNC1-4370 **SNC1-4380 **SNC1-4390 **SNC1-4400 **SNC1-4402 **SNC1-4411 **SNC1-4420	**SNC1-4410	OS/VS2 RELEASE 020 SVC 109 5752-SC1-CG OS/VS2 RELEASE 020 VIRT STORAGE MAN 5752-SC1-CH OS/VS2 RELEASE 020 CONTENS SUPER VSR 5752-SC1-CJ OS/VS2 RELEASE 020 COMMUNICAT TASK 5752-SC1-CK OS/VS2 RELEASE 020 TASK MAN 5752-SC1-CL OS/VS2 RELEASE 020 RECOVERY TERMIN 5752-SC1-CM
99 99 99 99 99 99	SJD2-4380-0 SJD2-4390-0 SJD2-4400-0 SJD2-4400-0 SJD2-4420-0 SJD2-4430-0 SJD2-4440-0	**SNC1-4370 **SNC1-4380 **SNC1-4390 **SNC1-4402 **SNC1-4402 **SNC1-4411 **SNC1-4420 **SNC1-4422 **SNC1-4431	**SNC1-4410 **SNC1-4421 **SNC1-4430	OS/VS2 RELEASE 020 SVC 109 5752-SC1-CG OS/VS2 RELEASE 020 VIRT STORAGE MAN 5752-SC1-CH OS/VS2 RELEASE 020 CONTENS SUPER VSR 5752-SC1-CJ OS/VS2 RELEASE 020 COMMUNICAT TASK 5752-SC1-CK OS/VS2 RELEASE 020 TASK MAN 5752-SC1-CL OS/VS2 RELEASE 020 RECOVERY TERMIN 5752-SC1-CM OS/VS2 RELEASE 020 EXT PREC FLT PT S 5752-SC1-CP
99 99 99 99 99 99 99	SJD2-4380-0 SJD2-4390-0 SJD2-4400-0 SJD2-4400-0 SJD2-4420-0 SJD2-4420-0 SJD2-4440-0 SJD2-4440-0 SJD2-4440-0	**SNC1-4370 **SNC1-4380 **SNC1-4390 **SNC1-4400 **SNC1-4402 **SNC1-4411 **SNC1-4420 **SNC1-4422 **SNC1-4431 **SNC1-4431	**SNC1-4410 **SNC1-4421 **SNC1-4430 **SNC1-4451	OS/VS2 RELEASE 020 SVC 109 5752-SC1-CG OS/VS2 RELEASE 020 VIRT STORAGE MAN 5752-SC1-CH OS/VS2 RELEASE 020 CONTENS SUPER VSR 5752-SC1-CJ OS/VS2 RELEASE 020 COMMUNICAT TASK 5752-SC1-CK OS/VS2 RELEASE 020 TASK MAN 5752-SC1-CL OS/VS2 RELEASE 020 RECOVERY TERMIN 5752-SC1-CM OS/VS2 RELEASE 020 EXT PREC FLT PT S 5752-SC1-CP OS/VS2 RELEASE 020 MF/1 5752-SC1-CQ
99 99 99 99 99 99	SJD2-4380-0 SJD2-4390-0 SJD2-4400-0 SJD2-4400-0 SJD2-4420-0 SJD2-4430-0 SJD2-4440-0	**SNC1-4370 **SNC1-4380 **SNC1-4400 **SNC1-4400 **SNC1-4402 **SNC1-4411 **SNC1-4420 **SNC1-4422 **SNC1-4431 **SNC1-4450 **SNC1-4460	**SNC1-4410 **SNC1-4421 **SNC1-4430	OS/VS2 RELEASE 020 SVC 109 5752-SC1-CG OS/VS2 RELEASE 020 VIRT STORAGE MAN 5752-SC1-CH OS/VS2 RELEASE 020 CONTENS SUPER VSR 5752-SC1-CJ OS/VS2 RELEASE 020 COMMUNICAT TASK 5752-SC1-CK OS/VS2 RELEASE 020 TASK MAN 5752-SC1-CL OS/VS2 RELEASE 020 RECOVERY TERMIN 5752-SC1-CM OS/VS2 RELEASE 020 EXT PREC FLT PT S 5752-SC1-CP
99 99 99 99 99 99 99 99	SJD2-4380-0 SJD2-4390-0 SJD2-4400-0 SJD2-4400-0 SJD2-4420-0 SJD2-4420-0 SJD2-4430-0 SJD2-4440-0 SJD2-4450-0 SJD2-4460-0	**SNC1-4370 **SNC1-4380 **SNC1-4390 **SNC1-4402 **SNC1-4402 **SNC1-4411 **SNC1-4422 **SNC1-4422 **SNC1-4431 **SNC1-4450 **SNC1-4462	**SNC1-4410 **SNC1-4421 **SNC1-4430 **SNC1-4451	OS/VS2 RELEASE 020 SVC 109 5752-SC1-CG OS/VS2 RELEASE 020 VIRT STORAGE MAN 5752-SC1-CH OS/VS2 RELEASE 020 CONTENS SUPER VSR 5752-SC1-CJ OS/VS2 RELEASE 020 COMMUNICAT TASK 5752-SC1-CK OS/VS2 RELEASE 020 TASK MAN 5752-SC1-CL OS/VS2 RELEASE 020 RECOVERY TERMIN 5752-SC1-CM OS/VS2 RELEASE 020 EXT PREC FLT PT S 5752-SC1-CP OS/VS2 RELEASE 020 MF/1 5752-SC1-CQ OS/VS2 RELEASE 020 REAL STORAGE MAN 5752-SC1-CR
99 99 99 99 99 99 99 99 99	SJD2-4380-0 SJD2-4390-0 SJD2-4400-0 SJD2-4400-0 SJD2-4420-0 SJD2-4420-0 SJD2-4440-0 SJD2-4440-0 SJD2-4460-0 SJD2-4460-0 SJD2-4470-0	**SNC1-4370 **SNC1-4380 **SNC1-4390 **SNC1-4400 **SNC1-4402 **SNC1-44402 **SNC1-4422 **SNC1-4422 **SNC1-4431 **SNC1-4450 **SNC1-4460 **SNC1-4470	**SNC1-4410 **SNC1-4421 **SNC1-4430 **SNC1-4451 **SNC1-4461	OS/VS2 RELEASE 020 SVC 109 5752-SC1-CG OS/VS2 RELEASE 020 VIRT STORAGE MAN 5752-SC1-CH OS/VS2 RELEASE 020 CONTENS SUPER VSR 5752-SC1-CJ OS/VS2 RELEASE 020 COMMUNICAT TASK 5752-SC1-CK OS/VS2 RELEASE 020 TASK MAN 5752-SC1-CM OS/VS2 RELEASE 020 RECOVERY TERMIN 5752-SC1-CM OS/VS2 RELEASE 020 EXT PREC FLT PT S 5752-SC1-CP OS/VS2 RELEASE 020 MF/1 5752-SC1-CQ OS/VS2 RELEASE 020 REAL STORAGE MAN 5752-SC1-CR
99 99 99 99 99 99 99 99	SJD2-4380-0 SJD2-4390-0 SJD2-4400-0 SJD2-4400-0 SJD2-4420-0 SJD2-4420-0 SJD2-4430-0 SJD2-4440-0 SJD2-4450-0 SJD2-4460-0	**SNC1-4370 **SNC1-4380 **SNC1-4490 **SNC1-4400 **SNC1-4402 **SNC1-4440 **SNC1-4422 **SNC1-4422 **SNC1-4431 **SNC1-4431 **SNC1-4450 **SNC1-4462 **SNC1-4462 **SNC1-4480	**SNC1-4410 **SNC1-4421 **SNC1-4430 **SNC1-4451	OS/VS2 RELEASE 020 SVC 109 5752-SC1-CG OS/VS2 RELEASE 020 VIRT STORAGE MAN 5752-SC1-CH OS/VS2 RELEASE 020 CONTENS SUPER VSR 5752-SC1-CJ OS/VS2 RELEASE 020 COMMUNICAT TASK 5752-SC1-CK OS/VS2 RELEASE 020 TASK MAN 5752-SC1-CL OS/VS2 RELEASE 020 RECOVERY TERMIN 5752-SC1-CM OS/VS2 RELEASE 020 EXT PREC FLT PT S 5752-SC1-CP OS/VS2 RELEASE 020 MF/1 5752-SC1-CQ OS/VS2 RELEASE 020 REAL STORAGE MAN 5752-SC1-CR
99 99 99 99 99 99 99 99 99 99	SJD2-4380-0 SJD2-4390-0 SJD2-4490-0 SJD2-4400-0 SJD2-4420-0 SJD2-4420-0 SJD2-4440-0 SJD2-4440-0 SJD2-4450-0 SJD2-4460-0 SJD2-4460-0	**SNC1-4370 **SNC1-4380 **SNC1-4390 **SNC1-4402 **SNC1-4402 **SNC1-4411 **SNC1-4422 **SNC1-4422 **SNC1-4431 **SNC1-4450 **SNC1-4460 **SNC1-4462 **SNC1-4480	**SNC1-4410 **SNC1-4421 **SNC1-4430 **SNC1-4451 **SNC1-4461 **SNC1-4481	OS/VS2 RELEASE 020 SVC 109 5752-SC1-CG OS/VS2 RELEASE 020 VIRT STORAGE MAN 5752-SC1-CH OS/VS2 RELEASE 020 CONTENS SUPER VSR 5752-SC1-CJ OS/VS2 RELEASE 020 COMMUNICAT TASK 5752-SC1-CK OS/VS2 RELEASE 020 TASK MAN 5752-SC1-CL OS/VS2 RELEASE 020 RECOVERY TERMIN 5752-SC1-CM OS/VS2 RELEASE 020 EXT PREC FLT PT S 5752-SC1-CP OS/VS2 RELEASE 020 MF/1 5752-SC1-CQ OS/VS2 RELEASE 020 REAL STORAGE MAN 5752-SC1-CR OS/VS2 RELEASE 020 REAL STORAGE MAN 5752-SC1-CU OS/VS2 RELEASE 020 REG CONTROL TASK 5752-SC1-CU OS/VS2 RELEASE 020 REG CONTROL TASK 5752-SC1-CU
99 99 99 99 99 99 99 99 99	SJD2-4380-0 SJD2-4390-0 SJD2-4400-0 SJD2-4400-0 SJD2-4420-0 SJD2-4420-0 SJD2-4440-0 SJD2-4440-0 SJD2-4460-0 SJD2-4460-0 SJD2-4470-0	**SNC1-4370 **SNC1-4380 **SNC1-4390 **SNC1-4402 **SNC1-4402 **SNC1-4420 **SNC1-4420 **SNC1-4422 **SNC1-4431 **SNC1-4431 **SNC1-4460 **SNC1-4460 **SNC1-4462 **SNC1-4480 **SNC1-4480 **SNC1-4490	**SNC1-4410 **SNC1-4421 **SNC1-4430 **SNC1-4451 **SNC1-4461	OS/VS2 RELEASE 020 SVC 109 5752-SC1-CG OS/VS2 RELEASE 020 VIRT STORAGE MAN 5752-SC1-CH OS/VS2 RELEASE 020 CONTENS SUPER VSR 5752-SC1-CJ OS/VS2 RELEASE 020 COMMUNICAT TASK 5752-SC1-CK OS/VS2 RELEASE 020 TASK MAN 5752-SC1-CM OS/VS2 RELEASE 020 RECOVERY TERMIN 5752-SC1-CM OS/VS2 RELEASE 020 EXT PREC FLT PT S 5752-SC1-CP OS/VS2 RELEASE 020 MF/1 5752-SC1-CQ OS/VS2 RELEASE 020 REAL STORAGE MAN 5752-SC1-CR
99 99 99 99 99 99 99 99 99 99	SJD2-4380-0 SJD2-4390-0 SJD2-4490-0 SJD2-4400-0 SJD2-4420-0 SJD2-4430-0 SJD2-4440-0 SJD2-4450-0 SJD2-4460-0 SJD2-4460-0 SJD2-4480-0 SJD2-4480-0 SJD2-4490-0	**SNC1-4370 **SNC1-4380 **SNC1-4390 **SNC1-4400 **SNC1-4402 **SNC1-44402 **SNC1-4422 **SNC1-4422 **SNC1-4431 **SNC1-4450 **SNC1-4460 **SNC1-4460 **SNC1-4470 **SNC1-4482 **SNC1-4480 **SNC1-4490	**SNC1-4410 **SNC1-4421 **SNC1-4430 **SNC1-4451 **SNC1-4461 **SNC1-4481	OS/VS2 RELEASE 020 SVC 109 5752-SC1-CG OS/VS2 RELEASE 020 VIRT STORAGE MAN 5752-SC1-CH OS/VS2 RELEASE 020 CONTENS SUPER VSR 5752-SC1-CJ OS/VS2 RELEASE 020 COMMUNICAT TASK 5752-SC1-CK OS/VS2 RELEASE 020 TASK MAN 5752-SC1-CL OS/VS2 RELEASE 020 RECOVERY TERMIN 5752-SC1-CM OS/VS2 RELEASE 020 RECOVERY TERMIN 5752-SC1-CM OS/VS2 RELEASE 020 MF/1 5752-SC1-CQ OS/VS2 RELEASE 020 REAL STORAGE MAN 5752-SC1-CR OS/VS2 RELEASE 020 REG CONTROL TASK 5752-SC1-CU OS/VS2 RELEASE 020 TIMER SUPER VISION 5752-SC1-CV OS/VS2 RELEASE 020 AUX STORAGE MAN 5752-SC1-CW
99 99 99 99 99 99 99 99 99 99 99	SJD2-4380-0 SJD2-4390-0 SJD2-4490-0 SJD2-4410-0 SJD2-4420-0 SJD2-4440-0 SJD2-4440-0 SJD2-4440-0 SJD2-4440-0 SJD2-4490-0 SJD2-4490-0 SJD2-4490-0 SJD2-4500-0	**SNC1-4370 **SNC1-4380 **SNC1-4390 **SNC1-4402 **SNC1-4402 **SNC1-4420 **SNC1-4420 **SNC1-4422 **SNC1-4431 **SNC1-4431 **SNC1-4460 **SNC1-4460 **SNC1-4462 **SNC1-4480 **SNC1-4480 **SNC1-4490	**SNC1-4410 **SNC1-4421 **SNC1-4430 **SNC1-4451 **SNC1-4461 **SNC1-4481	OS/VS2 RELEASE 020 SVC 109 5752-SC1-CG OS/VS2 RELEASE 020 VIRT STORAGE MAN 5752-SC1-CH OS/VS2 RELEASE 020 CONTENS SUPER VSR 5752-SC1-CJ OS/VS2 RELEASE 020 COMMUNICAT TASK 5752-SC1-CK OS/VS2 RELEASE 020 TASK MAN 5752-SC1-CL OS/VS2 RELEASE 020 RECOVERY TERMIN 5752-SC1-CM OS/VS2 RELEASE 020 EXT PREC FLT PT S 5752-SC1-CP OS/VS2 RELEASE 020 EXT PREC FLT PT S 5752-SC1-CP OS/VS2 RELEASE 020 RFA1 STORAGE MAN 5752-SC1-CR OS/VS2 RELEASE 020 REG CONTROL TASK 5752-SC1-CU OS/VS2 RELEASE 020 REG CONTROL TASK 5752-SC1-CV OS/VS2 RELEASE 020 TIMER SUPER VISION 5752-SC1-CV OS/VS2 RELEASE 020 AUX STORAGE MAN 5752-SC1-CV OS/VS2 RELEASE 020 AUX STORAGE MAN 5752-SC1-CW
99 99 99 99 99 99 99 99 99 99 99	SJD2-4380-0 SJD2-4390-0 SJD2-4400-0 SJD2-4400-0 SJD2-4420-0 SJD2-4420-0 SJD2-4440-0 SJD2-4440-0 SJD2-4440-0 SJD2-4460-0 SJD2-4460-0 SJD2-4480-0 SJD2-4490-0 SJD2-4490-0 SJD2-4500-0 SJD2-4510-0	**SNC1-4370 **SNC1-4380 **SNC1-4490 **SNC1-4402 **SNC1-4402 **SNC1-4420 **SNC1-4422 **SNC1-4422 **SNC1-4431 **SNC1-4450 **SNC1-4460 **SNC1-4462 **SNC1-4480 **SNC1-4480 **SNC1-4480 **SNC1-4490 **SNC1-4491 **SNC1-4491	**SNC1-4410 **SNC1-4421 **SNC1-4430 **SNC1-4451 **SNC1-4461 **SNC1-4481 **SNC1-4492	OS/VS2 RELEASE 020 SVC 109 5752-SC1-CG OS/VS2 RELEASE 020 VIRT STORAGE MAN 5752-SC1-CH OS/VS2 RELEASE 020 CONTENS SUPER VSR 5752-SC1-CJ OS/VS2 RELEASE 020 COMMUNICAT TASK 5752-SC1-CK OS/VS2 RELEASE 020 TASK MAN 5752-SC1-CL OS/VS2 RELEASE 020 RECOVERY TERMIN 5752-SC1-CM OS/VS2 RELEASE 020 EXT PREC FLT PT S 5752-SC1-CP OS/VS2 RELEASE 020 MF/1 5752-SC1-CQ OS/VS2 RELEASE 020 REAL STORAGE MAN 5752-SC1-CR OS/VS2 RELEASE 020 REG CONTROL TASK 5752-SC1-CV OS/VS2 RELEASE 020 REG CONTROL TASK 5752-SC1-CV OS/VS2 RELEASE 020 AUX STORAGE MAN 5752-SC1-CV OS/VS2 RELEASE 020 AUX STORAGE MAN 5752-SC1-CV OS/VS2 RELEASE 020 AUX STORAGE MAN 5752-SC1-CV
99 99 99 99 99 99 99 99 99 99 99	SJD2-4380-0 SJD2-4390-0 SJD2-4490-0 SJD2-4410-0 SJD2-4420-0 SJD2-4440-0 SJD2-4440-0 SJD2-4440-0 SJD2-4440-0 SJD2-4490-0 SJD2-4490-0 SJD2-4490-0 SJD2-4500-0	**SNC1-4370 **SNC1-4380 **SNC1-4390 **SNC1-4400 **SNC1-4402 **SNC1-44402 **SNC1-4422 **SNC1-4422 **SNC1-4431 **SNC1-4450 **SNC1-4460 **SNC1-4460 **SNC1-4470 **SNC1-4482 **SNC1-4480 **SNC1-4490	**SNC1-4410 **SNC1-4421 **SNC1-4430 **SNC1-4451 **SNC1-4461 **SNC1-4481	OS/VS2 RELEASE 020 SVC 109 5752-SC1-CG OS/VS2 RELEASE 020 VIRT STORAGE MAN 5752-SC1-CH OS/VS2 RELEASE 020 CONTENS SUPER VSR 5752-SC1-CJ OS/VS2 RELEASE 020 COMMUNICAT TASK 5752-SC1-CK OS/VS2 RELEASE 020 TASK MAN 5752-SC1-CL OS/VS2 RELEASE 020 RECOVERY TERMIN 5752-SC1-CM OS/VS2 RELEASE 020 EXT PREC FLT PT S 5752-SC1-CP OS/VS2 RELEASE 020 MF/1 5752-SC1-CQ OS/VS2 RELEASE 020 REAL STORAGE MAN 5752-SC1-CR OS/VS2 RELEASE 020 REG CONTROL TASK 5752-SC1-CV OS/VS2 RELEASE 020 REG CONTROL TASK 5752-SC1-CV OS/VS2 RELEASE 020 TIMER SUPER VISION 5752-SC1-CV OS/VS2 RELEASE 020 AUX STORAGE MAN 5752-SC1-CV OS/VS2 RELEASE 020 SYS RESRC MGR 5742-SC1-CX

99 99	SJD2-4540-0 SJD2-4550-0	**SNC1-4540 **SNC1-4550	**SNC1-4551	OS/VS2 RELEASE 020 OVERLAY SUPER VSR 5752-SC1-C2 OS/VS2 RELEASE 020 IOS 5752-SC1-C3
,,	0002-4000-0	**SNC1-4552	++5NC1 4551	
99 99	SJD2-4560-0 SJD2-4570-0	**SNC1-4560 **SNC1-4570	**SNC1-4561 **SNC1-4571	OS/VS2 RELEASE 020 DIDOCS 5752-SC1-C4 OS/VS2 RELEASE 020 SUPERVISOR CONTROL 5752-SC1-C5
33	5002-4570-0	**SNC1-4572	++5NC1-4371	US/VSZ RELEASE UZU SUPERVISUR CONTROL 5/52-SCI-CJ
99	SJD2-4580-0	**SNC1-4580		OS/VS2 RELEASE 020 EXCP 5752-SC1-C6
99	SJD2-4590-0	**SNC1-4590		OS/VS2 RELEASE 020 FETCH 5752-SC1-C7
99 99	SJD2-4600-0 SJD2-4610-0	**SNC1-4600 **SNC1-4610		OS/VS2 RELEASE 024 NIP 5752-SC1-C8 OS/VS2 RELEASE 020 IPL 5752-SC1-C9
99	SJD2-4620-0	**SNC1-4620	**SNC1-4621	OS/VS2 RELEASE 020 BLOCK PROCESSOR LISTINGS, COMPONENT NO.
		•		5752-SC1-DA
99	SJD2-4630-0	**SNC1-4630	**SNC1-4631	OS/VS2 RELEASE 020 SAM SUBSYS INTERFACE LISTINGS, COMPONENT NO. 5752-SC1-DB
99	SJD2-4640-0	**SNC1-4640	**SNC1-4641	OS/VS2 RELEASE 020 PASSWORD PROTECT LISTINGS,
		**SNC1-4642	0.02 /0/2	COMPONENT NO. 5752-SC1-DC
99	SJD2-4650-0	**SNC1-4650		OS/VS2 RELEASE 020 3505/3525 READER PUNCH SUPPORT LISTINGS
99	SJD2-4660-0	**SNC1-4660	**SNC1-4661	(5752-SC1-DD) OS/VS2 RELEASE 020 VSAM/VSAM CATALOG LISTINGS COMPONENT NO.
,,	5552 4000 0	**SNC1-4662	··BACI 4001	5752-SC1-DE
99	SJD2-4670-0	**SNC1-4670	**SNC1-4671	OS/VS2 RELEASE 020 3890 DOCUMENT PROCESSOR LISTINGS,
0.0	GTD2 #600 0	++0101 #600		COMPONENT NO. 5752-SC1-DF
99 99	SJD2-4680-0 SJD2-4690-0	**SNC1-4680 **SNC1-4690	**SNC1-4691	OS/VS2 RELEASE 020 VEP LISTINGS, COMPONENT NO. 5752-SC1-DG OS/VS2 RELEASE 020 CATALOG CONTROLLER 3 LISTINGS, COMPONENT
	5552 1050 0	0.01	5	NO. 5752-SC1-DH
99	SJD2-4700-0			OS/VS2 RELEASE 020 WINDOW INTERCEPT LISTINGS,
99	SJD2-4710-0	**SNC1-4710	**SNC1-4711	COMPONENT NO. 5752-SC-DJ OS/VS2 RELEASE 020 ACCESS METHOD SERVICES COMPONENT NO.
	5555 4710-V	- SHOT 4/10	SHOT HILL	5752-SC1-DK
99	SJD2-4720-0	**SNC1-4720	**SNC1-4721	OS/VS2 RELEASE 020 3886 OCR LISTINGS, COMPONENT NO.
99	STD2-#720 0	**CN01_#730	**SNC1-4731	5752-SC1-DL OS/US2 DELEASE 020 SAM LISTINGS COMPONENT NO 5752-SC1-D0
99 99	SJD2-4730-0 SJD2-4740-0	**SNC1-4730 **SNC1-4740	**SNC1-4731 **SNC1-4742	OS/VS2 RELEASE 020 SAM LISTINGS, COMPONENT NO. 5752-SC1-D0 OS/VS2 RELEASE 020 OPEN/CLOSE/EOV LISTINGS, COMPONENT NO.
	, .	**SNC1-4741		5752-SC1-D1
99	SJD2-4750-0	**SNC1-4750	++0301 + 774	OS/VS2 RELEASE 020 PAM LISTINGS, COMPONENT NO. 5752-SC1-D2
99	SJD2-4770-0	**SNC1-4770 **SNC1-4772	**SNC1-4771	OS/VS2 RELEASE 020 DADSM 5752-SC1D4
99	SJD2-4780-0	**SNC1-4780		OS/VS2 RELEASE 020 OCR 5752-SC1D5
99	SJD2-4790-0	**SNC1-4790	**SNC1-4791	OS/VS2 RELEASE 020 MICR 5752-SC1D6
99	SJD2-4800-0	**SNC1-4801	**SNC1-4800	OS/VS2 RELEASE 020 DAM 5752-SC1-D7
99	SJD2-4810-0	**SNC1-4810	**SNC1-4811	OS/VS2 RELEASE 020 ISAM 5752-SC1D8
99	SJD2-4820-0	**SNC1-4820 **SNC1-4821	**SNC1-4822	OS/VS2 RELEASE 020 GAM 5752-SC1G0
99	SJD2-4830-0	**SNC1-4830		OS/VS2 RELEASE 020 IBCDMPRS 5752-SC110
99	SJD2-4840-0	**SNC1-4840	**SNC1-4841	OS/VS2 RELEASE 020 IBCDASDI 5752-SC1-I1
99 99	SJD2-4850-0	** CMC1_// 960	++CNC1_061	OS/VS2 RELEASE 020 ICAPRTBL 5752-SC1-I2 OS/VS2 RELEASE 020 TSO EDIT 5752-SC1-T0
99	SJD2-4860-0	**SNC1-4860 **SNC1-4862	**SNC1-4861	05/052 RELEASE 020 TSO EDIT 5/52-SCI-T0
99	SJD2-4870-0	**SNC1-4870	**SNC1-4871	OS/VS2 RELEASE 020 TSO TEST 5752-SC1-T1
	<i>.</i>	**SNC1-4872		· · · · · · · · · · · · · · · · · · ·
99 99	SJD2-4880-0 SJD2-4890-0	**SNC1-4880 **SNC1-4891	**SNC1-4881 **SNC1-4890	OS/VS2 RELEASE 020 TSO UTILITIES 5752-SC1T2 OS/VS2 RELEASE 020 TSO TIOC 5752-SC1-T3
99	SJD2-4900-0	**SNC1-4900	**SNC1-4901	OS/VS2 RELEASE 020 TSO SCHEDULER 5752-SCI-T4
		**SNC1-4902		
99	SJD2-4910-0	**SNC1-4910	**SNC1-4911	OS/VS2 RELEASE 020 LINK LOADGO PROMP 5752-SC1-T5
99 99	SJD2-4920-0 SJD2-4930-0	**SNC1-4920	**SNC1-4921	OS/VS2 RELEASE 020 TSO TCAM SUBROUTINES OS/VS2 RELEASE 020 DEBPTPCH 5752-SC1-UA
99	SJD2-4940-0	**SNC1-4940	**SNC1-4941	OS/VS2 RELEASE 020 IEHMOVE 5752-SCI-UC
		**SNC1-4942		
99	SJD2-4950-0	**SNC1-4950		OS/VS2 RELEASE 020 IEHINITT 5752-SC1-UD
99 99	SJD2-4960-0 SJD2-4970-0	**SNC1_#070	**SNC1_0071	OS/VS2 RELEASE 020 IEHSTATR 5752-SC1-UE OS/VS2 RELEASE 020 IEHATLAS 5752-SC1-UF
99 99	SJD2-4970-0 SJD2-4980-0	**SNC1-4970	**SNC1-4971	OS/VS2 RELEASE 020 IEHATLAS 5752-SC1-UF OS/VS2 RELEASE 020 IEBTCRIN 5752-SC1-UG
99	SJD2-4990-0			OS/VS2 RELEASE 020 IEBISAM 5752-SC1-UH
99	SJD2-5000-0			OS/VS2 RELEASE 020 IEBDG 5752-SC1-UJ
99	SJD2-5010-0	**SNC1-5010		OS/VS2 RELEASE 020 IEBCOMPR 5752-SC1-UK
99 99	SJD2-5020-0 SJD2-5030-0	**SNC1-5030	**SNC1-5031	OS/VS2 RELEASE 020 IEHUCAT 5752-SC1-UY OS/VS2 RELEASE 020 IEHDASDR 5752-SC1-U0
		**SNC1-5032	5.61 5051	
99	SJD2-5040-0	**SNC1-5040		OS/VS2 RELEASE 020 IEHLIST 5752-SC1-U2
99	SJD2-5050-0	**SNC1-5051	**SNC1-5050	OS/VS2 RELEASE 020 I EHPROGM 5752-SC1-U3
99 99	SJD2-5060-0 SJD2-5070-0	**SNC1-5060	**SNC1-5061	OS/VS2 RELEASE 020 IEBCOPY 5752-SC1-U6 OS/VS2 RELEASE 020 IEBGENER 5752-SC1-U7
99	SJD2-5080-0	**SNC1-5080	**SNC1-5081	OS/VS2 RELEASE 020 IEBGENER 5/52-SCI-07 OS/VS2 RELEASE 020 IEBUPDTE 5752-SCI-U8
99	SJD2-5090-0	**SNC1-5090	**SNC1-5091	OS/VS2 RELEASE 020 IEBEDIT 5752-SC1U9
99	SJD2-5110-0	**SNC1-5110	**SNC1-5111	OS/VS2 RELEASE 020 POWR WARN FEATURE 5752-SC10E
99 99	SJD2-5120-0 SJD2-5130-0	**SNC1-5120 **SNC1-5130	**SNC1-5121	OS/VS2 RELEASE 020 SMF SCHEDULER 5752-SC1-00 OS/VS2 MAPPING MACROS 5752-SC1-01
17	0.07-3130-0	· · 01/01-0100		OS/VS2 RELEASE 2.0
99	SJD2-5140-0	**SNC1-5140		OS/VS2 RELEASE 020 SMF 5752-SC1-02
99	SJD2-5150-0	**SNC1-5150	++0101 5460	OS/VS2 RELEASE 020 ASSEMBLER XF 5752-SC1-03
99 99	SJD2-5160-0 SJD2-5170-0	**SNC1-5161	**SNC1-5160	OS/VS2 RELEASE 020 LINKAGE EDITOR 5752-SC1-04 OS/VS2 RELEASE 020 LOADER 5752-SC1-05
99	SJD2-5180-0	**SNC1-5170 **SNC1-5180	**SNC1-5181	OS/VS2 RELEASE 020 LOADER 5752-SC1-05 OS/VS2 RELEASE 020 OLTEP 5752-SC1-06
99	SJD2-5190-0	,=		OS/VS2 RELEASE 020 GSP 5752-SC1-07
99	SJD2-5200-0	**SNC1-5201	**SNC1-5200	OS/VS2 RELEASE 020 CHK PT/RESTART 5752-SC1-09
99 99	SJD2-5210-0 SJD2-5220-0	**SNC1-5210 **SNC1-5220	**SNC1-5211 **SNC1-5221	OS/VS2 RELEASE 020 DSS 5752-SC1-10 OS/VS2 RELEASE 020 GTF 5752-SC1-11
33	5552-5220-0	**SNC1-5220	++0NCT-722T	COLUCE REPERDE ANA GIL 2122-201-11
99	SJD2-5230-0	**SNC1-5230		OS/VS2 RELEASE 020 AMASPZAP 5752-SC1-12
99	SJD2-5240-0	**SNC1-5240	**SNC1-5241	OS/VS2 RELEASE 020 AMDPRDMP 5752-SC1-13
99 99	SJD2-5250-0 SJD2-5260-0	**SNC1-5250 **SNC1-5260	**SNC1-5261	OS/VS2 RELEASE 020 AMBLIST 5752-SC1-14 OS/VS2 RELEASE 020 AMDSADMP 5752-SC1-15
	365× 3200 0	5101 5200		

99	SJD2-5270-0			OS/VS2 RELEASE 020 AMAPTFLE 5752-SC1-16
99 99 99	SJD2-5280-0 SJD2-5290-0	**SNC1-5280 **SNC1-5290 **SNC1-5292	**SNC1-5281 **SNC1-5291	OS/VS2 RELEASE 020 AMDPRDMP/EDIT 5752-SC1-18 OS/VS2 RELEASE 020 BTAM 5752-SC1-20
99	SJD2-5300-0	**SNC1-5300 **SNC1-5301	**SNC1-5302	OS/VS2 RELEASE 020 TCAM 5752-SC1-21
99 99	SJD2-5320-0 SJD2-5330-0	**SNC1-5320 **SNC1-5330 **SNC1-5331	**SNC1-5321 **SNC1-5332	OS/VS2 RELEASE 020 VTCAM 5752-SC1-23 OS/VS2 RELEASE 020 SMP 5752-SC1-30
97	SJD3-0003-0			PTF NO. 5745-01555 PROGRAM NUMBER 5745-SC-EML COMPONENT OF SBOF-6440
97	SJD3-1000-0			PTF NO. 5745-01403-3 PROGRAM NUMBER 5745-SC-ASM COMPONENT OF SBOF-6440
97	SJD3-1001-0			PTF NO. 5745-00426-3 PROGRAM NUMBER 5745-SC-ASM COMPONENT OF SBOF-6440
97	SJD3-1002-0			PTF NO. 5745-00430-3 PROGRAM NUMBER 5745-SC-ASM COMPONENT OF SBOF-6440
	SJD3-1003-0 SJD3-1004-0 SJD3-1006-0 **SJD3-1009-0 SJD3-2001-0 **SJD3-2004-0 **SJD3-2006-0			PTF FOR SC-ASM/5745-01405-3 COMP OF SBOF-6440 PTF FOR SC-ASM/5745-01406-3 COMP OF SBOF-6440 PTF FOR SC-ASM/5745-01407-3 COMP OF SBOF-6440 DOS/VS PTF COMP OF SBOF-6440 PROGRAM ID 5745 DOS/VS PTF LISTINGS COMPONENT OF SBOF-6440 PROGRAM ID 5745 DOS/VS PTF COMPONENT OF SBOF-6440 PROGRAM ID 5745
	**SJD3-2007-0 **SJD3-2751-0			DOS/VS PTF COMPONENT OF SBOF 6440 PROG. ID 5745 DOS/VS PTF COMPONENT OF SBOF-6440 PROGRAM ID 5745-SC-BTM
14	**GL21-9071-0 **GL21-9225-0	**GN21-0131		IBM 2501 CARD READER, MODELS A AND B RPQ FEATURES IBM 7460-4 STUB CARD READER RPQ EE7595 INSTALLATION
15	**GL22-6936-1	**GN22-0493		MANUAL PHYSICAL PLANNING IBM 2914 SWITCHING UNIT MODEL 1, RPQ 880882, CUSTOM FEATURE:
14	**GL22-6937-1#			INSTALLATION MANUAL - PHYSICAL PLANNING SYSTEM/360 AND SYSTEM/370 CUSTOM FEATURE DESCRIPTION:
14	**GL22-6979-2#			2914 SWITCHING UNIT MODEL 1 - RPQ 880882 IBM 2947 MODEL 4 CHECK COLLECTION CONTROLLER (RPQ 888264) FUNCTIONAL CHARACTERISTICS - REFERENCE MANUAL
15	**GL22-6982-0			IBM 2947 CHECK COLLECTION CONTROLLER MODEL 4 (RPQ 888264) INSTALLATION MANUAL PHYSICAL PLANNING
14	**GL22-7015-0			IBM 7441-1/1980-9 CUSTOM TERMINAL FUNCTIONAL CHARACTERISTICS OPERATING PROCEDURES AND PHYSICAL PLANNING
14	**GL22-7025-0			2914 STORAGE CONTROL INTERFACE SWITCH MODEL 2 (RPQ 8P0290) PRODUCT DESCRIPTION AND PHYSICAL PLANNING
14	**GL24-3570-0	**GN24-0477		IBM 2946 TERMINAL CONTROL SUBSYSTEM COMPONENT DESCRIPTION AND OPERATING GUIDE
15	**GL24-3571-3			IBM 2946 TERMINAL CONTROL SUBSYSTEM INSTALLATION MANUAL PHYSICAL PLANNING
14	**GL24-3618-1			2956 MODEL 8 CARD READER RPQ 810582 CUSTOM UNIT DESCRIPTION AND PHYSICAL PLANNING
99 99	**SQC7-1938-1 **SQC7-1948-1 **SQC7-1949-1 **SQC7-1950-1			DOS/VS DİSK ERP 5745-SC-DKE DOS/VS MICROFICHE RELEASE 2.9 DOS/VS JÇL 5745-SC-JCL DOS/VS MICROFICHE RELEASE 2.9 DOS/VS LIERARIAN 5745-SC-LER DOS/VS MICROFICHE RELEASE 2.9 DOS/VS LINKAGE EDITOR 5745-SC-LNK DOS/VS MICROFICHE RELEASE
99 99 99	**SQC7-1954-1 **SQC7-1956-1 **SQC7-1958-1 **SQC7-1963-1 **SQC7-1964-1	**SNC7-1962		2.9 DOS/VS PDAIDS 5745-SC-PDA DOS/VS MICROFICHE RÉLEASE 2.8 DOS/VS POWER 5745-SC-PWR DOS/VS MICROFICHE RELEASE 2.9 DOS/VS RMSR 5745-RMS DOS/VS MICROFICHE RELEASE 2.9 DOS/VS VSAM 5745-SC-VSM DOS/VS MICROFICHE RELEASE 2.8 DOS/VS DOS DISTRIBUTION PROG. 5745-SC-DIS DOS/VS MICROFICHE RELEASE 2.9
99 99 99 99 99 99 99 99 99 99 99 99 99	$ \begin{array}{l} ** & \mathrm{SQC7-1965-2} \\ & \mathrm{SQD2-2000-1} \\ & \mathrm{SQD2-2002-1} \\ & \mathrm{SQD2-2009-1} \\ & \mathrm{SQD2-2010-1} \\ & \mathrm{SQD2-2014-1} \\ & \mathrm{SQD2-2014-1} \\ & \mathrm{SQD2-2014-1} \\ & \mathrm{SQD2-2017-1} \\ & \mathrm{SQD2-2017-1} \\ & \mathrm{SQD2-2017-1} \\ & \mathrm{SQD2-2017-1} \\ & \mathrm{SQD2-2021-1} \\ & \mathrm{SQD2-2022-1} \\ & \mathrm{SQD2-2023-1} \\ & \mathrm{SQD2-2023-1} \\ & \mathrm{SQD2-2033-1} \\ & \mathrm{SQD2-2034-1} \\ & \mathrm{SQD2-2034-1} \\ & \mathrm{SQD2-2043-1} \\ & \mathrm{SQD2-2044-1} \\ & \mathrm{SQD2-2044-1} \\ & \mathrm{SQD2-2044-1} \\ & \mathrm{SQD2-2046-1} \\ & \mathrm{SQD2-2046-1} \\ & \mathrm{SQD2-2048-1} \\ & $			DOS/VS MICROFICHE INDEX DOS/VS MICROFICHE RELEASE 2.8 OS/VS1 RELEASE 2 5741-SC1-C1 - IPL OS/VS1 RELEASE 2 5741-SC1-C5 - SUPERVISOR OS/VS1 RELEASE 2 5741-SC1-C6 - UNIT RECORD OS/VS1 RELEASE 2 5741-SC1-C8 - UNIT RECORD OS/VS1 RELEASE 2 5741-SC1-B0 - JECS OS/VS1 RELEASE 2 5741-SC1-B1 - INPUT STREAM CTL. OS/VS1 RELEASE 2 5741-SC1-B3 - SYS RESTART OS/VS1 RELEASE 2 5741-SC1-B4 - ALLOCATION OS/VS1 RELEASE 2 5741-SC1-B4 - ALLOCATION OS/VS1 RELEASE 2 5741-SC1-B6 - UNITIATOR OS/VS1 RELEASE 2 5741-SC1-B7 - TERMINATION OS/VS1 RELEASE 2 5741-SC1-B9 - INTERPRETER OS/VS1 RELEASE 2 5741-SC1-B9 - INTERPRETER OS/VS1 RELEASE 2 5741-SC1-B7 - TERMINATION OS/VS1 RELEASE 2 5741-SC1-B7 - MSI OS/VS1 RELEASE 2 5741-SC1-B7 - MSI OS/VS1 RELEASE 2 5741-SC1-C4 - DIDOCS OS/VS1 RELEASE 2 5741-SC1-C4 - DIDOCS OS/VS1 RELEASE 2 5741-SC1-C7 - GSP OS/VS1 RELEASE 2 5741-SC1-C7 - GSP OS/VS1 RELEASE 2 5741-SC1-C1 - OFF OS/VS1 RELEASE 2 5741-SC1-C1 - GTF OS/VS1 RELEASE 2 5741-SC1-C1 - GTF OS/VS1 RELEASE 2 5741-SC1-13 - HMDSPAP OS/VS1 RELEASE 2 5741-SC1-14 - GTF OS/VS1 RELEASE 2 5741-SC1-15 - HMASPZAP OS/VS1 RELEASE 2 5741-SC1-16 - GTF OS/VS1 RELEASE 2 5741-SC1-16 - MASPZAP OS/VS1 RELEASE 2 5741-SC1-17 - GTF OS/VS1 RELEASE 2 5741-SC1-16 - MASPZAP OS/VS1 RELEASE 2 5741-SC1-17 - GTF OS/VS1 RELEASE 2 5741-SC1-16 - HMDSPZAP OS/VS1 RELEASE 5741-SC1-17 - GTF OS/VS1 RELEASE 5741-SC1-16 - HMDSPZAP OS/VS1 RELEASE 5741-SC1-17 - GTF OS/VS1 RELEASE 5741-SC1-16 - MASPZAP OS/VS1 RELEASE 5741-SC1-16 - MASPZAP OS/VS1 RELEASE 5741-SC1-16 - MASPZAP OS/VS1 RELEASE 5741-SC1-16 - HMDSPZAP OS/VS1 RELEASE 5741-SC1-16 - HMDSPZAP OS/VS1 RELEASE 2 5741-SC1-16 - MASPZAP

99	SQD2-2054-1			OS/VS2 RELEASE 5741-SC1-09 - CHECK POINT
99	SQD2-2055-1			OS/VS2 RELEASE 5741-SC1-C7 - FETCH
99	SQD2-2056-1			OS/VS1 RELEASE 2 5741-SC1-C2 - OVERLAY SUPER
99	SQD2-2057-1			OS/VS1 RELEASE 5741-SC1-D0 - SAM
99	SQD2-2058-1			OS/VS1 RELEASE 2 5741-SC1-D1 - EOV
99	SQD2-2059-1			OS/VS1 RELEASE 2 5741-SC1-D2 - PAM
99	SQD2-2060-1			OS/VS1 RELEASE 2 5741-SC1-D4 - DADSM
99	SQD2-2061-1			OS/VS1 RELEASE 2 5741-SC1-D6 - MICR
99 99	SQD2-2062-1			OS/VS1 RELEASE 2 5741-SC1-D4 - DAM
99	SQD2-2063-1			OS/VS1 RELEASE 2 5741-SC1-D8 - ISAM OS/VS1 RELEASE 2 5741-SC1-D9 - JAM
99	SQD2-2064-1 SQD2-2068-1			OS/VS1 RELEASE 2 5741-SC1-04 - LINK EDITOR
99	SQD2-2069-1			OS/VS1 RELEASE 2 5741-SC1-05 - LOADER
99	SOD2-2074-1			OS/VS2 RELEASE 2 5741-SC1-SC1-DB - INTERFACE
99	SQD2-2076-1			OS/VS1 RELEASE 2 5741-SC1-14 - HMBLIST
99	SQD2-2080-1			OS/VS1 RELEASE 2 5741-SC1-U0 - IEHDASDR
99	SQD2-2084-1			OS/VS1 RELEASE 2 5741-SC1-0A - CRJE
99	SQD2-2085-1			OS/VS1 RELEASE 5741-SC1-U6 - IEBCOPY
99	SQD2-2086-1			OS/VS1 RELEASE 2 5741-SC1-U7 - IEBGENER
99	SQD2-2087-1			OS/VS1 RELEASE 2 5741-SC1-U8 - IEBUPDTE
99 99	SQD2-2088-1			OS/VS1 RELEASE 2 5741-SC1-UA - IEBPTPCH OS/VS1 RELEASE 2 5741-SC1-UK - IEBCOMPR
99	SQD2-2089-1 SQD2-2090-1			OS/VSI RELEASE 2 5741-SCI-UK - IEBISAM
99	SQD2-2091-1			OS/VS1 RELEASE 2 5741-SC1-U5 - IEBDG
99	SQD2-2092-1			OS/VS1 RELEASE 2 5741-SC1-UC - IEHMOVE
99	SQD2-2096-1			OS/VS1 RELEASE 5741-SC1-U3 - IEHPROGM
99	SQD2-2097-1			OS/VS1 RELEASE 2 5741-SC1-UD - IEHINITT
99	SQD2-2099-1			OS/VS1 RELEASE 2 5741-SC1-D3 - CATALOG
99	SQD2-2101-1			OS/VS1 RELEASE 2 5741-SC1-CC - TAPE ERP/VES
34	GQ24-5090-1			OS/VS1 PLANNING AND USE GUIDE RELEASE 2.0, 2.6
37	GQ24-5093-1			OS/VS1 DEBUGGING GUIDE, RELEASE 2.0, 2.6
34	GQ24-5094-1	**GN24-5475	**GN24-5469	OS/VS1 STORAGE ESTIMATES - RELEASE 2.0, 2.6
34	**GQ24-5095-1	**GN24-5463		DOS & DOS/VS TO OS/VS1 IMPLEMENTATION GUIDE OS/VS1 RELEASE
34	++6024-2032-T			2.0 & 2.6
36	**GQ26-3784-4			OS/VS CHECKPOINT/RESTART OS/VS1 RELEASE 3.0 & 3.1 OS/VS2
				RELEASE 2.0
34	GQ26-3791-1	**GN26-0762	**GN26-0764	OS/VS1 SYSTEM GENERATOR REFERENCE
34	GQ26-3792-1			OS/VS2 SYSTEM GENERATION REFERENCE OS/VS2 RELEASE 1.6
30	**GQ26-3819-1			OS/VS VSAM OPTIONS FOR ADVANCED APPLICATIONS OS/VS1 RELEASE
				3.0 & 3.1
34	**GQ28-0604-2			OS/VS2 STORAGE ESTIMATES OS/VS2 RELEASE 2.0
36	GQ28-0617-1			OS/VS ICL SERVICES
37	**GQ28-0632-1	**GN28-2582		OS/VS2 DEBUGGING GUIDE OS/VS2 RELEASE 2.0
37	GQ28-0638-1			OS/VS2 LOGREC ERROR RECORDING
39	********			OS/VS2 RELEASE 1.0, 1.6 AND OS/VS1 RELEASE 2.0, 2.6
39	**GQ28-0645-1 **GQ28-0646-1	**GN28-2572		OS/VS2 TSO TERMINAL USER'S GUIDE OS/VS2 RELEASE 2.0 OS/VS2 TSO COMMAND LANGUAGE REFERENCE OS/VS2 RELEASE 2.0
37	**GQ28-0666-1	**GN25-0101		OS/VS1 OLTEP (COMPONENT NO. 5741-SC1-06) OS/VS1 RELEASE
57		GHLS VIVI		3.0, 3.1
38	**GQ28-6878-1			OS/VS1 RES SYSTEM PROGRAMMERS GUIDE OS/VS1 RELEASE 3.0
30	GQ30-2034-1			OS/VS TCAM PROGRAMMER'S GUIDE - PROGRAM NUMBER 5742-SC1-21
20	**GQ33-5370-2	**GN33-8768	**GN33-8777	INTRODUCTION TO DOS/VS DOS/VS RELEASE 29 \$ 30
30	**GQ33-5373-2	**GN33-9159	**GN33-9171	DOS/VS SUPERVISOR & I/O MACROS DOS/VS RELEASE 29 & 30
		**GN33-9155		ч [.]
36	**GQ33-5376-1	**GN33-8767	**GN33-8779	DOS/VS SYSTEM CONTROL STATEMENTS DOS/VS RELEASE 29 & 30
40	**GQ33-5378-1	**GN33-9157	**GN33-9158	DOS/VS OPERATING PROCEDURES DOS/VS RELEASE 29 \$ 30
40	*******	**GN33-9161	**GN33-9172 **GN33-9156	DOS/VS MESSAGES DOS/VS RELEASE 29 & 30
40	**GQ33-5379-2	**GN33-9173 **GN33-9162	++6032-9120	DOSYVS MESSAGES DOSYVS RELEASE 25 6 30
37	**GQ33-5380-1	**GN33-8793	**GN33-8780	DOS/VS SERVICEABILITY AIDS DEBUGGING PROCEDURES DOS/VS
÷.		0.000 0.000		RELEASE 29 § 30
				DOS/VS - SERVICEABILITY SERVICEABILITY DEBUG - S/370 DOS/VS
				DOS/VS - DEBUGGING
30	**GQ33-5382-2	**GN26-0778		DOS/VS UTILITIES ACCESS METHOD SERVICES DOS/VS RELEASE 29
	**GQ33-5403-1			DOS/VS POWER/VS INSTALLATION & OPERATIONS DOS/VS RELEASE 30
40 40	GQ38-0110-2 GQ38-0120-1			OPERATORS LIBRARY, OS/VS1 (RES) REFERENCE, RELEASE 2.0, 2.6 OPERATOR'S LIBRARY: OS/VS CONSOLE CONFIGURATIONS
	**GQ38-0120-1	**GN28-2575		OPERATOR'S LIBRARY: OS/VS CONSOLE CONFIGURATIONS OPERATORS LIBRARY: OS/VS2 REFERENCE (JES2) OS/VS2
40	0250 0210 1	-GH20 2575		RELEASE 2.0
40	GQ38-1001-1	**GN24-5472		OS/VS MESSAGE LIBRARY: VS1 SYSTEM MESSAGE, RELEASE 2.0, 2.6
	**GQ38-1002-2	**GN28-2574		OS/VS MESSAGE LIBRARY: VS2 SYSTEM MESSAGES OS/VS2
		,		RELEASE 2.0
40	GQ38-1003-2			OS/VS1 MESSAGE LIBRARY: SYSTEM CODES, RELEASE 2.0, 2.6
40	GQ38-1004-1			OS/VS MESSAGE LIBRARY: ROUTING AND DESCRIPTOR CODES
32	GQ38-1005-1			OS/VS MESSAGE LIBRARY UTILITIES MESSAGES
37	GQ38-1006-1	*******		OS/VS MESSAGE LIBRARY: SERVICE AIDS AND OLTEP MESSAGES
	**GQ38-1008-1	**GN28-2577		OS/VS MESSAGE LIBRARY: VS2 SYSTEM CODES OS/VS RELEASE 2.0 OS/VS MESSAGE LIBRARY: VS1 RES RTAM AND ACCOUNT MESSAGES
30	**GQ38-1010-1			OS/VS MESSAGE LIBRARY: VSI RES RTAM AND ACCOUNT MESSAGES OS/VS1 RELEASE 3.0
30	GQ61-0013-1	**GN21-7659	**GN21-5169	OS/VSI RELEASE 5.0 OS/VSI RELEASE 5.0 OS/VSI DATA MANAGEMENT MACRO LOGIC FOR 1285/1287/1288
-•				OS/VS2 RELEASE 1.0, 1.6 AND OS/VS1 1.0,2.0 RELEASE 2.6
36	SQ64-5155-1			OS/VS1 SUPERVISOR LOGIC - RELEASE 2.0, 2.6
30	SQ64-5156-1	**SN24-5464		OS/VS1 I/O SUPERVISOR LOGIC - RELEASE 2.0, 2.6
36	SQ64-5159-1			OS/VS1 CHECKPOINT/RESTART LOGIC - RELEASE 2.0, 2.6
36	SQ64-5160-1			OS/VS1 IPL AND NIP LOGIC - RELEASE 2.0, 2.6
36	SQ64-5161-1			OS/VS1 JOB MANAGEMENT LOGIC - RELEASE 2.0, 2.6
30 30	SQ66-3785-1 SQ66-3787-1			OS/VS OPEN/CLOSE/EOV LOGIC OS/VS DADSM LOGIC - OS/VS2 RELEASE 1.0, 1.6
20	5000-3101-T			OS/VS DADSM LOGIC - OS/VS2 RELEASE 1.0, 1.0
36	SQ66-3820-1			OS/VS2 CHECKPOINT RESTART LOGIC - OS/VS2 RELEASE 1.6
30	SQ66-3823-1			OS/VS2 I/O SUPERVISOR LOGIC - OS/VS2 RELEASE 1.6

	SQ66-3839-1	******		OS/VS1 OPEN/CLOSE EOV LOGIC - COMPONENT NO. 5741-SC1-D1 OS/VS1 RELEASE 3.1
37 36	SQ67-7239-1 SQ68-0605-1	**SN27-1407		OS/VS RECOVERY MANAGEMENT SUPPORT LOGIC OS/VS1 RELEASE 2.0, 2.6 OS/VS2 RELEASE 1.6 OS/VS1 SYSTEM DATA AREAS - RELEASE 2.0, 2.6
37	SQ68-0637-1			OS/VS2 OLTEP LOGIC - OS/VS2 RELEASE 1.0, 1.6 AND OS/VS1 RELEASE 1.0
37 37	SQ68-0639-1 **SQ68-0643-1			OS/VS2 SYS1 LOGREC ERROR RECORDING LOGIC OS/VS2 RELEASE 1.0, 1.6 AND OS/VS1 RELEASE 2.0, 2.6 OS/VS2 SERVICE AIDS LOGIC OS/VS2 RELEASE 2.0
39	**SQ68-0650-1			OS/VS2 TERMINAL MONITOR PROGRAM & SERVICE ROUTINES LOGIC OS/VS2 RELEASE 2.0
39 30	**SQ68-0652-1 **SQ68-6849-1	**SN24-5495		OS/VS2 TSO COMMAND PROCESSOR LOGIC VOL IV OS/VS2 RELEASE 2.0 OS/VS1 RES RTAM AND WORKSTATION SUPPORT LOGIC - COMPONENT NO. 5741-SC1-BB OS/VS1 RELEASE 3.0,3.1
39	**SQ73-8548-1			OS/VS2 TSO COMMAND PROCESSOR LOGIC VOL 2: EDIT OS/VS2 RELEASE 2.0
36	**SQ73-8551-1	**SN33-8769 **SN33-8790	**SN33-8770	DOS/VS SUPERVISOR LOGIC DOS/VS RELEASE 29 & 30
36 30 30	**SQ73-8555-1 **SQ73-8562-1 SQ75-0003-1	**SN33-8774 **SN33-9163	**SN33-8792 **SN26-0772	DOS/VS IPL & JOB CONTROL LOGIC DOS/VS RELEASE 29 & 30 DOS/VS LICCS VOL. 4, VSAM LOGIC DOS/VS RELEASE 29 & 30 OS/VS CATALOGUE MANAGEMENT LOGIC - COMPONENT NOS. 5741 AND 5742-SC1-D3 - OS/VS2 RELEASE 1.0 AND OS/VS1 1.0
85	**SR20-4193-0			TSO COMMAND LANGUAGE FOR APPLICATION PROGRAMMERS - A PRIMER TERMINAL-ORIENTED SELP-STUDY TEXT
85	**SR20-4194-0# SR20-4194-0# **GR20-4260-1 **SR20-4438-0			TSO COMMAND LANGUAGE FOR ADMINISTRATIVE APPLICATIONS A PRIMER: TERMINAL-ORIENTED SELF-STUDY TEXT INTRODUCTION TO VIRTUAL STORAGE IN SYSTEM/370 STUDENT TEXT CMS FOR PROGRAMMERS A PRIMER: (VM/370) TERMINAL-ORIENTED SELF-STUDY TEXT
	**SR20-4460-0 **SR20-4461-0			IBM SYSTEM/370 OPERATOR'S REFERENCE GUIDE INTRODUCTION TO DATA COMMUNICATIONS SYSTEMS STUDENT TEXT
09 99 99	**GR29-0296-1 **STB8-0606-1 STC7-1932-0	**SNC7-1925		IBM 3705 EMULATION - REFERENCE CARD OS/VS2 DATA AREAS PROG. NO. 5752 OS/VS2 RELEASE 2.0 DOS/VS ATTENTION ROUTINES 5745-SC-AIT DOS/VS MICROFICHE RELEASE 2.8
99	STC7-1933-0			DOS/VS ACCESS METHOD SERVICES 5745-SC-AMS DOS/VS MICROFICHE RELEASE 2.8
99 99	STC7-1934-0 STC7-1937-0	**SNC7-1926 **SNC7-1928		DOS/VS ASSEMBLER 5745-SC-ASM DOS/VS DIRECT ACCESS METHOD 5745-SC-DAM DOS/VS MICROFICHE RELEASE 2.8
99 99	STC7-1938-0 STC7-1939-0			DOS/VS DISK ERP 5745-SC-DKE DOS/VS MICROFICHE RELEASE 2.8 DOS/VS DISPLAY OPERATOR CONSOLE 5745-SC-DOC DOS/VS MICROFICHE RELEASE 2.8
99	STC7-1943-0	**SNC7-1932		DOS/VS MODEL 20 EMULATOR 5745-SC-E20 DOS/VS MICROFICHE RELEASE 2.8
99	STC7-1944-0	**SNC7-1933		DOS/VS COMPILER I/O MODULES 5745-SC-IOM DOS/VS MICROFICHE RELEASE 2.8
99	STC7-1946-0	**SNC7-1935		DOS/VS IPL AND BUFFER 5745-SC-IPL DOS/VS MICROFICHE RELEASE 2.8
99 99 99	STC7-1948-0 STC7-1949-0 STC7-1950-0	**SNC7-1937 **SNC7-1938 **SNC7-1939		DOS/VS JCL 5745-SC-JCL DOS/VS MICROFICHE RELEASE 2.8 DOS/VS LIBRARIAN 5745-SC-LER DOS/VS MICROFICHE RELEASE 2.8 DOS/VS LINKAGE EDITOR 5745-SC-LNK DOS/VS MICROFICHE RELEASE 2.8
99 99	STC7-1954-0 STC7-1956-0	**SNC7-1941 **SNC7-1942		DOS/VS PDAIDS 5745-SC-PDA DOS/VS MICROFICHE RELEASE 2.9 DOS/VS POWER 5745-SC-PWR
99 99	STC7-1958-0 STC7-1962-0	**SNC7-1943 **SNC7-1945		DOS/VS RMSR 5745-SC-RMS DOS/VS MICROFICHE RELEASE 2.8 DOS/VS SYSTEM UTILITY PROG. 5745-SC-UTL DOS/VS MICROFICHE RELEASE 2.8
99 99	STC7-1963-0 STC7-1964-0			DOS/VS VSAM 5745-SC-VSM DOS/VS MICROFICHE RELEASE 2.8 DOS/VS DOS DISTRIBUTION PROG. 5745-SC-DIS DOS/VS MICROFICHE RELEASE 2.8
99 99	STC7-1965-0 STD2-2000-0			DOS/VS MICROFICHE INDEX DOS/VS MICROFICHE RELEASE 2.8 OS/VS1 RELEASE 1 5741-SC1-C1 - IPL
99 99	STD2-2001-0 STD2-2002-0			OS/VS1 RELEASE 5741-SC1-C3 - IOS OS/VS1 RELEASE 5741-SC1-C5 - SUPERVISOR
99 99	STD2-2009-0 STD2-2010-0			OS/VS1 RELEASE 1 5741-SC1-00 - SCHEDULER OS/VS1 RELEASE 5741-SC1-CB - UNIT REC E R
99 99	STD2-2014-0 STD2-2015-0			OS/VS1 RELEASE 5741-SC1-B0 - JECS OS/VS1 RELEASE 1 5741-SC1-B1 - INPUT STREAM CTRL
99 99	STD2-2016-0 STD2-2017-0			OS/VS1 RELEASE 5741-SC1-B2 - OUTPUT STR CTBL OS/VS1 RELEASE 1 5741-SC1-B3 - SYS RESTART
99 99	STD2-2018-0			OS/VS1 RELEASE 5741-SC1-B4 - ALLOCATION
99	STD2-2019-0 STD2-2020-0			OS/VS1 RELEASE 1 5741-SC1-B5 - Q MANAGER OS/VS1 RELEASE 5741-SC1-B6 - INITIATOR
99 99	STD2-2021-0 STD2-2022-0			OS/VS1 RELEASE 1 5741-SC1-B7 - TERMINATION OS/VS1 RELEASE 1 5741-SC1-B8 - COMMANDS
99 99	STD2-2023-0 STD2-2024-0			OS/VS1 RELEASE 1 5741-SC1-B9 - INTERPRETER OS/VS1 RELEASE 5741-SC1-BD - RESTART PROCESS
99 99	STD2-2025-0 STD2-2026-0			OS/VS1 RELEASE 1 5741-SC1-BE - SYST LOG OS/VS1 RELEASE 5741-SC1-BF - WTP
99 99	STD2-2027-0 STD2-2028-0			OS/VS1 RELEASE 5741-SC1-BG - MS1 OS/VS1 RELEASE 5741-SC1-17 - IMCJOBQD
99 99	STD2-2030-0 STD2-2031-0			OS/VS1 RELEASE 1 5741-SC1-C4 - DIDOCS OS/VS1 RELEASE 1 5741-SC1-G0 - GAM
99 99	STD2-2032-0 STD2-2033-0			OS/VS1 RELEASE 1 5741-SC1-07 - GSP OS/VS1 RELEASE 5741-SC1-CE - RMS
99 99	STD2-2034-0 STD2-2038-0	**SSC0-6720	**SSC0-6735	OS/VS1 RELEASE 2 5741-SC1-03 - ASSEMB XF OS/VS1 RELEASE 5741-SC1-CD - OBR/EREP/RDE
99 99	STD2-2041-0 STD2-2042-0			OS/VS1 RELEASE 1 5741-SC1-ii - GTF OS/VS1 RELEASE 1 5741-SC1-12 - HMASPZAP
99 99	STD2-2043-0 STD2-2044-0			OS/VS1 RELEASE 1 5741-SC1-13 - HMDPRDMP OS/VS1 RELEASE 1 5741-SC1-15 - HMDSADMP

99	STD2-2045-0	
99 99	STD2-2046-0 STD2-2047-0	
99	STD2-2048-0	
99 99	STD2-2049-0 STD2-2051-0	
99	STD2-2053-0	
99 99	STD2-2054-0 STD2-2055-0	**SSC0-7480 **SSC0-7360
99 99	STD2-2055-0 STD2-2056-0	**5500-7360
99	STD2-2057-0	**SSC0-6460
99 99	STD2-2058-0 STD2-2059-0	**SSC0-6480
99	STD2-2060-0	
99 99	STD2-2061-0 STD2-2062-0	
99 99	STD2-2062-0	**SSC0-6700
99	STD2-2064-0	**SSC0-7420
99 99	STD2-2067-0 STD2-2068-0	
99	STD2-2069-0	
99 99	STD2-2074-0 STD2-2076-0	**SSC0-7140
99	STD2-2077-0	
99 99	STD2-2078-0 STD2-2079-0	
99	STD2-2079-0	
99	STD2-2081-0	
99 99	STD2-2082-0 STD2-2084-0	
99	STD2-2085-0	
99 99	STD2-2086-0 STD2-2087-0	
99 99	STD2-2088-0	
99	STD2-2089-0	
99 99	STD2-2090-0 STD2-2091-0	
99	STD2-2092-0	
99 99	STD2-2094-0 STD2-2096-0	
99	STD2-2097-0	**SSC0-6220
99 99	STD2-2098-0 STD2-2099-0	
99	STD2-2100-0	
99	STD2-2101-0	
99 99	STD2-2105-0 STD2-2108-0	
99	STD2-2111-1	
	STD2-2111-1 **GT00-0042-0	
99		
99 37 37	**GT00-0042-0 **GT00-0045-0	
99 37	**GT00-0042-0	
99 37 37 34	**GT00-0042-0 **GT00-0045-0 GT00-0118-2	
99 37 37 37 34 37	**GT00-0042-0 **GT00-0045-0 GT00-0118-2 **GT00-0119-0	
99 37 37 34 37 37 32	**GT00-0042-0 **GT00-0045-0 GT00-0118-2 **GT00-0119-0 GT00-0129-2 GT00-0130-2	
99 37 37 34 37 37 37	**GT00-0042-0 **GT00-0045-0 GT00-0118-2 **GT00-0119-0 GT00-0129-2	
99 37 37 34 37 37 32	**GT00-0042-0 **GT00-0045-0 GT00-0118-2 **GT00-0119-0 GT00-0129-2 GT00-0130-2	
99 37 37 34 37 37 32 34 30	**GT00-0042-0 **GT00-0045-0 GT00-0118-2 **GT00-0119-0 GT00-0129-2 GT00-0130-2 GT00-0131-2 GT00-0132-2	
99 37 37 37 37 37 32 34 30 40	**GT00-0042-0 **GT00-0045-0 GT00-0118-2 **GT00-0119-0 GT00-0129-2 GT00-0130-2 GT00-0131-2 GT00-0132-2 GT00-0133-2	
99 37 37 34 37 37 32 34 30	**GT00-0042-0 **GT00-0045-0 GT00-0118-2 **GT00-0119-0 GT00-0129-2 GT00-0130-2 GT00-0131-2 GT00-0132-2	
99 37 37 37 37 37 32 34 30 40	**GT00-0042-0 **GT00-0045-0 GT00-0118-2 **GT00-0119-0 GT00-0129-2 GT00-0130-2 GT00-0131-2 GT00-0132-2 GT00-0133-2	
999 37 34 37 32 34 30 40 34 37	**GT00-0042-0 **GT00-0045-0 GT00-0118-2 **GT00-0119-0 GT00-0129-2 GT00-0130-2 GT00-0131-2 GT00-0132-2 GT00-0133-2 GT00-0134-4 GT00-0135-1	
99 37 37 34 37 37 32 34 30 40 34	**GT00-0042-0 **GT00-0045-0 GT00-0118-2 **GT00-0119-0 GT00-0129-2 GT00-0130-2 GT00-0131-2 GT00-0132-2 GT00-0133-2 GT00-0134-4	
999 37 34 37 32 34 30 40 34 37	**GT00-0042-0 **GT00-0045-0 GT00-0118-2 **GT00-0119-0 GT00-0129-2 GT00-0130-2 GT00-0131-2 GT00-0132-2 GT00-0133-2 GT00-0134-4 GT00-0135-1	
999 37 34 37 37 32 34 30 40 34 37 39 37	**GT00-0042-0 **GT00-0045-0 GT00-0118-2 **GT00-0119-0 GT00-0129-2 GT00-0130-2 GT00-0131-2 GT00-0132-2 GT00-0133-2 GT00-0133-1 GT00-0135-1 GT00-0136-0 GT00-0137-0	
999 37 34 37 32 34 30 40 34 30 40 34 37 39 37 30	**GT00-0042-0 **GT00-0045-0 GT00-0118-2 **GT00-0119-0 GT00-0129-2 GT00-0130-2 GT00-0131-2 GT00-0132-2 GT00-0133-2 GT00-0134-4 GT00-0135-1 GT00-0136-0 GT00-0137-0 ST00-0138-2	
999 37 34 37 37 32 34 30 40 34 37 39 37	**GT00-0042-0 **GT00-0045-0 GT00-0118-2 **GT00-0119-0 GT00-0129-2 GT00-0130-2 GT00-0131-2 GT00-0132-2 GT00-0133-2 GT00-0133-1 GT00-0135-1 GT00-0136-0 GT00-0137-0	
999 37 34 37 32 34 30 40 34 30 40 34 37 39 37 30	**GT00-0042-0 **GT00-0045-0 GT00-0118-2 **GT00-0119-0 GT00-0129-2 GT00-0130-2 GT00-0131-2 GT00-0132-2 GT00-0133-2 GT00-0134-4 GT00-0135-1 GT00-0136-0 GT00-0137-0 ST00-0138-2	
999 37 37 37 37 32 34 30 40 34 30 40 34 37 39 37 30 36 36	**GT00-0042-0 **GT00-0045-0 GT00-0118-2 **GT00-0119-0 GT00-0129-2 GT00-0130-2 GT00-0131-2 GT00-0132-2 GT00-0133-2 GT00-0134-4 GT00-0135-1 GT00-0136-0 GT00-0137-0 ST00-0138-2 GT00-0140-1 GT00-0141-2	
99 37 34 37 32 34 30 40 34 30 34 37 39 37 30 36	**GT00-0042-0 **GT00-0045-0 GT00-0118-2 **GT00-0119-0 GT00-0129-2 GT00-0130-2 GT00-0131-2 GT00-0132-2 GT00-0133-2 GT00-0134-4 GT00-0135-1 GT00-0136-0 GT00-0137-0 ST00-0138-2 GT00-0140-1	**GN24-54 77
999 37 34 377 37 32 34 30 40 34 37 30 37 30 36 36 36 36 40 40	**GT00-0042-0 **GT00-0045-0 GT00-0118-2 **GT00-0119-0 GT00-0129-2 GT00-0130-2 GT00-0131-2 GT00-0132-2 GT00-0133-2 GT00-0134-4 GT00-0135-1 GT00-0136-0 GT00-0137-0 ST00-0138-2 GT00-0140-1 GT00-0144-3 **GT00-0144-3 **GT00-0144-2	**GN24-54 77
99 37 37 37 37 32 34 30 40 34 30 34 37 39 37 30 36 36 36 40 34	**GT00-0042-0 **GT00-0045-0 GT00-0118-2 **GT00-0129-2 GT00-0130-2 GT00-0131-2 GT00-0132-2 GT00-0133-2 GT00-0133-2 GT00-0135-1 GT00-0135-1 GT00-0136-0 GT00-0137-0 ST00-0138-2 GT00-0140-1 GT00-0144-3 **GT00-0144-3 **GT00-0149-3	**GN24-54 77
99 37 34 37 37 37 32 34 30 40 34 37 30 37 30 36 36 36 40 40 40 40	**GT00-0042-0 **GT00-0145-0 GT00-0119-0 GT00-0129-2 GT00-0130-2 GT00-0131-2 GT00-0132-2 GT00-0132-2 GT00-0132-2 GT00-0134-4 GT00-0135-1 GT00-0135-1 GT00-0136-0 GT00-0137-0 ST00-0138-2 GT00-0140-1 GT00-0140-1 GT00-0144-3 **GT00-0148-2 **GT00-0149-3 **GT00-0149-3 **GT00-0150-3	**GN24-54 77
999 37 34 37 37 32 34 30 40 34 30 34 37 30 36 36 40 340 40 340 340 340 340 340 340 340 3	**GT00-0042-0 **GT00-0145-0 GT00-0118-2 **GT00-0129-2 GT00-0130-2 GT00-0131-2 GT00-0132-2 GT00-0133-2 GT00-0133-2 GT00-0135-1 GT00-0135-1 GT00-0136-0 GT00-0137-0 ST00-0138-2 GT00-0140-1 GT00-0140-1 ST00-0144-3 **GT00-0144-3 **GT00-0144-3 **GT00-0149-3 **GT00-0149-3 **GT00-0150-3 **STC0-0151-2	**GN24-54 77
999 37 34 37 32 34 30 40 34 30 40 34 37 30 34 37 30 34 30 40 34 37 30 34 30 40 34 30 34 34 30 34 34 30 34 34 36 36 36 36 36 36 36 36 36 36	**GT00-0042-0 **GT00-0045-0 GT00-0118-2 **GT00-0119-0 GT00-0129-2 GT00-0130-2 GT00-0131-2 GT00-0132-2 GT00-0132-2 GT00-0133-2 GT00-0134-4 GT00-0135-1 GT00-0136-0 GT00-0137-0 ST00-0138-2 GT00-0140-1 GT00-0140-1 GT00-0141-2 **GT00-0144-3 **GT00-0149-3 **GT00-0150-3 **ST00-0152-2 **ST00-0153-3	**GN24-54 7 7
999 37 34 37 37 37 32 34 30 40 34 30 34 37 30 36 36 40 340 340 340 340 340 340 340 340 340	**GT00-0042-0 **GT00-0142-0 GT00-0118-2 **GT00-0119-0 GT00-0129-2 GT00-0130-2 GT00-0131-2 GT00-0132-2 GT00-0133-2 GT00-0135-1 GT00-0135-1 GT00-0135-1 GT00-0136-0 GT00-0137-0 ST00-0138-2 GT00-0140-1 GT00-0140-1 ST00-0144-3 **GT00-0144-3 **GT00-0144-3 **GT00-0149-3 **GT00-0149-3 **GT00-0150-3 **STC0-0151-2 **STC0-0153-3 **GT00-0153-3	**GN24-5477
999 37 34 37 32 34 30 40 34 30 40 34 37 30 34 37 30 34 30 40 34 37 30 34 30 40 34 30 34 34 30 34 34 30 34 34 36 36 36 36 36 36 36 36 36 36	**GT00-0042-0 **GT00-0045-0 GT00-0118-2 **GT00-0119-0 GT00-0129-2 GT00-0130-2 GT00-0131-2 GT00-0132-2 GT00-0132-2 GT00-0133-2 GT00-0134-4 GT00-0135-1 GT00-0136-0 GT00-0137-0 ST00-0138-2 GT00-0140-1 GT00-0140-1 GT00-0141-2 **GT00-0144-3 **GT00-0149-3 **GT00-0150-3 **ST00-0152-2 **ST00-0153-3	**GN24-5477
999 37 34 37 37 32 34 30 40 34 37 30 36 36 40 37 30 36 40 36 340 340 36 340 340 36 340 36 36 36 36 36 37 37 37 37 37 37 37 37 37 37	**GT00-0042-0 **GT00-0142-0 GT00-0118-2 **GT00-0119-0 GT00-0129-2 GT00-0130-2 GT00-0131-2 GT00-0132-2 GT00-0133-2 GT00-0135-1 GT00-0135-1 GT00-0135-1 GT00-0136-0 GT00-0137-0 ST00-0138-2 GT00-0140-1 GT00-0144-3 **GT00-0144-3 **GT00-0144-3 **GT00-0144-3 **GT00-0144-3 **GT00-0144-3 **GT00-0144-3 **GT00-0145-3 **GT00-0150-3 **STC0-0150-3 **STC0-0150-3 **GT00-0150-3	**GN24-5477
997 37 34 377 37 32 34 30 40 34 30 37 30 37 30 36 36 30 30 36 30 30 36 30 30 36 30 30 36 30 30 30 30 30 30 30 30 30 30 30 30 30	**GT00-0042-0 **GT00-0142-0 GT00-0118-2 **GT00-0119-0 GT00-0130-2 GT00-0131-2 GT00-0132-2 GT00-0132-2 GT00-0133-2 GT00-0134-4 GT00-0135-1 GT00-0135-1 GT00-0136-0 GT00-0137-0 ST00-0138-2 GT00-0140-1 GT00-0140-1 GT00-0144-3 **GT00-0144-3 **GT00-0144-3 **GT00-0144-3 **GT00-0144-3 **GT00-0144-3 **GT00-0144-3 **GT00-0144-3 **GT00-0145-3 **GT00-0155-2 **GT00-0155-2 **GT00-0155-3 **GT00-0156-3 **GT00-0158-3	**GN24-5477
997 37 34 377 37 32 34 30 40 34 30 40 37 30 37 30 36 36 30 434 400 304 400 304 400 304 34 36 34 36 34 36 34 36 34 36 36 36 36 37 37 37 37 37 37 37 37 37 37 37 37 37	**GT00-0042-0 **GT00-0142-0 GT00-0118-2 **GT00-0119-0 GT00-0129-2 GT00-0130-2 GT00-0131-2 GT00-0132-2 GT00-0133-2 GT00-0135-1 GT00-0135-1 GT00-0135-1 GT00-0136-0 GT00-0137-0 ST00-0138-2 GT00-0140-1 GT00-0144-3 **GT00-0144-3 **GT00-0144-3 **GT00-0144-3 **GT00-0144-3 **GT00-0144-3 **GT00-0144-3 **GT00-0145-3 **GT00-0150-3 **STC0-0150-3 **STC0-0150-3 **GT00-0150-3	**GN24-5477

99

STD2-2045-0

OS/VS1 RELEASE 1 5741-SC1-16 - HMAPTFLE OS/VS1 RELEASE 1 5741-SC1-06 - OLTEP OS/VS1 RELEASE 1 5741-SC1-06 - OLTEP OS/VS1 RELEASE 5741-SC1-U2 - IEHLIST OS/VS1 RELEASE 5741-SC1-U2 - IEHLIST OS/VS1 RELEASE 1 5741-SC1-D5 - OCR OS/VS1 RELEASE 5741-SC1-UG - IEBTCRIN OS/VS1 RELEASE 1 5741-SC1-09 - CRKPT RESTART OS/VS1 RELEASE 5741-SC1-C7 - FETCH OS/VS1 RELEASE 5741-SC1-C2 - OVERLAY SUPER OS/VS1 RELEASE 5741-SC1-00 - SAM OS/VS1 RELEASE 5741-SC1-D0 -SAM OS/VS1 RELEASE 5741-SC1-D1 - OPEN OS/VS1 RELEASE 5741-SC1-D2 - PAM OPEN/CLOSE EOV OS/VS1 RELEASE 5741-SC1-D4 -DADSM OS/VS1 RELEASE 5741-SC1-D6 - MICR OS/VS1 RELEASE 1 5741-SC1-D7 - DAM OS/VS1 RELEASE 1 5741-SC1-D7 - DAM OS/VS1 RELEASE 1 5741-SC1-D9 - JAM OS/VS1 RELEASE 1 5741-SC1-CA - DASD/ERP OS/VS1 RELEASE 5741-SC1-CA - DASD/ERP OS/VSI RELEASE 1 5741-SC1-05 - LOADER OS/VS1 RELEASE 5741-SC1-DB - JES COMPAT INT OS/VS1 RELEASE 5741-SC1-14 - HMBLIST OS/VS1 RELEASE 1 5741-SC1-10 - IBCDMPRS OS/VS1 RELEASE 1 5741-SC1-I1 - IBCDASDI OS/VS1 RELEASE 1 5741-SC1-I1 - IBCDASDI OS/VS1 RELEASE 5741-SC1-I2 - ICAPRTBL OS/VS1 RELEASE 5741-SC1-U0 - IEHDASDR OS/VS1 RELEASE 5741-SC1-U1 - IEHTOSUP OS/VS1 RELEASE 5741-SC1-U7 - IEHATLAS OS/VS1 RELEASE 5741-SC1-U6 - CRJE OS/VS1 RELEASE 5741-SC1-U6 - IEBCOPY OS/VS1 RELEASE 5741-SC1-U6 - IEBCOPY OS/VS1 RELEASE 5741-SC1-U7 - IEBCENER OS/VS1 RELEASE 5741-SC1-U8 - IEBDPCH OS/VS1 RELEASE 5741-SC1-UA - IEBPTCH OS/VS1 RELEASE 5741-SC1-UK - IEBCOMPR OS/VS1 RELEASE 5741-SC1-UK - IEBCOMPR OS/VS1 RELEASE 5741-SC1-UH - IEBISAM OS/VS1 RELEASE 5741-SC1-U5 - IEBDG OS/VS1 RELEASE 5741-SC1-UC - IEHMOVE OS/VS1 RELEASE 1 5741-SC1-02 - SMF OS/VS1 RELEASE 1 5741-SC1-U3 - IEHPROGM OS/VS1 RELEASE 1 5741-SC1-UD - IEHINITT OS/VS1 RELEASE 1 5741-SC1-UE - IEHISTATR OS/VS1 RELEASE 1 5741-SC1-UE - IEHSTATR OS/VS1 RELEASE 1 5741-SC1-DC - PASSWORD PROTECT OS/VS1 RELEASE 5741-SC1-CC - TAPE ERP/VES OS/VSI RELEASE 1 5741-SCI-DE - RES OS/VSI RELEASE 5741-SCI-DD - 3505/3525 RDR OS/VSI RELEASE 5741-SCI-C8 - NIP OS MACHINE CHECK HANDLER FOR S/370 MODEL 155, 165-PLM (PRIOR EDITION) OS MACHINE CHECK HANDLER FOR S/370 MODELS 135, AND 145 PLM (PRIOR EDITION) OS/VS SYSTEM MANAGEMENT FACILITIES (SMF) OS/360 MACHINE CHECK HANDLER FOR S/370 MODEL 155, 165 PLM OS/VS MESSAGE LIBRARY: SERVICE AIDS AND OLTEP MESSAGES OS/VS1 RELEASE 2.0, 2.6, OS/VS2 RELEASE 1.0, 1.6 OS/VS MESSAGE LIBRARY: UTILITIES MESSAGES OS/VS1 RELEASE 2.0, 2.6 AND VS2 RELEASE 1.6 OS/VS1 SYSTEM GENERATION REFERENCE OS/VS1 RELEASE 2.6 OS/VS DATA MANAGEMENT MACRO INSTRUCTION VS1 RELEASE 1.0, 2.0,2.6 AND VS2 RELEASE 1.0, 1.6 OS/VS MESSAGE LIBRARY: ROUTING AND DESCRIPTOR CODES OS/VS1 RELFASE 2.0, 2.6 OS/VS2 RELFASE 1.0, 1.6 OS/VS1 RELFASE 2.6 OS/VS2 RELFASE 1.0, 1.6 OS/VS1 RELFASE 2.6 OS/VS2 RELFASE 1.6 OS/VS SERVICE AIDS REFERENCE SUMMARY OS/VS2 RELEASE 1.0,1.6 AND OS/VS1 RELEASE 1.0,2.0,2.6 OS/VS2 COMMAND LANGUAGE REFERENCE SUMMARY OS/VS2 RELEASE 1.0,1.6,1.7 OS/VS2 DSS COMMAND LANGUAGE REFERENCE SUMMARY OS/VS2 RELEASE 1.0, 1.6 AND OS/VS1 RELEASE 2.0, 2.6 OS/VS OPEN/CLOSE/EOV LOGIC OS/VS2 RELEASE 1.0, 1.6 OS/VS1 RELEASE 2.0, 2.6 OS/VS JCL SYNTAX REFERENCE SUMMARY OS/VS2 RELEASE 1.0, 1.6 OS/VS1 RELEASE 1.0, 2.0, 2.6 OS/VS JCL SERVICES OS/VS1 RELEASE 1.0,1.6,1.7, OS/VS1 - 1.0,2.0,2.6 OPERATOR'S LIBRARY: OS/VS1 REFERENCE OS/VS1 RELEASE 3.0 OS/VS1 PLANNING & USER GUIDE OS/VS1 RELEASE 3.0 OS/VS MESSAGE LIBRARY VS1 SYSTEM CODES OS/VS1 RELEASE 3.0 OS/VS MESSAGE LIBRARY VS1 SYSTEM CODES OS/VS1 RELEASE 3.0 OS/VS MESSAGE LIBRARY: ROUTING & DESCRIPTOR CODES OS/VS1 **RELEASE 3.0** OS/VS1 SUPERVISOR LOGIC OS/VS1 RELEASE 3.0 OS/VS1 I/O SUPERVISOR LOGIC OS/VS1 RELEASE 3.0 OS/VS1 SYSTEM GENERATION REFERENCE OS/VS1 RELEASE 3.0 OS/VS1 STORAGE ESTIMATES OS/VS1 RELEASE 3.0 OS/VS1 JOB MANAGEMENT LOGIC OS/VS1 RELEASE 3.0 OS/VS1 PLANNING AND USE GUIDE PROG. NO. 5741 OS/VS1 RELEASE 3.1 OS/VS1 STORAGE ESTIMATES PROG. NO. 5741 OS/VS1 RELEASE 3.1 OPERATOR'S LIBRARY: OS/VS1 REFERENCE PROG. NO. 5741 OS/VS1 RELEASE 3.1

40	**GT00-0160-3			OS/VS MESSAGE LIBRARY: VS1 SYSTEM MESSAGES PROG. NO. 5741
40	**GT00-0161-4			OS/VS1 RELEASE 3.1 OS/VS MESSAGE LIBRARY: ROUTING & DESCRIPTOR CODES OS/VS1
36		**SN24-5482		RELEASE 3.1 & OS/VS2 RELEASE 2.0 OS/VS1 SYSTEM DATA AREA COMPONENT NO. 5741 OS/VS1 RELEASE
				3.0,3.1 OS/VS1 SUPERVISOR LOGIC COMPONENT NO. 5741-SC1-C5
36	**ST00-0163-3	++ (NO) - 5 + 01		OS/VS1 RELEASE 3.1
36	**ST00-0164-2	**SN24-5481		OS/VS1 IPL AND NIP LOGIC COMPONENT NOS. 5741-SC1-C8 5741-SC1-C1 OS/VS1 RELEASE 3.0,3.1
36	**ST00-0165-3			OS/VS1 JOB MANAGEMENT LOGIC COMPONENT NUMBERS 5741-SC1-B6, B4,B7,00,C4,BD, OS/VS1 RELEASE 3.0
37 39	**GT00-0166-2 **GT00-0167-1			OS/VS SERVICE AIDS REFERENCE SUMMARY OS/VS2 RELEASE 2.0 OS/VS2 TSO COMMAND LANGUAGE REFERENCE SUMMARY OS/VS2
36	**GT00-0168-0			RELEASE 2.0 DOS/VS POWER & POWER/RJE REFERENCE SUMMARY DOS/VS
30	**GT00-0169-2	**GN33-9160	**GN33-9170	RELEASE 29 & 30 Dos/vs data management guide dos/vs release 29 & 30
34	**GT00-0170-5	**GN33-9175 **GN28-2568	0.000 7210	OS/VS SYSTEM MANAGEMENT FACILITIES OS/VS 2 RELEASE 2.0
		19020-2500		OS/VS1 RELEASE 3.0 & 3.1
34 36	**GT00-0171-3 **GT00-0172-3	**GN24-5492		DOS/VS SYSTEM MANAGEMENT GUIDE DOS/VS RELEASE 30 OS/VS1 PROGRAMMER'S REFERENCE DIGEST OS/VS1 RELEASE 3.0 6
37	**GT00-0173-2	**GN24-5505	**GN24-5491	3.1 OS/VS1 DEBUGGING GUIDE COMPONENT NO. 5741 OS/VS1 RELEASE
32	**GT00-0174-3			3.0,3.1 OS/VS MESSAGE LIBRARY: UTILITIES MESSAGES OS/VS2 RELEASE
34	**GT00-0175-3			2.0 & OS/VS1 RELEASE 3.0 & 3.1 OS/VS2 SYS. PROGRAMMING LIBRARY: SYS. GEN. REF. COMPONENT
31	**GT00-0176-3			NO. 5752-SC1-BH, UX OS/VS2 RELEASE 2.0 OS/VS MESSAGE LIBRARY: LINKAGE EDITOR & LOADER MESSAGES
30	**ST00-0179-2			OS/VS2 RELEASE 2.0 OS/VS1 RELEASE 3.0 & 3.1 OS/VS2 I/O SUPERVISOR LOGIC OS/VS2 RELEASE 2.0
40	**GT00-0180-4			OS/VS MESSAGE LIBRARY: VS1 SYSTEMS CODES COMPONENT NO. 5741 OS/VS1 RELEASE 3.1
30	**ST00-0181-2	**SN35-0011		OS/VS1 CATALOG MANAGEMENT LOGIC PROG. NOS. 5741-SC1-D3, 5742-SC1-D3, OS/VS2 REL. 1.0,1.6,1.7 OS/VS1 RELEASE 2.0,
24	**GT00-0182-4			2.6,3.0,3.1 OS/VS1 SYSM GEN. COMPONENT NO. 5741-SC1-S1 OS/VS1 RELEASE
34				3.1
	**ST00-0183-2 **GT00-0184-3			OS/VS2 CHECKPOINT/RESTART LOGIC OS/VS2 RELEASE 2.0 OS/VS UTILITIES OS/VS2 RELEASE 2.0 & OS/VS1 RELEASE 3.0 &
36	**ST00-0185-2			3.1 OS/VS1 CHECKPOINT/RESTART LOGIC COMPONENT NO. 5741-SC2-09
34	**GT00-0187-2			OS/VS1 RELEASE 3.0,3.1 DOS/VS SYSTEM GENERATION DOS/VS RELEASE 30
99 99	**ST00-5000-2 **ST00-5001-2			IPL 5741-SC1-C1 OS/VS1 MICROFICHE RELEASE 2.6 IOS 5741-SC1-C3 OS/VS1 MICROFICHE RELEASE 2.6
	**ST00-5002-2			SUPERVISOR 5741-SC1-C5 OS/VS1 MICROFICHE RELEASE 2.6
99	ST00-5003-0 **ST00-5004-1			MAPPING MACROS 5741-SC1-01 OS/VS1 MICROFICHE RELEASE 2.6 INDEX OS/VS1 MICROFICHE RELEASE 2.6
	**ST00-5005-2			SCHEDULER - SMF 5741-SC1-00 OS/VS1 MICROFICHE RELEASE 2.6
	**ST00-5006-2			UNIT/RCD/ERP 5741-SC1-CB OS/VS1 MICROFICHE RELEASE 2.6
	**ST00-5007-2 **ST00-5008-2			JECS 5741-SC1-B0 OS/VS1 MICROFICHE RELEASE 2.6 I/P STREAM CTL 5741-SC1-B1 OS/VS1 MICROFICHE RELEASE 2.6
99	**ST00-5009-2			O/P STREAM CTL 5741-SC1-B2 OS/VS1 MICROFICHE RELEASE 2.6
	**ST00-5010-2 **ST00-5011-2			SYSTEM RESTART 5741-SC1-B3 OS/VS1 MICROFICHE RELEASE 2.6 ALLOCATION 5741-SC1-B4 OS/VS1 MICROFICHE RELEASE 2.6
99	**ST00-5012-2			SWADS MANAGER 5741-SC1-B5 OS/VS1 MICROFICHE RELEASE 2.6
	**ST00-5013-2			INITIATOR 5741-SC1-B6 OS/VS1 MICROFICHE RELEASE 2.6
	**ST00-5014-2 **ST00-5015-2			TERMINATION 5741-SC1-B7 OS/VS1 MICROFICHE RELEASE 2.6 COMMANDS 5741-SC1-B8 OS/VS1 MICROFICHE RELEASE 2.6
	**ST00-5016-2			INTERPRETER 5741-SC1-B9 OS/VS1 MICROFICHE RELEASE 2.6
99	**ST00-5017-2			RESTART RDR/DSDR PROCESSING 5741-SC1-BD OS/VS1 MICROFICHE RELEASE 2.6
99	**ST00-5018-2			SYSTEM LOG 5741-SC1-BE OS/VS1 MICROFICHE RELEASE 2.6
	**ST00-5019-1			WTP 5741-SC1-BF OS/VS1 MICROFICHE RELEASE 2.6
	**ST00-5020-2 **ST00-5021-2			MSI 5741-SC1-BG OS/VS1 MICROFICHE RELEASE 2.6 IMC JOBOD 5741-SC1-17 OS/VS1 MICROFICHE RELEASE 2.6
	**ST00-5022-2			DIDOCS 5741-SC1-C4 OS/VS1 MICROFICHE RELEASE 2.6
99				GAM 5741-SC1-G0 OS/VS1 MICROFICHE RELEASE 2.6
99 99	**ST00-5024-2 **ST00-5025-2			GSP 5741-SC1-07 OS/VS1 MICROFICHE RELEASE 2.6 RMS 5741-SC1-CE OS/VS1 MICROFICHE RELEASE 2.6
99				SYSTEM ASSEMBLER 5741-SC1-03 OS/VS1 MICROFICHE RELEASE 2.6
99				ORB/EREP/RDE 5741-SC1-CD OS/VS1 MICROFICHE RELEASE 2.6
99 99				GTF 5741-SC1-11 OS/VS1 MICROFICHE RELEASE 2.6 HMASPZAP 5741-SC1-12 OS/VS1 MICROFICHE RELEASE 2.6
	**ST00-5030-2			HMDPRDMP 5741-SC1-13 OS/VS1 MICROFICHE RELEASE 2.6
	**ST00-5031-2			HMDSADMP 5741-SC1-15 OS/VS1 MICROFICHE RELEASE 2.6
	**ST00-5032-2 **ST00-5033-2			HMAPTFLE 5741-SC1-16 OS/VS1 MICROFICHE RELEASE 2.6 OLTEP 5741-SC1-06 OS/VS1 MICROFICHE RELEASE 2.6
99	**ST00-5034-2			IEHLIST 5741-SC1-U2 OS/VS1 MICROFICHE RELEASE 2.6
99				BTAM 5741-SC1-20 OS/VS1 MICROFICHE RELEASE 2.6
99 99	**ST00-5036-1 **ST00-5038-2			OCR 5741-SC1-D5 OS/VS1 MICROFICHE RELEASE 2.6 CHK/RSTRT 5741-SC1-09 OS/VS1 MICROFICHE RELEASE 2.6
99				FETCH 5741-SC1-C7 OS/VS1 MICROFICHE RELEASE 2.6
99				OVERLAY SUPERVISOR 5741-SC1-C2 OS/VS1 MICROFICHE RELEASE 2.6
99 99				SAM 5741-SC1-D0 OS/VS1 MICROFICHE RELEASE 2.6 OPEN/CLOSE/DOV 5741-SC1-D1 OS/VS1 MICROFICHE RELEASE 2.6
99	**ST00-5043-2			PAM 5741-SC1-D2 OS/VS1 MICROFICHE RELEASE 2.6
	**ST00-5044-2			DADSM 5741-SC1-D4 OS/VS1 MICROFICHE RELEASE 2.6
	**ST00-5045-2 **ST00-5046-2			MICR 5741-SC1-D6 OS/VS1 MICROFICHE RELEASE 2.6 DAM 5741-SC1-D7 OS/VS1 MICROFICHE RELEASE 2.6

99	**ST00-5047-2	
99	**ST00~5048-2	
99	**ST00-5049-1	
99	**ST00-5050-2	
99	**ST00-5051-2	
99	**ST00-5052-2	
99	**ST00-5053-2	
99	**ST00-5054-1	
99	**ST00-5055-1	
99	**ST00-5056-2	
99	**ST00-5057-1	
99	**ST00-5058-2	
99	**ST00-5059-2	
99	**ST00-5060-2	
99	**ST00-5061-2	
99	**ST00-5062-2	
99	**ST00-5063-2	
99	**ST00-5064-2	
99	**ST00-5065-2	
99	**ST00-5066-2	
99	**ST00-5067-1	
99	**ST00-5068-2	
99	**ST00-5069-2	
99	**ST00-5070-1	
99	**ST00-5072-2	
99	**ST00-5073-1	
99	ST00-5074-0	
	5100 5074 0	
99	ST00-5075-0	
99	**ST00-5076-1	
,,		
99	ST00-5077-0	
,,,	5100-5077-0	
99	**ST00-5078-1	
	**ST00-5078-1 ST00-5080-0	
99	ST00-5081-0	
99		*******
99	ST00-5082-0	**SSC0-7595
99	**ST00-5100-3	
99	**ST00-5101-3	
99	**ST00-5102-1	
99	**ST00-5103-2	
99	**ST00-5104-3	
99	**ST00-5105-3	
99	**ST00-5106-3	
99	**ST00-5107-3	
99	**ST00-5108-3	
99	**ST00-5109-3	
99	**ST00-5110-3	
99	**ST00-5111-3	
99	**ST00-5112-3	
99	**ST00-5113-3	
99	**ST00-5114-3	
99	**ST00-5115-3	
99	**ST00-5116-3	
99	**ST00-5117-3	
99	**ST00-5118-2	
99	**ST00-5119-3	
99	**ST00-5120-3	
99	**ST00-5121-3	
99	**ST00-5122-3	**SSC0-6741
99	**ST00-5123-3	
99	**ST00-5124-3	
99	**ST00-5125-3	
99	**ST00-5126-3	
99	**ST00-5127-3	
99	**ST00-5128-3	
99 99	**ST00-5128-3 **ST00-5129-3	
99 99 99	**ST00-5128-3 **ST00-5129-3 **ST00-5130-3	
99 99 99 99	**ST00-5128-3 **ST00-5129-3 **ST00-5130-3 **ST00-5131-2	
99 99 99 99 99	**ST00-5128-3 **ST00-5129-3 **ST00-5130-3 **ST00-5131-2 **ST00-5132-3	
99 99 99 99 99 99	**ST00-5128-3 **ST00-5129-3 **ST00-5130-3 **ST00-5131-2 **ST00-5132-3 **ST00-5133-3	
99 99 99 99 99 99 99	**ST00-5128-3 **ST00-5129-3 **ST00-5130-3 **ST00-5131-2 **ST00-5132-3 **ST00-5133-3 **ST00-5134-3	
99 99 99 99 99 99 99 99	**ST00-5128-3 **ST00-5129-3 **ST00-5130-3 **ST00-5131-2 **ST00-5132-3 **ST00-5133-3 **ST00-5134-3 **ST00-5135-3	
99 99 99 99 99 99 99 99	**ST00-5128-3 **ST00-5129-3 **ST00-5130-3 **ST00-5131-2 **ST00-5132-3 **ST00-5133-3 **ST00-5134-3 **ST00-5135-3 **ST00-5136-3	
99 99 99 99 99 99 99 99 99	**\$T00-5128-3 **\$T00-5130-3 **\$T00-5130-3 **\$T00-5131-2 **\$T00-5131-3 **\$T00-5133-3 **\$T00-5134-3 **\$T00-5135-3 **\$T00-5136-3 **\$T00-5137-3	
99 99 99 99 99 99 99 99 99	**ST00-5128-3 **ST00-5129-3 **ST00-5130-3 **ST00-5131-2 **ST00-5132-3 **ST00-5133-3 **ST00-5134-3 **ST00-5135-3 **ST00-5136-3 **ST00-5137-3	
99 99 99 99 99 99 99 99 99 99	**ST00-5128-3 **ST00-5129-3 **ST00-5130-3 **ST00-5131-2 **ST00-5132-3 **ST00-5134-3 **ST00-5134-3 **ST00-5136-3 **ST00-5136-3 **ST00-5138-3	
99 99 99 99 99 99 99 99 99 99 99	**\$T00-5128-3 **\$T00-5130-3 **\$T00-5131-2 **\$T00-5131-2 **\$T00-5133-3 **\$T00-5134-3 **\$T00-5134-3 **\$T00-5136-3 **\$T00-5137-3 **\$T00-5138-3 **\$T00-5139-3 **\$T00-5139-3	
99 99 99 99 99 99 99 99 99 99 99	**ST00-5128-3 **ST00-5129-3 **ST00-5130-3 **ST00-5131-2 **ST00-5132-3 **ST00-5134-3 **ST00-5134-3 **ST00-5136-3 **ST00-5138-3 **ST00-5139-3 **ST00-5140-3 **ST00-5141-3	
99 99 99 99 99 99 99 99 99 99 99 99	**ST00-5128-3 **ST00-5129-3 **ST00-5131-2 **ST00-5131-2 **ST00-5133-3 **ST00-5134-3 **ST00-5136-3 **ST00-5136-3 **ST00-5138-3 **ST00-5139-3 **ST00-5140-3 **ST00-5142-3	
99 99 99 99 99 99 99 99 99 99 99 99	** \$T00-5128-3 ** \$T00-5120-3 ** \$T00-5130-3 ** \$T00-5131-2 ** \$T00-5131-2 ** \$T00-5133-3 ** \$T00-5134-3 ** \$T00-5136-3 ** \$T00-5137-3 ** \$T00-5137-3 ** \$T00-5139-3 ** \$T00-5140-3 ** \$T00-5141-3 ** \$T00-5142-3	
99 99 99 99 99 99 99 99 99 99 99 99 99	**ST00-5128-3 **ST00-5129-3 **ST00-5131-2 **ST00-5131-2 **ST00-5133-3 **ST00-5134-3 **ST00-5134-3 **ST00-5136-3 **ST00-5138-3 **ST00-5139-3 **ST00-5139-3 **ST00-5140-3 **ST00-5144-3	
99 99 99 99 99 99 99 99 99 99 99 99 99	**ST00-5128-3 **ST00-5129-3 **ST00-5130-3 **ST00-5131-2 **ST00-5132-3 **ST00-5134-3 **ST00-5134-3 **ST00-5136-3 **ST00-5138-3 **ST00-5138-3 **ST00-5139-3 **ST00-5140-3 **ST00-5141-3 **ST00-5142-3 **ST00-5144-3	
99 99 99 99 99 99 99 99 99 99 99 99 99	** \$T00-5128-3 ** \$T00-5130-3 ** \$T00-5131-2 ** \$T00-5131-2 ** \$T00-5131-3 ** \$T00-5134-3 ** \$T00-5134-3 ** \$T00-5136-3 ** \$T00-5137-3 ** \$T00-5137-3 ** \$T00-5138-3 ** \$T00-5140-3 ** \$T00-5144-3 ** \$T00-5144-3 ** \$T00-5144-3	
99 99 99 99 99 99 99 99 99 99 99 99 99	** \$T00-5128-3 ** \$T00-5129-3 ** \$T00-5130-3 ** \$T00-5131-2 ** \$T00-5133-3 ** \$T00-5134-3 ** \$T00-5134-3 ** \$T00-5136-3 ** \$T00-5136-3 ** \$T00-5138-3 ** \$T00-5138-3 ** \$T00-5140-3 ** \$T00-5142-3 ** \$T00-5144-3 ** \$T00-5144-3 ** \$T00-5144-3 ** \$T00-5146-3 ** \$T00-5147-2	
99 99 99 99 99 99 99 99 99 99 99 99 99	**ST00-5128-3 **ST00-5129-3 **ST00-5130-3 **ST00-5131-2 **ST00-5132-3 **ST00-5132-3 **ST00-5134-3 **ST00-5136-3 **ST00-5136-3 **ST00-5138-3 **ST00-5138-3 **ST00-5140-3 **ST00-5142-3 **ST00-5144-3 **ST00-5144-3 **ST00-5144-3 **ST00-5144-3 **ST00-5144-3 **ST00-5144-3 **ST00-5144-3 **ST00-5144-3 **ST00-5144-3 **ST00-5144-3	
99 99 99 99 99 99 99 99 99 99 99 99 99	** \$T00-5128-3 ** \$T00-5130-3 ** \$T00-5131-2 ** \$T00-5131-2 ** \$T00-5131-3 ** \$T00-5134-3 ** \$T00-5134-3 ** \$T00-5136-3 ** \$T00-5136-3 ** \$T00-5138-3 ** \$T00-5140-3 ** \$T00-5140-3 ** \$T00-5141-3 ** \$T00-5144-3 ** \$T00-5144-3 ** \$T00-5144-3 ** \$T00-5144-3 ** \$T00-5144-3 ** \$T00-5144-3 ** \$T00-5144-3 ** \$T00-5144-3 ** \$T00-5144-3	
99 99 99 99 99 99 99 99 99 99 99 99 99	** \$T00-5128-3 ** \$T00-5129-3 ** \$T00-5130-3 ** \$T00-5131-2 ** \$T00-5133-3 ** \$T00-5133-3 ** \$T00-5134-3 ** \$T00-5136-3 ** \$T00-5136-3 ** \$T00-5138-3 ** \$T00-5138-3 ** \$T00-5140-3 ** \$T00-5141-3 ** \$T00-5142-3 ** \$T00-5144-3 ** \$T00-5144-3	
99 99 99 99 99 99 99 99 99 99 99 99 99	**ST00-5128-3 **ST00-5129-3 **ST00-5130-3 **ST00-5131-2 **ST00-5132-3 **ST00-5133-3 **ST00-5134-3 **ST00-5136-3 **ST00-5136-3 **ST00-5138-3 **ST00-5138-3 **ST00-5138-3 **ST00-5141-3 **ST00-5142-3 **ST00-5143-2 **ST00-5144-3 **ST00-5146-3 **ST00-5146-3 **ST00-5146-3 **ST00-5146-3 **ST00-5146-3 **ST00-5146-3 **ST00-5146-3	
99 99 99 99 99 99 99 99 99 99 99 99 99	** \$T00-5128-3 ** \$T00-5130-3 ** \$T00-5131-2 ** \$T00-5131-2 ** \$T00-5131-3 ** \$T00-5133-3 ** \$T00-5134-3 ** \$T00-5134-3 ** \$T00-5136-3 ** \$T00-5137-3 ** \$T00-5137-3 ** \$T00-5140-3 ** \$T00-5140-3 ** \$T00-5144-3 ** \$T00-5144-3 ** \$T00-5144-3 ** \$T00-5146-3 ** \$T00-5146-3	
99 99 99 99 99 99 99 99 99 99 99 99 99	** \$T00-5128-3 ** \$T00-5130-3 ** \$T00-5130-3 ** \$T00-5131-2 ** \$T00-5131-2 ** \$T00-5133-3 ** \$T00-5134-3 ** \$T00-5136-3 ** \$T00-5136-3 ** \$T00-5138-3 ** \$T00-5138-3 ** \$T00-5140-3 ** \$T00-5144-3 ** \$T00-5145-3 ** \$T00-5152-3 ** \$T00-5152-3	
99 99 99 99 99 99 99 99 99 99 99 99 99	** \$T00-5128-3 ** \$T00-5130-3 ** \$T00-5131-2 ** \$T00-5131-2 ** \$T00-5131-3 ** \$T00-5133-3 ** \$T00-5134-3 ** \$T00-5134-3 ** \$T00-5136-3 ** \$T00-5137-3 ** \$T00-5137-3 ** \$T00-5140-3 ** \$T00-5140-3 ** \$T00-5144-3 ** \$T00-5144-3 ** \$T00-5144-3 ** \$T00-5146-3 ** \$T00-5146-3	

ISAM 5741-SC1-D8 OS/VS1 MICROFICHE RELEASE 2.6 JAM 5741-SC1-D9 OS/VS1 MICROFICHE RELEASE 2.6 DASD-ERP - 5741-SC1-CA OS/VS1 MICROFICHE RELEASE 2.6 LINKAGE EDITOR 5741-SC1-04 OS/VS1 MICROFICHE RELEASE 2.6 LOADER 5741-SC1-05 OS/VS1 MICROFICHE RELEASE 2.6 JESCOMPATINT 5741-SC1-DB OS/VS1 MICROFICHE RELEASE 2.6 HMBLIST 5741-SC1-14 OS/VS1 MICROFICHE RELEASE HMBLIST 5741-SC1-14 OS/VS1 MICROFICHE RELEASE 2.6 IBCDMPRS 5741-SC1-10 OS/VS1 MICROFICHE RELEASE 2.6 IEMDASDR 5741-SC1-10 OS/VS1 MICROFICHE RELEASE 2.6 IEMDASDR 5741-SC1-00 OS/VS1 MICROFICHE RELEASE 2.6 IEHATLAS 5741-SC1-04 OS/VS1 MICROFICHE RELEASE 3.0 CRJE 5741-SC1-04 OS/VS1 MICROFICHE RELEASE 3.0 IEBCOPY 5741-SC1-U6 OS/VS1 MICROFICHE RELEASE 2.6 IEBGENER 5741-SC1-U7 OS/VS1 MICROFICHE RELEASE 2.6 IEBUPDTE 5741-SC1-U8 OS/VS1 MICROFICHE RELEASE 2.6 IEBPTCH 5741-SC1-UA OS/VS1 MICROFICHE RELEASE 2.6 IEBCOMPR 5741-SC1-UK OS/VS1 MICROFICHE RELEASE 2.6 IEBISAM 5741-SC1-UH OS/VS1 MICROFICHE RELEASE 2.6 IEBDG 5741-SC1-UJ OS/VS1 MICROFICHE RELEASE 2.6 IEHMOVE 5741-SC1-UC OS/VS1 MICROFICHE RELEASE 2.6 SMF 5741-SC1-02 OS/VS1 MICROFICHE RELEASE 2.6 IEHPROGM 5741-SC1-U3 OS/VS1 MICROFICHE RELEASE 2.6 IEHINITT 5741-SC1-UD OS/VS1 MICROFICHE RELEASE 2.6 IEHSTATR 5741-SC1-UE OS/VS1 MICROFICHE RELEASE 2.6 TAPE ERP/VES 5741-SC1-CC OS/VS1 MICROFICHE RELEASE 2.6 RES 5741-SC1-BB OS/VS1 MICROFICHE RELEASE 2.6 HMDPRDMP EDIT 5741-SC1-18 OS/VS1 MICROFICHE RELEASE 2.0 & 2.6 RES ACCT. FACILITY 5741-SC1-BC OS/VS1 MICROFICHE RELEASE 2.6 3505/3525 RDR/PCH - 5741-SC1-DD OS/VS1 MICROFICHE RELEASE 2 6 EX F/P SIMULATOR 5741-SC1-CP OS/VS1 MICROFICHE RELEASE 2.0 & 2.6 NIP 5741-SC1-C8 OS/VS1 MICROFICHE RELEASE 2.6 IDCAMS 5741-SC1-C8 OS/VS1 MICROFICHE RELEASE 2.6 STATUS 5741-SC1-DL OS/VS1 MICROFICHE RELEASE 2.6 VSAM 5741-SCI-DE MICROFICHE OS/VSI RELEASE 2.6 IOS 5741-SCI-C3 OS/VSI MICROFICHE RELEASE 3.0 SUPERVISOR 5741-SCI-C5 OS/VSI MICROFICHE RELEASE 3.0 MAPPING MACROS 5741-SCI-OI OS/VSI MICROFICHE RELEASE 3.0 INDEX OS/VSI MICROFICHE RELEASE 3.0 INDEX OS/VSI MICROFICHE RELEASE 3.0 SCHEDULER - SMF 5741-SC1-00 OS/VSI MICROFICHE RELEASE 3.0 UNIT/RCD/ERP 5741-SC1-CB OS/VSI MICROFICHE RELEASE 3.0 JECS 5741-SC1-B0 OS/VSI MICROFICHE RELEASE 3.0 I/P STREAM CTL 5741-SC1-B1 OS/VSI MICROFICHE RELEASE 3.0 O/P STREAM CTL 5741-SC1-B2 OS/VSI MICROFICHE RELEASE 3.0 SYSTEM RESTART 5741-SC1-B3 OS/VSI MICROFICHE RELEASE 3.0 ALLOCATION 5741-SC1-B4 OS/VS1 MICROFICHE RELEASE 3.0 SWADS MANAGER 5741-SC1-B5 OS/VS1 MICROFICHE RELEASE 3.0 INITIATION 5741-SC1-B6 OS/VS1 MICROFICHE RELEASE 3.0 TERMINATION 5741-SC1-B7 OS/VS1 MICROFICHE RELEASE 3.0 COMMANDS 5741-SC1-B8 OS/VS1 MICROFICHE RELEASE 3.0 INTERPRETER 5741-SC1-B9 OS/VS1 MICROFICHE RELEASE 3.0 RESTART RDR/DSDR PROCESSING 5741-SC1-BD OS/VS1 MICROFICHE RELEASE 3.0 SYSTEM LOG 5741-SC1-BE OS/VS1 MICROFICHE RELEASE 3.0 WTP 5741-SC1-BF OS/VS1 MICROFICHE RELEASE 3.0 DIDOCS 5741-SC1-C4 OS/VS1 MICROFICHE RELEASE 2.6 GAM 5741-SC1-GO OS/VS1 MICROFICHE RELEASE 3.0 GSP 5741-SC1-07 OS/VS1 MICROFICHE RELEASE 3.0 RMS 5741-SC1-CE OS/VS1 MICROFICHE RELEASE 3.0 SYSTEM ASSEMBLER 5741-SC1-03 OS/VS1 MICROFICHE RELEASE 3.0 ORB/EREP/RDE 5741-SC1-CD OS/VS1 MICROFICHE RELEASE 3.0 GTF 5741-SC1-11 OS/VS1 MICROFICHE RELEASE 3.0 HMASPZAP 5741-SC1-12 OS/VS1 MICROFICHE RELEASE 3.0 HMDPRDMP 5741-SC1-13 OS/VS1 MICROFICHE RELEASE 3.0 OLTEP 5741-SC1-06 OS/VS1 MICROFICHE RELEASE 3.0 BEAM 5741-SC1-U2 OS/VS1 MICROFICHE RELEASE 3.0 BTAM 5741-SC1-20 OS/VS1 MICROFICHE RELEASE 3.0 OCR 5741-SC1-D5 OS/VS1 MICROFICHE RELEASE 3.0 CHK/RSTRT 5741-SC1-09 OS/VS1 MICROFICHE RELEASE 3.0 FETCH 5741-SC1-C7 OS/VS1 MICROFICHE RELEASE 3.0 OVERLAY SUPERVISOR 5741-SC1-C2 OS/VS1 MICROFICHE RELEASE 3.0 SAM 5741-SC1-D0 OS/VS1 MICROFICHE RELEASE 3.0 OPEN/CLOSE/EOV 5741-SC1-D1 OS/VS1 MICROFICHE RELEASE 3.0 PAM 5741-SC1-D2 OS/VS1 MICROFICHE RELEASE 3.0 DADSM 5741-SC1-D4 OS/VS1 MICROFICHE RELEASE 3.0 MICR 5741-SC1-D6 OS/VS1 MICROFICHE RELEASE 3.0 DAM 5741-SC1-D7 OS/VS1 MICROFICHE RELEASE 3.0 DAM 5741-SC1-D/ 05/VS1 MICROFICHE RELEASE 3.0 JAM 5741-SC1-D8 05/VS1 MICROFICHE RELEASE 3.0 JAM 5741-SC1-D8 05/VS1 MICROFICHE RELEASE 3.0 DASD-ERP - 5741-SC1-C4 05/VS1 MICROFICHE RELEASE 3.0 LINKAGE EDITOR 5741-SC1-04 05/VS1 MICROFICHE RELEASE 3.0 LOADER 5741-SC1-05 05/VS1 MICROFICHE RELEASE 3.0 LOADER 5741-SC1-05 OS/VS1 MICROFICHE RELEASE 3.0 JESCOMPATINT 5741-SC1-DB OS/VS1 MICROFICHE RELEASE 3.0 HMBLIST 5741-SC1-14 OS/VS1 MICROFICHE RELEASE 3.0 IBC DMPRS 5741-SC1-I0 OS/VS1 MICROFICHE RELEASE 3.0 IBCDASDI 5741-SC1-I0 OS/VS1 MICROFICHE RELEASE 3.0 IEMDASDR 5741-SC1-UF OS/VS1 MICROFICHE RELEASE 3.0 IEHDATLAS 5741-SC1-UF OS/VS1 MICROFICHE RELEASE 3.0 CRJE 5741-SC1-0A OS/VS1 MICROFICHE RELEASE 3.0 IEBCOPY 5741-SC1-U6 OS/VS1 MICROFICHE RELEASE 3.0 IEBGENER 5741-SC1-U7 OS/VS1 MICROFICHE RELEASE 3.0

99			
			IEBUPDTE 5741-SC1-U8 OS/VS1 MICROFICHE RELEASE 3.0
99	**ST00-5156-3		IEBPTCH 5741-SC1-UA OS/VS1 MICROFICHE RELEASE 3.0
99	**ST00-5157-3		IEBCOMPR 5741-SC1-UK OS/VS1 MICROFICHE RELEASE 3.0
	**ST00-5158-3		IERISAM 5741-SC1-UH OS/VS1 MICROFICHE RELEASE 3.0
	**ST00-5159-3		IEBDG 5741-SCI-UJ OS/VS1 MICROFICHE RELEASE 3.0
99			IEHMOVE 5741-SCI-UC OS/VS1 MICROFICHE RELEASE
99	**ST00-5161-3		IEHPROGM 5741-SC1-U3 OS/VS1 MICROFICHE RELEASE 3.6
99	**ST00-5162-3		IEHINITT 5741-SC1-UD OS/VS1 MICROFICHE RELEASE 3.0
99	**ST00-5163-2		IEHSTATR 5741-SC1-UE OS/VS1 MICROFICHE RELEASE 3.0
	**ST00-5164-3		CATALOG 5741-SC1-D3 OS/VS1 MICROFICHE RELEASE 3.0
99			PASSWORD PROTECT 5741-SC1-DC OS/VS1 MICROFICHE RELEASE
,,			
99	**ST00-5166-3		TAPE ERP/VES 5741-SC1-CC OS/VS1 MICROFICHE RELEASE 3.0
99	ST00-5167-0		IEBEDIT 5741-SC1-U9 OS/VS1 MICROFICHE RELEASE 2.6 & 3.0
99	**ST00-5168-2		RES 5741-SC1-BB OS/VS1 MICROFICHE RELEASE 3.0
99	**ST00-5169-2		HMDPRDMP EDIT 5741-SC1-18 OS/VS1 MICROFICHE RELEASE 3.0
	**ST00-5170-1		RES ACCT. FACILITY 5741-SC1-BC OS/VS1 MICROFICHE RELEASE
	**ST00-5171-2		3505/3525 RDR/PCH 5741-SC1-DD 05/VS1 MICROFICHE RELEASE 3
	**ST00-5172-2		NIP 5741-SC1-C8 OS/VS1 MICROFICHE RELEASE 3.0
	**ST00-5173-1	_	IDCAMS 5741-SC1-DK OS/VS1 MICROFICHE RELEASE 3.0
99	ST00-5174-0	**SSC0-7615	3890 - DOC PROC 5741-SC1-DF OS/VS1 MICROFICHE RELEASE 3.0
99	ST00-5175-0		3886 OCR 5741-SC1-DL OS/VS1 MICROFICHE RELEASE 3.0
99	**ST00-5176-1		STATUS 5741-SC1-DL MICROFICHE OS/VS1 RELEASE 3.0
99	**ST00-5177-1		VSAM 5741-SC1-DE MICROFICHE OS/VS1 RELEASE 3.0
éé	**ST00-5178-1		DSS 5741-SC1-10 MICROFICHE OS/VS1 RELEASE 3.0
99			
	ST00-5179-0		POWER WARNING ICR 5741-SC1-0E MICROFICHE OS/VS1 RELEASE 3
99	ST00-5180-0		ISSP 5741-SC1-BK MICROFICHE OS/VS1 RELEASE 3.0
99	ST00-5181-0	**SSC0-7553	TCAM 5 5741-SC1-21 MICROFICHE OS/VS1 RELEASE 3.0
99	ST00-5182-0		(IMCOSJQD) 5741-SC1-19 MICROFICHE OS/VS1 RELEASE 3.0
99	ST00-5184-0		JOB LIST MGR 5741-SC1-BJ MICROFICHE OS/VS1 RELEASE 3.0
- 99	**ST00-5200-3		IPL COMPONENT 5741-SCI-CI OS/VSI RELEASE 3.1
		** 5500-7301	
	**ST00-5201-4	**SSC0-7381	IOS COMPONENT NO. 5741-SC1-C3 OS/VS1 RELEASE 3.1
	**ST00-5202-4		SUPERVISOR COMPONENT NO. 5741-SC1-C5 OS/VS1 RELEASE 3.1
	**ST00-5203		MAPPING MACROS COMPONENT NO. 5741-SC1-01 OS/VS1 RELEASE 3
99	**ST00-5204-4		SCHEDULER SMF COMPONENT NO. 5741-SC1-00 OS/VS1 RELEASE 3.3
99	**ST00-5205-4	**SSC0-6922	JECS COMPONENT NO. 5741-SC1-B0 OS/VS1 RELEASE 3.1
99	**ST00-5206-4	**SSC0-6942	INPUT STREAM CTL COMPONENT NO. 5741-SC1-B1 OS/VS1 RELEASE
	5100 5200 .	0000 0712	3.1
00	********		
99	**ST00-5207-4		OUTPUT STREAM CTL COMPONENT NO. 5741-SC1-B2 OS/VS1 RELEAS
			3.1
99	**ST00-5208-4		SYSTEM RESTART COMPONENT NO. 5741-SC1-B3 OS/VS1 RELEASE
			3.1
99	**ST00-5209-4	**SSC0-7002	ALLOCATION COMPONENT NO. 5741-SC1-B4 OS/VS1 RELEASE 3.1
99	**ST00-5210-4		QUEUE MGR. SWADS COMPONENT NO. 5741-SC1-B5 OS/VS1 RELEASE
	0100 0110 1		3.1

	**ST00-5211-4		INITIATOR COMPONENT NO. 5741-SC1-B6 OS/VS1 RELEASE 3.1
99	**ST00-5212-4	**SSC0-7062	TERMINATION COMPONENT NO. 5741-SC1-B7 OS/VS1 RELEASE 3.1
99	**ST00-5213-4		COMMANDS COMPONENT NO. 5741-SC1-B8 OS/VS1 RELEASE 3.1
99	**ST00-5214-4		INTERPRETER COMPONENT NO. 5741-SC1-B9 OS/VS1 RELEASE 3.1
99	**ST00-5215-4		RESTART RDR/DASDR PROCESS COMPONENT NO. 5741-SC1-BD
			OS/VS1 RELEASE 3.1
~ ~	++0000 501()		
99	**ST00-5216-3		WTP COMPONENT NO. 5741-SC2-BF OS/VS1 RELEASE 3.1
99	**ST00-5217-3		MSI COMPONENT NO. 5741-SC1-BG OS/VS1 RELEASE 3.1
99	**ST00-5218-4		HMASPZAP COMPONENT NO. 5741-SC1-12 OS/VS1 RELEASE 3.1
99	**ST00-5219-3	**SSC0-6561	OCR COMPONENT NO. 5741-SC1-D5 OS/VS1 RELEASE 3.1
99	**ST00-5220-2		IEBTCRIN COMPONENT NO. 5741-SC1-UG OS/VS1 RELEASE 3.1
99	**ST00-5221-4		CHK/RSTRT COMPONENT NO. 5741-SC1-09 OS/VS1 RELEASE 3.1
99	**ST00-5222-4		FETCH COMPONENT NO. 5741-SC1-C7 OS/VS1 RELEASE 3.1
99	**ST00-5223-4		PAM COMPONENT NO. 5741-SC1-D2 OS/VS1 RELEASE 3.1

99	**ST00-5224-4	**SSC0-6021	LINK EDITOR COMPONENT NO. 5741-SC1-04 OS/VS1 RELEASE 3.1
	**ST00-5225-3		
99	**ST00-5226-3		IBCDMPRS COMPONENT NO. 5741-SC1-IO OS/VS1 RELEASE 3.1
99			IBCDMPRS COMPONENT NO. 5741-SC1-IO OS/VS1 RELEASE 3.1 IBCDASDI COMPONENT NO. 5741-SC1-II OS/VS1 RELEASE 3.1
99	**ST00-5229-3		IBCDASDI COMPONENT NO. 5741-SC1-II OS/VS1 RELEASE 3.1
	**ST00-5229-3 **ST00-5230-2		IBCDASDI COMPONENT NO. 5741-SC1-II OS/VS1 RELEASE 3.1 IEHSTATR COMPONENT NO. 5741-SC1-UE OS/VS1 RELEASE 3.1
	**ST00-5229-3 **ST00-5230-2		IBCDASDI COMPONENT NO. 5741-SC1-II OS/VS1 RELEASE 3.1 IEHSTATR COMPONENT NO. 5741-SC1-UE OS/VS1 RELEASE 3.1 PASSWORD PROTECT COMPONENT NO. 5741-SC1-DC OS/VS1 RELEASE
	**ST00-5230-2		IBCDASDI COMPONENT NO. 5741-SC1-II OS/VS1 RELEASE 3.1 IEHSTATR COMPONENT NO. 5741-SC1-UE OS/VS1 RELEASE 3.1 PASSWORD PROTECT COMPONENT NO. 5741-SC1-DC OS/VS1 RELEASE 3.1
99	**ST00-5230-2 **ST00-5231-4		IBCDASDI COMPONENT NO. 5741-SC1-II OS/VS1 RELEASE 3.1 IERSTATR COMPONENT NO. 5741-SC1-UE OS/VS1 RELEASE 3.1 PASSWORD PROTECT COMPONENT NO. 5741-SC1-DC OS/VS1 RELEASE 3.1 RES COMPONENT NO. 5741-SC1-CC OS/VS1 RELEASE 3.1
99 99	**ST00-5230-2 **ST00-5231-4 **ST00-5232-1		IBCDASDI COMPONENT NO. 5741-SC1-II OS/VS1 RELEASE 3.1 IEHSTATR COMPONENT NO. 5741-SC1-UE OS/VS1 RELEASE 3.1 PASSWORD PROTECT COMPONENT NO. 5741-SC1-DC OS/VS1 RELEASE 3.1 RES COMPONENT NO. 5741-SC1-CC OS/VS1 RELEASE 3.1 IEBEDIT COMPONENT NO. 5741-SC1-U9 OS/VS1 RELEASE 3.1
99 99 99	**ST00-5230-2 **ST00-5231-4 **ST00-5232-1 **ST00-5233-3		IBCDASDI COMPONENT NO. 5741-SC1-II OS/VS1 RELEASE 3.1 IEBSTATR COMPONENT NO. 5741-SC1-UE OS/VS1 RELEASE 3.1 PASSWORD PROTECT COMPONENT NO. 5741-SC1-DC OS/VS1 RELEASE 3.1 RES COMPONENT NO. 5741-SC1-CC OS/VS1 RELEASE 3.1 IEBEDIT COMPONENT NO. 5741-SC1-UP OS/VS1 RELEASE 3.1 RES COMPONENT NO. 5741-SC1-DB OS/VS1 RELEASE 3.1
99 99 99	**ST00-5230-2 **ST00-5231-4 **ST00-5232-1		IBCDASDI COMPONENT NO. 5741-SC1-II OS/VS1 RELEASE 3.1 IEHSTATR COMPONENT NO. 5741-SC1-UE OS/VS1 RELEASE 3.1 PASSWORD PROTECT COMPONENT NO. 5741-SC1-DC OS/VS1 RELEASE 3.1 RES COMPONENT NO. 5741-SC1-CC OS/VS1 RELEASE 3.1 IEBEDIT COMPONENT NO. 5741-SC1-U9 OS/VS1 RELEASE 3.1 RES COMPONENT NO. 5741-SC1-BB OS/VS1 RELEASE 3.1 RES COMPONENT NO. 5741-SC1-BB OS/VS1 RELEASE 3.1 EX F/P SIMULATOR COMPONENT NO. 5741-SC1-CP OS/VS1 RELEASE
99 99 99 99	**ST00-5230-2 **ST00-5231-4 **ST00-5232-1 **ST00-5233-3		IBCDASDI COMPONENT NO. 5741-SC1-II OS/VS1 RELEASE 3.1 IERSTATR COMPONENT NO. 5741-SC1-UE OS/VS1 RELEASE 3.1 PASSWORD PROTECT COMPONENT NO. 5741-SC1-DC OS/VS1 RELEASE 3.1 RES COMPONENT NO. 5741-SC1-CC OS/VS1 RELEASE 3.1 IEBEDIT COMPONENT NO. 5741-SC1-U9 OS/VS1 RELEASE 3.1 RES COMPONENT NO. 5741-SC1-U9 OS/VS1 RELEASE 3.1 RES COMPONENT NO. 5741-SC1-DB OS/VS1 RELEASE 3.1 EX F/P SIMULATOR COMPONENT NO. 5741-SC1-CP OS/VS1 RELEASE 3.1
99 99 99 99	**ST00-5230-2 **ST00-5231-4 **ST00-5232-1 **ST00-5233-3	**SSC0-7410	IBCDASDI COMPONENT NO. 5741-SC1-II OS/VS1 RELEASE 3.1 IEHSTATR COMPONENT NO. 5741-SC1-UE OS/VS1 RELEASE 3.1 PASSWORD PROTECT COMPONENT NO. 5741-SC1-DC OS/VS1 RELEASE 3.1 RES COMPONENT NO. 5741-SC1-CC OS/VS1 RELEASE 3.1 IEBEDIT COMPONENT NO. 5741-SC1-U9 OS/VS1 RELEASE 3.1 RES COMPONENT NO. 5741-SC1-BB OS/VS1 RELEASE 3.1 RES COMPONENT NO. 5741-SC1-BB OS/VS1 RELEASE 3.1 EX F/P SIMULATOR COMPONENT NO. 5741-SC1-CP OS/VS1 RELEASE
99 99 99 99	**ST00-5230-2 **ST00-5231-4 **ST00-5232-1 **ST00-5233-3 **ST00-5234-2 **ST00-5235-3		 IBCDASDI COMPONENT NO. 5741-SC1-II OS/VS1 RELEASE 3.1 IERSTATR COMPONENT NO. 5741-SC1-UE OS/VS1 RELEASE 3.1 PASSWORD PROTECT COMPONENT NO. 5741-SC1-DC OS/VS1 RELEASE 3.1 RES COMPONENT NO. 5741-SC1-CC OS/VS1 RELEASE 3.1 IEBEDIT COMPONENT NO. 5741-SC1-UP OS/VS1 RELEASE 3.1 RES COMPONENT NO. 5741-SC1-BB OS/VS1 RELEASE 3.1 EX F/P SIMULATOR COMPONENT NO. 5741-SC1-CP OS/VS1 RELEASE 3.1 NIP COMPONENT NO. 5741-SC1-C8 OS/VS1 RELEASE 3.1
99 99 99 99 99 99	**ST00-5230-2 **ST00-5231-4 **ST00-5232-1 **ST00-5233-3 **ST00-5234-2 **ST00-5235-3 ST00-5236-0	**SSC0-6050	IBCDASDI COMPONENT NO. 5741-SC1-II OS/VS1 RELEASE 3.1IEBSTATE COMPONENT NO. 5741-SC1-UE OS/VS1 RELEASE 3.1PASSWORD PROTECT COMPONENT NO. 5741-SC1-DC OS/VS1 RELEASE3.1RES COMPONENT NO. 5741-SC1-CC OS/VS1 RELEASE 3.1IEBEDIT COMPONENT NO. 5741-SC1-U9 OS/VS1 RELEASE 3.1RES COMPONENT NO. 5741-SC1-U9 OS/VS1 RELEASE 3.1NED COMPONENT NO. 5741-SC1-CC OS/VS1 RELEASE 3.1**SSC0-6051
99 99 99 99 99 99 99	**ST00-5230-2 **ST00-5231-4 **ST00-5232-1 **ST00-5233-3 **ST00-5234-2 **ST00-5235-3 ST00-5236-0 **ST00-5237-2	**SSC0-6050 **SSC0-7010	 IBCDASDI COMPONENT NO. 5741-SC1-II OS/VS1 RELEASE 3.1 <pre>IEESTATR COMPONENT NO. 5741-SC1-UE OS/VS1 RELEASE 3.1 PASSWORD PROTECT COMPONENT NO. 5741-SC1-DC OS/VS1 RELEASE 3.1 RES COMPONENT NO. 5741-SC1-C0 OS/VS1 RELEASE 3.1 IEEBDIT COMPONENT NO. 5741-SC1-U9 OS/VS1 RELEASE 3.1 RES COMPONENT NO. 5741-SC1-U9 OS/VS1 RELEASE 3.1 RES COMPONENT NO. 5741-SC1-DO OS/VS1 RELEASE 3.1 RES COMPONENT NO. 5741-SC1-D9 OS/VS1 RELEASE 3.1 RES COMPONENT NO. 5741-SC1-D8 OS/VS1 RELEASE 3.1 EX F/P SIMULATOR COMPONENT NO. 5741-SC1-CP OS/VS1 RELEASE 3.1 NIF COMPONENT NO. 5741-SC1-C8 OS/VS1 RELEASE 3.1 VIAM COMPONENT NO. 5741-SC1-23 OS/VS1 RELEASE 3.1 IDCAMS COMPONENT NO. 5741-SC1-DK OS/VS1 RELEASE 3.1</pre>
99 99 99 99 99 99 99	**ST00-5230-2 **ST00-5231-4 **ST00-5232-1 **ST00-5233-3 **ST00-5234-2 **ST00-5235-3 ST00-5235-3 ST00-5236-0 **ST00-5237-2 **ST00-5238-1	**SSC0-6050 **SSC0-7010 **SSC0-7616	 IBCDASDI COMPONENT NO. 5741-SC1-II OS/VS1 RELEASE 3.1 IEBSTATR COMPONENT NO. 5741-SC1-UE OS/VS1 RELEASE 3.1 PASSWORD PROTECT COMPONENT NO. 5741-SC1-UE OS/VS1 RELEASE 3.1 RES COMPONENT NO. 5741-SC1-UE OS/VS1 RELEASE 3.1 IEBEDIT COMPONENT NO. 5741-SC1-UE OS/VS1 RELEASE 3.1 RES COMPONENT NO. 5741-SC1-UE OS/VS1 RELEASE 3.1 RES COMPONENT NO. 5741-SC1-UE OS/VS1 RELEASE 3.1 EX F/P SIMULATOR COMPONENT NO. 5741-SC1-CP OS/VS1 RELEASE 3.1 NIP COMPONENT NO. 5741-SC1-C8 OS/VS1 RELEASE 3.1 VTAM COMPONENT NO. 5741-SC1-C8 OS/VS1 RELEASE 3.1 IDCAMS COMPONENT NO. 5741-SC1-DK OS/VS1 RELEASE 3.1 3890 DOC PROC COMPONENT NO. 5741-SC1-DG OS/VS1 RELEASE 3.1
99 99 99 99 99 99 99 99	**ST00-5230-2 **ST00-5231-4 **ST00-5232-1 **ST00-5233-3 **ST00-5234-2 **ST00-5235-3 ST00-5236-0 **ST00-5237-2 **ST00-5238-1 **ST00-5239-1	**SSC0-6050 **SSC0-7010 **SSC0-7616 **SSC0-7620	 IBCDASDI COMPONENT NO. 5741-SC1-II OS/VS1 RELEASE 3.1 IEBSTATE COMPONENT NO. 5741-SC1-UE OS/VS1 RELEASE 3.1 PASSWORD PROTECT COMPONENT NO. 5741-SC1-UE OS/VS1 RELEASE 3.1 RES COMPONENT NO. 5741-SC1-UE OS/VS1 RELEASE 3.1 RES COMPONENT NO. 5741-SC1-UE OS/VS1 RELEASE 3.1 RES COMPONENT NO. 5741-SC1-UE OS/VS1 RELEASE 3.1 RES COMPONENT NO. 5741-SC1-UE OS/VS1 RELEASE 3.1 RES COMPONENT NO. 5741-SC1-UE OS/VS1 RELEASE 3.1 EX F/P SIMULATOR COMPONENT NO. 5741-SC1-UE OS/VS1 RELEASE 3.1 **SSC0-6051 **SSC0-6051 **COMPONENT NO. 5741-SC1-C23 OS/VS1 RELEASE 3.1 IDCAMS COMPONENT NO. 5741-SC1-DE OS/VS1 RELEASE 3.1 BASSWORD PROC COMPONENT NO. 5741-SC1-DE OS/VS1 RELEASE 3.1
99 99 99 99 99 99 99 99 99	**ST00-5230-2 **ST00-5231-4 **ST00-5232-1 **ST00-5234-2 **ST00-5234-2 **ST00-5235-3 ST00-5236-0 **ST00-5237-2 **ST00-5238-1 **ST00-5239-1 **ST00-5240-2	**SSC0-6050 **SSC0-7010 **SSC0-7616 **SSC0-7620 **SSC0-7597	 IBCDASDI COMPONENT NO. 5741-SC1-II OS/VS1 RELEASE 3.1 IEBSTATE COMPONENT NO. 5741-SC1-UE OS/VS1 RELEASE 3.1 PASSWORD PROTECT COMPONENT NO. 5741-SC1-DC OS/VS1 RELEASE 3.1 RES COMPONENT NO. 5741-SC1-CC OS/VS1 RELEASE 3.1 IEBEDIT COMPONENT NO. 5741-SC1-U9 OS/VS1 RELEASE 3.1 RES COMPONENT NO. 5741-SC1-U9 OS/VS1 RELEASE 3.1 EX F/P SIMULATOR COMPONENT NO. 5741-SC1-CP OS/VS1 RELEASE 3.1 NIP COMPONENT NO. 5741-SC1-C8 OS/VS1 RELEASE 3.1 VTAM COMPONENT NO. 5741-SC1-C8 OS/VS1 RELEASE 3.1 IDCAMS COMPONENT NO. 5741-SC1-DK OS/VS1 RELEASE 3.1 3890 DOC PROC COMPONENT NO. 5741-SC1-DG OS/VS1 RELEASE 3.1 VSAM COMPONENT NO. 5741-SC1-DE OS/VS1 RELEASE 3.1 VS
99 99 99 99 99 99 99 99	**ST00-5230-2 **ST00-5231-4 **ST00-5232-1 **ST00-5233-3 **ST00-5234-2 **ST00-5235-3 ST00-5236-0 **ST00-5237-2 **ST00-5238-1 **ST00-5239-1	**SSC0-6050 **SSC0-7010 **SSC0-7616 **SSC0-7620	 IBCDASDI COMPONENT NO. 5741-SC1-II OS/VS1 RELEASE 3.1 IEBSTATR COMPONENT NO. 5741-SC1-UE OS/VS1 RELEASE 3.1 PASSWORD PROTECT COMPONENT NO. 5741-SC1-UE OS/VS1 RELEASE 3.1 RES COMPONENT NO. 5741-SC1-UE OS/VS1 RELEASE 3.1 IEBEDIT COMPONENT NO. 5741-SC1-UE OS/VS1 RELEASE 3.1 RES COMPONENT NO. 5741-SC1-UE OS/VS1 RELEASE 3.1 IEBEDIT COMPONENT NO. 5741-SC1-UE OS/VS1 RELEASE 3.1 NIF COMPONENT NO. 5741-SC1-C8 OS/VS1 RELEASE 3.1 IDCAMS COMPONENT NO. 5741-SC1-DK OS/VS1 RELEASE 3.1 3896 DOC PROC COMPONENT NO. 5741-SC1-DL OS/VS1 RELEASE 3.1 VSAM COMPONENT NO. 5741-SC1-DL OS/VS1 RELEASE 3.1 VSAM COMPONENT NO. 5741-SC1-DE OS/VS1 RELEASE 3.1 HMASMP COMPONENT NO. 5741-SC1-DE OS/VS1 RELEASE 3.1 HMASMP COMPONENT NO. 5741-SC1-DE OS/VS1 RELEASE 3.1 SCM COMPONENT NO. 5741-SC1-DE OS/VS1 RELEASE 3.1 SSM COMPONENT NO. 5741-SC1-DE OS/VS1 RELEAS
99 99 99 99 99 99 99 99 99	**ST00-5230-2 **ST00-5231-4 **ST00-5232-1 **ST00-5233-3 **ST00-5234-2 **ST00-5234-2 **ST00-5236-0 **ST00-5238-1 **ST00-5239-1 **ST00-5240-2 ST00-5241-0	**SSC0-6050 **SSC0-7010 **SSC0-7616 **SSC0-7620 **SSC0-7597	 IBCDASDI COMPONENT NO. 5741-SC1-II OS/VS1 RELEASE 3.1 IEBSTATR COMPONENT NO. 5741-SC1-UE OS/VS1 RELEASE 3.1 PASSWORD PROTECT COMPONENT NO. 5741-SC1-UE OS/VS1 RELEASE 3.1 RES COMPONENT NO. 5741-SC1-UE OS/VS1 RELEASE 3.1 IEBEDIT COMPONENT NO. 5741-SC1-UE OS/VS1 RELEASE 3.1 RES COMPONENT NO. 5741-SC1-UE OS/VS1 RELEASE 3.1 IEBEDIT COMPONENT NO. 5741-SC1-UE OS/VS1 RELEASE 3.1 NIF COMPONENT NO. 5741-SC1-C8 OS/VS1 RELEASE 3.1 IDCAMS COMPONENT NO. 5741-SC1-DK OS/VS1 RELEASE 3.1 3896 DOC PROC COMPONENT NO. 5741-SC1-DL OS/VS1 RELEASE 3.1 VSAM COMPONENT NO. 5741-SC1-DL OS/VS1 RELEASE 3.1 VSAM COMPONENT NO. 5741-SC1-DE OS/VS1 RELEASE 3.1 HMASMP COMPONENT NO. 5741-SC1-DE OS/VS1 RELEASE 3.1 HMASMP COMPONENT NO. 5741-SC1-DE OS/VS1 RELEASE 3.1 SCM COMPONENT NO. 5741-SC1-DE OS/VS1 RELEASE 3.1 SSM COMPONENT NO. 5741-SC1-DE OS/VS1 RELEAS
99 99 99 99 99 99 99 99 99 99	**ST00-5230-2 **ST00-5231-4 **ST00-5232-1 **ST00-5233-3 **ST00-5234-2 **ST00-5235-3 ST00-5236-0 **ST00-5237-2 **ST00-5239-1 **ST00-5240-2 ST00-5241-0 **ST00-5242-1	**SSC0-6050 **SSC0-7010 **SSC0-7616 **SSC0-7620 **SSC0-7597	 IBCDASDI COMPONENT NO. 5741-SC1-II OS/VS1 RELEASE 3.1 IEBSTATE COMPONENT NO. 5741-SC1-UE OS/VS1 RELEASE 3.1 PASSWORD PROTECT COMPONENT NO. 5741-SC1-DC OS/VS1 RELEASE 3.1 RES COMPONENT NO. 5741-SC1-CC OS/VS1 RELEASE 3.1 IEBEDIT COMPONENT NO. 5741-SC1-U9 OS/VS1 RELEASE 3.1 RES COMPONENT NO. 5741-SC1-DB OS/VS1 RELEASE 3.1 EX F/P SIMULATOR COMPONENT NO. 5741-SC1-CP OS/VS1 RELEASE 3.1 NIP COMPONENT NO. 5741-SC1-C8 OS/VS1 RELEASE 3.1 IDCAMS COMPONENT NO. 5741-SC1-C8 OS/VS1 RELEASE 3.1 IDCAMS COMPONENT NO. 5741-SC1-DG OS/VS1 RELEASE 3.1 S866 OCE COMPONENT NO. 5741-SC1-DL OS/VS1 RELEASE 3.1 VSAM COMPONENT NO. 5741-SC1-DL OS/VS1 RELEASE 3.1 IMASMP COMPONENT NO.
99 99 99 99 99 99 99 99 99 99 99	**ST00-5230-2 **ST00-5231-4 **ST00-5232-1 **ST00-5233-3 **ST00-5234-2 **ST00-5235-3 ST00-5236-0 **ST00-5237-2 **ST00-5239-1 **ST00-5240-2 ST00-5241-0 **ST00-5242-1 **ST00-5243	**SSC0-6050 **SSC0-7010 **SSC0-7616 **SSC0-7620 **SSC0-7597	 IBCDASDI COMPONENT NO. 5741-SC1-II OS/VS1 RELEASE 3.1 IEBSTATE COMPONENT NO. 5741-SC1-UE OS/VS1 RELEASE 3.1 PASSWORD PROTECT COMPONENT NO. 5741-SC1-DC OS/VS1 RELEASE 3.1 RES COMPONENT NO. 5741-SC1-CC OS/VS1 RELEASE 3.1 IEBEDIT COMPONENT NO. 5741-SC1-U9 OS/VS1 RELEASE 3.1 RES COMPONENT NO. 5741-SC1-U9 OS/VS1 RELEASE 3.1 RES COMPONENT NO. 5741-SC1-U9 OS/VS1 RELEASE 3.1 EX F/P SIMULATOR COMPONENT NO. 5741-SC1-CP OS/VS1 RELEASE 3.1 NIP COMPONENT NO. 5741-SC1-C8 OS/VS1 RELEASE 3.1 IDCAMS COMPONENT NO. 5741-SC1-C8 OS/VS1 RELEASE 3.1 IDCAMS COMPONENT NO. 5741-SC1-DK OS/VS1 RELEASE 3.1 S806 OCC COMPONENT NO. 5741-SC1-DL OS/VS1 RELEASE 3.1 S8M6 OCC COMPONENT NO. 5741-SC1-DL OS/VS1 RELEASE 3.1 VSAM COMPONENT NO. 5741-SC1-DL OS/VS1 RELEASE 3.1 ISSP COMPONENT NO. 5741-SC1-DE OS/VS1 RELEASE 3.1 ISSP COMPONENT NO. 5741-SC1-21 OS/VS1 RELEASE 3.1 IS
99 99 99 99 99 99 99 99 99 99 99	**ST00-5230-2 **ST00-5231-4 **ST00-5232-1 **ST00-5233-3 **ST00-5234-2 **ST00-5235-3 ST00-5236-0 **ST00-5238-1 **ST00-5239-1 **ST00-5249-2 ST00-5241-0 **ST00-5243 ST00-5244-0	**SSC0-6050 **SSC0-7010 **SSC0-7616 **SSC0-7620 **SSC0-7597	 IBCDASDI COMPONENT NO. 5741-SC1-II OS/VS1 RELEASE 3.1 IERSTATR COMPONENT NO. 5741-SC1-UE OS/VS1 RELEASE 3.1 PASSWORD PROTECT COMPONENT NO. 5741-SC1-UE OS/VS1 RELEASE 3.1 RES COMPONENT NO. 5741-SC1-CC OS/VS1 RELEASE 3.1 IEBEDIT COMPONENT NO. 5741-SC1-U9 OS/VS1 RELEASE 3.1 RES COMPONENT NO. 5741-SC1-U9 OS/VS1 RELEASE 3.1 NIP COMPONENT NO. 5741-SC1-C8 OS/VS1 RELEASE 3.1 NIP COMPONENT NO. 5741-SC1-U8 OS/VS1 RELEASE 3.1 JICAMS COMPONENT NO. 5741-SC1-DK OS/VS1 RELEASE 3.1 3896 OCC COMPONENT NO. 5741-SC1-DL OS/VS1 RELEASE 3.1 VSAM COMPONENT NO. 5741-SC1-DL OS/VS1 RELEASE 3.1 ISSP COMPONENT NO. 5741-SC1-DL OS/VS1 RELEASE 3.1 ISSP COMPONENT NO. 5741-SC1-U2 OS/VS1 RELEASE 3.1 ISSP COMPONENT NO. 5741-SC1-DL OS/VS1 RELEASE 3.1 ISSP COMPONENT NO. 5741-SC1-DL OS/VS1 RELEASE 3.1 ISSP COMPONENT NO. 5741-SC1-DL OS/VS1 RELEASE 3.1 ISSP COMPONENT NO. 5741-SC1-U8 OS/VS1 RELEASE 3.1 ISSP COMPONENT NO. 5741-SC1-U8 OS/VS1 RELEASE 3.1 ISSP COMPONENT NO. 5741-SC1-SU OS/VS1 RE
99 99 99 99 99 99 99 99 99 99 99	**ST00-5230-2 **ST00-5231-4 **ST00-5232-1 **ST00-5233-3 **ST00-5234-2 **ST00-5235-3 ST00-5236-0 **ST00-5239-1 **ST00-5239-1 **ST00-5240-2 ST00-5241-0 **ST00-5242-1 **ST00-5244-0 **ST00-5245-1	**SSC0-6050 **SSC0-7010 **SSC0-7616 **SSC0-7620 **SSC0-7597 **SSC0-7230	 IBCDASDI COMPONENT NO. 5741-SC1-II OS/VS1 RELEASE 3.1 IEBSTATR COMPONENT NO. 5741-SC1-UE OS/VS1 RELEASE 3.1 PASSWORD PROTECT COMPONENT NO. 5741-SC1-DC OS/VS1 RELEASE 3.1 RES COMPONENT NO. 5741-SC1-CC OS/VS1 RELEASE 3.1 IEBEDIT COMPONENT NO. 5741-SC1-UP OS/VS1 RELEASE 3.1 RES COMPONENT NO. 5741-SC1-DB OS/VS1 RELEASE 3.1 EX F/P SIMULATOR COMPONENT NO. 5741-SC1-CP OS/VS1 RELEASE 3.1 NIP COMPONENT NO. 5741-SC1-C8 OS/VS1 RELEASE 3.1 IDCAMS COMPONENT NO. 5741-SC1-C8 OS/VS1 RELEASE 3.1 3896 OCR COMPONENT NO. 5741-SC1-DG OS/VS1 RELEASE 3.1 3886 OCR COMPONENT NO. 5741-SC1-DL OS/VS1 RELEASE 3.1 VSAM COMPONENT NO. 5741-SC1-DL OS/VS1 RELEASE 3.1 INSAM COMPONENT NO. 5741-SC1-DL OS/VS1 RELEASE 3.1 ISSP COMPONENT NO. 5741-SC1-DE OS/VS1 RELEASE 3.1 IMCOSJQD COMPONENT NO. 5741-SC1-DE OS/VS1 RELEASE 3.1
99 99 99 99 99 99 99 99 99 99 99	**ST00-5230-2 **ST00-5231-4 **ST00-5232-1 **ST00-5233-3 **ST00-5234-2 **ST00-5235-3 ST00-5236-0 **ST00-5238-1 **ST00-5239-1 **ST00-5249-2 ST00-5241-0 **ST00-5243 ST00-5244-0	**SSC0-6050 **SSC0-7010 **SSC0-7616 **SSC0-7620 **SSC0-7597	 IBCDASDI COMPONENT NO. 5741-SC1-II OS/VS1 RELEASE 3.1 IERSTATR COMPONENT NO. 5741-SC1-UE OS/VS1 RELEASE 3.1 PASSWORD PROTECT COMPONENT NO. 5741-SC1-UE OS/VS1 RELEASE 3.1 RES COMPONENT NO. 5741-SC1-CC OS/VS1 RELEASE 3.1 IEBEDIT COMPONENT NO. 5741-SC1-U9 OS/VS1 RELEASE 3.1 RES COMPONENT NO. 5741-SC1-U9 OS/VS1 RELEASE 3.1 NIP COMPONENT NO. 5741-SC1-C8 OS/VS1 RELEASE 3.1 NIP COMPONENT NO. 5741-SC1-U8 OS/VS1 RELEASE 3.1 JICAMS COMPONENT NO. 5741-SC1-DK OS/VS1 RELEASE 3.1 3896 OCC COMPONENT NO. 5741-SC1-DL OS/VS1 RELEASE 3.1 VSAM COMPONENT NO. 5741-SC1-DL OS/VS1 RELEASE 3.1 ISSP COMPONENT NO. 5741-SC1-DL OS/VS1 RELEASE 3.1 ISSP COMPONENT NO. 5741-SC1-U2 OS/VS1 RELEASE 3.1 ISSP COMPONENT NO. 5741-SC1-DL OS/VS1 RELEASE 3.1 ISSP COMPONENT NO. 5741-SC1-DL OS/VS1 RELEASE 3.1 ISSP COMPONENT NO. 5741-SC1-DL OS/VS1 RELEASE 3.1 ISSP COMPONENT NO. 5741-SC1-U8 OS/VS1 RELEASE 3.1 ISSP COMPONENT NO. 5741-SC1-U8 OS/VS1 RELEASE 3.1 ISSP COMPONENT NO. 5741-SC1-SU OS/VS1 RE
99 99 99 99 99 99 99 99 99 99 99	**ST00-5230-2 **ST00-5231-4 **ST00-5232-1 **ST00-5233-3 **ST00-5234-2 **ST00-5235-3 ST00-5236-0 **ST00-5239-1 **ST00-5239-1 **ST00-5240-2 ST00-5241-0 **ST00-5242-1 **ST00-5244-0 **ST00-5245-1	**SSC0-6050 **SSC0-7010 **SSC0-7616 **SSC0-7620 **SSC0-7597 **SSC0-7230	 IBCDASDI COMPONENT NO. 5741-SC1-II OS/VS1 RELEASE 3.1 IEBSTATR COMPONENT NO. 5741-SC1-UE OS/VS1 RELEASE 3.1 PASSWORD PROTECT COMPONENT NO. 5741-SC1-DC OS/VS1 RELEASE 3.1 RES COMPONENT NO. 5741-SC1-CC OS/VS1 RELEASE 3.1 IEBEDIT COMPONENT NO. 5741-SC1-UP OS/VS1 RELEASE 3.1 RES COMPONENT NO. 5741-SC1-DB OS/VS1 RELEASE 3.1 EX F/P SIMULATOR COMPONENT NO. 5741-SC1-CP OS/VS1 RELEASE 3.1 NIP COMPONENT NO. 5741-SC1-C8 OS/VS1 RELEASE 3.1 IDCAMS COMPONENT NO. 5741-SC1-C8 OS/VS1 RELEASE 3.1 3896 OCR COMPONENT NO. 5741-SC1-DG OS/VS1 RELEASE 3.1 3886 OCR COMPONENT NO. 5741-SC1-DL OS/VS1 RELEASE 3.1 VSAM COMPONENT NO. 5741-SC1-DL OS/VS1 RELEASE 3.1 INSAM COMPONENT NO. 5741-SC1-DL OS/VS1 RELEASE 3.1 ISSP COMPONENT NO. 5741-SC1-DE OS/VS1 RELEASE 3.1 IMCOSJQD COMPONENT NO. 5741-SC1-DE OS/VS1 RELEASE 3.1
99 99 99 99 99 99 99 99 99 99 99 99	**ST00-5230-2 **ST00-5231-4 **ST00-5232-1 **ST00-5233-3 **ST00-5234-2 **ST00-5236-0 **ST00-5236-0 **ST00-5238-1 **ST00-5238-1 **ST00-5249-1 **ST00-5242-1 **ST00-5244-0 **ST00-5245-1 **ST00-5246-1	**SSC0-6050 **SSC0-7010 **SSC0-7616 **SSC0-7620 **SSC0-7597 **SSC0-7230	 IBCDASDI COMPONENT NO. 5741-SC1-II OS/VS1 RELEASE 3.1 IERSTATR COMPONENT NO. 5741-SC1-UE OS/VS1 RELEASE 3.1 PASSWORD PROTECT COMPONENT NO. 5741-SC1-DC OS/VS1 RELEASE 3.1 RES COMPONENT NO. 5741-SC1-CC OS/VS1 RELEASE 3.1 IEBEDIT COMPONENT NO. 5741-SC1-UP OS/VS1 RELEASE 3.1 RES COMPONENT NO. 5741-SC1-UP OS/VS1 RELEASE 3.1 RES COMPONENT NO. 5741-SC1-UP OS/VS1 RELEASE 3.1 NIP COMPONENT NO. 5741-SC1-C8 OS/VS1 RELEASE 3.1 NIP COMPONENT NO. 5741-SC1-C8 OS/VS1 RELEASE 3.1 IDCAMS COMPONENT NO. 5741-SC1-C8 OS/VS1 RELEASE 3.1 3896 DOC PROC COMPONENT NO. 5741-SC1-DK OS/VS1 RELEASE 3.1 VIAM COMPONENT NO. 5741-SC1-DK OS/VS1 RELEASE 3.1 3886 OCR COMPONENT NO. 5741-SC1-DL OS/VS1 RELEASE 3.1 VSAM COMPONENT NO. 5741-SC1-DL OS/VS1 RELEASE 3.1 ISSP COMPONENT NO. 5741-SC1-DL OS/VS1 RELEASE 3.1 SSP COMPONENT NO. 5741-SC1-DL OS/VS1 RELEASE 3.1 ISSP COMPONENT NO. 5741-SC1-SL OS/VS1 RELEASE 3.1 ISSS GEN. COMPONENT NO. 5741-SC1-SL OS/VS1 RELEASE 3.1 IMCOSJQD COMPONENT NO. 5741-SC1-19 OS/VS1 RELEASE 3.1 IMCOSJQD COMPONENT NO. 5741-SC1-19 OS/VS1 RELEASE 3.1 ISSS HOST SUPPORT COMPONENT NO. 5741-SC1-SC OS/VS1 RELEASE 3.1
99 99 99 99 99 99 99 99 99 99 99 99 99	**ST00-5230-2 **ST00-5231-4 **ST00-5232-1 **ST00-5233-3 **ST00-5234-2 **ST00-5236-0 **ST00-5238-1 **ST00-5239-1 **ST00-5240-2 ST00-5241-0 **ST00-5242-1 **ST00-5243 ST00-5243 ST00-5244-0 **ST00-5245-1 **ST00-5246-1 **ST00-5247-1	**SSC0-6050 **SSC0-7010 **SSC0-7616 **SSC0-7620 **SSC0-7597 **SSC0-7230	 IBCDASDI COMPONENT NO. 5741-SC1-II OS/VS1 RELEASE 3.1 IEBSTATR COMPONENT NO. 5741-SC1-UE OS/VS1 RELEASE 3.1 PASSWORD PROTECT COMPONENT NO. 5741-SC1-DC OS/VS1 RELEASE 3.1 RES COMPONENT NO. 5741-SC1-UP OS/VS1 RELEASE 3.1 IEBEDIT COMPONENT NO. 5741-SC1-UP OS/VS1 RELEASE 3.1 RES COMPONENT NO. 5741-SC1-UP OS/VS1 RELEASE 3.1 RES COMPONENT NO. 5741-SC1-BB OS/VS1 RELEASE 3.1 EX F/P SIMULATOR COMPONENT NO. 5741-SC1-CP OS/VS1 RELEASE 3.1 NIF COMPONENT NO. 5741-SC1-C8 OS/VS1 RELEASE 3.1 VTAM COMPONENT NO. 5741-SC1-C8 OS/VS1 RELEASE 3.1 IDCAMS COMPONENT NO. 5741-SC1-DL OS/VS1 RELEASE 3.1 3886 OCR COMPONENT NO. 5741-SC1-DL OS/VS1 RELEASE 3.1 VSAM COMPONENT NO. 5741-SC1-DL OS/VS1 RELEASE 3.1 USAM COMPONENT NO. 5741-SC1-DL OS/VS1 RELEASE 3.1 ISSP COMPONENT NO. 5741-SC1-21 OS/VS1 RELEASE 3.1 IMCOSJQD COMPONENT NO. 5741-SC1-19 OS/VS1 RELEASE 3.1 IMCOSJQD COMPONENT NO. 5741-SC1-19 OS/VS1 RELEASE 3.1 JOB LIST MGR. COMPONENT NO. 5741-SC1-BJ OS/VS1 RELEASE 3.1
99 99 99 99 99 99 99 99 99 99 99 99 99	**ST00-5230-2 **ST00-5231-4 **ST00-5232-1 **ST00-5233-3 **ST00-5234-2 **ST00-5236-0 **ST00-5236-0 **ST00-5238-1 **ST00-5238-1 **ST00-5249-1 **ST00-5242-1 **ST00-5244-0 **ST00-5245-1 **ST00-5246-1	**SSC0-6050 **SSC0-7010 **SSC0-7616 **SSC0-7620 **SSC0-7597 **SSC0-7230	 IBCDASDI COMPONENT NO. 5741-SC1-II OS/VS1 RELEASE 3.1 IEBSTATE COMPONENT NO. 5741-SC1-UE OS/VS1 RELEASE 3.1 PASSWORD PROTECT COMPONENT NO. 5741-SC1-DC OS/VS1 RELEASE 3.1 RES COMPONENT NO. 5741-SC1-CC OS/VS1 RELEASE 3.1 IEBEDIT COMPONENT NO. 5741-SC1-U9 OS/VS1 RELEASE 3.1 RES COMPONENT NO. 5741-SC1-BB OS/VS1 RELEASE 3.1 EX F/P SIMULATOR COMPONENT NO. 5741-SC1-CP OS/VS1 RELEASE 3.1 NIP COMPONENT NO. 5741-SC1-C8 OS/VS1 RELEASE 3.1 IDCAMS COMPONENT NO. 5741-SC1-C8 OS/VS1 RELEASE 3.1 IDCAMS COMPONENT NO. 5741-SC1-DG OS/VS1 RELEASE 3.1 B866 OCR COMPONENT NO. 5741-SC1-DG OS/VS1 RELEASE 3.1 VSAM COMPONENT NO. 5741-SC1-DL OS/VS1 RELEASE 3.1 VSAM COMPONENT NO. 5741-SC1-DL OS/VS1 RELEASE 3.1 IDSP COMPONENT NO. 5741-SC1-DL OS/VS1 RELEASE 3.1 SSE COMPONENT NO. 5741-SC1-DA OS/VS1 RELEASE 3.1 ISSP COMPONENT NO. 5741-SC1-S1 OS/VS1 RELEASE 3.1 ISSP COMPONENT NO. 5741-SC1-S1 OS/VS1 RELEASE 3.1 ISSS GEN. COMPONENT NO. 5741-SC1-S1 OS/VS1 RELEASE 3.1 IMCOSJQD COMPONENT NO. 5741-SC1-S1 OS/VS1 RELEASE 3.1 IMCOMJULE/MACRO TOTAL SYSTEM INDEX (5741-SC1 COMPONENTS)
99 99 99 99 99 99 99 99 99 99 99 99 99	**ST00-5230-2 **ST00-5231-4 **ST00-5232-1 **ST00-5234-2 **ST00-5234-2 **ST00-5236-0 **ST00-5236-0 **ST00-5238-1 **ST00-5238-1 **ST00-5249-1 **ST00-5242-1 **ST00-5244-0 **ST00-5244-1 **ST00-5246-1 **ST00-5248-4	**SSC0-6050 **SSC0-7010 **SSC0-7616 **SSC0-7620 **SSC0-7597 **SSC0-7230	 IBCDASDI COMPONENT NO. 5741-SC1-II OS/VS1 RELEASE 3.1 IEBSTATR COMPONENT NO. 5741-SC1-UE OS/VS1 RELEASE 3.1 PASSWORD PROTECT COMPONENT NO. 5741-SC1-DC OS/VS1 RELEASE 3.1 RES COMPONENT NO. 5741-SC1-UE OS/VS1 RELEASE 3.1 IEBEDIT COMPONENT NO. 5741-SC1-UP OS/VS1 RELEASE 3.1 RES COMPONENT NO. 5741-SC1-UP OS/VS1 RELEASE 3.1 RES COMPONENT NO. 5741-SC1-UP OS/VS1 RELEASE 3.1 NIP COMPONENT NO. 5741-SC1-UP OS/VS1 RELEASE 3.1 NIP COMPONENT NO. 5741-SC1-UP OS/VS1 RELEASE 3.1 IDCAMS COMPONENT NO. 5741-SC1-UP OS/VS1 RELEASE 3.1 3896 DOC PROC COMPONENT NO. 5741-SC1-DK OS/VS1 RELEASE 3.1 VIAM COMPONENT NO. 5741-SC1-DK OS/VS1 RELEASE 3.1 3886 OCR COMPONENT NO. 5741-SC1-DL OS/VS1 RELEASE 3.1 VSAM COMPONENT NO. 5741-SC1-DL OS/VS1 RELEASE 3.1 ISSP COMPONENT NO. 5741-SC1-DL OS/VS1 RELEASE 3.1 SYS. GEN. COMPONENT NO. 5741-SC1-DL OS/VS1 RELEASE 3.1 ISSP COMPONENT NO. 5741-SC1-DL OS/VS1 RELEASE 3.1 IMCOSJQD COMPONENT NO. 5741-SC1-DL OS/VS1 RELEASE 3.1 IMCOSJQD COMPONENT NO. 5741-SC1-SU OS/VS1 RELEASE 3.1 ISS HOST SUPPORT COMPONENT NO. 5741-SC1-SU OS/VS1 RELEASE 3.1 IDG LIST MGR. COMPONENT NO. 5741-SC1-BJ OS/VS1 RELEASE 3.1 ODG LIST MGR. COMPONENT NO. 5741-SC1-BJ OS/VS1 RELEASE 3.1 MODULE/MACRO TOTAL SYSTEM INDEX (5741-SC1 COMPONENTS) OS/VS1 RELEASE 3.1
99 99 99 99 99 99 99 99 99 99 99 99 99	**ST00-5230-2 **ST00-5231-4 **ST00-5232-1 **ST00-5234-2 **ST00-5234-2 **ST00-5236-0 **ST00-5238-1 **ST00-5239-1 **ST00-5240-2 ST00-5242-1 **ST00-5242-1 **ST00-5244-0 **ST00-5244-1 **ST00-5245-1 **ST00-5246-1 **ST00-5248-4 **ST00-5248-4	**SSC0-6050 **SSC0-7010 **SSC0-7616 **SSC0-7620 **SSC0-7597 **SSC0-7230	 IBCDASDI COMPONENT NO. 5741-SC1-II OS/VS1 RELEASE 3.1 IEBSTATR COMPONENT NO. 5741-SC1-UE OS/VS1 RELEASE 3.1 PASSWORD PROTECT COMPONENT NO. 5741-SC1-DC OS/VS1 RELEASE 3.1 RES COMPONENT NO. 5741-SC1-UP OS/VS1 RELEASE 3.1 IEBEDIT COMPONENT NO. 5741-SC1-UP OS/VS1 RELEASE 3.1 RES COMPONENT NO. 5741-SC1-UP OS/VS1 RELEASE 3.1 EX F/P SIMULATOR COMPONENT NO. 5741-SC1-CP OS/VS1 RELEASE 3.1 NIP COMPONENT NO. 5741-SC1-C8 OS/VS1 RELEASE 3.1 VTAM COMPONENT NO. 5741-SC1-C8 OS/VS1 RELEASE 3.1 IDCAMS COMPONENT NO. 5741-SC1-DX OS/VS1 RELEASE 3.1 B380 DOC PROC COMPONENT NO. 5741-SC1-DG OS/VS1 RELEASE 3.1 SB86 OCR COMPONENT NO. 5741-SC1-DL OS/VS1 RELEASE 3.1 VSAM COMPONENT NO. 5741-SC1-DL OS/VS1 RELEASE 3.1 IDSP COMPONENT NO. 5741-SC1-DX OS/VS1 RELEASE 3.1 ISSP COMPONENT NO. 5741-SC1-DX OS/VS1 RELEASE 3.1 ISSP COMPONENT NO. 5741-SC1-DX OS/VS1 RELEASE 3.1 SSS GEN. COMPONENT NO. 5741-SC1-DX OS/VS1 RELEASE 3.1 IMCOSJQD COMPONENT NO. 5741-SC1-19 OS/VS1 RELEASE 3.1 SSS HOST SUPPORT COMPONENT NO. 5741-SC1-19 OS/VS1 RELEASE 3.1 JOB LIST MGR. COMPONENT NO. 5741-SC1-BJ OS/VS1 RELEASE 3.1 JOB LIST MGR. COMPONENT NO. 5741-SC1-BJ OS/VS1 RELEASE 3.1 SYSTEM LOG. COMPONENT NO. 5741-SC1-BJ OS/VS1 RELEASE 3.1
99 99 99 99 99 99 99 99 99 99 99 99 99	**ST00-5230-2 **ST00-5231-4 **ST00-5232-1 **ST00-5234-2 **ST00-5234-2 **ST00-5236-0 **ST00-5238-1 **ST00-5239-1 **ST00-5240-2 ST00-5242-1 **ST00-5242-1 **ST00-5244-0 **ST00-5244-1 **ST00-5245-1 **ST00-5246-1 **ST00-5248-4 **ST00-5248-4	**SSC0-6050 **SSC0-7010 **SSC0-7616 **SSC0-7620 **SSC0-7597 **SSC0-7230	 IBCDASDI COMPONENT NO. 5741-SC1-II OS/VS1 RELEASE 3.1 IEBSTATR COMPONENT NO. 5741-SC1-UE OS/VS1 RELEASE 3.1 PASSWORD PROTECT COMPONENT NO. 5741-SC1-DC OS/VS1 RELEASE 3.1 RES COMPONENT NO. 5741-SC1-UE OS/VS1 RELEASE 3.1 IEBEDIT COMPONENT NO. 5741-SC1-UP OS/VS1 RELEASE 3.1 RES COMPONENT NO. 5741-SC1-UP OS/VS1 RELEASE 3.1 RES COMPONENT NO. 5741-SC1-UP OS/VS1 RELEASE 3.1 NIP COMPONENT NO. 5741-SC1-UP OS/VS1 RELEASE 3.1 NIP COMPONENT NO. 5741-SC1-UP OS/VS1 RELEASE 3.1 IDCAMS COMPONENT NO. 5741-SC1-UP OS/VS1 RELEASE 3.1 3896 DOC PROC COMPONENT NO. 5741-SC1-DK OS/VS1 RELEASE 3.1 VIAM COMPONENT NO. 5741-SC1-DK OS/VS1 RELEASE 3.1 3886 OCR COMPONENT NO. 5741-SC1-DL OS/VS1 RELEASE 3.1 VSAM COMPONENT NO. 5741-SC1-DL OS/VS1 RELEASE 3.1 ISSP COMPONENT NO. 5741-SC1-DL OS/VS1 RELEASE 3.1 SYS. GEN. COMPONENT NO. 5741-SC1-DL OS/VS1 RELEASE 3.1 ISSP COMPONENT NO. 5741-SC1-DL OS/VS1 RELEASE 3.1 IMCOSJQD COMPONENT NO. 5741-SC1-DL OS/VS1 RELEASE 3.1 IMCOSJQD COMPONENT NO. 5741-SC1-SU OS/VS1 RELEASE 3.1 ISS HOST SUPPORT COMPONENT NO. 5741-SC1-SU OS/VS1 RELEASE 3.1 IDG LIST MGR. COMPONENT NO. 5741-SC1-BJ OS/VS1 RELEASE 3.1 ODG LIST MGR. COMPONENT NO. 5741-SC1-BJ OS/VS1 RELEASE 3.1 MODULE/MACRO TOTAL SYSTEM INDEX (5741-SC1 COMPONENTS) OS/VS1 RELEASE 3.1
99 99 99 99 99 99 99 99 99 99 99 99 99	**ST00-5230-2 **ST00-5231-4 **ST00-5232-1 **ST00-5233-3 **ST00-5234-2 **ST00-5236-0 **ST00-5236-0 **ST00-5238-1 **ST00-5240-2 ST00-5240-2 ST00-5242-1 **ST00-5242-1 **ST00-5244-0 **ST00-5244-0 **ST00-5244-1 **ST00-5244-1 **ST00-5244-1 **ST00-5244-1 **ST00-5248-4 **ST00-5249-4 **ST00-5249-4	**SSC0-6050 **SSC0-7010 **SSC0-7616 **SSC0-7620 **SSC0-7597 **SSC0-7230 **SSC0-7282 **SSC0-7450	 IBCDASDI COMPONENT NO. 5741-SC1-II OS/VS1 RELEASE 3.1 IEBSTATR COMPONENT NO. 5741-SC1-UE OS/VS1 RELEASE 3.1 PASSWORD PROTECT COMPONENT NO. 5741-SC1-DC OS/VS1 RELEASE 3.1 RES COMPONENT NO. 5741-SC1-CC OS/VS1 RELEASE 3.1 IEBEDIT COMPONENT NO. 5741-SC1-U9 OS/VS1 RELEASE 3.1 RES COMPONENT NO. 5741-SC1-DB OS/VS1 RELEASE 3.1 EX F/P SIMULATOR COMPONENT NO. 5741-SC1-CP OS/VS1 RELEASE 3.1 NIP COMPONENT NO. 5741-SC1-C8 OS/VS1 RELEASE 3.1 IDCAMS COMPONENT NO. 5741-SC1-C8 OS/VS1 RELEASE 3.1 WTAM COMPONENT NO. 5741-SC1-DG OS/VS1 RELEASE 3.1 IDCAMS COMPONENT NO. 5741-SC1-DG OS/VS1 RELEASE 3.1 3886 OCR COMPONENT NO. 5741-SC1-DL OS/VS1 RELEASE 3.1 VSAM COMPONENT NO. 5741-SC1-DL OS/VS1 RELEASE 3.1 IDSF COMPONENT NO. 5741-SC1-DL OS/VS1 RELEASE 3.1 ISSF COMPONENT NO. 5741-SC1-DL OS/VS1 RELEASE 3.1 ISSF COMPONENT NO. 5741-SC1-21 OS/VS1 RELEASE 3.1 SSS HOST SUPPORT COMPONENT NO. 5741-SC1-S1 OS/VS1 RELEASE 3.1 IMCOSJQD COMPONENT NO. 5741-SC1-S1 OS/VS1 RELEASE 3.1 IDS LIST MGR. COMPONENT NO. 5741-SC1-BJ OS/VS1 RELEASE 3.1 ODD LIST MGR. COMPONENT NO. 5741-SC1-BJ OS/VS1 RELEASE 3.1 SYSTEM LOG. COMPONENT NO. 5741-SC1-BJ OS/VS1 RELEASE 3.1
99 99 99 99 99 99 99 99 99 99 99 99 99	**ST00-5230-2 **ST00-5231-4 **ST00-5232-1 **ST00-5234-2 **ST00-5234-2 **ST00-5236-0 **ST00-5238-1 **ST00-5239-1 **ST00-5240-2 ST00-5242-1 **ST00-5242-1 **ST00-5244-0 **ST00-5244-1 **ST00-5245-1 **ST00-5246-1 **ST00-5248-4 **ST00-5248-4	**SSC0-6050 **SSC0-7010 **SSC0-7616 **SSC0-7620 **SSC0-7597 **SSC0-7230	 IBCDASDI COMPONENT NO. 5741-SC1-II OS/VS1 RELEASE 3.1 IERSTATR COMPONENT NO. 5741-SC1-UE OS/VS1 RELEASE 3.1 PASSWORD PROTECT COMPONENT NO. 5741-SC1-DC OS/VS1 RELEASE 3.1 RES COMPONENT NO. 5741-SC1-UE OS/VS1 RELEASE 3.1 IEBEDIT COMPONENT NO. 5741-SC1-UP OS/VS1 RELEASE 3.1 RES COMPONENT NO. 5741-SC1-UP OS/VS1 RELEASE 3.1 RES COMPONENT NO. 5741-SC1-UP OS/VS1 RELEASE 3.1 NIP COMPONENT NO. 5741-SC1-UP OS/VS1 RELEASE 3.1 NIP COMPONENT NO. 5741-SC1-UP OS/VS1 RELEASE 3.1 IDCAMS COMPONENT NO. 5741-SC1-UP OS/VS1 RELEASE 3.1 IDCAMS COMPONENT NO. 5741-SC1-UP OS/VS1 RELEASE 3.1 3890 DOC PROC COMPONENT NO. 5741-SC1-DK OS/VS1 RELEASE 3.1 VIAM COMPONENT NO. 5741-SC1-DL OS/VS1 RELEASE 3.1 VSAM COMPONENT NO. 5741-SC1-DL OS/VS1 RELEASE 3.1 ISSP COMPONENT NO. 5741-SC1-DL OS/VS1 RELEASE 3.1 ISSP COMPONENT NO. 5741-SC1-UP OS/VS1 RELEASE 3.1 ISSP COMPONENT NO. 5741-SC1-DL OS/VS1 RELEASE 3.1 ISSP COMPONENT NO. 5741-SC1-DL OS/VS1 RELEASE 3.1 ISSP COMPONENT NO. 5741-SC1-DL OS/VS1 RELEASE 3.1 ISSP COMPONENT NO. 5741-SC1-SI OS/VS1 RELEASE 3.1 ISSP COMPONENT NO. 5741-SC1-SI OS/VS1 RELEASE 3.1 ISSP COMPONENT NO. 5741-SC1-21 OS/VS1 RELEASE 3.1 IMCOSJQD COMPONENT NO. 5741-SC1-SI OS/VS1 RELEASE 3.1 SYS HOST SUPPORT COMPONENT NO. 5741-SC1-DS OS/VS1 RELEASE 3.1 IMCOSJQD COMPONENT NO. 5741-SC1-BJ OS/VS1 RELEASE 3.1 SYSTEM LOG. COMPONENT NO. 5741-SC1-BE OS/VS1 RELEASE 3.1 SYSTEM LOG. COMPONENT NO. 5741-SC1-BE OS/VS1 RELEASE 3.1 SYSTEM LOG. COMPONENT NO. 5741-SC1-BE OS/VS1 RELEASE 3.1
99 99 99 99 99 99 99 99 99 99 99 99 99	**ST00-5230-2 **ST00-5231-4 **ST00-5232-1 **ST00-5234-2 **ST00-5234-2 **ST00-5236-0 **ST00-5236-0 **ST00-5238-1 **ST00-5239-1 **ST00-5240-2 ST00-5242-1 **ST00-5242-1 **ST00-5244-0 **ST00-5245-1 **ST00-5245-1 **ST00-5246-1 **ST00-5248-4 **ST00-5249-4 **ST00-5250-3 **ST00-5275-1	**SSC0-6050 **SSC0-7010 **SSC0-7616 **SSC0-7620 **SSC0-7597 **SSC0-7230 **SSC0-7282 **SSC0-7450	 IBCDASDI COMPONENT NO. 5741-SC1-II OS/VS1 RELEASE 3.1 IEBSTATR COMPONENT NO. 5741-SC1-UE OS/VS1 RELEASE 3.1 PASSWORD PROTECT COMPONENT NO. 5741-SC1-UE OS/VS1 RELEASE 3.1 RES COMPONENT NO. 5741-SC1-UP OS/VS1 RELEASE 3.1 IEBEDIT COMPONENT NO. 5741-SC1-UP OS/VS1 RELEASE 3.1 RES COMPONENT NO. 5741-SC1-UP OS/VS1 RELEASE 3.1 RES COMPONENT NO. 5741-SC1-UP OS/VS1 RELEASE 3.1 RES COMPONENT NO. 5741-SC1-UP OS/VS1 RELEASE 3.1 XF/P SIMULATOR COMPONENT NO. 5741-SC1-UP OS/VS1 RELEASE 3.1 NIP COMPONENT NO. 5741-SC1-23 OS/VS1 RELEASE 3.1 VTAM COMPONENT NO. 5741-SC1-DK OS/VS1 RELEASE 3.1 3896 DOC PROC COMPONENT NO. 5741-SC1-DL OS/VS1 RELEASE 3.1 3896 OCR COMPONENT NO. 5741-SC1-DL OS/VS1 RELEASE 3.1 VSAM COMPONENT NO. 5741-SC1-DE OS/VS1 RELEASE 3.1 VSAM COMPONENT NO. 5741-SC1-DL OS/VS1 RELEASE 3.1 ISSP COMPONENT NO. 5741-SC1-DL OS/VS1 RELEASE 3.1 SSS GEN. COMPONENT NO. 5741-SC1-JO OS/VS1 RELEASE 3.1 SSS GEN. COMPONENT NO. 5741-SC1-19 OS/VS1 RELEASE 3.1 SSS HOST SUPPORT COMPONENT NO. 5741-SC1-SU OS/VS1 RELEASE 3.1 JOB LIST MGR. COMPONENT NO. 5741-SC1-BJ OS/VS1 RELEASE 3.1 JOB LIST MGR. COMPONENT NO. 5741-SC1-BJ OS/VS1 RELEASE 3.1 SYSTEM LOG. COMPONENT NO. 5741-SC1-BJ OS/VS1 RELEASE 3.1 SYSTEM STATUS COMPONENT NO. 5741-SC1-BJ OS/VS1 RELEASE 3.1 SYSTEM STATUS COMPONENT NO. 5741-SC1-BE OS/VS1 RELEASE 3.1 SYSTEM STATUS COMPONENT NO. 5741-SC1-BE OS/VS1 RELEASE 3.1 ACCESS METHOD SERVICES, LISTINGS - DOS/VS RELEASE 3.1 ACCESS METHOD SERVICES, LISTINGS - DOS/VS RELEASE 3.1
99 99 99 99 99 99 99 99 99 99 99 99 99	**ST00-5230-2 **ST00-5231-4 **ST00-5232-1 **ST00-5233-3 **ST00-5234-2 **ST00-5236-0 **ST00-5236-0 **ST00-5238-1 **ST00-5240-2 ST00-5240-2 ST00-5242-1 **ST00-5242-1 **ST00-5244-0 **ST00-5244-0 **ST00-5244-1 **ST00-5244-1 **ST00-5244-1 **ST00-5244-1 **ST00-5248-4 **ST00-5249-4 **ST00-5249-4	**SSC0-6050 **SSC0-7010 **SSC0-7616 **SSC0-7620 **SSC0-7597 **SSC0-7230 **SSC0-7282 **SSC0-7450	 IBCDASDI COMPONENT NO. 5741-SC1-II OS/VS1 RELEASE 3.1 IEBSTATR COMPONENT NO. 5741-SC1-UE OS/VS1 RELEASE 3.1 PASSWORD PROTECT COMPONENT NO. 5741-SC1-DC OS/VS1 RELEASE 3.1 RES COMPONENT NO. 5741-SC1-CC OS/VS1 RELEASE 3.1 IEBEDIT COMPONENT NO. 5741-SC1-UP OS/VS1 RELEASE 3.1 RES COMPONENT NO. 5741-SC1-DB OS/VS1 RELEASE 3.1 RES COMPONENT NO. 5741-SC1-DB OS/VS1 RELEASE 3.1 EX F/P SIMULATOR COMPONENT NO. 5741-SC1-CP OS/VS1 RELEASE 3.1 NIP COMPONENT NO. 5741-SC1-C8 OS/VS1 RELEASE 3.1 IDCAMS COMPONENT NO. 5741-SC1-DE OS/VS1 RELEASE 3.1 IDCAMS COMPONENT NO. 5741-SC1-DL OS/VS1 RELEASE 3.1 3896 OCR COMPONENT NO. 5741-SC1-DL OS/VS1 RELEASE 3.1 VSAM COMPONENT NO. 5741-SC1-DL OS/VS1 RELEASE 3.1 VSAM COMPONENT NO. 5741-SC1-DL OS/VS1 RELEASE 3.1 ISSP COMPONENT NO. 5741-SC1-DL OS/VS1 RELEASE 3.1 ISSP COMPONENT NO. 5741-SC1-DL OS/VS1 RELEASE 3.1 ISSF COMPONENT NO. 5741-SC1-SC1-SI OS/VS1 RELEASE 3.1 ISSS GEN. COMPONENT NO. 5741-SC1-SI OS/VS1 RELEASE 3.1 IMCOSJQD COMPONENT NO. 5741-SC1-DJ OS/VS1 RELEASE 3.1 ISSS HOST SUPPORT COMPONENT NO. 5741-SC1-SI OS/VS1 RELEASE 3.1 ISSS HOST SUPPORT COMPONENT NO. 5741-SC1-SI OS/VS1 RELEASE 3.1 ISSS HOST SUPPORT COMPONENT NO. 5741-SC1-SI OS/VS1 RELEASE 3.1 SSS HOST SUPPORT COMPONENT NO. 5741-SC1-SI OS/VS1 RELEASE 3.1 SSS HOST SUPPORT COMPONENT NO. 5741-SC1-BI OS/VS1 RELEASE 3.1 SSS HOST SUPPORT COMPONENT NO. 5741-SC1-BI OS/VS1 RELEASE 3.1 SSTEM LOG. COMPONENT NO. 5741-SC1-BI OS/VS1 RELEASE 3.1 SYSTEM LOG. COMPONENT NO. 5741-SC1-BI OS/VS1 RELEASE 3.1 SYSTEM LOG. COMPONENT NO. 5741-SC1-BI OS/VS1 RELEASE 3.1 SYSTEM STATUS COMPONENT NO. 5741-SC1-BI OS/VS1 RELEASE 3.1 SYSTEM STATUS COMPONENT NO. 5741-SC1-BE OS/VS1 RELEASE 3.1 SYSTEM STATUS COMPONENT NO. 5741-SC1-BI OS/VS1 RELEASE 3.1 SYSTEM STATUS COMPONENT NO. 5741-S
99 99 99 99 99 99 99 99 99 99 99 99 99	<pre>**ST00-5230-2 **ST00-5231-4 **ST00-5232-1 **ST00-5234-2 **ST00-5234-2 **ST00-5236-0 **ST00-5236-0 **ST00-5238-1 **ST00-5239-1 **ST00-5240-2 ST00-5241-0 **ST00-5244-0 **ST00-5244-1 **ST00-5244-1 **ST00-5244-1 **ST00-5244-4 **ST00-5249-4 **ST00-5249-4 **ST00-5249-4 **ST00-5275-1 **ST00-5276-2</pre>	**SSC0-6050 **SSC0-7010 **SSC0-7616 **SSC0-7620 **SSC0-7597 **SSC0-7230 **SSC0-7282 **SSC0-7450 **SSC0-7450	 IBCDASDI COMPONENT NO. 5741-SC1-II OS/VS1 RELEASE 3.1 IERSTATR COMPONENT NO. 5741-SC1-UE OS/VS1 RELEASE 3.1 PASSWORD PROTECT COMPONENT NO. 5741-SC1-UE OS/VS1 RELEASE 3.1 RES COMPONENT NO. 5741-SC1-UP OS/VS1 RELEASE 3.1 IEBEDIT COMPONENT NO. 5741-SC1-UP OS/VS1 RELEASE 3.1 RES COMPONENT NO. 5741-SC1-UP OS/VS1 RELEASE 3.1 RES COMPONENT NO. 5741-SC1-UP OS/VS1 RELEASE 3.1 RES COMPONENT NO. 5741-SC1-UP OS/VS1 RELEASE 3.1 XI <l< td=""></l<>
99 99 99 99 99 99 99 99 99 99 99 99 99	**ST00-5230-2 **ST00-5231-4 **ST00-5232-1 **ST00-5234-2 **ST00-5234-2 **ST00-5236-0 **ST00-5236-0 **ST00-5238-1 **ST00-5239-1 **ST00-5240-2 ST00-5242-1 **ST00-5242-1 **ST00-5244-0 **ST00-5245-1 **ST00-5245-1 **ST00-5246-1 **ST00-5248-4 **ST00-5249-4 **ST00-5250-3 **ST00-5275-1	**SSC0-6050 **SSC0-7010 **SSC0-7616 **SSC0-7620 **SSC0-7597 **SSC0-7230 **SSC0-7282 **SSC0-7450	 IBCDASDI COMPONENT NO. 5741-SC1-II OS/VS1 RELEASE 3.1 IERSTATR COMPONENT NO. 5741-SC1-UE OS/VS1 RELEASE 3.1 PASSWORD PROTECT COMPONENT NO. 5741-SC1-UE OS/VS1 RELEASE 3.1 RES COMPONENT NO. 5741-SC1-UP OS/VS1 RELEASE 3.1 IEBEDIT COMPONENT NO. 5741-SC1-UP OS/VS1 RELEASE 3.1 RES COMPONENT NO. 5741-SC1-UP OS/VS1 RELEASE 3.1 RES COMPONENT NO. 5741-SC1-UP OS/VS1 RELEASE 3.1 EX F/P SIMULATOR COMPONENT NO. 5741-SC1-UP OS/VS1 RELEASE 3.1 NIP COMPONENT NO. 5741-SC1-23 OS/VS1 RELEASE 3.1 VTAM COMPONENT NO. 5741-SC1-DK OS/VS1 RELEASE 3.1 3896 DOC PROC COMPONENT NO. 5741-SC1-DG OS/VS1 RELEASE 3.1 3896 OCR COMPONENT NO. 5741-SC1-DL OS/VS1 RELEASE 3.1 SB96 OCR COMPONENT NO. 5741-SC1-DL OS/VS1 RELEASE 3.1 SSM COMPONENT NO. 5741-SC1-DL OS/VS1 RELEASE 3.1 ISSP COMPONENT NO. 5741-SC1-DL OS/VS1 RELEASE 3.1 SSS GEN. COMPONENT NO. 5741-SC1-DL OS/VS1 RELEASE 3.1 SSS GEN. COMPONENT NO. 5741-SC1-DL OS/VS1 RELEASE 3.1 SSS GEN. COMPONENT NO. 5741-SC1-DI OS/VS1 RELEASE 3.1 SSS GEN. COMPONENT NO. 5741-SC1-19 OS/VS1 RELEASE 3.1 SSS HOST SUPPORT COMPONENT NO. 5741-SC1-SO OS/VS1 RELEASE 3.1 JOB LIST MGR. COMPONENT NO. 5741-SC1-BJ OS/VS1 RELEASE 3.1 SYSTEM LOG. COMPONENT NO. 5741-SC1-BJ OS/VS1 RELEASE 3.1 SYSTEM STATUS COMPONENT NO. 5741-SC1-BE OS/VS1 RELEASE 3.1 SYSTEM STATUS COMPONENT NO. 5741-SC1-BE OS/VS1
99 99 99 99 99 99 99 99 99 99 99 99 99	<pre>**ST00-5230-2 **ST00-5231-4 **ST00-5232-1 **ST00-5234-2 **ST00-5234-2 **ST00-5236-0 **ST00-5236-0 **ST00-5238-1 **ST00-5239-1 **ST00-5240-2 ST00-5241-0 **ST00-5244-0 **ST00-5244-1 **ST00-5244-1 **ST00-5244-1 **ST00-5244-4 **ST00-5249-4 **ST00-5249-4 **ST00-5249-4 **ST00-5275-1 **ST00-5276-2</pre>	**SSC0-6050 **SSC0-7010 **SSC0-7616 **SSC0-7620 **SSC0-7597 **SSC0-7230 **SSC0-7282 **SSC0-7450 **SSC0-7450	 IBCDASDI COMPONENT NO. 5741-SC1-II OS/VS1 RELEASE 3.1 IERSTATR COMPONENT NO. 5741-SC1-UE OS/VS1 RELEASE 3.1 PASSWORD PROTECT COMPONENT NO. 5741-SC1-UE OS/VS1 RELEASE 3.1 RES COMPONENT NO. 5741-SC1-UP OS/VS1 RELEASE 3.1 IEBEDIT COMPONENT NO. 5741-SC1-UP OS/VS1 RELEASE 3.1 RES COMPONENT NO. 5741-SC1-UP OS/VS1 RELEASE 3.1 RES COMPONENT NO. 5741-SC1-UP OS/VS1 RELEASE 3.1 RES COMPONENT NO. 5741-SC1-UP OS/VS1 RELEASE 3.1 XI <l< td=""></l<>

99	**ST00-5278-2	
99	**ST00-5279-2	
99	**ST00-5280-2	
99	**ST00-5281-2	
99	**ST00-5282-2	
99	**ST00-5283-2	
99	**ST00-5284-2	**SNC7-1986
99	**ST00-5285-2	
99	**ST00-5286-3	
99	ST00-5287-0	**SNC7-1989
99	ST00-5288-0	
99	**ST00-5289-1	
99	ST00-5290-0	**SNC7-1990
99	**ST00-5291-1	
30	**GT21-5097-0	
50		
34 36	GT24-5090-0 GT24-5091-2	**GN24-5454
37	GT24-5093-0	
34	GT24-5094-0	
34 36	GT24-5095-0 **GT24-5099-0	
36	**GT24-5100-0	
36	**GT24-5103-0	
30	**GT24-5106-0	
30	**GT24-5107-0	**GN24-5478
30	GT26-3783-2	**GN26-0763
36	GT26-3784-2	
34	**GT26-3790-1	
34 34	GT26-3791-0 GT26-3792-0	**GN26-0760
30	GT26-3795-1	++6120 0700
31 30	GT26-3813-1 GT26-3818-0	
30	GT26-3818-0	
30	#*GT26-3830-0	
30	**GT26-3830-0	
30	**GT26-3838-0	
36	GT27-6979-2	
30	GT27-6980-0	**GN27-1397
34 34	GT28-0601-0 GT28-0604-0	
36	GT28-0618-2	
30	GT28-0631-2	
37	GT28-0632-0	**GN28-2560
37	GT28-0633-1	**GN28-2540
37 37	GT28-0636-0 GT28-0638-0	
37	GT28-0640-0	
39 39	GT28-0644-0 GT28-0645-0	
39	GT28-0646-0	**GN28-2537
39	GT28-0648-0	
37 34	GT28-0666-0 GT28-0667-0	**GN28-2556
37	GT28-0668-0	

JOB CONTROL LISTINGS - DOS/VS RELEASE 30 - COMPONENT NO. 5745-SC-JCL LIBRARIAN LISTINGS - DOS/VS RELEASE 30 - COMPONENT NO. 5745-SC-LBR LINKAGE EDITOR LISTINGS - DOS/VS RELEASE 30 - COMPONENT NO. 5745-SC-LNK P D AIDS LISTINGS - DOS/VS RELEASE 30 - COMPONENT NO. 5745-SC-DDA 5745-SC-PDA RMSR LISTINGS - DOS/VS RELEASE 30 - COMPONENT NO. 5745-SC-RMS SYSTEM UTILITY PROGRAM LISTINGS - DOS/VS RELEASE 30 COMPONENT NO. 5745-SC-UTL VSAM LISTINGS - DOS/VS RELEASE 30 - COMPONENT NO. 5745-SC-VSM DOS DISTRIBUTION PROGRAM LISTINGS - DOS/VS RELEASE 30 DOS DISTRIBUTION PROGRAM LISTINGS - DOS/VS RELEASE 30 - COMPONENT NO. 5745-SC-DIS MICROFICHE INDEX LISTINGS - DOS/VS RELEASE 30 - COMPONENT NO. 5745 VTAM LISTINGS - DOS/VS RELEASE 30 - COMPONENT NO. 5745-SC-VTM TOLTEP LISTINGS - DOS/VS RELEASE 30 - COMPONENT NO. 5745-SC-TLT SUBSYSTEM SUPPORT SERVICES LISTINGS - DOS/VS RELEASE 30 - COMPONENT NO. 5745-SC-SSS COMPONENT NO. 5745-SC-SSS Solo FINANCE COMM. SYSTEM LISTINGS - DOS/VS RELEASE 30 - COMPONENT NO. 5745-SC-124 POWER/VS LISTINGS - DOS/VS RELEASE 30. - COMPONENT NO. 5745-SC-PWR OS AND OS/VS PROGRAMMING SUPPORT FOR IBM 3505 CARD READER OS AND OS/VS PROGRAMMING SUPPORT FOR 1EM 3505 CARD READ AND 3525 CARD PUNCH OS/VS1 RELEASE 2.0, 2.6, 3.0, 3.1 OS/VS2 RELEASE 1.0, 1.6, 1.7, 2.0 OS/VS1 PLANNING AND USE GUIDE - PROGRAM NUMBER 5741 OS/VS PROGRAMMER'S REFERENCE DIGEST OS/VS2 RELEASE 1.0, 1.6 AND OS/VS1 RELEASE 2.0, 2.6 OS/VS1 DEBUGGING GUIDE OS/US1 DEBUGGING PORTHAWEC OS/VS1 STORAGE ESTIMATES DOS TO OS/VS1 IMPLEMENTATION GUIDE OS/VS1 JCL REFERENCE COMPONENT NO. 5741-SC1-DK OS/VS1 RELEASE 3.0, 3.1 OS/VS1 JCL SERVICES COMPONENT NO. 5741-SC1-DK OS/VS1 RELEASE 3.0,3.1 OS/VS1 SUPERVISOR SERVICES & MICRO INSTRUCTIONS OS/VS1 RELEASE 3.0 OS/VS1 3540 PROGRAMMER'S REF. COMPONENT NO. 5741-SC1-DN OS/VS1 RELEASE 1.0,2.0,3.0,3.1 OS/VS2 3540 PROGRAMMER'S REF. OS/VS2 RELEASE 1.0, 1.6, 1.7, 2.0 OS/VS DATA MANAGEMENT SERVICE GUIDE OS/VS1 RELEASE 1.0, 2.0, 2.6, OS/VS2 RELEASE 1.0, 1.6 OS/VS CHECKPOINT/RESTART OS/VS I RELEASE 2.0, 2.6 OS/VS2 RELEASE 1.0, 1.6 OS/VS SYSTEM GENERATION INTRODUCTION OS/VS1 RELEASE 1.0, 2.0 \$ 2.6 OS/VS1 SYSTEM GENERATION REFERENCE OS/VS2 SYSTEM GENERATOR REFERENCE OS/VS1 TAPE LABELS - RELEASE 1.0, 2.0, 2.6 OS/VS LINKAGE EDITOR AND LOADER OS/VS LINKAGE EDITOR AND LOADER OS/VS1 RELEASE 1.0, 2.0, 2.6 OS/VS2 RELEASE 1.6 OS/VS VSAM PROGRAMMER"S GUIDE OS/VS1 RELEASE 1.6 - OS/VS2 RELEASE 2.6 OS/VS1 ACCESS METHOD (VSAM) OPTION FOR ADVANCED APPLICATIONS RELEASE 2.0, 2.6 OS/VS2 DATA MANAGEMENT OS/VS2 RELEASE 2.0 OS/VS1 DATA MANAGEMENT FOR SYSTEM PROGRAMMERS OS/VS1 RELEASE 3.0 OS/VS VSAM PROGRAMMER'S GUIDE OS/VS2 RELEASE 2.0 OS/VS2 SUPERVISOR SERVICES AND MACRO INSTRUCTIONS OS/VS2 RELEASE 1.6 AND OS/VS1 RELEASE 1.0,2.0,2.6 OS/VS BTAM OS/VS2 RELEASE 1 GUIDE OS/VS2 STORAGE ESTIMATES OS/VS2 RELEASE 1.0,1.6 OS/VS JCL REFERENCES OS/VS2 RELEASE 1.0,1.6,1.7 OS/VS1 - 1.0,2.0,2.6 OS/VS DATA MANAGEMENT FOR SYSTEM PROGRAMMERS OS/VS2 RELEASE 1.6,1.7 OS/VS1 - 1.0,2.0,2.6 OS/VS2 DEBUGGING GUIDE OS/VS2 RELEASE 1.0,1.6,1.7 OS/VS2 SYSTEM PROGRAMMING LIBRARY SERVICE AIDS OS/VS2 RELEASE 1.0, 1.6 AND OS/VS1 RELEASE 1.0,2.0,2.6 OS/VS OLTEP OS/VS SYS1.LOGREC ERROR RECORDING OS/VS DYNAMIC SUPPORT SYSTEM OS/VS2 RELEASE 1.0, 1.6 OS/VS1 RELEASE 2.0, 2.6 OS/VS2 TSO GUIDE OS/VS2 RELEASE 1.0, 1.6 OS/VS2 TSO TERMINAL USER'S GUIDE OS/VS2 RELEASE 1.0,1.6 OS/VS2 TSO COMMAND LANGUAGE REFERENCE OS/VS2 RELEASE 1.0,1.6 OS/VS2 TSO GUIDE TO WRITING A TERMINAL MONITOR PROGRAM OR A COMMAND PROCESSOR OS/VS2 RELEASE 1.0,1.6 OS/VS1 OLTEP - RELEASE 2.0, 2.6 OS/VS2 PLANNING AND USE GUIDE OS/VS2 RELEASE 1.0, 1.6 OS/VS1 SYS1.LOGREC ERROR RECORDING OS/VS1 RELEASE 3.0

37	**GT28-0677-0			OS/VS2 SYSTEM PROGRAMMING LIBRARY: SYS. 1 LOGREC ERROR RECORDING OS/VS2 RELEASE 2.0
	**GT28-0681-0	**GN28-2586		OS/VS2 INITIALIZATION & TUNING GUIDE OS/VS2 RELEASE 2.0
	**GT28-0682-0			OS/VS2 JOB MANAGEMENT, SUPERVISOR, & TSO OS/VS2 RELEASE 2.0
39	GT28-0691-0			OS/VS2 TSO ENHANCEMENTS OS/VS2 RELEASE 1.6,1.7
36	**GT28-0692-0	**GN28-2576		OS/VS2 JCL OS/VS2 RELEASE 2.0
	**GT28-6762-0	**GN28-2487		OS/MVT AND OS/VS2 TSO TERMINALS MANUAL
38 38	GT28-6878-0 GT28-6879-0	**GN24-5466 **GN24-5467		OS/VS1 RES SYSTEM PROGRAMMER'S GUIDE VS1 RELEASE 2.0 AND 2.6 OS/VS1 RES WORKSTATION USERS GUIDE, RELEASE 2.0, 2.6
30	GT30-2025-0			OS TCAM USER'S GUIDE - PROG. NO. 360S-CQ-548
				OS/VS2 RELEASE 1.0 and OS/VS1 RELEASE 1.0, 2.0
21	GT33-4010-1	**GN33-8166		OS/VS2, DOS/VS AMD VM/370 ASSEMBLER LANGUAGE OS/VS2 RELEASE 1.0,1.6,1.7, OS/VS1 - 1.0,2.0,2.6
				DOS/VS - 28,29
21	GT33-4021-1			OS/VS AND VM/370 ASSEMBER PROGRAMMER'S GUIDE
24	0000 4004 0			OS/VS2 RELFASE 1,6,1.7 OS/VS1 1.0,2.0,2.6
21 20	GT33-4024-0 GT33-5370-1			GUIDE TO THE DOS/VS ASSEMBLER - RELEASE 28 INTRODUCTION TO DOS/VS - RELEASE 28
34	GT33-5371-1			DOS/VS SYSTEM MANAGEMENT GUIDE - RELEASE 28
30	GT33-5372-1			DOS/VS DATA MANAGEMENT GUIDE - RELEASE 28
30 30	GT33-5373-1 GT33-5375-0			DOS/VS SUPERVISOR AND I/O MACROS - RELEASE 28 DOS/VS DASD LABELS - RELEASE 28
36	GT33-5376-0	**GN33-8762		DOS/VS SYSTEM CONTROL STATEMENTS - RELEASE 28
34	GT33-5377-0	**GN33-8763	**GN33-8764	DOS/VS SYSTEM GENERATION - RELEASE 28
40 40	GT33-5378-0 GT33-53 79-1			DOS/VS OPERATING PROCEDURES - RELEASE 28 DOS/VS MESSAGE - RELEASE 28
37	GT33-5380-0			DOS/VS SERVICEABILITY AIDS DEBUGGING PROCEDURES
20				RELEASE 28
32 30	GT33-5381-0 GT33-5382-0	**GN35-0010		DOS/VS SYSTEM UTILITIES - RELEASE 28 DOS/VS UTILITIES ACCESS METHOD SERVICES - RELEASE 28
35	GT33-5388-0			MODEL 20 DOS/VS EMULATOR ON SYSTEM/370 - REFERENCE
				RELEASE 28
36 32	GT33-5403-0 GT35-0005-1			DOS/VS PLANNING GUIDE TO POWER/VS RELEASE 2.9 OS/VS UTILITIES - OS/VS1 RELEASE 1.0, 2.0, 2.6
52	G133-0003-1			OS/VS2 RELEASE 1.0, 1.6
30	GT35-0009-0			OS/VS ACCESS METHOD SERVICES
40	GT38-0110-0			OS/VS2 RELEASE 1.6,1.7 OS/VS1 - 2.0,2.6 OPERATORS LIBRARY: OS/VS1 REFERENCE MANUAL
40	GT38-0120-2			OPERATORS LIBRARY OS /VS CONSOLE CONFIGURATIONS
				OS/VS1 RELEASE 2.0, 2.6 OS/VS2 RELEASE 1.0, 1.6
40	GT38-0210-0			OS/VS2 REFERENCE - OS/VS2 RELEASE 1.0,1.6
30 30	GT38-0255-0 GT38-0260-0	** GN27-1431		OPERATOR'S LIBRARY: OS/VS1 DISPLAY CONSOLES OS/VS2 OPERATOR'S GUIDE DISPLAY CONSOLES - OS/VS2 RELEASE
				1.0,1.6
40	GT38-1001-0			OS/VS MESSAGE LIBRARY: VS1 SYSTEM MESSAGES
40	GT38-1002-1			OS/VS2 MESSAGE LIBRARY:VS2 SYSTEM MESSAGES - OS/VS2 RELEASE 1.6
40	GT38-1003-0			OS/VS MESSAGE LIBRARY: SYSTEM CODES
31	GT38-1007-2			OS/VS MESSAGE LIBRARY: LINKAGE EDITOR AND LOADER MESSAGES
40	GT38-1008-0	**GN28-2558		OS/VS1 RELEASE 2.0, 2.6 OS/VS2 RELEASE 1.0, 1.6 OS/VS2 MESSAGE LIBRARY:VS2 SYSTEM CODES - OS/VS2 RELEASE
	0150 1000 0			1.0,1.6
30	GT38-1010-0	**GN24-5462		OS/VS1 MESSAGE LIBRARY: VS1 RES BTAM AND ACCOUNT MESSAGES
21	ST63-8041-0	**SN33-8152	**SN33-8158	RELEASE 2.0, 2.6 OS/VS AND VM/370 ASSEMBLER LOGIC
		0.000 0202		OS/VS2 RELEASE 1.0,1.6,1.7 OS/VS1 - 1.0,2.0,2.6
36	ST64-5155-0			OS/VS1 SUPERVISOR LOGIC
30 36	ST64-5156-0 ST64-5159-0			OS/VS I/O SUPERVISOR LOGIC OS/VS CATALOG MANAGEMENT LOGIC
36	ST64-5160-0			OS/VS1 IPL AND NIP LOGIC
36	ST64-5161-0			OS/VS1 JOB MANAGEMENT LOGIC
30	ST66-3786-2			OS/VS ISAM LOGIC OS/VS2 RELEASE 1.0, 1.6 OS/VS1 RELEASE 1.0, 2.0, 2.6
30	ST66-3787-0	**SN26-8023		OS/VS DADSM LOGIC
30	ST66-3788-2			OS/VS SAM LOGIC - OS/VS2 RELEASE 1.0, 1.6
30	ST66-3789-1	**SN26-8029		OS/VS1 RELEASE 1.0, 2.0, 2.6 OS/VS BDAM LOGIC - OS/VS2 RELEASE 1.0, 1.6
50	5100-5789-1	++5N20-8029		OS/VS1 RELEASE 1.0, 2.0, 2.6
30	ST66-3817-0			OS/VS2 ACCESS METHOD (VSAM) LOGIC COMPONENT NO. 5741-SC1-DE,
				5742-SC1-DF OS/VS2 RELEASE 1.6 and OS/VS1 2.6 RELEASE
36	ST66-3820-0			OS/VS2 RELEASE 1.6 and OS/VS1 2.6 RELEASE OS/VS2 CHECKPOINT/RESTART PLM
30	ST66-3823-0			OS/VS2 I/O SUPERVISOR LOGIC
	**ST66-3826-0 **ST66-3828-0			OS/VS2 CATALOG MANAGEMENT LOGIC OS/VS2 RELEASE 2.0 OS/VS2 DADSM LOGIC OS/VS2 RELEASE 2.0
	**ST66-3832-0			OS/VS2 DADSN LOGIC OS/VS2 RELEASE 2.0
	**ST66-3837-0			OS/VS1 DADSM LOGIC COMPONENT NO. 5741-SC1-D4 OS/VS1 RELEASE
30	ST66-3839-0			3.0,3.1 OS/VS1 OPEN/CLOSE/EOV LOGIC OS/VS1 RELEASE 3.0
	**ST66-3840-0			OS/VSI OPEN/CLOSE/EDV LOGIC OS/VSI RELEASE 5.0 OS/VSI SAM LOGIC COMPONENT NO. 5741-SC1-D0
				OS/VS1 RELEASE 3.0,3.1
30	**ST66-3841-0			OS/VS1 VSAM LOGIC COMPONENT NO. 5741-SC1-DE OS/VS1 RELEASE
37	ST67-7239-0	**SN27-1399		3.0,3.1 OS/VS RECOVERY MANAGEMENT SUPPORT LOGIC
				COMPONENT NOS. 5741-SC1-CE AND 5742-SC1-CE
30	ST67-7246-0	**SN27-1398	**SN27-1401	OS/VS BTAM LOGIC - OS/VS1 RELEASE 1.0, 2.0. 2,6
36	ST68-0605-0			OS/VS2 RELEASE 1.0, 1.6 OS/VS1 SYSTEM DATA AREAS
37	ST68-0635-0	**SN28-2541		OS/VS1 SERVICE AIDS LOGIC - RELEASE 1.0, 2.0, 2.6
· 37 37	ST68-0639-0 ST68-0641-0			OS/VS SYS1.LOGREC ERROR RECORDING LOGIC OS/VS2 DYNAMIC SUPPORT SYSTEM LOGIC COMPONENT
	3100-004 T -0			NOS. 5741-SC1-10, 5742-SC1-10 - OS/VS2 RELEASE 1.0 1.6 AND
				OS/VS1 RELEASE 2.0, 2.6

37 39 39	ST68-0643-0 ST68-0649-0 ST68-0650-0	
39	ST68-0651-0	
39	ST68-0652-0	
39 37 37 37 37 30	**ST68-0654-0 ST68-0662-0 ST68-0669-0 **ST68-0678-0 ST68-6849-0	**SN24-5468
30 30	ST70-2039-1 **ST70-3017-1	
39	ST73-8548-0	
36 37	ST73-8551-0 ST73-8552-0	
36 37 36 31 31 30	ST73-8553-0 ST73-8554-0 ST73-8555-0 ST73-8556-0 ST73-8556-0 ST73-8557-0 ST73-8559-0	
30 30 30	ST73-8560-0 ST73-8562-0 **ST73-8564-1	
36 38 36 20 39	ST73-8565-0 ST73-8566-0 **ST73-8570-0 ST73-8571-0 ST75-0004-0	
32 30	ST75-0005-0 **ST75-0008-0	**SN35-0008 **SN35-0012
30 30 14 14 89	**ST75-0010-0 **ST75-0011-0 **GX09-1000-0 **GX09-1001-0 **GX20-1701-1	
89 07	**GX20-1702-1# **GX20-1705-2	
07	**GX20-1710-2	
89 04 89 04 89	**GX20-1711-1# **GX20-1741-3 **GX20-1751-0 **GX20-1759-3# **GX20-1761-0 **GX20-1787-0	
01 09 07	**GX20-1850-2 **GX20-1878-1 **GX20-1920-1	
23	GX20-1924-1	
20	**GX20-1926-2	
36	**GX20-1927-1	
20 04 89 89 89	GX20-1961-0 **GX20-1972-0 **GX20-8020-1 **GX21-9011-0 **GX21-9017-0	
15 89 89 89 04 89 15 08 08 89	**GX21-9030-0 **GX21-9090-2 **GX21-9091-2 **GX21-9093-2 **GX21-9093-2 **GX21-9106-0 **GX21-9106-0 **GX21-9129-3# *GX21-9129-3# *GX21-9155-0 **GX21-9172-1 **GX21-9172-1 **GX21-9185-0 **GX21-9186-0	

37

ST68-0643-0

OS/VS2 SERVICE AIDS LOGIC - OS/VS2 RELEASE 1.0, 1.6 OS/VS2 TSO CONTROL PLM OS/VS2 RELEASE 1.0, 1.6 OS/VS2 TERMINAL MONITOR PROGRAM AND SERVICE ROUTINES LOGIC OS/VS2 RELEASE 1.0, 1.6 OS/VS2 TSO COMMAND PROCESSOR LOGIC VOLUME 1: ACCOUNT OS/VS2 RELEASE 1.0, 1.6 OS/VS2 COMMAND PROCESSOR LOGIC VOLUME IV - OS/VS2 RELEASE OS/VS2 CONTINUE 1.5.2. 1.0, 1.6 OS/VS2 TERMINAL MESSAGES DIRECTORY OS/VS2 RELEASE 2.0 OS/VS1 OLTEP LOGIC - RELEASE 2.0, 2.6 OS/VS1 SYS1.LOGREC ERROR RECORDING LOGIC OS/VS1 RELEASE 3.0 DIRECTORY OF CONTINUE AND A DIRECTORY AND A DIRECTORY AND A DIRECTORY AND A DIRECTORY A DIRECTORY AND A DIRECTORY AND A DIRECTORY A DIRECTORY AND A DIRECTORY A DIRECTORY A DIRECTORY AND A DIRECTORY OS/VS SYS. 1 LOGREC ERROR RECORDING LOGIC OS/VS2 RELEASE 2.0 OS/VS1 RES RTAM AND WORKSTATION SUPPORT LOGIC RELEASE 2.0, 2.6 OS/VS TCAM LOGIC S/370 SUBSYSTEM SUPPORT SERVICES LOGIC OS/VS1 RELEASE 3.1 OS/VS2 REL. 2.0 OS/VS2 COMMAND PROCESSOR LOGIC VOLUME II: ECLIS - OS/VS2 RELEASE 1.0, 1.6 DOS/VS SUPERVISOR LOGIC - RELEASE 28 DOS/VS ERROR RECOVERY & RECORDING TRANSIENTS LOGIC **RELEASE 28** DOS/VS LOGICAL TRANSIENTS LOGIC - RELEASE 28 DOS/VS SYSTEM SERVICEABILITY - RELEASE 28 DOS/VS JPLAND JOB CONTROL LOGIC - RELEASE 28 DOS/VS LINKAGE EDITOR LOGIC - RELEASE 28 DOS/VS LINKAGE EDITOR LOGIC - RELEASE 28 DOS/VS LINCS VOL. 1 GENERAL INFORMATION & IMPERATIVE MACROS LOGIC - RELEASE 28 DOS/VS LIOCS VOL. 2 SAM LOGIC - RELEASE 28 DOS/VS LIOCS VOL. 2 SAM LOGIC - RELEASE 28 DOS/VS UTILITIES ACCESS METHOD SERVICES LOGIC DOS/VS RELEASE 28, 29 & 30 DOS/VS POWER PROGRAM LOGIC - RELEASE 28 DOS/VS POWER RIE PROGRAM LOGIC - RELEASE 28 DOS/VS POWER RIE PROGRAM LOGIC - RELEASE 28 DOS/VS POWER VS LOGIC DOS/VS RELEASE 28 DOS/VS POWER/VS LOGIC DOS/VS RELEASE 30 DOS/VS POWER/VS LOGIC DOS/VS RELEASE 30 DOS/VS 2 RELEASE 1.0, 1.6 OS/VS2 RELEASE 1.0, 1.6 OS/VS1 UTILITIES LOGIC - RELEASE 1.0, 2.0, 2.6 OS/VS ACCESS METHOD SERVICES LOGIC COMPONENT NOS. 5752-SC1-DK, 5741-SC1-DK, 5742-SC1-DK, OS/VS2 REL. 1.6,1.7, 2.0 OS/VS1 RELEASE DOS/VS IPL AND JOB CONTROL LOGIC - RELEASE 28 2.0 OS/VS1 RELEASE 2.0, 2.6, 3.0, 3.1 OS/VS2 ACCESS METHOD SERVICES LOGIC OS/VS2 RELEASE 2.0 IBM 129-3270 OPERATOR'S REFERENCE SUMMARY IBM 129-3270 (RPQ 8T0105) OPERATOR'S REFERENCE SUMMARY GENERAL PURPOSE SYSTEMS SIMULATOR CODING FORM PROG. NOS. 5734-XS1, XS2, 5736-XS1, XS3, 360A-CS-17X, 19X PROPORTIONAL RECORD LAYOUT FORM 2311 MODEL 1 DISK STORAGE DRIVE CAPACITY AND TRANSMISSION TIME: REFERENCE SUMMARY IBM 2314 DIRECT ACCESS STORAGE FACILITY CAPACITY AND TRANSMISSION TIME REFERENCE CARD IBM SYSTEM/360 RECORD LAYOUT WORKSHEET IBM 1287 OPTICAL READER DOCUMENT TRACING GUIDE IBM 2260 DISPLAY FORMAT IBM 1287 OPTICAL READER DESIGN FORMATS MATHEMATICAL PROGRAMMING INPUT FORM SYSTEM/360 - 1130 DEBUGGING AID DIRECT EVALUATION OF FLOATING POINT NUMBERS IN HEXADECIMAL SYSTEM/370 REFERENCE SUMMARY CARD IBM 3270 INFORMATION DISPLAY SYSTEM REFERENCE SUMMARY IBM 3303 SERIES DISK STORAGE (3333 MODELS 1 AND 11, 3330 MODELS 1, 2 AND 11): REFERENCE SUMMARY IBM VIRTUAL MACHINE FACILITY/370: BASIC LANGUAGE REFERENCE SUMMARY - PROGRAM PROD 5749 IBM VIRTUAL MACHINE FACILITY/370: QUICK GUIDE FOR USERS REFERENCE SUMMARY - PROG. PROD. 5749 ASP VERSION 3 ASYMMETRIC MULTIPROCESSING SYSTEM: OPERATORS REFERENCE BOOKLET - PROG. NO. 360A-CX-15X SUMMARY OF VM/370 CP AND CMS COMMANDS IBM 3890 DOCUMENT PROCESSOR REFERENCE SUMMARY FLOWCHARTING TEMPLATE IBM 1062 PROGRAM TAPE LAYOUT SHEET DEBUGGING AID IBM 1062 PROGRAM TAPE LAYOUT SHEET IBM 1062 TERMINAL RECORD TAPE, DOCUMENT FEED, PRINTER PLANNING CHART IBM PHYSICAL PLANNING TEMPLATE, 1030 DATA COLLECTION SYSTEM RPG OUTPUT-FORMAT SPECIFICATIONS (FORM) RPG EXTENSIONS AND LINE COUNTER SPECIFICATIONS SHEET RPG CONTROL CARD AND FILE DESCRIPTION SPECIFICATIONS FORM RPG CALCULATION SPECIFICATIONS SHEET RPG INPUT SPECIFICATIONS FORM IBM 1288 DOCUMENT GAUGE FOR MACHINE SETUP RPG DEBUGGING TEMPLATE IBM 3740 DATA ENTRY SYSTEM PHYSICAL PLANNING TEMPLATE IBM 3747 DATA CONVERTER REFERENCE CARD IBM 3747 DATA CONVERTER RUN SHEET IBM 3740 JOB INSTRUCTIONS FORM

89 08	**GX21-9187-0 **GX21-9204-2	IE IE
15	**GX22-6834-7	ΡU
05 15	**GX22-6837-5 **GX22-6855-9	24 I E
15	**GX22-6857-8	IE
15	**GX22-6858-7	IB
15	**GX22-6859-5	IB
15	**GX22-6860-6	IE
15	**GX22-6925-1#	IE
15	**GX22-6981-0	IE
01 15	**GX22-6984-2 **GX22-6985-1	IB IB
15	**GX22-7005-1	IE
15	**GX22-7006-1# GX22-7006-0#	IB
15	**GX22-7007-2	IB
15 15	**GX22-7008-1 **GX22-7018-1	IE 32
15	**GX22-7021-1	IB
15	**GX22-7022-2	IF
15 15	**GX22-7023-2 **GX22-7029-0	IE 33
15	**GX22-7031-2	IE
15	**GX22-7032-2	37
15	**GX22-7035-0	34
15	**GX22-7037-0	24
15	**GX22-7038-0	24
15	**GX22-7039-0	24
15	**GX22-7041-0	24
15	**GX22-7042-0	28
15	**GX22-7043-0	28
15	**GX22-7044-0	28
15	**GX22-7045-0	35
15	**GX22-7046-1	38
15	**GX22-7047-0	IB
15	**GX22-7051-0	37
15	**GX22-7052-0	IE
15	**GX22-7053-0	IB
89	**GX24-3092-0	IB
89 89	**GX24-3124-2 **GX24-3139-3	PL IE
89 15	**GX24-3285-1 **GX24-3381-1	IB IB
01	**GX26-1587-0	DE
01	**GX26-1588-0	DE
14 50	**GX26-1618-0 **SX26-3700-0	IB CI
30	**GX27-0024-0	VI
15 89	**GX27-2900-1 **GX27-2901-0	IE IM
89	**GX27-2902-0	IN
89	**GX27-2903-1#	27
89	**GX27-2904-1#	27
89 15	**GX27-2905-0 **GX27-2909-0	IE PH
15 89	**GX27-2917-0 **GX27-2950-0	37 22

BM 3740 SYSTEM PRINT CHART BM 3741 PROGRAMMABLE WORK STATION MODELS 3-4 REFERENCE CARD UNCHED CARD AND TAPE I/O AND PRINTERS. FOR SYSTEM/360 AND SYSTEM/370: IBM PHYSICAL PLANNING TEMPLATE 401 - 2404 AND 2415 MAGNETIC TAPE UNITS BM PHYSICAL PLANNING TEMPLATE: SYSTEM/360 AND SYSTEM/370 MAGNETIC TAPE UNITS AND CONTROLS BM PHYSICAL PLANNING TEMPLATE: SYSTEM/360 AND SYSTEM/370 COMMUNICATIONS EQUIPMENT BM PHYSICAL PLANNING TEMPLATE: SYSTEM/360 AND SYSTEM/370 DATA STORAGE DEVICES BM PHYSICAL PLANNING TEMPLATE: SYSTEM/360 AND SYSTEM/370 CONSOLES AND TERMINALS BM PHYSICAL PLANNING TEMPLATE: SYSTEM/360 AND SYSTEM/370 MAGNETIC AND OPTICAL CHARACTER READERS BM PHYSICAL PLANNING TEMPLATE: SYSTEM/360 AND SYSTEM/370 FIELD ENGINEERING FURNITURE AND TEST EQUIPMENT FIELD ENGINEERING FURNITURE AND TEST EQUIPMENT BM PHYSICAL PLANNING TEMPLATE SYSTEM/360 MODEL 195 BM SYSTEM/370 MODEL 165 OPERATORS REFERENCE CARD BM PHYSICAL PLANNING TEMPLATE: SYSTEM/360 AND SYSTEM/370 CHANNELS: 2860, 2870, AND 2880 BM PHYSICAL PLANNING TEMPLATE: SYSTEM/370 MODEL 145 BM PHYSICAL PLANNING TEMPLATE: SYSTEM/370 MODEL 155 BM PHYSICAL PLANNING TEMPLATE: SYSTEM/370 MODEL 165 BM PHYSICAL PLANNING TEMPLATE: SYSTEM/370 MODEL 135 270 INFORMATION DISPLAY SYSTEM: PHYSICAL PLANNING TEMPLATE BM PHYSICAL PLANNING TEMPLATE: SYSTEM/370 MODEL 125 BM PHYSICAL PLANNING TEMPLATE: SYSTEM/370 MODEL 168 AND MODEL 168 MULTIPROCESSING BM PHYSICAL PLANNING TEMPLATE: SYSTEM/370 MODEL 158 340 DISK STORAGE MODELS A2, B1, AND B2, FOR SYSTEM/370: IBM PHYSICAL PLANNING TEMPLATE BM PHYSICAL PLANNING TEMPLATE 3890 DOCUMENT PROCESSOR 704 COMMUNICATIONS CONTROLLER FOR SYSTEM/370: IBM PHYSICAL PLANNING TEMPLATE 410 MAGNETIC TAPE UNIT MODELS 1 TO 3 AND 3411 MAGNETIC TAPE UNIT AND CONTROL MODELS 1 TO 3 FOR SYSTEM/370: IBM PHYSICAL PLANNING TEMPLATE 401 MAGNETIC TAPE UNIT MODELS 1 TO 6 AND 8, FOR SYSTEM/370: IBM PHYSICAL PLANNING TEMPLATE 415 MAGNETIC TAPE UNIT AND CONTROL MODELS 1 TO 6, FOR SYSTEM/370: IBM PHYSICAL PLANNING TEMPLATE 420 MAGNETIC TAPE UNIT MODELS 5 AND 7, FOR SYSTEM/370: IBM PHYSICAL PLANNING TEMPLATE 495 TAPE CARTRIDGE READER MODEL 1, FOR SYSTEM/370: IBM PHYSICAL PLANNING TEMPLATE 803 TAPE CONTROL MODELS 1 TO 3, FOR SYSTEM/370: IBM PHYSICAL PLANNING TEMPLATE 804 TAPE CONTROL MODELS 1 TO 3, FOR SYSTEM/370: IBM PHYSICAL PLANNING TEMPLATE 816 SWITCHING UNIT MODEL 1, FOR SYSTEM/370: IBM PHYSICAL PLANNING TEMPLATE 540 DISKETTE INPUT/OUTPUT UNIT MODELS B1 AND B2 FOR SYSTEM/370: IEM PHYSICAL PLANNING TEMPLATE 830 STORAGE CONTROL MODELS 1, 2 AND 3 FOR SYSTEM/370 IBM PHYSICAL PLANNING TEMPLATE BM PHYSICAL PLANNING TEMPLATE: 3330 DISK STORAGE MODELS 1, 2, AND 11; 3333 DISK STORAGE & CONTROL MODELS 1 and 11 705 COMMUNICATIONS CONTROLLER FOR SYSTEM/370: PHYSICAL PLANNING TEMPLATE BM PHYSICAL PLANNING TEMPLATE FOR 3881 OPTICAL MARK READER MODELS 1 TO 3 AND 3886 OPTICAL CHARACTER READER MODELS 1 AND BM PHYSICAL PLANNING TEMPLATE 3851 MASS STORAGE FACILITY FOR S/370 BM 1050 DATA COMMUNICATIONS SYSTEM TRANSMISSION - LIMITED MAXIMUM-MESSAGE-RATE GRAPH LANNING CHART, IBM 1050 DATA COMMUNICATION SYSTEM BM 1050 DATA COMMUNICATION SYSTEM, OPERATOR INSTRUCTION SHEET BM 1030 DATA COLLECTION SYSTEM, IBM 1031 PROGRAM CHART BM PHYSICAL PLANNING TEMPLATE, 1050 DATA COMMUNICATIONS SYSTEM ECIMAL/HEXADECIMAL INTEGER CONVERSION CHART ECIMAL/HEXADECIMAL FRACTION CONVERSION CHART BM 2730 TRANSACTION VALIDATION TERMINAL - REFERENCE CARD ICS/VS REFERENCE SUMMARY: MASTER TERMINAL OPERATOR TAM REFERENCE SUMMARY EMPHYSICAL PLANNING TEMPLATE: COMMUNICATIONS TERMINALS MAGE PLANNING CHART - 2760 OPTICAL IMAGE UNIT, REGISTRATION PUNCHING ACME MAGE PLANNING CHART - 2760 OPTICAL IMAGE UNIT REGISTRATION FUNCHING OXBERRY 760 LAYOUT GUIDE (REGISTRATION PUNCHING-ACME) 760 LAYOUT GUIDE (OXBERRY) BM 2760 OPTICAL IMAGE LIMIT AUXILIARY SCREEN OVERLAY GUIDE HYSICAL PLANNING TEMPLATE IBM 2770 DATA COMMUNICATION SYSTEM 770 DATA COMMUNICATION SYSTEM PHYSICAL PLANNING TEMPLATE 250 DISPLAY LAYOUT SHEET

89 39 37	**GX27-2951-0 GX28-0647-2# GX28-0647-1# **GX28-0684-1	IBM 3270 INFORMATION DISPLÄY SYSTEM LAYOUT SHEET OS/VS2 TSO COMMAND LANGUAGE REFERENCE SUMMARY OS AND OS/VS SMP REFERENCE SUMMARY - PROG. NO. 3605-DN-611
37	GX28-0690-1#	AND VS COMPONENT NOS. 5741-SC1-30, 5742-SC1-30 OS/VS DSS COMMAND LANGUAGE REFERENCE SUMMARY CARD
	GX28-0690-0# **GX28-1464-5#	COBOL CODING FORM
24	**GX28-1520-0	IBM REFERENCE CARD - COBOL
	**GX28-6384-0 **SX28-6385-0	IBM FORTRAN IV REFERENCE CARD SYSTEM/370 VS BASIC (TSO REFERENCE SUMMARY)
89	**GX28-6506-4	PROG. NO. 5748-XX1 IBM SYSTEM/360 BASIC ASSEMBLER SHORT CODING FORM
	**GX28-6507-4 **GX28-6509-6#	IBM SYSTEM/360 BASIC ASSEMBLER LONG CODING FORM IBM SYSTEM/360 ASSEMBLER CODING FORM
	**SX28-6813-1	IBM SYSTEM/360 OS/DOS ITF: PLI REFERENCE CARD PROGRAM NUMBERS 5734-RC1, 5736-RC1
23	**SX28-6814-1	IBM SYSTEM/360 OS/DOS ITF: BASIC, REFERENCE CARD, PROG. NOS.
	**GX28-7327-6 **SX28-8193-0	5734-RC3 AND 5736-RC2 FORTRAN CODING FORM IBM FORTRAN INTERACTIVE DEBUG FOR OS (TSO) AND VM/370 (CMS)
24	**SX28-8194-2#	REFERENCE CARD - PROGRAM NUMBER 5734-F05 IBM OS COBOL INTERACTIVE DEBUG REFERENCE CARD - PROGRAM
24	SX28-8194-1# **GX28-8195-0	PRODUCT 5734-CB4 IBM GUIDE TO AMERICAN NATIONAL STANDARD COBOL REFERENCE CARD
29	**SX33-6001-0	DISK OPERATING SYSTEM/360 REFERENCE CARD PL/I OPTIMIZING COMPILER KEYWORDS
29	**SX33-6002-1	OS PL/I CHECKOUT AND OPTIMIZING COMPILERS: KEYWORDS REFERENCE SUMMARY, PROG. NOS. 5734-PL1, -PL2, -PL3
29	**SX33-6005-0	OS PL/I CHECKOUT AND OPTIMIZING COMPILERS: TERMINAL COMMANDS AND COMPILER OPTIONS REFERENCE SUMMARY-PROG. NOS.
	**SX33-8001-0	5734-PL1, PL2, PL3 OS/VS SORT/MERGE REFERENCE SUMMARY PROG. PROD. 5740-SM1
36	GX33-9004-1# GX33-9004-0#	SYSTEM/370 DOS/VS POWER AND POWER RJE COMPONENT NO. 5745-SC-PWR REFERENCE SUMMARY
05	**GX35-5001-0	IBM SYSTEM/360/370 REFERENCE DATA 2401-2404, 2415, 2420, AND 3420 MAGNETIC TAPE UNITS
40	GX38-0227-0	OPERATOR'S LIBRARY: OS/VS2 (JES2) COMMAND LANGUAGE REFERENCE SUMMARY
22	**LYB0-0626-1	APL/360 - DOS ASSEMBLY LISTINGS, PROGRAM NUMBER 5736-XM6, FEATURE CODE 8065,
50	**LYB0-0631-6	FE SERVICE NUMBER 200157 INFORMATION MANAGEMENT SYSTEM (IMS/360) VERS. 2
50	**LYB0-0632-6	DATA BASE LISTINGS, VOL. 3, PROG. PROD. 5734-XX6 INFORMATION MANAGEMENT SYSTEM/360, VERSION 2, VOLUME 4, DATA COMMUNICATION LISTINGS, MICROFICHE
50	**LYB0-0724-2	PROG. PROD. 5734-XX6, FEATURE CODE 8083 CUSTOMER INFORMATION CONTROL SYSTEM/DOS - ENTRY (CICS/DOS-
50	**LYB0-0735-2	ENTRY) LISTINGS, PROG. PROD. 5736-XX6 CUSTOMER INFORMATION CONTROL SYSTEM/DOS STANDARD (CICS/DOS-
50	**LYB0-0781-3	STANDARD) LISTINGS, PROG. PROD. 5736-XX7 CUSTOMER INFORMATION CONTROL SYSTEM/OPERATING SYSTEM STANDARD (CICS/OS-STANDARD) VERSION 2 PROGRAM LISTINGS
50	**LYB0-0834-2	MICROFICHE - PROGRAM NUMBER 5734-XX7 INTERACTIVE QUERY FEATURE (IQF) TO IMS/360: MICROFICHE
50	**LYB0-0839-2 **LNB0-9491	LISTINGS - PROGRAM NUMBER 5734-XX6 DATA LANGUAGE/I DOS/VS LISTING - PROG. NO. 5746-XX1
	**GYB0-0854-2 **GNB0-9093	
	**GYB0-0856-0	IBM S/360, 370 ASYMMETRIC MULTIPROCESSING SYSTEM (ASP VERSION 3): LISTINGS MICROFICHE PROGRAM NUMBER 360A-CX-15X S/370 HASP II VERSION 4 MICROFICHE - PROGRAM NUMBER
	**LYB0-0864-1	370H-TX-001
50		GENERALIZED INFORMATION SYSTEM VERSION 2 (GIS/2) BASIC RETRIEVAL SYSTEM MICROFICHE - PROGRAM NUMBER 5734-XX1
50	**LYB0-0865-0	GENERALIZED INFORMATION SYSTEM VERSION 2 (GIS/2) ARITHMETIC STATEMENT FEATURE MICROFICHE - PROGRAM NUMBER 5734-XX1
50	**LYB0-0866-1	GENERALIZED INFORMATION SYSTEM VERSION 2 (GIS/2) TELEPROCESSING SUPPORT FEATURE MICROFICHE - PROGRAM NUMBER 5734-XX1
50	**LYB0-0867-1	GENERALIZED INFORMATION SYSTEM VERSION 2 (GIS/2) CONTROL STATEMENT FEATURE MICROFICHE - PROGRAM NUMBER 5734-XX1
50	**LYB0-0868-0	GENERALIZED INFORMATION SYSTEM VERSION 2 (GIS/2) PROCESSING
50	**LYB0-0869-1	STATEMENT FEATURE MICROFICHE - PROGRAM NUMBER 5734-XX1 GENERALIZED INFORMATION SYSTEM VERSION 2 (GIS/2) FORMAL
50	**LYB0-0870-1	REPORT FEATURE MICROFICHE - PROGRAM NUMBER 5734-XX1 GENERALIZED INFORMATION SYSTEM VERSION 2 (GIS/2) HIERARCHICAL FILE SUPPORT FEATURE MICROFICHE - PROGRAM
50	**LYB0-0871-1	NUMBER 5734-XX1 GENERALIZED INFORMATION SYSTEM VERSION 2 (GIS/2) UPDATE AND
50	**LYB0-0872-1	CREATE FEATURE MICROFICHE - PROGRAM NUMBER 5734-XX1 GENERALIZED INFORMATION SYSTEM VERSION 2 (GIS/2) UTILITY
50	**LYB0-0873-1	FEATURE MICROFICHE - PROGRAM NUMBER 5734-XX1 GENERALIZED INFORMATION SYSTEM VERSION 2 (GIS/2) EDIT AND
50	**LYB0-0874-1	ENCODE FEATURE MICROFICHE - PROGRAM NUMBER 5734-XX1 GENERALIZED INFORMATION SYSTEM VERSION 2 (GIS/2) FILE MODIFY
		FEATURE MICROFICHE - PROGRAM NUMBER 5734-XX1 GENERALIZED INFORMATION SYSTEM VERSION 2 (GIS/2) DATA
50	**LYB0-0875-1	LANGUAGE/1 QUERY SUPPORT FEATURE MICROFICHE - PROGRAM
50	**LYB0-0876-0	NUMBER 5734-XX1 GENERALIZED INFORMATION SYSTEM VERSION 2 (GIS/2) EXTENDED MULTI-FILE SUPPORT FEATURE MICROFICHE - PROGRAM NUMBER 5734-XX1

99	SYB0-0900-5#	**SNB0-2975 **SNB0-2979	**SNB0-2977	IBM VM/370: CP MICROFICHE - PROGRAM NUMBER 5749-010
99	SYB0-0901-5#	**SNB0-2976 **SNB0-2980	**SNB0-2978	IBM VM/370: CMS MICROFICHE - PROGRAM NUMBER 5749-010
22	**LYB0-2010-0			A PROGRAMMING LANGUAGE SHARED VARIABLE LISTINGS (APLSV)
50	**LYB0-2046-0	**LNB0-3369		PRPQ 5799-AJF FASTER LANGUAGE FACILITY VERSION 1.0 (FLF/CICS/VS): LISTINGS
50	**LYB0-8008-2			PROG. NOS. 5740-XX1 (OS), 5746-XX3 (DOS) CUSTOMER INFORMATION CONTROL SYSTEM/VIRTUAL STORAGE (CICS/VS) LISTINGS (OS) PROG. PROD. 5740-XX1
50	**LYB0-8009-2			CUSTOMER INFORMATION CONTROL SYSTEM/VIRTUAL STORAGE (CICS/VS) LISTINGS (DOS) PROG. PROD. 5746-XX3
50	**LYB0-8016-2# LYB0-8016-0#			INFORMATION MANAGEMENT SYSTEM/VIRTUAL STORAGE (IMS/VS) DATA BASE LISTINGS - SYSTEM MANUAL VOL III PROG. PROD. 5740-XX2
50	**LYB0-8017-2# LYB0-8017-0#			INFORMATION MANAGEMENT SYSTEM/VS (IMS/VS) DATA COMMUNICATION LISTINGS FEATURE SYSTEM MANUAL VOL. IV PROG. PROD. 5740-XX2
50	**LYB0-8018-2# LYB0-8018-0#			INFORMATION MANAGEMENT SYSTEM/VS (IMS/VS) INTERACTIVE QUERY FACILITY (IQF) SYSTEM MANUAL VOL. VI - PROG. PROD. 5740-XX2
50	**LYB0-8023-0			GENERALIZED INFORMATION SYSTEM/VIRTUAL STORAGE (GIS/VS) LISTINGS FOR BASIC QUERY FEATURE PROG. PROD. 5740-XX7
50	**LYB0-8024-0			GENERALIZED INFORMATION SYSTEM/VIRTUAL STORAGE (GIS/VS) LISTINGS FOR ADVANCED QUERY FEATURE PROG. PROD. 5740-XX7
50	**LYB0-8025-0			GENERALIZED INFORMATION SYSTEM/VIRTUAL STORAGE (GIS/VS) LISTINGS FOR MODIFY FEATURE PROG. PROD. 5740-XX7
50	**LYB0-8026-0			GENERALIZED INFORMATION SYSTEM/VIRTUAL STORAGE (GIS/VS) LISTINGS FOR THE UPDATE/CREATE FEATURE PROG. NO. 5740-XX7
99	**GYB0-8501-0			MICROFICHE FOR IBM SYSTEM/370 DISTRIBUTED SYSTEM - PROGRAM NUMBER 360A-TX-032
28	**LYB1-0450-6			S/360 DOS RPG II COMPILER, LISTINGS, PROG. PROD. 5736-RG1
99 33	SYC0-9000-0 **LYC7-0901-1	**SNB5-0202 **LSC0-5304		IBM VM/370 RSCS LISTINGS, PROGRAM NO. 5749-010 Dos 01-0 Sort/Merge Listings - Program Product 5743-SM1
33	**LYC7-0903-2			DOS/VS SORT/MERGE 1.0 LISTING - PROGRAM PRODUCT 5746-SM1
33	**LYC7-0904-1	**LSC0-5311		OS/VS SORT/MERGE, LISTING - PROG. PROD. 5740-SM1 SYSTEM/370 OS MULTIFONT PREPROCESSOR SUPPORT LISTINGS
99	**SYC7-1117-0 **SYC7-1118-0			PROGRAM NUMBER 360A-TX-031 SYSTEM/370 OS/VS MULTIFONT PREPROCESSOR SUPPORT LISTINGS
99	**SYC7-1119-0			PROGRAM NUMBER 5744-AE1 SYSTEM/370 DOS MULTIFONT PREPROCESSOR SUPPORT LISTINGS
99	SYC7-1120-0			PROGRAM NUMBER 360A-TX-031 SYSTEM/370 DOS/VS PREPROCESSOR SUPPORT LISTINGS - PROGRAM
28	**LYC7-1317-2			NUMBER 5747-AA1 IBM DISK OPERATING SYSTEM REPORT PROGRAM GENERATOR II
				AUTO REPORT FEATURE - PROGRAM LISTINGS - PROGRAM NUMBER 5736-RG1
99	**GYC7-1900-0	**GNC7-1903		S/370 DISK OPERATING SYSTEM ASSEMBLER D ASSEMBLY LISTINGS PROGRAM NUMBER 370N-AS-465
99	**GYC7-1901-1# GYC7-1901-0#	**GNC7-1924 GNC7-1901 GNC7-1922	GNC7-1904	SYSTEM/370 DISK OPERATING SYSTEM MICROFICHE ASSEMBLY LISTINGS - SYSTEM CONTROL/BASIC IOCS - PROGRAM NUMBER 370N-CL-453
99	**GYC7-1902-1#			DOS 27.1 DIRECT ACCESS METHOD, ASSEMBLY LISTINGS, PROG. NO. 370N-IO-454
99	**GYC7-1903-0	**GNC7-1905		DOS 27 SEQUENTIAL DISK IOCS MICROFICHE LISTINGS - PROGRAM NUMBER 370N-IO-455
99	**GYC7-1904-0	**GNC7-1906		DOS 27 MAGNETIC TAPE IOCS MICROFICHE LISTINGS - PROGRAM NUMBER 370N-IO-456
	**GYC7-1905-0 **GYC7-1906-0	**GNC7-1907		DOS 27 ISFMS MICROFICHE LISTING - PROGRAM NUMBER 370N-IO-457 DOS-27 PAPER TAPE IOCS - MICROFICHE LISTINGS PROGRAM NUMBER 360N-IO-458
99	**GYC7-1907-0		**GNC7-1923	DOS 27 SYSTEM UTILITY PROGRAMS, 370N-UT-491 MICROFICHE LISTING
	**GYC7-1908-0	**GNC7-1909		S/370 DISK OPERATING SYSTEM ENVIRONMENTAL RECORDING AND EDITING PROGRAM 370N-UT-492
	**GYC7-1909-0	**GNC7-1910		S/370 DISK OPERATING SYSTEM BASIC TELECOMMUNICATIONS ACCESS METHOD ASSEMBLY LISTINGS, PROGRAM NUMBER 370N-CQ-469
	**GYC7-1910-0	**GNC7-1911		S/370 DISK OPERATING SYSTEM QUEUED TELECOMMUNICATIONS ACCESS METHOD ASSEMBLY LISTINGS, PROGRAM NUMBER 370N-CQ-470
	**GYC7-1911-0	**GNC7-1900		SYSTEM/370 DISK OPERATING SYSTEM MICROFICHE ASSEMBLY LISTINGS 3735 TERMINAL SUPPORT - PROGRAM NUMBER 370N-CQ-493
	**GYC7-1912-0	**GNC7-1912		SYSTEM/370 DISK OPERATING SYSTEM MICROFICHE ASSEMBLY LISTINGS OLTEP - PROGRAM NUMBER 370N-DN-481
	**GYC7-1913-0			S/370 DISK OPERATING SYSTEM SYSTEM/370 EMULATOR ASSEMBLY LISTINGS - PROGRAM NUMBER 370N-EU-490 SYSTEM/370 DISK OPERATING SYSTEM MICROFICHE ASSEMBLY
	**GYC7-1914-0	**GNC7-1913		LISTINGS COMPILER I/O MODULES - PROGRAM NUMBER 370N-IO-476
99 99	**GYC7-1915-1# GYC7-1915-0# **GYC7-1916-0	**GNC7-1915		S/370 DISK OPERATING SYSTEM MAGNETIC CHARACTER READER IOCS 370N-IO-477 S/370 DISK OPERATING SYSTEM OPTICAL CHARACTER READER IOCS
99	**GYC7-1917-1			ASSEMBLY LISTINGS - PROGRAM NUMBER 370N-10-478 SYSTEM/370 DISK OPERATING SYSTEM MICROFICHE ASSEMBLY LISTINGS MICROFICHE INDEX
99	**GYC7-1918-0			LISTINGS MICROFICHE INDEX DOS 27 ASSEMBLER F - MICROFICHE LISTING PROGRAM NUMBER 360N-AS-466
99	**GYC7-1919-0			DOS 27 COBOL D - MICROFICHE LISTING PROGRAM NUMBER 360N-CB-452
99	**GYC7-1920-0			DOS 27 ANS COBOL - MICROFICHE LISTING PROGRAM NUMBER 360N-CB-482
99	**GYC7-1921-0	**GNC7-1916		S/370 DISK OPERATING SYSTEM LANGUAGE CONVERSION PROGRAM ASSEMBLY LISTINGS, PROGRAM NUMBER 360N-CV-489
99	**GYC7-1922-0	**GNC7-1917	**GNC7-5119	S/370 DISK OPERATING SYSTEM FORTRAN IV ASSEMBLY LISTINGS - PROGRAM NO. 360N-FO-479

99	**GYC7-1923-0	**GNC7-5120	
99	**GYC7-1924-0	**GNC7-1918	
99	**GYC7-1925-0		
99	**GYC7-1926-0	**GNC7-1919	
99	**GYC7-1927-0	**GNC7-1920	
99	**GYC7-1928-0	**GNC7-1921	
99	**GYC7-1930-0		
99	**GYC7-1931-0		
99	SYC7-1932-1#	**SNC7-1966	**SNC7-2011
99	SYC7-1932-0# SYC7-1933-2#		
0.0	SYC7-1933-1# SYC7-1933-0#	++0107 1062	**************
99	SYC7-1934-1#	**SNC7-1963 **SNC7-2012	**SNC7-1987
99	SYC7-1935-0	**SNC7-1927 **SNC7-1964	**SNC7-1946 **SNC7-1992
99	SYC7-1936-0 SYC7-1937-1#	**SNC7-1947 **SNC7-1998	**SNC7-1967 **SNC7-1999
99 99	SYC7-1937-1# SYC7-1937-0# SYC7-1938-3	**SNC7-1968	++3NC7-1999
99 99	SYC7-1938-3		
"	SYC7-1939-1# SYC7-1939-0#		
99	SYC7-1940-0	**SNC7-1929 **SNC7-1982	**SNC7-1948 **SNC7-2000
99	SYC7-1941-0	**SNC7-1930 **SNC7-1970	**SNC7-1949 **SNC7-1993
99	syc7-1942-1#	**SNC7-1970	**BRC/-1993
99	SYC7-1942-0# SYC7-1943-1#	**SNC7-1971	**SNC7-1997
99	SYC7-1943-0# SYC7-1944-1#	**SNC7-1961	**SNC7-1981
,,	SYC7-1944-0#	**SNC7-2002	
99	SYC7-1945-0	**SNC7-1934 **SNC7-1972	**SNC7-1951 **SNC7-2003
99	SYC7-1946-1# SYC7-1946-0#	**SNC7-1983	**SNC7-2004
99	SYC7-1947-0	**SNC7-1936 **SNC7-1973	**SNC7-1952 **SNC7-2005
99	SYC7-1948-3		
99	SYC7-1949-3		
99	SYC7-1950-3		
99	SYC7-1951-0	**SNC7-1940 **SNC7-1974	**SNC7-1953 **SNC7-2006
99	SYC7-1952-0	**SNC7-1954 **SNC7-1996	**SNC7-1975
99	SYC7-1953-0	**SNC7-1955 **SNC7-1994	**SNC7-1976
99	SYC7-1954-3		
99	SYC7-1955-0	**SNC7-1956 **SNC7-2007	**SNC7-1977
99	SYC7-1956-2# SYC7-1956-1#	SNC7-1984	
99	SYC7-1956-0# SYC7-1957-0	**SNC7-1957	**SNC7-1965
99	SYC7-1958-3	**SNC7-1991	
99	SYC7-1959-0	**SNC7-1944	**SNC7-1958
99	SYC7-1960-0	**SNC7-1978 **SNC7-1959 **SNC7-2009	**SNC7-2008 **SNC7-1979
99	SYC7-1961-0	**SNC7-1960 **SNC7-2010	**SNC7-1980
99	SYC7-1962-3		
99	SYC7-1963-3	**SNC7-2013	
99	SYC7-1964-3		
99	SYC7-1965-4#		
_	SYC7-1965-3# SYC7-1965-2#		
99	**SYC7-1968-1# SYC7-1968-0#	**SNC7-2014 SNC7-2014	

DOS 27 FORTRAN LIBRARY SUB PROGRAM MICROFICHE LISTINGS
PROGRAM NUMBER 360N-LM-480
S/370 DISK OPERATING SYSTEM PL/1 ASSEMBLY LISTINGS, PROGRAM NUMBER 360N-PL-464
DOS 27 DISK SORT/MERGE-MICROFICHE LISTINGS - PROGRAM
NUMBER 360N-SM-450 S/370 DISK OPERATING SYSTEM MODULAR SORT/MERGE ASSEMBLY
LISTINGS PROGRAM NUMBER 360N-SM-483
DOS 27 UTILITIES GROUP I - MICROFICHE LISTINGS - PROGRAM
NUMBER 360N-UT-461
S/370 DISK OPERATING SYSTEM GROUP 2 UTILITIES TAPE 360N-UT-462
DOS 27.1 UTILITIES GROUP 3 MICROFICHE LISTING - PROGRAM
NUMBER 360N-UT-463 S/370 DISK OPERATING SYSTEM MPS UTILITY MACROS MICROFICHE
ASSEMBLY LISTINGS, PROG. NO. 360N-UT-471
DISK OPERATING SYSTEM/VIRTUAL STORAGE ATTENTION ROUTINES
LISTINGS - COMPONENT NUMBER 5745-SC-AIT DISK OPERATING SYSTEM/VIRTUAL STORAGE ACCESS METHOD SERVICES
PROG PROD 5745-SC-AMS
DOS/VS ASSEMBLER LISTINGS, COMPONENT NO. 5745-SC-ASM
DISK OPERATING SYSTEM/VIRTUAL STORAGE BTAM LISTINGS
COMPONENT NUMBER 5745-SC-BTM
DISK OPERATING SYSTEM/VIRTUAL STORAGE CHECKPOINT/RESTART LISTINGS - COMPONENT NUMBER 5745-SC-CKR
DISK OPERATING SYSTEM/VIRTUAL STORAGE DIRECT ACCESS METHOD
LISTINGS - COMPONENT NUMBER 5745-SC-DAM
DISK OPERATING SYSTEM/VIRTUAL STORAGE DISK ERP LISTINGS COMPONENT NUMBER 5745-SC-DKE
DISK OPERATING SYSTEM/VIRTUAL STORAGE DISPLAY OPERATOR
CONSOLE LISTINGS - COMPONENT NUMBER 5745-SC-DOC
DISK OPERATING SYSTEM/VIRTUAL STORAGE SEQUENTIAL DISK IOCS
LISTINGS - COMPONENT NUMBER 5745-SC-DSK
DISK OPERATING SYSTEM/VIRTUAL STORAGE EMULATOR
1401/1440/1460/1410/7010 LISTINGS - COMPONENT NUMBER 5745-SC-EML
DISK OPERATING SYSTEM/VIRTUAL STORAGE EREP LISTINGS
COMPONENT NUMBER 5745-SC-ERP
DISK OPERATING SYSTEM/VIRTUAL STORAGE MODEL 20 EMULATOR LISTINGS - COMPONENT NUMBER 5745-SC-E20
DISK OPERATING SYSTEM/VIRTUAL STORAGE COMPILER I/O MODULES
LISTINGS - COMPONENT NUMBER 5745-SC-IOM
DISK OPERATING SYSTEM/VIRTUAL STORAGE IOCS AND DEVICE
INDEPENDENCE LISTINGS - COMPONENT NUMBER 5745-SC-IOX
DISK OPERATING SYSTEM/VIRTUAL STORAGE IPL AND BUFFER LOAD LISTINGS - COMPONENT NUMBER 5745-SC-IPL
DISK OPERATING SYSTEM/VIRTUAL STORAGE ISAM LISTINGS
COMPONENT NUMBER 5745-SC-ISM
DISK OPERATING SYSTEM/VIRTUAL STORAGE JOB CONTROL LISTINGS COMPONENT NUMBER 5745-SC-JCL
DISK OPERATING SYSTEM/VIRTUAL STORAGE LIBRARIAN LISTINGS
COMPONENT NUMBER 5745-SC-LBR
DISK OPERATING SYSTEM/VIRTUAL STORAGE LINKAGE EDITOR LISTINGS - COMPONENT NUMBER 5745-SC-LNK
DISK OPERATING SYSTEM/VIRTUAL STORAGE MAGNETIC CHARACTER
READER IOCS LISTINGS - COMPONENT NUMBER 5745-SC-MCR
DISK OPERATING SYSTEM/VIRTUAL STORAGE OPTICAL CHARACTER READER IOCS LISTINGS - COMPONENT NUMBER 5745-SC-OCR
DISK OPERATING SYSTEM/VIRTUAL STORAGE OLTEP LISTINGS
COMPONENT NUMBER 5745-SC-OLT
DISK OPERATING SYSTEM/VIRTUAL STORAGE PDAIDS LISTINGS COMPONENT NUMBER 5745-SC-PDA
DISK OPERATING SYSTEM/VIRTUAL STORAGE PAPER TAPE IOCS
LISTINGS - COMPONENT NUMBER 5745-SC-PTP DISK OPERATING SYSTEM/VIRTUAL STORAGE POWER LISTINGS
COMPONENT NUMBER 5745-SC-PWR
DISK OPERATING SYSTEM/VIRTUAL STORAGE QTAM LISTINGS COMPONENT NUMBER 745-SC-QTM
DISK OPERATING SYSTEM/VIRTUAL STORAGE RMSR LISTINGS
COMPONENT NUMBER 5745-SC-RMS
DISK OPERATING SYSTEM/VIRTUAL STORAGE SUPERVISOR LISTINGS COMPONENT NUMBER 5745-SC-SUP
DISK OPERATING SYSTEM/VIRTUAL STORAGE MAGNETIC TAPE LOCS
LISTINGS - COMPONENT NUMBER 5745-SC-TAP
DISK OPERATING SYSTEM/VIRTUAL STORAGE TAPE ERP LISTINGS COMPONENT NUMBER 5745-SC-TPE
DISK OPERATING SYSTEM/VIRTUAL STORAGE SYSTEM UTILITY
PROGRAMS LISTINGS - COMPONENT NUMBER 5745-SC-UTL
DISK OPERATING SYSTEM/VIRTUAL STORAGE VSAM LISTINGS COMPONENT NUMBER 5745-SC-VSM
DISK OPERATING SYSTEM VIRTUAL STORAGE
DOG DIGTOTON DOCCOMM I ISTINGS CONDONENT NO

DOS DISTRIBUTION PROGRAM LISTINGS COMPONENT NO. 5F45-SC-DIS DISK OPERATING SYSTEM/VIRTUAL STORAGE MICROFICHE MASTER INDEX

DISK OPERATING SYSTEM/VIRTUAL STORAGE VTAM 5745-SC-VTM

99	**SYC7-1969-1#			DOS/VS
99	SYC7-1969-0# **SYC7-1972-0			VTAM a
99	**SYC7-1976-2# SYC7-1976-1#			DISK (
99	**LYC7-2101-1 **GYC7-2102-0			DOS EN
99				1410/ 5744
32	**LYC7-2300-3			ASSEMI PROI
32	**LYC7-2301-0			SYSTEM MICI
29	**LYC7-2500-1	**LNC7-2531		SYSTEM
29	**LYC7-2501-3#	**LNC7-2529	**LNC7-2534	DISK (
	LYC7-2501-2#	LNC7-2520	LNC7-2524	PL/I PROC
29	**LYC7-2502-3# LYC7-2502-2#	**LNC7-2530	**LNC7-2535	DISK C
29	**LYC7-2503-6			DISK (ASSI
29	**LYC7-2504-1# LYC7-2504-0#	**LNC7-2532		SYSTEM
29	**LYC7-2505-1#	**LNC7-2533		OS PL/
29	LYC7-2505-0# **LYC7-2506-4			SYSTEM
29	**LYC7-5013-0	**LNC7-5013-1		MICI IBM DO
36 23	**LYC7-5014-0 **LYC7-5015-0	**LNC7-5014-1 **LNC7-5015-1		DOS IN DOS IN
		CHACT SUIS I		PROC
29 36	**LYC7-5016-1 **LYC7-5017-1			IBM OS IBM OS
23	**LYC7-5018-1			SYSTEN BASI
25	**LYC7-5019-2			5734 IBM SY
25	**LYC7-5020-1#			LIST IBM SY
	LYC7-5020-0#			PROC
25	**LYC7-5021-1			SYSTEM MICH
25	**LYC7-5022-1# LYC7-5022-0#	**LNC7-5141		OS 360
24	**LYC7-5023-0			SYSTEM (ANS
24 24	**LYC7-5030-3 **LYC7-5031-3			DOS AN DOS FU
39	**LYC7-5033-0	**LNC7-5033-1		TSO II
39	**LYC7-5034-0	**LNC7-5034-1		SYSTEM INTI
39	**LYC7-5035-0	**LNC7-5035-2		PROC TSO II
25	**LYC7-5036-2#			IBM SY PROC
21 24	**LYC7-5037-2 **LYC7-5038-3			ASSEMI IBM SY
				COME
24	**LYC7-5039-0			OS FUI PROC
24	**LYC7-5040-2#			IBM SY COBC
24 25	**LYC7-5041-6 **LYC7-5042-1			DOS SU SYSTEM
25	**LYC7-5044-1			MICF DOS FO
24	**LYC7-5045-2	********		OS ANS
30 30	**LYC7-5048-3 **LYC7-5049-3	**LNC7-5142		OS VII DOS VI
24	**LYC7-5050-3			DOS/VS 5746
24	**LYC7-5052-0			05/VS 574(
30 50	**LY09-0012-0 **LY12-5016-1	**LN12-5058		VANDL- DATA I
50		STARLE SUSC		STOP
39	**LY18-1101-0*			PROI TSO 32
23	GY20-0530-1			AND CALL-C
50	**LY20-0629-4# LY20-0629-3#			INFORM
50	**LY20-0630-3#			SYST IMS/36
	L¥20-0630-2#			PROG
22	**LY20-0678-2# LY20-0678-1#			APL/36 FEAT
50	LY20-0678-0# **LY20-0696-0	**LN20-2599	**LN20-2898	PROG GENERI
		**LN20-9028		MANU 8115
50	**LY20-0697-0	**LN20-2598 **LN20-9024	**LN20-2894	GENERA MANU
				8116

DOS/VS TOLTEP

& 3600 SYSTEM INDEX OPERATING SYSTEM/VIRTUAL STORAGE POWER/VS 5745-SC-PWR 2MULATOR VERSION 2 - LEVEL 2 7010 OS/VS EMULATOR ON SYSTEM/370 LISTINGS, PROG. NO. 4-AG1 BLY LISTING MICROFICHE FOR TSO DATA UTILITIES - PROGRAM DUCT 5734-UT1 M/360 OPERATING SYSTEM ASCII UTILITIES ASSEMBLY LISTING ROFICHE - PROGRAM PRODUCT - PROGRAM NUMBER 5734-UT2 M/360 OPERATING SYSTEM PL/I CHECKOUT COMPILER XGRAM LISTING - PROGRAM NUMBER 5734-PL2 OPERATING SYSTEM/360 /I RESIDENT LIBRARY - ASSEMBLY LISTING MICROFICHE OGRAM NUMBER 5736-LM4 OPERATING SYSTEM/360 PL/I TRANSIENT LIBRARY SEMBLY LISTING MICROFICHE - PROGRAM NUMBER 5736-LM5 OPERATING SYSTEM/360 PL/I OPTIMIZING COMPILER SEMBLY LISTING MICROFICHE - PROGRAM NUMBER 5736-PL1 EM/360 OPERATING SYSTEM PL/I RESIDENT LIBRARY CROFICHE - PROGRAM NUMBER 5734-LM4 // TRANSIENT LIBRARY - MICROFICHE, PROG. NO. 5734-L /I TRANSIENT LIBRARY - MICROFICHE, PROG. NO. 5734-LM5 M/360 OPERATING SYSTEM PL/I OPTIMIZING COMPILER EM/360 OPERATING SYSTEM PL/I OPTIMIZING COMPILER CROFICHE LISTINGS - PROGRAM NUMBER 5734-PL1 DOS/360 ITF PL/I, LISTINGS - PROD. 5736-RC1 ITF RELEASE II - SHARED ASSEMBLY LISTINGS - MICROFICHE ITF RELEASE II - BASIC ASSEMBLY LISTINGS - MICROFICHE DG. PROD. 5736-RC2 DS/360 ITF PL/I LISTINGS, PROG. PROD. 5734-RC1 DS/360 ITF SHARED - PROG. PROD. 5734-RC1/RC3 EM/360 OPERATING SYSTEM INTERACTIVE TERMINAL FACILITY -SIC MODULES - MICROFICHE LISTINGS - PROGRAM NUMBER 34-BC3 4-RC3 YSTEM/360/370 FORTRAN IV H EXTENDED COMPILER -TINGS, FROG. PROD. 5734-F03 YSTEM/360/370 FORTRAN IV LIBRARY MOD II - LISTINGS SISTEM 360/370 FORTRAN IV LIBRARY MOD II - LISTINGS OG. PROD. 5734-LM3 EM/360 OPERATING SYSTEM FORTRAN IV (G1) COMPILER CROFICHE LISTINGS, PROG. PROD. 5734-FO2 50/370 FORTRAN IV LIBR. MOD I LISTING, P.P. NO. 5734-LM1 M/360 OPERATING SYSTEM AMERICAN NATIONAL STANDARD EM/360 OPERATING SYSTEM AMERICAN NATIONAL STANDARD NS) COBOL VERSION 3 LISTINGS - PROGRAM NUMBER 5734-CB1 ANS COBOL COMPILER V3 LISTINGS - PROG. NO. 5736-CB2 FULL ANS COBOL LIBRARY V3, LISTINGS, PROG. NO. 5736-LM2 ITF (PL/1) LISTINGS, PROG. NOS. 5734-RC2, RC4 EM/360 OPERATING SYSTEM TIME SHARING OPTION TERACTIVE TERMINAL FACILITY (BASIC ONLY) OGRAM PRODUCT LISTING MICROFICHE - PROGRAM NUMBER 5734-RC4 ITF (SHARED) LISTINGS, PROG. NOS. 5734-RC2, RC4 SYSTEM/360/370 CODE AND GO FORTRAN COMPILER - LISTINGS, DG PROD 5734-FC1 SYSTEM/360/370 CODE AND GO FORTRAN COMPILER - LISTINGS, DG. PROD. 5734-F01 MBLER F PROMPTER MICROFICHE LISTING, PROG PROD 5734-CP2 SYSTEM/360/370 OS FULL ANS COBOL VERSION 3 MPILER AND LIBRARY - LISTINGS, PROG. PROD. 5734-CB1 JLL COBOL COMPILER VERSION 3 AND TSO COBOL PROMPTER: DGRAM LISTINGS, PROG. NOS. 5734-CP1, 5734-CB3 SYSTEM/360 OPERATING SYSTEM - TIME SHARING OPTION BOL PROMPTER - PROGRAM NUMBERS 5734-CP1, 5734-CB3 SUBSET COMPILER & LIBRARY LISTINGS - PROG. NO. 5736-CB1 EM/360 OPERATING SYSTEM FORTRAN H EXTENDED PLUS CROFICHE - PROGRAM NUMBER 5799-AAW ROFICHE - PROGRAM NUMBER 5799-AAW ORTRAN IV LIBRARY OPT 1, LISTINGS - PROG. NO. 5746-LM3 IS COBOL COMPLER & LERARY LISTINGS, PROG. 5734-CB2 DEO/370 LISTINGS, PROG. PROD. 5734-RC5 IDEO/370 LISTINGS - PROGRAM PRODUCT 5736-RC3 S COBOL COMPILER LIBRARY LISTINGS PROG PROD 5746-CB1, 6-LM4 COBOL COMPILER & LIBRARY LISTINGS - PROG NOS. 0-CB1,LM1 -1 LOGIC MANUAL - PROG. NO. 5799-AEY LANGUAGE/1 DISK OPERATING SYSTEM/VIRTUAL RAGE (DL/1 DOS/VS) LOGIC MANUAL - PROGRAM 270 PRINTER SUPPORT PROGRAMMING RPQ U94866 SYSTEMS D LOGIC MANUAL PROGRAM NUMBER 5799-ALB FEATURE NUMBER 8831 OS BASIC, SYSTEM MANUAL, PROG. NO. 360A-CX-44X MATION MANAGEMENT SYSTEM/360, VERSION 2 STAM NUMBER 5734-XX6 STEM MANUAL - LOGIC VOLUME I, FEATURE CODE 8080 660, VERSION 2, SYSTEM MANUAL VOL. 2 - FLOWCHARTS, 36, PROD. 5734-XX6 360-OS AND APL/360-DOS SYSTEM MANUAL TURE NUMBERS 8091, 8034 GRAM NUMBERS 5734-XM6, 5736-XM6 ALIZED INFORMATION SYSTEM VERSION 2 (GIS/2) SYSTEM UAL VOLUME 1 - PROGRAM NUMBER 5734-XX1 FEATURE NUMBER

GENERALIZED INFORMATION SYSTEM VERSION 2 (GIS/2) SYSTEM MANUAL VOLUME 2 - PROGRAM NUMBER 5734-XX1 FEATURE NUMBER 8116

50	**LY20-0698-0	**LN20-2597 **LN20-9029	**LN20-2897
50	**LY20-0699-0		
50	**LY20-0700-0		
50	**LY20-0701-0		· · · ·
, 50	**LY20-0702-0		
50	**LY20-0703-0	**LN20-2596	
50	**LY20-0704-0	**LN20-2595	**LN20-9026
50	**LY20-0705-0	**LN20-2593	
50	**L¥20-0706-0		
50	**LY20-0707-0	**LN20-2892	
50	**LY20-0708-0	**LN20-2594	
50	**LY20-0712-2	**LN20-9039	
50	**LY20-0713-2	**LN20-9041	
50	**LY20-0714-4#		
79	**LY20-0728-1		
39	**LY20-0757-2		
50	**LY20-0771-0		
50	**LY20-0772-0		
50	**LY20-0773-0		
50	**LY20-0774-0		
50	**LY20-0775-0	``	
82	**LY20-0804-0	**LN20-3075	**LN20-2849
50	**LY20-0809-1# LY20-0809-0#	LN20-9027	
50	**L¥20-0829-0	**LN20-2875	
82	**LY20-0840-0	**LN20-3073	
30	**LY20-0842-1	**LN20-3206	**LN20-3247
50	**LY20-0870-0	**LN20-3263 **LN20-3304	
36	**SY20-0880-4	**SN20-2667	
36	SY20-0881-1	**SN20-2650	**SN20-2653
37	SY20-0882-1	**SN20-2668 **SN20-2647 **SN20-2669	**SN20-2654
50	**LY20-0931-0	++5N20-2009	
37	**LY20-0932-0		
50	**LY20-0937-0		
50	**LY20-0946-1		
50 50	**LY20-0947-0 **LY20-2043-0	**LN20-3350	
50	**LY20-2045-0		
50 50 50	**LY20-2050-0 **LY20-2051-0 **LY20-2052-0		

GENERALIZED INFORMATION SYSTEM VERSION 2 (GIS/2) SYSTEM MANUAL VOLUME 3 - PROGRAM NUMBER 5734-XX1 FEATURE NUMBER 8117 IBM GENERALIZED INFORMATION SYSTEM VERSION 2 (GIS/2) SYSTEM MANUAL SUPPLEMENT FOR THE ARITHMETIC STATEMENT FEATURE PROGRAM NUMBER 5734-XX1 FEATURE NUMBER 8125 PROGRAM NUMBER 5734-XX1 FEATURE NUMBER 8125 IBM GENERALIZED INFORMATION SYSTEM VERSION 2 (GIS/2) SYSTEM MANUAL SUPPLEMENT FOR THE TELEPROCESSING SUPPORT FEATURE PROGRAM NUMBER 5734-XX1 FEATURE NUMBER 8123 IBM GENERALIZED INFORMATION SYSTEM VERSION 2 (GIS/2) SYSTEM MANUAL SUPPLEMENT FOR THE CONTROL STATEMENT FEATURE PROGRAM NUMBER 5734-XX1 FEATURE NUMBER 8124 IBM GENERALIZED INFORMATION SYSTEM VERSION 2 (GIS/2) SYSTEM MANUAL SUPPLEMENT FOR THE PROCESSING STATEMENT FEATURE PROGRAM NUMBER 5734-XX1 FEATURE NUMBER 8126 IBM GENERALIZED INFORMATION SYSTEM VERSION 2 (GIS/2) SYSTEM MANUAL SUPPLEMENT FOR THE FORMAL REPORT FEATURE PROGRAM NUMBER 5734-XX1 FEATURE NUMBER 8119 IBM GENERALIZED INFORMATION SYSTEM VERSION 2 (GIS/2) SYSTEM MANUAL SUPPLEMENT FOR THE HIERARCHIC FILE SUPPORT FEATURE SUPPORT FEATURE PROGRAM NUMBER 5734-XX1 FEATURE NUMBER 8120 IBM GENERALIZED INFORMATION SYSTEM VOLUME 2 (GIS/2) SYSTEM MANUAL SUPPLEMENT FOR THE FILE UPDATE AND CREATE FEATURE PROGRAM NUMBER 5734-XX1 FEATURE NUMBER 8118 IBM GENERALIZED INFORMATION SYSTEM VERSION 2 (GIS/2) SYSTEM MANUAL SUPPLEMENT FOR THE UTILITY FEATURE PROGRAM NUMBER 5734-XX1 FEATURE NUMBER 9124 MANUAL SUPPLEMENT FOR THE UTILITY FEATURE PROGRAM NUMBER 5734-XX1 FEATURE NUMBER 8121 IBM GENERALIZED INFORMATION SYSTEM VOLUME 2 (GIS/2) SYSTEM MANUAL SUPPLEMENT FOR THE EDIT AND ENCODE FEATURE PROGRAM NUMBER 5734-XX1 FEATURE NUMBER 8122 IBM GENERALIZED INFORMATION SYSTEM VOLUME 2 (GIS/2) SYSTEM MANUAL SUPPLEMENT FOR THE FILE MODIFY FEATURE PROGRAM NUMBER 5734-XX1 FEATURE NUMBER 8127 NUMBER 5734-XX1 FEATURE NUMBER 8127 CUSTOMER INFORMATION CONTROL SYSTEM FEATURE NUMBER 8030 (DOS-ENTRY) LOGIC MANUAL - PROGRAM NUMBER 5736-XX6 CUSTOMER INFORMATION CONTROL SYSTEM (CICS) LOGIC MANUAL PROGRAM NUMBER 5736-XX7 (DOS-STANDARD) FEATURE NUMBER 8031 CUSTOMER INFORMATION CONTROL SYSTEM (CICS) OPERATING SYSTEM STANDARD VERSION 2 - FEATURE NUMBER 8142 - LOGIC MANUAL PROGRAM NUMBER 5734-XX7 STANJORIO FOR JUE AND UN (270 - CMS- LOCIC MANUAL STAT/BASIC FOR ITF AND VM/370 - CMS: LOGIC MANUAL, FEATURE NUMBER 8100 - PROGRAM NUMBER 5734-XA3 S/370 MCGILL UNIVERSITY SYSTEM FOR INTERACTIVE COMPUTING MUSIC RELEASE II SYSTEM GUIDE - IUP NUMBER 5796-AAT DATA BASE DESIGN EVALUATION (DBPROTOTYPE) PROGRAM SYSTEM GUIDE - IUP NUMBER 5796-PBB GUIDE - IDP NOMBER 5770-PBB PROGRAMMING LANGUAGE FOR IMS-PLIMS SYSTEM GUIDE - IUP NUMBER 5796-PBF IMSMAP - DATA BASE MAPPING PROGRAMS SYSTEM GUIDE - IUP NUMBER 5796-PBC BTS (BATCH TERMINAL SIMULATOR) SYSTEMS GUIDE - IUP NUMBER 5796-PBD TEST IMS UTILITIES PROGRAM SYSTEMS GUIDE - IUP NUMBER 5796-PBE MATH/BASIC FOR SYSTEM/3 MODEL 6, ITF, AND VM/370-CMS: LOGIC MANUAL, PROG. NOS. 5703-XM2 (SYSTEM/3) AND 5734-XM8 (ITF AND VM/370-CMS); FEATURE NOS. 8017, 8153 GENERALIZED INFORMATION SYSTEM VERSION 2 (GIS/2) SYSTEM MANUAL SUPPLEMENT FOR THE PL/I QUERY SUPPORT FEATURE PROGRAM NUMBER 5734-XX1 INTERACTIVE QUERY FACILITY (IQF) FOR IMS/360 VERSION 2 SYSTEM MANUAL VOLUME V, PROG. PROD. 5734-XX6 BUSINESS ANALYSIS/BASIC LOGIC MANUAL, PROG. NOS. 5703-XM3 (SYSTEM/3 MODEL 6) AND 5734-XMB (ITF-OS/DOS/TSO, VM/370-CMS) TELECOMMUNICATIONS CONTROL SYSTEM (TCS) LOGIC MANUAL FEATURE NUMBER 8112 - PROGRAM NUMBER 5734-F31 DISPLAY MANAGEMENT SYSTEM II (DMS II) OS/VS LOGIC MANUAL PROGRAM NUMBER 5734-XC4 IBM VIRTUAL MACHINE FACILITY/370 CONTROL PROGRAM (CP) PROGRAM LOGIC IBM VIRTUAL MACHINE FACILITY/370 CONVERSATIONAL MONITOR SYSTEM (CMS) PROGRAM LOGIC IBM VIRTUAL MACHINE FACILITY/370 SERVICE ROUTINES PROGRAM LOGIC 3270 FORMATTING FEATURE FOR BTS, IUP 5796-PBD, SYSTEM GUIDE (FEATURE 8073) TEST DATA GENERATOR SYSTEMS GUIDE PROGRAM NO. 5796-PBP FEATURE NUMBER 8064 DATA COMMUNICATIONS ANALYZER (DCANALYZER) DATA CUMMUNICATIONS ANALYZER (DCANALYZER) PROGRAM NUMBER 5796-PCA 3270 SCREEN IMAGE PROCESSOR FOR IMS AND IMS/VS - IUP 5796-AFC, SYSTEM GUIDE DB PROTOTYPE/VS - IUP 5796-PCX, SYSTEM GUIDE DISPLAY MANAGEMENT SYSTEM II -- DOS/VS (DMS II) LOGIC MANUAL, PROG. PROD. 5736-XC4 ENSTRED LANCUACE FACTION FOR THE CUSTOMER INFORMATION MANUAL, PROG. PROD. 5/36-XC4 FASTER LANGUAGE FACILITY FOR THE CUSTOMER INFORMATION CONTROL SYSTEM (CICS/VS), LOGIC PROG. NOS. 5746-XX3 (CICS/DOS/VS), 5740-XX1 (CICS/OS/VS): FEATURES 6019, 6020,6021,6022,6023,6024 IMSMAP/VS - IUP 5796-PCY, SYSTEM GUIDE BTS/VS - IUP 5796-PCZ, SYSTEM GUIDE TEST IMS/VS UTILITIES PROGRAM DESCRIPTION/OPERATIONS MANUAL PROG. NO. 5796-PDA

50	**LY20-2053-0			DOSMAP - DL/I DATA BASE MAPPING PROGRAMS SYSTEMS GUIDE PROG. NO. 5796-PCW
	**LY20-2064-0 **LY20-2080-0			JOB CONTROL LANGUAGE EDITOR, IUP 5796-PDC SYSTEMS GUIDE TELECOMMUNICATIONS CONTROL SYSTEM (TCS) PROGRAMMING
40	**LY20-2094-0			RPQEF0378, - PROG. NO. 5799-AKL, LOGIC VM/370 SYSTEM FOR ONLINE TAPE AND DISK LIBRARIES - IUP
50	**LY20-8004-2			5796-AGN, SYSTEM GUIDE INFORMATION MANAGEMENT SYSTEM/VIRTUAL STORAGE (IMS/VS) SYSTEM MANUAL - VOLUME I - NARRATIVE - PROG. No. 5740-XX2
50	**LY20-8005-1# LY20-8005-0#	**LN20-9088		INFORMATION MANAGEMENT SYSTEM/VIRTUAL STORAGE (IMS/VS) SYSTEM MANUAL VOLUME II - FLOWCHARTS PROG. NO. 5740-XX2
	**LY20-8006-1 **LY20-8007-1	**LN20-9087 **LN20-9078		CICS/OS/VS PROGRAM LOGIC MANUAL, PROG. PROD. 5740-XX1 CUSTOMER INFORMATION CONTROL SYSTEM/VIRTUAL STORAGE
50	**LY20-8010-0	**LN20-9074		(CICS DOS/VS) PROGRAM LOGIC MANUAL - PROG. NO. 5746-XX3 GENERALIZED INFORMATION SYSTEM/VIRTUAL STORAGE (GIS/VS)
50	**LY20-8011-0			PROGRAM LOGIC MANUAL VOLUME 1 - PROG. PROD. 5740-XX7 GENERALIZED INFORMATION SYSTEM/VIRTUAL STORAGE (GIS/VS) PROGRAM LOGIC MANUAL VOLUME 2 - PROG. NO. 5740-XX7
50	**LY20-8012-0			GENERALIZED INFORMATION SYSTEM/VIRTUAL STORAGE (GIS/VS) PROGRAM LOGIC MANUAL VOLUME 3 - PROG. NO. 5740-XX7
50	**LY20-8013-0			GENERALIZED INFORMATION SYSTEM/VIRTUAL STORAGE (GIS/VS) PROGRAM LOGIC MANUAL SUPPLEMENT FOR THE ADVANCED QUERY
50	**LY20-8014-0			FEATURE PROG. NO. 5740-XX7 GENERALIZED INFORMATION SYSTEM/VIRTUAL STORAGE (GIS/VS) PROGRAM LOGIC MANUAL SUPPLEMENT FOR THE MODIFY FEATURE PROG. NO. 5740-XX7
50	**LY20-8015-0			GENERALIZED INFORMATION SYSTEM/VIRTUAL STORAGE (GIS/VS) PROGRAM LOGIC MANUAL SUPPLEMENT FOR THE UPDATE/CREATE FEATURE - PROG. NO. 5740-XX7
36	**GY20-8500-0			IEM SYSTEM/370 DISTRIBUTED SYSTEM PROGRAM - PROGRAM LOGIC MANUAL - PROGRAM NUMBER 360A-TX-032
30	GY21-0012-2			OS BSAM LOGIC FOR IBM 1419/1275
30 28	GY21-0013-2 **LY21-0014-2#			OS DATA MANAGEMENT MACRO LOGIC FOR IBM 1285/1287/1288 IBM DOS RPG II LANGUAGE PROGRAM LOGIC MANUAL
22	LY21-0014-1#	++T NO1 5106	++TN01 5470	PROGRAM NUMBER 5736-RG1
32	**LY21-0021-0	**LN21-5126 **LN21-5199	**LN21-5179	IBM SYSTEM/360 IBM 1288 BASIC UNFORMATTED READ SYSTEM PROGRAM LOGIC MANUAL PROGRAM NUMBER 5736-UT1
32	**LY21-0022-0	**LN21-5167		IBM 1288 BASIC UNFORMATTED READ SYSTEM (MFT/MVT/VS1/VS2): LOGIC MANUAL, PROG. NO. 5734-UT3
	**SY21-9203-0			APPLICATION CONTROL LANGUAGE SUPPORT LOGIC MANUAL (FOR IBM 3741 MODELS 3 & 4 PROGRAMMING WORK STATION)
	**LY24-3606-0		**LN33-7056	IBM EMULATOR FOR HON EYWELL SERIES 200 ON SYSTEM/370 USING DOS & DOS/VS: LOGIC, PROG. NO. 5799-ADT
	**LY24-3607-0	**LN33-7044	**LN33-7057	EMULATOR FOR RCA 301 ON SYSTEM/370 USING DOS & DOS/VS: LOGIC, PROG. NO. 5799-ADR
37 36	**GY24-5154-3 SY24-5155-4	**GN28-2565		DOS OLTEP LOGIC OS/VS1 SUPERVISOR LOGIC
30	SY24-5156-3	**SN24-5500		OS/VS1 I/O SUPERVISOR LOGIC MANUAL
36	SY24-5159-3			OS/VS1 CHECKPOINT/RESTART LOGIC
36	S¥24-5160-3			OS/VS1 IPL AND NIP LOGIC - COMPONENT NOS. 5741-SC1-C1, -C8
36	SY24-5161-4			OS/VS1 JOB MANAGEMENT LOGIC V3
30	SY24-5162-0			OS/VS IBM 3886 OPTICAL CHARACTER READER MODEL 1 LOGIC COMPONENT NOS. 5741-SC1-, 5742-SC1-, 5752-SC1- DL
30 20 30	SY24-5163-0 GY24-5164-0 SY24-5165-0	**SN24-5502 **SN24-5493		OS/VS IBM 3890 DOCUMENT PROCESSOR LOGIC OS/VS1 MASTER INDEX OF LOGIC OS/VS DISKETTE COPY PROGRAMMING SUPPORT PROGRAM LOGIC
	**SY24-5166-0	++3N24-3493		MANUAL, PROS NOS. 5744-BJ1,BL1 OS/VS1 LOGIC FOR IBM 3540 DISKETTE INPUT/OUTPUT UNIT
30	**SY24-5167-0 **LY26-3737-1			OS/VS2 LOGIC FOR IEM 3540 DISKETTE INPUT/OUTPUT UNIT IBM SYSTEM/360 OPERATING SYSTEM TIME SHARING OPTION ASSEMBLER PROMPTER PROGRAM LOGIC MANUAL
34	********			PROGRAM NUMBER 5734-CP2
21 31	**LY26-3760-2# LY26-3760-1# SY26-3814-0	LN33-8161 **SN26-8022	**SN26-8032	OS ASSEMBLER H LOGIC PROG. NO. 5734-AS1
31	SY26-3815-0	**SN26-0771 **SN26-8020	**SN26-8032	OS/VS LINKAGE EDITOR LOGIC
36	SY26-3820-3	**SN26-0770		OS/VS2 CHECKPOINT/RESTART LOGIC
30	SY26-3823-3			OS/VS2 I/O SUPERVISOR LOGIC
30	SY26-3825-0	**SN26-0782		OS/VS2 VIRTUAL STORAGE ACCESS METHOD (VSAM) LOGIC
30 30	SY26-3826-1 SY26-3827-1			OS/VS2 CATALOG MANAGEMENT LOGIC OS/VS2 OPEN/CLOSE/EOV LOGIC
30	SY26-3828-1	** CN76 -0706		OS/VS2 DADSM LOGIC, COMPONENT NO. 5742-SC1-D4 AND 5752-SC1-D4 OS/VS2 BDAM LOGIC, COMPONENT NO. 5742-SC1-D7
30 30	SY26-3831-0 SY26-3832-1	**SN26-0786		AND 5752-SCI-D7 OS/VS2 SAM LOGIC
30	SY26-3833-0			OS/VS2 SAM LOGIC-COMPONENT NO. 5742-SC1-D8
30 30 30	SY26-3834-1 SY26-3836-0	**SN26~0788		OS/VS2 VIO LOGIC OS/VS1 BDAM LOGIC - PROGRAM NUMBER 5741-SC1-D7
30	SY26-3837-1			OS/VS1 DADSM LOGIC - PROGRAM NUMBER 5741-SC1-D4

30	SY26-3838-0			OS/VS1 ISAM LOGIC - PROGRAM NUMBER 5741-SC1-D8
30	SY26-3839-2			OS/VS1 OPEN/CLOSE/EOV LOGIC
30	SY26-3840-1			OS/VS1 SAM LOGIC
30	SY26-3841-1			OS/VS1 VIRTUAL STORAGE ACCESS METHOD (VSAM) LOGIC
37	**GY27-7198-2			IBM SYSTEM/360 OPERATING SYSTEM: MACHINE-CHECK HANDLER
35	GY27-7228-1			FOR SYSTEM/370 MODELS 155 THRU 168 (LOGIC), P/N 360S-DN-539 7074 OS EMULATOR ON MODELS 165/168 - LOGIC
35	GY27-7229-1			PROG. NOS. 360C-EU-739 (OS), 5744-AK1 (VS1, VS2) 7080 OS EMULATOR ON MODELS 165/168: LOGIC, PROG. NOS.
	**LY27-7230-2			360C-EU-737 (MFT/MVT), 5744-AL1 (VS1/VS2) VIDEO/370 LOGIC MANUAL - PROGRAM NUMBERS 5734-RC5, 5736-RC3
	**GY27-7237-1			IBM SYSTEM/360 OPERATING SYSTEM: MACHINE-CHECK HANDLER FOR SYSTEM/370 MODELS 135 AND 145 (LOGIC), P/N 360S-DN-539
35	GY27-7238-0	**GN27-1409		7074 OS EMULATOR ON MODELS 155/158 LOGIC PROG. NOS. 360C-EU-741 (OS); 5744-AJ1 (VS1, VS2)
37	S¥27-7239-2			OS/VS RECOVERY MANAGEMENT SUPPORT LOGIC - COMPONENT NOS. 5741-SC1-CE, 5742-SC1-CE
30	SY27-7240-0	**SN27-1389		OS/VS GRAPHICS ACCESS METHOD LOGIC MANUAL
30	SY27-7241-0			OS/VS GRAPHICS PROBLEM-ORIENTED ROUTINES LOGIC
30	SY27-7242-0	**SN27-1390		OS/VS GRAPHIC SUBROUTINE PACKAGE (GSP) FOR FORTRAN IV,
36	**SY27-7243-1#	·		COBOL, AND PL/I LOGIC MANUAL OS/VS2 IPL AND NIP LOGIC - COMPONENT NOS. 5742-SC1-C1, -C8
36	SY27-7244-1#			OS/VS2 SUPERVISOR LOGIC VOLUME I
	SY27-7244-0#	SN27-1403		
30	**GY27-7245-1			DOS VERSION 4 BTAM LOGIC, PROG. NO. 370N-CQ-469
30	SY27-7246-1			OS/VS BTAM LOGIC MANUAL
30	SY27-7249-0	**SN27-1492		DOS/VS QTAM LOGIC MANUAL - COMPONENT NUMBER 5745-SC-QTM
37 30	SY27-7250-1 SY27-7251-0	**SN27-1462		OS/VS2 RECOVERY MANAGEMENT SUPPORT LOGIC DOS/VS BTAM LOGIC MANUAL - COMPONENT NUMBER 5745-SC-BTM
36	GY27-7255-0	++5NZ/ 1402		OS/VS2 HASP II VERSION 4 LOGIC MANUAL - PROGRAM NUMBER
20				370H-TX-001
30 30	**SY27-7256-1 SY27-7257-0	**SN27-1468		INTRODUCTION TO VTAM LOGIC OS/VS1 VTAM LOGIC
35	GY27-7259-0			7094 OS EMULATOR ON MODELS 165/168: LOGIC, PROG. NOS.
				360C-EU-740 (MFT/MVT) & 5744-AM1 (VS1/VS2)
30	SY27-7260-0	**SN27-1465		OS/VS2 GRAPHIC ACCESS METHOD LOGIC
30 30	SY27-7262-0 SY27-7263-0	**SN27-1470		DOS/VS VTAM LOGIC
30	**SY27-7266-0	**SN27-1490		VTAM DATA AREAS (OS/VS1 AND DOS/VS) LOGIC MANUAL OS/VS1 VTAM DATA AREAS
30	**SY27-7267-0	**SN27-1483		OS/VS2 VTAM DATA AREAS
20	GY28-0603-0			OS/VS MASTER INDEX OF LOGIC
36	SY28-0605-3			OS/VS1 SYSTEM DATA AREAS
36	SY28-0620-0			OS/VS2 JOB MANAGEMENT LOGIC MANUAL
37	SY28-0622-1	**SN25-0116		OS/VS2 JES 2 LOGIC
36	SY28-0623-0	**SN28-2580		OS/VS2 SYSTEM INITIALIZATION LOGIC
36	SY28-0624-0	**SN28-2583		OS/VS2 SCHEDULER AND SUPERVISOR LOGIC VOLUME 1 OF 3
36	SY28-0625-0	**SN28-2584		OS/VS2 SCHEDULER AND SUPERVISOR LOGIC - VOLUME 2 OF 3
36	SY28-0626-0	**SN28-2585		OS/VS2 SCHEDULER AND SUPERVISOR LOGIC VOLUME 3 OF 3
37 37	SY28-0635-1	**SN25-0103	**SN25-0114	OS/VS1 SERVICE AIDS LOGIC
37	SY28-0643-2			OS/VS2 SERVICE AIDS LOGIC
39	SY28-0650-2			OS/VS2 TSO TERMINAL MONITOR PROGRAM AND SERVICE ROUTINES LOGIC
39	SY28-0651-1	**SN28-2579		OS/VS2 TSO COMMAND PROCESSOR LOGIC VOLUME I: ACCOUNT
39	SY28-0652-2			OS/VS2 TSO COMMAND PROCESSOR LOGIC VOLUME IV
39	SY28-0653-0			OS/VS2 TSO ENHANCEMENTS NO. 2 LOGIC - COMPONENT NOS. 5742-SC1-T0, T1, T2, T3, T4, T5, T7, T8, T9
39	SY28-0654-1			OS/VS2 TSO TERMINAL MESSAGES DIRECTORY
39	SY28-0655-0			OS/VS2 TSO SUPPORT FOR VSBASIC LOGIC - RELEASE 1.6
39	S¥28-0659-0			OS/VS2 TSO ENHANCEMENTS LOGIC - COMPONENT NUMBERS 5742-SC1-TO AND 5742-SC1-T4
38	SY28-0660-0			OS/VS RES ACCOUNT FACILITY LOGIC - COMPONENT NO. 5741-SC1-BC
37	SY28-0662-1	**SN25-0110		OS/VS1 OLTEP LOGIC
37	SY28-0664-0			DOS/VS AND OS/VS TOLTEP LOGIC
37	SY28-0669-1	**SN25-0112		OS/VS1, SYS1.LOGREC ERROR RECORDING LOGIC
37	SY28-0672-0			OS/VS1 DYNAMIC SUPPORT SYSTEM LOGIC COMPONENT NO. 5741-SC1-10
37	SY28-0676-0	**SN25-0108		OS/VS2 OLTEP LOGIC
37	S¥28-0678-1			OS/VS2 SYS1.LOGREC ERROR RECORDING LOGIC
37	SY28-0679-0			OS/VS2 DYNAMIC SUPPORT SYSTEM LOGIC
				COMPONENT NO. 5742-SC1-10
37	**SY28-0685-1			OS/VS SYSTEM MODIFICATION PROGRAM (SMP) LOGIC OS/VS POWER WARNING FEATURE (PWF) SUPPORT LOGIC-ICR GUIDE
36 25	SY28-0687-0 **LY28-6403-0	**LN28-0604		IBM SYSTEM/360 OPERATING SYSTEM: FORTRAN IV (H EXTENDED)
23	0700 V			COMPILER, PROGRAM LOGIC MANUAL, PROGRAM NUMBER 5734-F03
24	**L¥28-6406-2#			SYSTEM/360 OPERATING SYSTEM TIME SHARING OPTION
	LY28-6406-1#			COBOL PROMPTER PROGRAM LOGIC MANUAL, PROGRAM NUMBER 5734-CP1
24	**LY28-6407-1	**LN28-1005	**LN28-1044	IBM SYSTEM/360 OPERATING SYSTEM FULL AMERICAN NATIONAL STANDARD COBOL COMPILER AND LIBRARY,
				VERSION 3 PROGRAM LOGIC MANUAL, PROGRAM NUMBER 5734-CB1
25	**LY28-6408-1#			FORTRAN IV LIBRARY (MOD I) FOR OS \$ VM/370 (CMS):
0.F	******	**T N20_0404		PROGRAM LOGIC MANUAL, PROGRAM NUMBER 5734-LM1
25	**LY28-6409-0	**LN28-0606		IBM SYSTEM/360 OPERATING SYSTEM FORTRAN IV LIBRARY MOD II PROGRAM LOGIC MANUAL, PROGRAM NUMBER 5734-LM3
				LILLE NOD I THOUGH BOOLD REMONEY PRODUCT NONDAL JUST

.

24	**LY28-6412-0	**LN28-0462	**LN28-0485	IBM SYSTEM/360 DISK OPERATING SYSTEM FULL AMERICAN NATIONAL
		**LN28-1031		STANDARD COBOL COMPILER VERSION 3, PROGRAM LOGIC MANUAL PROGRAM PRODUCT 5736-CB2
24	**LY28-6413-0	**LN28-0463 **LN28-1032	**LN28-0486	IBM SYSTEM/360 DISK OPERATING SYSTEM FULL AMERICAN NATIONAL STANDARD COBOL SUBROUTINE LIBRARY, VERSION 3 PROGRAM LOGIC MANUAL - PROGRAM NUMBER 5736-LM2
24	**LY28-6414-0	**LN28-0491 **LN26-0791	**LN28-1033 **LN28-1055	IBM SYSTEM/360 DISK OPERATING SYSTEM SUBSET AMERICAN NATIONAL STANDARD COBOL COMPILER AND LIBRARY PROGRAM LOGIC
25	**LY28-6415-0			MANUAL - PROGRAM NUMBER 5736-CB1 IBM SYSTEM/360 OPERATING SYSTEM FORTRAN IV (H EXTENDED PLUS) COMPILER AND LIBRARY PROGRAM LOGIC SUPPLEMENT (PROGRAMMING REQUEST FOR PRICE QUOTATION)
24	**LY28-6419-0	**LN28-1007	**LN28-1042	PROGRAM NUMBER 5799-AAW IBM S/360 OPERATING SYSTEM: FULL AMERICAN NATIONAL STANDARD COBOL SUBROUTINE LIBRARY V4 PLM - PROGRAM PRODUCTS 5734-CB2, 5734-LM2
24	**LY28-6420-0	**LN28-1008	**LN28-1043	IBM S/360 OPERATING SYSTEM: FULL AMERICAN NATIONAL STANDARD COBOL COMPILER V4 - PROGRAM LOGIC MANUAL - PROGRAM PRODUCT
	**LY28-6422-0 **LY28-6423-0	**LN28-1060		5734-CB2 SYSTEM/370 VS BASIC: PROGRAM LOGIC, PROG. PROD. 5748-XX1 IBM DOS/VS COBOL COMPILER PROGRAM LOGIC - PROGRAM NUMBER 5746-CB1
24	**LY28-6424-1# LY28-6424-0#			IBM DOS/VS COBOL SUBROUTINE LIBRARY PROGRAM LOGIC - PROGRAM NUMBER 5746-LM4
	**LY28-6425-0 **LY28-6486-0			IBM OS/VS COBOL SUBROUTINE LIBRARY PROGRAM LOGIC IBM OS/VS COBOL COMPILER PROGRAM LOGIC PROGRAM NUMBERS:
14	**GY28-6688-0			5740-CB1 INTERNAL LOGIC MANUAL FOR THE IBM 2947-4 CHECK COLLECTION CONTROLLER SEQUENTIAL ACCESS METHOD - PROGRAM SUPPORT
32	**LY28-6761-0	**LN33-8708		RPQ 888264 - PROGRAM NUMBERS 5799-WAF 5799-WAG OS/MFT, OS/MVT, AND OS/VS DATA SET UTLITIES SUPPORT FOR
32	**LY28-6766-1	**LN33-8709 **LN28-0624	**LN33-8720	ASCII: LOGIC MANUAL, PROG. NO. 5734-UT2 OS/MVT AND OS/VS2 DATA UTILITIES: COPY, FORMAT, LIST, MERGE: LOGIC MANUAL, PROG. NO. 5734-UT1
36	**LY28-6832-1			IBM SYSTEM/360 OS/DOS ITF PROGRAM LOGIC INTRODUCTION AND METHOD OF OPERATION PROGRAM NUMBERS 5734-RC1, 5734-RC3, 5736-RC1, 5736-RC2
36	**LY28-6833-1	**LN28-0455		IBM SYSTEM/360 OS/DOS ITF PROGRAM LOGIC INITIALIZATION SYSTEM CONTROL, AND SYSTEM SUPPORT PROGRAM LOGIC MANUAL - PROGRAM NUMBERS 5734-RC1,
36	**LY28-6834-3			5734-RC3, 5736-RC1, 5736-RC2 IBM SYSTEM/360 OS/DOS ITF PROGRAM LOGIC LANGUAGE COMPONENT CONTROLLER PROGRAM LOGIC MANUAL PROGRAM NUMBERS 5734-RC1, 5734-RC3,
29	**LY28-6835-1	**LN28-0442		5736-RC1, 5736-RC2 IBM SYSTEM/360 OS/DOS ITF PL/I PROGRAM LOGIC LANGUAGE COMPONENT: PL/I ROUTINES
23	**LY28-6836-0	**LN28-0420 **LN28-0443	**LN28-0429	PROGRAM NUMBERS 5734-RC1, 5736-RC1 IBM SYSTEM/360 OS/DOS ITF PROGRAM LOGIC LANGUAGE COMPONENT: BASIC ROUTINES PROGRAM NUMBERS 5736-RC2, 5734-RC3
36	**LY28-6837-3	**LN28-0456		IBM SYSTEM/360 OS/DOS ITF PROGRAM LOGIC LANGUAGE COMPONENT: COMMON ROUTINES AND REFERENCE DATA PROGRAM NUMBERS 5734-RC1, RC3, 5736-RC1, RC2
20	**LY28-6840-1			INDEX FOR THE OS/DOS ITF PLM, PROG. NOS. 5734-RC1 AND 3, 5736-RC1 AND 2
39	**LY28-6842-1#			IBM SYSTEM/360 OPERATING SYSTEM (TIME SHARING OPTION) INTERACTIVE TERMINAL FACILITY PROGRAM LOGIC INITIALIZATION, SYSTEM CONTROL, AND SYSTEM SUPPORT
39	**LY28-6845-0			PROGRAM NUMBERS 5734-RC2, 5734-RC4 IBM SYSTEM/360 OPERATING SYSTEM (TIME SHARING OPTION) INTERACTIVE TERMINAL FACILITY PROGRAM LOGIC INDEX
25	**LY28-6846-1	**LN28-1014		PROGRAM NUMBERS 5734-RC2, 5734-RC4 CODE AND GO FORTRAN PROCESSOR FOR OS & VM/370 (CMS): PROGRAM LOGIC, PROG. NO. 5734-F01
30	SY28-6849-2			OS/VS1 RES RTAM AND WORKSTATION SUPPORT LOGIC - PROGRAM NUMBER 5741-SC1-BB
25	**LY28-6856-0	**LN28-1013		FORTRAN IV (G1) COMPILER FOR OS & VM/370 (CMS): PROGRAM LOGIC, PROG. NO. 5734-FO2
38	GY30-2011-1	**GN28-0599 **GN28-0617	**GN28-0614	OS/MFT, OS/MVT, AND OS/VS1: CRJE LOGIC PROG. NO. 360S-RC-551 (MFT/MVT), 5741-SC1-0A (VS1)
30 30	SY30-2039-3# SY30-2049-0	**SN30-3018		OS/VS TCAM LOGIC - PROGRAM NUMBER 5741-SC1-21 OS/VS TCAM LOGIC - PROGRAM NOS. 5741-SC1-21, 5742-SC1-21 5744-AW2
	SY30-2059-0 **SY30-2069-0			OS/VS TCAM LOGIC OS/VS1 TCAM LOGIC, LEVEL 8
32	GY30-3000-0	**G¥30-3500 **G¥30-3504	**GY30-3501	IBM 3735 PROGRAMMABLE BUFFERED TERMINAL FORM DESCRIPTION MACRO INSTRUCTIONS AND FORM DESCIPTION UTILITY PROGRAM LOGIC MANUAL (OS, DOS, AND VS SYSTEMS)
30	**LY30-3004-1			GENERATION AND LOGIC MANUAL FOR PROGRAMMING RPQ P85007 SPECIAL START-STOP LINE CONTROL FOR IBM 3704 & 3705 EMULATION PROGRAM, PROG. NO. 5799-AGK
	**LY30-3005-0			GENERATION AND LOGIC MANUAL FOR PROGRAMMING RPQ P85004, SIX BIT TRANSCODE FOR IBM 3705 EMULATION PROGRAM PROGRAM NO. 5799-AGA
	**SY30-3006-1			IBM 3705 EMULATION PROGRAM GENERATION AND LOGIC MANUAL FOR PROGRAM SUPPORT FOR HARDWARE RPQ M26099 SABRE LINE CONTROL
30 30	SY30-3007-0 **LY30-3009-0			IBM 3704 AND 3705 COMMUNICATIONS CONTROLLERS NETWORK CONTROL PROG/VS LOGIC MANUAL IBM 3705 EMULATION PROGRAM GENERATION AND LOGIC MANUAL FOR
50	· · · · · · · · · · · · · · · · · · ·			PROGRAMMING RPQ P85005, SPECIAL SYNCHRONOUS LINE CONTROL PROGRAM NO. 5799-AFY

30	**LY30-3010-1		
30	GY30-3012-2#		
30	GY30-3012-1# **SY30-3013-1#		
14	SY30-3013-0# **SY30-3014-0		
30	**LY30-3016-0		
30	**LY30-3023-0		
29 29	**GY33-6003-2 **LY33-6007-1		
29	**LY33-6008-1# LY33-6008-0#	LN33-6067	LN33-6090
29	**LY33-6009-1# LY33-6009-0#		
29	**LY33-6010-1	**LN33-6079	**LN33-6115
29	**LY33-6011-1	**LN33-6118	
29	**LY33-6012-1		
29	**LY33-6013-1	**LN33-6107	
29	**LY33-6014-0	**LN33-6093	
35	SY33-7008-0	**SN33-7019 **SN33+7042	**SN33-7022 **SN33-7033
35	SY33-7009-0	**SN33-7054 **SN33-7020	**SN33-7023
35	**SY33-7010-1	**SN33-7031 **SN33-7053	**SN33-7055 **SN33-7064
35 35	SY33-7015-0 SY33-7016-0	**SN33-7069	
35	**SY33-7017-0		
35 35	**GY33-7018-0 **GY33-7019-0		
35	**GY33-7020-0		
33 33	**LY33-8038-0 **LY33-8039-0	**LN33-8195	
21	SY33-8041-1		
33	**LY33-8042-2		
36 36	**GY33-8532-0 **GY33-8533-0	**GN33-8725	
36	**GY33-8534-0	**GN33-8727	**GN33-8755
36	**GY33-8537-0	**GN33-8728	
31	**GY33-8538-0	**GN33-8729	
31	**GY33-8539-0		
36 30	**GY33-8542-0 **GY33-8543-0	**GN33-8 7 31 **GN33-8 7 32	**GN33-8751
30	**GY33-8544-0	**GN33-8733	**GN33-8749
30	**GY33-8545-0	**GN33-8734	
30	**G¥33-8546-0		
32 39	**GY33-8547-0 SY33-8548-2		
36	SY33-8551-2		
37	S¥33-8552-1	**SN33-8771 **SN33-8794	**SN33-8784
36	SY33-8553-1	**SN33-8772 **SN33-8795	**SN33-8791
37 36	SY33-8554-1 SY33-8555-2	**SN33-8795 **SN33-8773	**SN33-8796
31	SY33-8556-2	**SN33-8785	

3704 & 3705 EMULATION PROGRAM GENERATION & LOGIC MANUAL FOR PROGRAMMING RPQ P85003 USASCII TRANSPARENCY BSC LINE CONTROL PROGRAM NUMBER 5799-AFZ IBM 3704 AND 3705 PROGRAM REFERENCE HANDBOOK IBM 3704 AND 3705 COMMUNICATIONS CONTROLLER NETWORK CONTROL PROGRAM/VTAM PROGRAM LOGIC MANUAL PROGRAM. VIAM PROGRAM GENERATION AND LOGIC MANUAL FOR RPQ 858663, PLOTTER ADAPTER - PSHRPQ P85008 -PROG. NO. 5799-WFA IBM 3705 EMULATION PROGRAM GENERATION AND LOGIC MANUAL FOR PROGRAMMING RPQ P85015, VIRTUAL 50 LINE SUPPORT - PROG. NO. 5799-AKQ NO. 5/99-AKQ IBM 3704 AND 3705 EMULATION PROGRAM GENERATION AND LOGIC MANUAL FOR PROGRAMMING RPQ P85010, TELEGRAPH FULL - DUPLEX LINE CONTROL - PROG. NO. 5799-AGN PL/I LANGUAGE SPECIFICATIONS OS PL/I OPTIMIZING COMPILER: PROGRAM LOGIC MANUAL DECOMP NUMPER 5724.011 PROGRAM NUMBER 5734-PL1 SYSTEM/360 OPERATING SYSTEM PL/I RESIDENT LIBRARY: PROGRAM LOGIC MANUAL - PROGRAM NUMBER 5734-LM4 PROGRAM NUMBER 5734-LM5 DOS PL/1 OPTIMIZING COMPILER: PROGRAM LOGIC PROGRAM PRODUCT 5736-PL1 DOS PL/1 RESIDENT LIBRARY: PROGRAM LOGIC MANUAL PROGRAM NUMBER 5736-LM4 DOS PL/I TRANSIENT LIBRARY - PROGRAM LOGIC MANUAL PROGRAM NUMBER 5736-LM5 OS PL/I CHECKOUT COMPILER: PROGRAM LOGIC VOLUME 1 OF 2, PROGRAM NUMBER 5734-PL2 SYSTEM/360 OPERATING SYSTEM PL/I CHECKOUT COMPILER PROGRAM LOGIC, VOLUME 2 OF 2 - PROGRAM NUMBER 5734-PL2 1401/1440/1460 DOS EMULATOR ON SYSTEM/370: LOGIC, PROG. NOS. 370N-EU-490 (DOS), 5745-SC-EML (DOS/VS) 1410/7010 DOS EMULATOR ON SYSTEM/370 LOGIC, PROG. NOS. 370N-EU-490 (DOS), 5745-SC-EML (DOS/VS) MODEL 20 EMULATOR ON SYSTEM/370 USING DOS AND DOS/VS LOGIC - PROG. NOS. 370N-IC-002 AND 5745-SC-E20 DOS TO OS/VS EMULATOR: LOGIC, PROG. NO. 5744-AS1 1401/1440/1460 OS/VS EMULATOR ON SYSTEM/370, LOGIC - PROG. NO. 5744-AH1 1410/7010 OS/VS EMULATOR ON SYSTEM/370 - LOGIC, PROG. NO. 5744-AG1 DOS TO OS EMULATOR - LOGIC PROGRAM NUMBER 360C-EU-738 1401/1440/1460 OS/MFT AND OS/MVT EMULATOR ON SYSTEM/370 -LOGIC, PROG. NO. 360C-EU-735 1410/7010 OS/MFT AND OS/MVT EMULATOR ON SYSTEM/370 LOGIC PROG. NO. 360C-EU-736 DOS/VS SORT/MERGE LOGIC - PROGRAM NUMBER 5746-SM1 DOS SORT/MERGE PROGRAM LOGIC MANUAL PROGRAM NUMBER 5743-SM1 OS/VS - VM/370 ASSEMBLER LOGIC COMPONENT NOS 5749-, 5741-, 5742-, and 5752-SC1-03 OS/VS SORT/MERGE LOGIC - PROG. PROD. 5740-SM1 DOS VERSION 4 LOGICAL TRANSIENTS, LOGIC - PROG. 370N-CL-453 INTRODUCTION TO DOS VERSION 4 LOGIC - PROGRAM NUMBER 370N-CL-453 DOS VERSION 4 SUPERVISOR AND RELATED TRANSIENTS - PROGRAM LOGIC MANUAL - PROGRAM NUMBER 370N-CL-453 DOS VERSION 4 SYSTEM SERVICE PROGRAMS - PROGRAM DOS VERSION 4 SYSTEM SERVICE PROGRAMS - PROGRAM LOGIC, PROG. NO. 370N-CL-453 DOS VERSION 4 LINKAGE EDITOR MANUAL - PROGRAM LOGIC, PROG. NO. 370N-CL-453 SYSTEM/370 DOS VERSION 4 LIBRARIAN-PROGRAM LOGIC MANUAL -PROGRAM NUMBER 370N-CL-453 DOS VERSION 4 LIOCS INTRODUCTION VOLUME 1 - PROGRAM LOGIC MANUAL - PROGRAM NUMBERS 370N-CL-453, 370N-IO-454, 370N-IO-455, -456, -457, -458, -477, -478 DOS VER. 4 LIOCS VOL. 2, LOGIC - PROG. NO. 370N-CL-453 370N-IO-477, 370N-IO-456, 370N-IO-478, 370N-IO-458 DOS VERSION 4 LIOCS VOLUME 3-SAM AND DAM FOR DASD-PROGRAM LOGIC MANUAL - PROGRAM NUMBERS 370N-IO-455, 370N-IO-454 DOS VERSION 4 LIOCS VOLUME 4 - ISAM - PROGRAM LOGIC DOS VERSION 4 LIOCS VOLUME 4 - ISAM - PROGRAM LOGIC MANUAL - PROGRAM NUMBER 370N-IO-457 DOS VERSION 4 SYSTEM UTILITIES - PROGRAM NUMBER 370N-UT-491 OS/VS2 TSO COMMAND PROCESSOR LOGIC VOLUME II: EDIT DOS/VS SUPERVISOR LOGIC DOS/VS ERROR RECOVERY AND RECORDING TRANSIENTS LOGIC COMPONENT NUMBERS 5734-SC-DKE, 5745-SC-IOX, 5745-SC-RMS, AND 5745-SC-TPE DOS/VS LOGICAL TRANSIENTS MANUAL - PROGRAM NUMBERS 5745-SC-AIT AND 5745-SC-DOC DOS/VS SYSTEM SERVICEABILITY AIDS LOGIC DOS/VS IPL AND JOB CONTROL PROGRAM LOGIC - COMPONENT NUMBERS 5745-SC-IPL AND 5745-SC-JCL

DOS/VS LINKAGE EDITOR LOGIC MANUAL - PROGRAM NUMBER 5745-SC-LNK

31	S¥33-8557-2	**SN33-8786		DOS/VS LIBRARIAN LOGIC - COMPONENT NO. 5745-SC-LBR			
32	SY33-8558-0	**SN33-8765	**SN33-8775	DOS/VS SYSTEM UTILITIES LOGIC MANUAL - PROGRAM NUMBER 5745-SC-UTL DOS/VS LICCS VOL. I GENERAL INFORMATION AND IMPERATIVE MACROS LOGIC - COMPONENT NUMBER 5745-SC-CKR DOS/VS LICCS VOL. 2 SAM LOGIC - COMPONENT NOS. 5745-SC-DOC, -DSK, -IOX, -MCR, -OCR, -PTP, -TAP, -TPE DOS/VS LICCS VOL. 3 DAM AND ISAM LOGIC DOS/VS LICCS VOLUME 4: VSAM LOGIC DOS/VS ACCESS METHOD SERVICES LOGIC			
30	SY33-8559-1	**SN33-8776	**SN33-8798				
30	SY33-8560-2	**SN33-8788					
30 30 30	SY33-8561-1 SY33-8562-2 SY33-8564-2	**SN33-8789					
36 38 21	SY33-8565-1 SY33-8566-1 SY33-8567-0	**SN33-9164 **SN33-9165 **SN33-8165	**SN33-8169	DOS/VS POWER PROGRAM LOGIC - PROGRAM NUMBER 5745-SC-PWR DOS/VS POWER RJE - PROGRAM LOGIC - PROG. NO. 5745-SC-PWR DOS/VS ASSEMBLER LOGIC - PROGRAM NUMBER 5745-SC-ASM			
37 36	S¥33-8568-0 **S¥33-8570-1	**SN33-8178 **SN28-2567	**SN25-0118	DOS/VS OLTEP LOGIC - COMPONENT NUMBER 5745-SC-OLT DOS/VS POWER/VS LOGIC, COMPONENT NO. 5745-SC-PWR			
20	SY33-8571-2	**SN33-8797		DOS/VS HANDBOOK			
20	**S¥33-8572-0			DOS/VS HANDBOOK (POWER/VS AND VTAM LOGIC VERSION) SUPPLEMENT			
35	SY33-8573-0	**SN33-7070		TO SY33-8571 1401/1410/1460 DOS/VS EMULATOR ON SYSTEM/370-LOGIC PROGRAM NUMBER 5745-SC-EML 1410/7010 DOS/VS EMULATOR ON SYSTEM/370, LOGIC - COMPONENT			
30	SY33-8574-0						
35	**S¥33-8575-0			NO. 5745-SC-EML MODEL 20 DOS/VS EMULATOR ON SYSTEM/370 LOGIC - COMPONENT			
36	**GY34-0019-0			NO. 5745-SC-E20 DISTRIBUTED INTELLIGENCE SYSTEM OS/VS1: LOGIC, PROG. NO. 5744-BK1			
30	SY35-0003-3			OS/VS CATALOG MANAGEMENT LOGIC			
39	SY35-0004-1			OS/VS2 TSO COMMAND PROCESSOR LOGIC VOLUME III: TEST			
32	SY35-0005-2# SY35-0005-1# SY35-0005-0#	**SN26-0784 SN35-0014 SN35-0014		OS/VS UTILITIES LOGIC COMPONENT NOS. 5741-SC1-, 5742-, and 5752-SC1-IO, I1, I2, UA-U9 INCL.			
30 36	SY35-0008-1 SY35-0009-1			OS/VS ACCESS METHOD SERVICES: LOGIC VS1 RELEASE 2.0 AND VS2 RELEASE 1.6 OS/VS2 AUXILIARY STORAGE MANAGEMENT (ASM) LOGIC			
00	SY35-0010-1			OS/VS2 ACCESS METHOD SERVICES LOGIC			
30	SY35-0011-1 **SY35-0014-0			OS/VS2 CVOL PROCESSOR LOGIC			
30 30 95	**SY35-0015-0 **SY35-0016-0 S2C0-0021-11	**S2C0-5281-1	**S2C0-5280-5 **S2C0-5278-6 **S2C0-5236-1 **S2C0-5234-5 **S2C0-5060-2 **S2C0-0049-63	OS/VS MASS STORAGE CONTROL (MSC) TRACE REPORTS LOGIC OS/VS MASS STORAGE SYSTEM (MSS) SERVICES LOGIC OS/VS MASS STORAGE CONTROL (MSC) TABLE CREATE LOGIC DOS/VS EARLY WARNING MICROFICHE			
95	S2C0-0031-19	**S2C0-5279-6 **S2C0-5237		EARLY WARNING MICROFICHE - OS/VIRTUAL SYSTEM			
95	**S2C0-0051-1	**S2C0-5235-2 **S2C0-5061 **S2C0-5059-1		MICROFICHE - EARLY WARNING 2025 AND LARGER FILE CARD			
95	**82C0-0301-4	**S2C0-0050-53 **S2C0-5375 **S2C0-5373-1 **S2C0-537		MICROFICHE EARLY WARNING - PROGRAM PRODUCTS, CSP AND SCP			
	**G310-0012-8* **G320-1238-1			IBM WORLD TRADE MARKETING PUBLICATIONS KWIC INDEX S/360 - S/370 MCGILL UNIVERSITY SYSTEM FOR INTERACTIVE COMPUTING GENERAL INFORMATION MANUAL - PROGRAM NUMBER 5796-AAT			
	**G320-1244-5 **G320-1408-2			CUSTOMER EDUCATION COURSE CATALOG S/370 MCGILL UNIVERSITY SYSTEM FOR INTERACTIVE COMPUTING (MUSIC) RELEASE 2: IUP 5796-AAT NOTICE			
50	**G320-1523-1			DBPROTOTYPE (5796-PBB), IMSMAP (5796-PBC), PLIMS (5796-PBF), BTS (5796-PBD), TEST IMS UTILITIES (5796-PBE) ARE NOW READY FOR SHIPMENT AVAILABILITY NOTICE			
50	**G320-1529-0			3270 FORMATTING FEATURE FOR BATCH TERMINAL SIMULATOR IUF 5796-PBD - NOTICE			
37 50	**G320-1530-0 **G320-1532-0			TEST DATA GENERATOR FOR SYSTEM/370 - IUP 5796-PBP - NOTICE DATA COMMUNICATION ANALYZER FOR IMS DB/DC (DCANALYZER): IUP 5796-PCA NOTICE			
50 50 36 85 50 50	**G320-1535-0 **G320-1538-0 **G320-1539-0 **G320-1540-0 **G320-1542-0 **G320-1621-31+ **G320-8088-0 **G320-8089-0 **G320-8099-1			DB PROTOTYPE/VS - IUP 5796-PCX, RELEASE NOTICE IMSMAP/VS - IUP 5796-PCY, RELEASE NOTICE BTS/VS - IUP 5796-PCZ, RELEASE NOTICE TEST IMS/VS UTILITIES - IUP 5796-PDA, RELEASE NOTICE JOB CONTROL LANGUAGE EDITOR - IUP 5796-PDC, NOTICE IBM MARKETING PUBLICATIONS KWIC INDEX CICS ON-LINE TEST/DEBUG FOR CICS/OSS, CICS/DOSS & CICS/DOSE: CON EDISON, IUP 5796-AEF NOTICE CICS/COBOL CALL INTERFACE FOR CICS/OSS CICS/DOSS & CICS/DOSE: NATIONAL BANK OF DETROIT, IUP 5796-AEG NOTICE 3270 SCREEN IMAGE PROCESSOR FOR IMS AND IMS/VS - IUP 5796-AFC, RELEASE NOTICE			
32	**G320-8106-0			2927 DUAL PRINTER UTILITY PROGRAM - IUP 5796-AFK, RELEASE NOTICE			
32	**G320-8107-0			DOS DEDUMP UTILITY PROGRAM PRODUCTIVITY AID FOR DOS DATA BASE APPLICATION PROGRAM TESTING (VANDL/I OR DL/I) INSTALLED AT SAGNER INC., FREDERICK, MD.			
34				Included in chord in the philode in the			
	**G320-8127-0 **G520-2467-1#			SMF GRAPHICAL ANALYSIS PROGRAM - JUP 5796-AFP, NOTICE 5796-AFP, NOTICE COURSE SELECTION GUIDE - DP EDUCATION FOR MANAGERS			

IBM System/370 Bibliography

Order No. GC20-0001-1

READER'S COMMENT FORM

Your views about this publication may help improve its usefulness; this form will be sent to the persons responsible for appropriate action. Using this form to request system assistance or additional publications will delay response, however. For more direct handling of such request, please contact your IBM representative or the IBM Branch Office serving your locality.

Possible topics for comment are:

Clarity	Accuracy	Completeness	Organization	Coding	Retrieval	Legibility
---------	----------	--------------	--------------	--------	-----------	------------

What is your occupation?

ł

Cut or Fold Along Line

Number of latest Newsletter associated with this Bibliography:

Please indicate in the space below if you wish a reply.

Thank you for your cooperation. No postage stamp necessary if mailed in the U.S.A. (Elsewhere, an IBM office or representative will be happy to forward your comments.)

Your comments, please . . .

This publication is part of a library that serves as a reference source for systems analysts, programmers, and operators of IBM systems. Your comments on the other side of this form will be carefully reviewed by the persons responsible for compiling and publishing this material. All comments and suggestions become the property of IBM.

Fold

Business Reply Mail

No postage stamp necessary if mailed in the U.S.A.

Postage will be paid by:

International Business Machines Corporation Documentation Services, Department 83H 1133 Westchester Avenue White Plains, New York 10604

Fold



International Business Machines Corporation Data Processing Division 1133 Westchester Avenue, White Plains, New York 10604 (U.S.A. only)

IBM World Trade Corporation 821 United Nations Plaza, New York, New York 10017 (International) System/370 Bib ______hy (File No. S370-00) Printed in U.S.A. GC20-0001-1

Cut or Fold Along Line -

Fold

Fold

First Class Permit 40 Armonk New York GC20-0001-1



International Business Machines Corporation Data Processing Division 1133 Westchester Avenue, White Plains, New York 10604 (U.S.A. only)

IBM World Trade Corporation 821 United Nations Plaza, New York, New York 10017 (International)